VIRGINIA

2012-13 CAVALIER MEN'S BASKETBALL GAME NOTES

2012-13 Schedule/Results

201	z-15 Scheuule	<u>e/nesu</u>	<u>115</u>
11/9	at George Mason	[MASN]	L, 63-59
11/12	FAIRFIELD ¹	[ESPN3]	W, 54-45
11/13	DELAWARE ¹	[ESPN3]	L, 59-53
11/17	SEATTLE	[ESPN3]	4 p.m.
11/19			7 p.m.
11/20	NORTH TEXAS ¹		7 p.m.
11/28	at Wisconsin ²	[ESPN2]	7 p.m.
12/1	GREEN BAY	[RSN]	7 p.m.
12/5	TENNESSEE	[ESPN3]	7 p.m.
12/8	MISS. VALLEY STATE	[ESPN3]	4 p.m.
12/19	MORGAN STATE	[ESPN3]	7 p.m.
12/22	vs. Old Dominion ³	[NBCSN]	5:30 p.m.
12/30	WOFFORD	[RSN]	1 p.m.
1/6	NORTH CAROLINA *	[ESPNU]	8 p.m.
1/9	at Wake Forest *	[RSN]	9 p.m.
1/12	at Clemson *	[ACCN]	12 p.m.
1/19	FLORIDA STATE *	[ACCN]	4 p.m.
1/24	at Virginia Tech *	[ACCN]	8 p.m.
1/26	BOSTON COLLEGE *	[RSN]	1 p.m.
1/29	NC STATE *	[ESPN2]	7 p.m.
2/3	at Georgia Tech *	[ESPNU]	2 p.m.
2/7	CLEMSON * [ESPN o	r ESPN2]	7 p.m.
2/10	at Maryland *	[ACCN]	1 p.m.
2/12	VIRGINIA TECH *	[ESPNU]	7 p.m.
2/16	at North Carolina *	[ACCN]	12 p.m.
2/19	at Miami *	[ESPNU]	9 p.m.
2/24	GEORGIA TECH *	[ACCN]	2 p.m.
2/28	-	r ESPN2]	9 p.m.
3/3	at Boston College *	[ACCN]	4 p.m.
3/7	at Florida State *[ESPN		7 p.m.
3/10	MARYLAND *	[ESPNU]	6 p.m.
3/13-10	6 at ACC Tournament, G	ireensboro	, N.C.

* ACC game

1 NIT Season Tip-Off, Charlottesville, Va.

2 Big Ten/ACC Challenge 3 Governor's Holiday Hoops Classic, Richmond, Va.

[MASN] - Mid-Atlantic Sports Network [NBCSN] - NBC Sports Network [ACCN] - ACC Network [RSN] - Regional Sports Networks

All Times Eastern Rankings are Associated Press

Game #4 - Nov. 17, 2012

John Paul Jones Arena (14,593) • Charlottesville, Va. • 4 p.m.



vs. Seattle Redhawks (1-0, 0-0 WAC)

Virginia Cavaliers (1-2, 0-0 ACC)

Dave Weekley, Cory Alexander

WIRGINIA Dave Koehn, Ted Jeffries

FOR OPENERS

• Virginia and Seattle meet in nonconference action for the third consecutive season. • Virginia is coming off a 59-53 loss to Delaware, while Seattle opened its season with an 87-72 win over Montana State on Nov. 11.

- Junior Joe Harris has led Virginia in scoring in each of the first three games.
- Junior forward Akil Mitchell has established a new career high in scoring in each of the first three games.

LAST TIME OUT

- Delaware defeated Virginia, 59-53, in the quarterfinals of the NIT Season Tip-Off on Nov. 13.
- Joe Harris led UVa with 20 points and Akil Mitchell added career highs in points (15) and rebounds (13).
- Virginia shot 22.2 percent from the floor in the first half and trailed 28-15.
- Evan Nolte became the fourth freshman to start this season and had three steals for the second straight game.
- Senior point guard Jontel Evans returned to the lineup after missing two games with an injury and played three minutes.

SERIES HISTORY

- UVa sports a 1-1 mark against Seattle in a series that dates back to 2010.
- UVa beat Seattle, 83-77, on Dec. 21, 2011, at KeyArena last season.
- Seattle beat UVa, 59-53, in Charlottesville on Dec. 22, 2010.

AGAINST THE WAC

• Virginia is 2-3 all-time vs. teams in the Western Athletic Conference (1-0 vs. Denver, 0-1 vs. New Mexico State, 0-1 vs. San Jose State and 1-1 vs. Seattle).

Starting Lineup vs. Delaware (11/13/12)

G ∙Lea		Justin Anderson eam in assists (9)	Fr.	3.3 ppg	3.0 rpg	3.0 apg
G • Ave		Joe Harris career highs in points, rebou	Jr nds and	18.0 ppg assists	6.5 rpg	2.3 apg
	2 pred six	Paul Jesperson points in first career start vs. F	So. airfield		2.7 rpg	1.6 apg
F • Ave		Akil Mitchell career highs in points and reb	Jr. bounds	12.7 ppg	9.3 rpg	1.0 bpg
F ∙ <i>Ma</i>	11 de his fil	Evan Nolte rst career start vs. Delaware	Fr.	6.7 ppg	1.3 rpg	1.6 apg

Virginia Athletics Media Relations • 154 John Paul Jones Arena, PO Box 400853, Charlottesville, VA 22904 • Office: (434) 982-5500 • Fax: (434) 982-5525

Office: (434) 982-5530 Office: (434) 982-5535 Cell: (720) 318-5538 Cell: (434) 825-5241



National Rankings

AS	SO	CIA	red	PRESS	(Monda	ay, N	ov.	12)	1

DOCIALED FRESS (MOLIU	ay, 140v. 12)
Indiana (46)	1-0
Louisville (18)	1-0
Kentucky (1)	1-0
Ohio State	1-0
Michigan	1-0
NC State	1-0
Kansas	1-0
Syracuse	0-0
Duke	1-0
Florida	1-0
North Carolina	2-0
Arizona	1-0
UCLA	1-0
Missouri	1-0
Creighton	1-0
Baylor	2-0
Memphis	0-0
UNLV	0-0
Gonzaga	1-0
Notre Dame	1-0
Michigan State	0-1
Wisconsin	1-0
Connecticut	1-0
Cincinnati	1-0
San Diego State	0-1
	Indiana (46) Louisville (18) Kentucky (1) Ohio State Michigan NC State Kansas Syracuse Duke Florida North Carolina Arizona UCLA Missouri Creighton Baylor Memphis UNLV Gonzaga Notre Dame Michigan State Wisconsin Connecticut Cincinnati

Receiving Votes: Virginia Commonwealth 75, Murray State 64, Minnesota 58, Pittsburgh 36, Saint Louis 32, Saint Joseph's 30, Butler 22, Texas 20, **Tennessee 18**, Marquette 18, Kansas State 12, **Miami (FL) 9**, Saint Mary's 8, West Virginia 7, New Mexico 7, **Florida State 7**, Ohio 6, Alabama 5, Davidson 4, Northern Iowa 4, Stanford 4, Bucknell 1, Georgetown 1, **Maryland 1**

ESPN/USA TODAY COACHES (Monday, Nov. 12)

		COACINES (Monday, NOV. 12)
1.	Indiana (25)	1-0
2.	Louisville (4)	1-0
3.	Kentucky (2)	1-0
4.	Ohio State	1-0
5.	Michigan	1-0
6.	NC State	1-0
7.	Kansas	1-0
8.	Syracuse	0-0
9.	Duke	1-0
10.	Florida	1-0
11.	North Carolina	2-0
12.	Arizona	1-0
13.	Creighton	1-0
14.	UCLĂ	1-0
15.	Missouri	1-0
16.		0-0
17.	Baylor	2-0
18.		0-0
19.	Gonzaga	1-0
20.	Wisconsin	1-0
21.	Notre Dame	1-0
22.		0-1
23.	San Diego State	0-1
24.		1-0
25.	Texas	1-0

Receiving Votes: Connecticut 58, Virginia Commonwealth 54, Murray State 34, Kansas State 19, Pittsburgh 15, Saint Mary's 13, New Mexico 11, Marquette 11, Saint Louis 8, **Tennessee 8**, Minnesota 7, Santa Clara 6, Colorado State 4, Iowa State 3, **Florida State 3**, Stanford 3, Georgia 2, Bucknell 2, Colorado 2, **Maryland 2**, Saint Joseph's 2, Ohio 1, Middle Tennessee 1, South Alabama 1

2012-13 Opponents in Bold

2012-13 MEN'S BASKETBALL GAME NOTES

NO ORDINARY JOE

- Joe Harris is averaging a career-high 18 points, 6.5 rebounds and 2.3 assists per game this season.
- Harris led UVa with 19 points at George Mason, 15 points vs. Fairfield and 20 vs. Delaware.
- Harris has led the team in scoring 15 times and scored in double figures 40 times in 66 career games at Virginia.
- Harris is also shooting a career-high 43.8 percent (7-16) from three-point range.

AKIL HAS A FEEL

- Akil Mitchell is averaging career highs in points (12.7), rebounds (9.3) and blocks (1.0).
- Mitchell posted his second career double-double with 15 points and 13 rebounds vs. Delaware.
- Mitchell has led UVa in rebounds in two games.

YOUTH MOVEMENT

• Four Virginia freshmen (Justin Anderson, Taylor Barnette, Evan Nolte and Mike Tobey) have started at least one games this season.

• Nolte leads the newcomers in scoring at 6.7 points per game, while Anderson leads the team in assists at 3.0 per game.

• UVa started three freshmen (Anderson, Tobey and Barnette) in its season-opening game vs. George Mason for the first time in school history.

EVANS AND BROGDON HAVE BEEN MISSED

• Senior guard Jontel Evans, an ACC All-Defensive Team member last season, missed UVa's first three games, but returned to the action vs. Delaware and played three minutes.

• Sophomore Malcolm Brogdon has missed the first three game with an ankle injury.

• Evans tallied 7.3 points and 3.9 assists per game last season, while Brogdon averaged 6.7 points and 2.8 rebounds per game.

LONG RANGE BOMBERS

• The Cavaliers, who have drilled 14 three-point shots, made a season-high eight three-pointers at George Mason.

• Joe Harris (7), Evan Nolte (4), Paul Jesperson (1), Mike Tobey (1) and Taylor Barnette (1) have each connected from long range.

NIT SEASON TIP-OFF UPDATE

• Virginia, Lehigh and Robert Morris are hosting the NIT Season Tip-Off consolation rounds on Nov. 19-20.

• Virginia will play Lamar and North Texas at John Paul Jones Arena on Nov. 19 and Nov. 20, respectively.

• Virginia defeated Fairfield, 54-45, and lost to Delaware, 59-53, in the preliminary rounds on Nov. 12-13.

PERRANTES AND HALL SIGN WITH VIRGINIA

• Virginia signed standout guards London Perrantes (Woodland Hills, Calif.) and Devon Hall (Virginia Beach, Va.) to National Letters of Intent on Nov. 14.

• Perrantes is ranked No. 86 on ESPN's Top 100 recruiting list for 2013, while Hall is ranked No. 77 on Rivals.com's Prospect Ranking list.

THERE'S NO PLACE LIKE HOME AT JPJ

- Virginia is 73-32 (.700) in seven seasons at John Paul Jones Arena.
- The Cavs are 1-1 this season at JPJ after posting a 13-3 record last season
- Virginia is 36-16 (.692) at home under head coach Tony Bennett .



2012-13 MEN'S BASKETBALL GAME NOTES

HEAD COACH TONY BENNETT

• Head coach Tony Bennett has posted a 54-43 mark in four seasons at UVa.

• Bennett has a 123-76 career record, including a 69-33 record at Washington State, in seven seasons of collegiate coaching.

• Bennett guided the Cavaliers to their first NCAA Tournament since 2007 last season with a 22-10 record, and UVa's 22 wins were the most since 25 in 1994-95.

- UVa's nine ACC wins in 2011-12 were its most since 11 in 2006-07.
- Bennett is one of 18 Division I head coaches who played in the NBA.

NOTE WORTHY

• Virgina has outrebounded its opponents in each of the first three games.

- The Cavs have shot 40 percent or under in each of their first three games.
- Virginia has trailed at the half in all three games this season.

• Opponents are shooting 44 percent from the floor this season compared to 40% last season.

• Opponents are also shooting 37 percent from three-point range compared to 29 percent last season.

• All three of Virginia's games have been decided by nine points or less.

HOLDING FOES UNDER 50

Virginia is 1-0 this season when holding opponents under 50 points.
Last season, Virginia set an ACC record during the shot clock era by holding 11 opponents under 50 points last season.

• The 11 games of holding opponents under 50 points were the most for the Cavaliers in a season since holding 16 opponents under 50 points in 1945-46. • Virginia has accomplished the feat 19 times in the Tony Bennett era.

70 IS A MAGIC NUMBER

• Under Tony Bennett, Virginia is 25-2 when scoring at least 70 points.

The Cavaliers are 29-41 over the past four seasons when scoring under 70 points.
UVa has scored less than 70 points in each of its last five games dating back to last season.

60 IS THE NEW 70

The Cavaliers have scored less than 60 points in each of their first three games.
UVa is 1-2 when scoring under 60 points and was 4-8 last season when scoring under 60 points.

• Last season, Virginia was 18-2 when scoring at least 60 points.

VIRGINIA PICKED 7TH IN THE ACC

Virginia was selected seventh in the preseason poll at ACC Operation Basketball.
The Cavaliers, who were picked fourth and finished fourth last season, have finished at or higher than their predicted finish in each of the last four seasons.
NC State is the preseason favorite, followed by Duke, North Carolina, Florida State, Miami, Maryland, Virginia, Clemson, Georgia Tech, Virginia Tech, Wake Forest and Boston College.

ABOUT THE 2012-13 SCHEDULE

• Five of Virginia's opponents were ranked in the preseason polls (NC State, Duke, North Carolina, Wisconsin and Florida State), while another two received votes (Tennessee and Miami, Fla.).

• Six opponents earned 2012 NCAA Tournament berths, while three participated in the College Basketball Invitational and two in the National Invitation Tournament.

EUROPEAN TOUR RECAP

• The Cavaliers posted a 2-3 mark during their five-game European Tour this past August.

MEDIA INFORMATION

PRESS CREDENTIALS

Media members interested in obtaining season or game credentials should contact Erich Bacher via email at bacher@virginia.edu, office phone (434) 982-5530 or cell phone (720) 318-5538. Please allow ample time for credentials to be mailed to you. We would like to receive credential requests no later than 10 days prior to the game if at all possible. Credentials that can't be mailed will be held for pickup at the will call window at John Paul Jones Arena. You must have a press pass to be admitted to the media area and the press room.

PHOTO CREDENTIALS

All photographers and camera operators must wear a visible credential issued by the Virginia athletics media relations office. Photographers work from the baselines at both ends of the court at John Paul Jones Arena. Live television is given top priority for courtside space.

PRESS PARKING

Press parking passes are provided upon request on a limited basis. If you need a parking pass, please be sure to inform the UVa athletics media relations office when making your press or photo credential request.

INTERVIEWS

All requests for interviews with Virginia basketball coaches and players should be made through Erich Bacher in the athletics media relations office. It is requested you allow the athletics media relations staff at least one day, preferably longer, to arrange an interview.

POSTGAME INTERVIEWS

Virginia head coach Tony Bennett and the visiting head coach will meet with media representatives in the press room after each game at John Paul Jones Arena. The first coach will be available in the press room approximately 10 minutes after the conclusion of the game and the second coach will be in the press room approximately 20 minutes after the game. Virginia players will be available in the team meeting room adjacent to the men's basketball locker room after home games.

RADIO

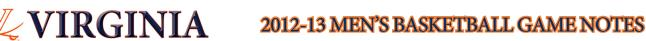
Each visiting school is allowed one free radio broadcast from John Paul Jones Arena. The Virginia athletics media relations office provides two ISDN lines and three business touchtone lines for use by the visiting broadcast crew. Radio network crews work from a courtside location at the scorer's table. Three seats are available at the table and one seat behind the visitor's broadcast location.

GAME SERVICES

Information packets are available before each game at John Paul Jones Arena, and a full statistical summary and play-by-play sheets are distributed at halftime and after the game. Quotes from both coaches and two or three players from each team will be available at the conclusion of the game. A pregame meal is served for working members of the media in the press room on the event level of John Paul Jones Arena.

TELEPHONES/WIRELESS

The Virginia athletics media relations office will have a limited number of telephones available for postgame reporting. Should you require your own telephone for game coverage, please contact Darlene Craig or Jim Daves in the Virginia athletics media relations office. A wireless network is available at John Paul Jones Arena for visiting media. A UVa media relations representative will provide login directions.



• UVa competed against teams from the Netherlands, Belgium and France. Joe Harris led Virginia in scoring in Europe, averaging 15.6 points per game, while Akil Mitchell averaged 13.4 ppg, Mike Tobey 11.2 ppg and Jontel Evans 9.6 ppg. • Evans averaged 7.8 assists per games, while Mitchell was UVa's top rebounder, pulling down 50 boards in the five games.

SCOTT WILL BE TOUGH TO REPLACE

• UVa will miss the 2011-12 third-team All-American Mike Scott, who is now a member of the NBA's Atlanta Hawks.

• Scott, who led Virginia in scoring and rebounding last season, was the first Cavalier to earn All-America honors since Ralph Sampson in 1983.

• Scott totaled 1,538 points and 944 rebounds in 130 career games at UVa.

ON THE AIR THIS SEASON

• Most all of Virginia's games this season will be broadcast either on television or online this season. The only games that will not be broadcast are the NIT Season Tip-Off consolation games on Nov. 19-20.

• All games will be broadcast on the Virginia Sports Radio Network with David Koehn (play-by-play) and Ted Jeffries (analyst) calling the action.

RECORDS WATCH

• Jontel Evans needs 25 assists and 25 steals to rank 10th on the UVa career lists. Joe Harris needs 34 three-pointers to rank 10th on the all-time career list.

ON THE HORIZON

Virginia hosts Lamar and North Texas during the NIT Season Tip-Off consolation rounds on Monday-Tuesday, Nov. 19-20.

Virginia's Record When...

	All	ACC
Leading at the half:	-	-
Trailing at the half:	1-2	-
Tied at the half:	-	-
Playing Overtime	-	-
Shooting 50% or better	-	-
Shooting between 40-49.9%	1-0	-
Shooting less than 40%	0-2	-
Opponents shoot 50% or better	0-1	-
Opponents shoot less than 50%	1-1	-
UVa outrebounds its opponent	1-2	-
Opponent outrebounds UVa	-	-
Teams are tied in rebounds	-	-
UVa has 10 or more steals	-	-
UVa shoots 70% FT or better	1-0	-
UVa shoots less than 70% FT	0-2	-
Scoring less than 50 points	-	-
Scoring 50-59 points	1-2	-
Scoring 60-69 points	-	-
Scoring 70-79 points	-	-
Scoring 80-89 points	-	-
Scoring more than 90 points	-	-
Allowing less than 50 points	1-0	-
Allowing 50-59 points	0-1	-
Allowing 60-69 points	0-1	-
Allowing 70-79 points	-	-
Allowing 80-89 points	-	-
Allowing 90 or more points	- 1-1	-
Playing in John Paul Jones Arena Playing on the road	0-1	-
Playing on a neutral court	0-1	-
Game decided by 1-4 points	- 0-1	-
Game decided by 5-10 points	1-1	
Game decided by 510 points Game decided by 11 or more pts	-	_
Playing at night	1-2	_
Playing in the afternoon	-	_
Playing on Monday	1-0	_
Playing on Tuesday	0-1	_
Playing on Wednesday	-	_
Playing on Thursday	_	-
Playing on Friday	0-1	-
Playing on Saturday	-	-
Playing on Sunday	_	-
Playing in November	1-2	_
Playing in December	-	_
Playing in January	-	-
Playing in February	-	-
Playing in March	-	-
Playing on TV	0-1	-
Playing Online	1-1	

VIRGINIA

2012-13 MEN'S BASKETBALL GAME NOTES

No.	Player	Pos.	Yr.	Ht.	Hometown	PPG	RBG	Other	Minutes
0 • Has	Doug Browman (Brow-man) four rebounds and four assists in the first three games	G	Sr.	5-11	Midlothian, Va.	0.0	1.3	1.3 apg	8.3
1 ∙Play	Jontel Evans red three minutes vs. Delaware after missing the first tw	G /o game	Sr. es with a	5-11 n injury	Hampton, Va.	0.0	1.0	0.0 apg	3.0
2 ∙Talli	Paul Jesperson (JESS-per-sen) ied six points in first career start vs. Fairfield (11/12/12)	G	So.	6-6	Merrill, Wis.	3.3	2.7	1.6 apg	27.3
4 • Stai	Taylor Barnette rted first two games and posted five points vs. George l	G Mason (Fr. 11/9/12,	6-3	Lexington, Ky.	1.7	0.3	0.0 apg	16.7
5 • Mis:	Teven Jones sed first game due to suspension and last two games d	G ue to inj	R-Fr.	6-0	Kannapolis, N.C.				
10 • Sco	Mike Tobey red six points off the bench vs. Fairfield (11/12/12)	F/C	Fr.	6-11	Monroe, N.Y.	3.7	1.7	0.3 bpg	13.0
11 ∙ <i>Rec</i>	Evan Nolte orded 11 points off the bench vs. Fairfield (11/12/12)	F	Fr.	6-8	Milton, Ga.	6.7	1.3	1.6 apg	23.0
12 ∙ <i>Has</i>	Joe Harris led Virginia in scoring in all three games	G	So.	6-6	Chelan, Wash.	18.0	6.3	2.3 apg	35.7
13 • Will	Anthony Gill sit out 2012-13 season after transferring from South Co	F arolina	So.	6-8	Charlotte, N.C.	7.6	4.7	1.0 apg	25.3
21 ∙Join	Justin Miller the team as a walk-on after transferring from Misso	G ouri. Has	Fr. not pla	6-1 yed yet t	Columbia, Mo. his season				
22 • Mis:	Malcolm Brogdon sed the first three games with an ankle injury	G	So.	6-5	Norcross, Ga.				
23 • Has	Justin Anderson started two of the first three games and leads team in a	G assists	Fr.	6-6	Montross, Va.	3.3	3.0	3.0 apg	28.0
24 ∙Has	Caid Kirven not played this season	F	Fr.	6-8	Raleigh, N.C.				
25 • Has	Akil Mitchell (Ah-keel) established career highs in points in each of the first thi	F ree gam	Jr. es	6-8	Charlotte, N.C.	12.7	9.3	1.0 bpg	31.0
30 ∙ Has	Thomas Rogers not played this season	G	So.	6-6	Farmville, Va.				
32	Darion Atkins (Derry-on) ied a career-high 11 points vs. Delaware (11/13/12)	F	Fr.	6-8	Clinton, Md.	6.0	2.7	0.3 bpg	16.0

Head Coach: Associate Head Coach: Assistant Coaches:

Director of Basketball Operations: Asst. AD for Men's Basketball Administration: Strength and Conditioning Coach: Athletic Trainer: Tony Bennett (Green Bay '92 / fourth season at Virginia) Ritchie McKay (Seattle Pacific '87 / fourth season at Virginia) Ron Sanchez (SUNY-Oneonta '97 / fourth season at Virginia) Jason Williford (Virginia '95 / fourth season at Virginia) Brad Soucie (Christian Heritage '91 / fourth season at Virginia) Ronnie Wideman (Washington State '06 / fourth season at Virginia) Mike Curtis (Virginia '98 / fourth season at Virginia) Ethan Saliba (Kansas '79 / 30th year at Virginia)

University of Virginia Head Coach Tony Bennett

FOURTH SEASON AT VIRGINIA

Alma Mater:	Green Bay'92
Hometown:	Green Bay, Wis.

CAREER RECORD

at Virginia	54-43	4 seasons
at Washington State	69-33	3 seasons
CAREER	123-76	7 seasons

AT VIRGINIA

• First coach in UVa history to win his first three ACC games

• Has improved Virginia's record in each of his first three seasons (15 wins in 2009-10, 16 wins in 2010-11 and 22 wins in 2011-12

• Recorded his 100th career win at Maryland in the 2010-11 regular season finale

AT WASHINGTON STATE

- 2007 National Coach of the Year
- Led the Cougars to the 2007 and 2008 NCAA Tournaments
- 2008 NCAA Sweet Sixteen
- Led WSU to the highest ranking in school history (No. 4)

PLAYING CAREER

- Played for his father, Dick Bennett, at Green Bay
- Two-time Mid-Continent Conference Player of the Year
- Finished career as the all-time leading scorer in conference history with 2,285 points
- Still the NCAA career 3-point percentage leader at 49.7
 percent
- 1992 Frances Pomeroy Naismith Award (best senior player under six-feet tall)
- 1992 GTE Academic All-American of the Year
- Played three seasons in the NBA with Charlotte Hornets (1992-95)

One of 18 active Division I head coaches who played in the NBA





2012-13 MEN'S BASKETBALL GAME NOTES

<u>The Last Time</u>

VIRGINIA INDIVIDUALS

- Scored 30 points: Mike Scott (35) at Maryland (3/4/12)
- Scored 40 points: Sean Singletary (41) at Miami (3/1/08)
- Two players with 20 points: Mike Scott (35) and Sammy Zeglinski (20) at Maryland (3/4/12)
- Three players with 20 points: Chris Williams (27), Roger Mason, Jr. (22) and Donald Hand (20) vs. Duke (1/5/00)
- Four players with 20 points: Chris Williams (23), Donald Hand (22), Adam Hall (21), and Travis Watson (20) vs. Georgetown (3/15/00)
- A player with back-to-back 25-point games: Mike Scott, 28 vs. Florida State (3/1/12), 35 at Maryland (3/4/12)
- One player scored in double figures: Mike Scott (15) vs. Florida (3/16/12)
- No players scored in double figures: vs. Maryland (1/27/11)
- Five players scored in double figures: Mike Scott (19), Joe Harris (11), Malcolm Brogdon (10), Jontel Evans (10), Akil Mitchell (10), vs. Wake Forest (2/8/12)
- Six players scored in double figures: Sean Singletary (27), Adrian Joseph (13), Jamil Tucker (13), Mamadi Diane (12), Calvin Baker (11), Laurynas Mikalauskas (11), vs. Maryland (3/9/08)
- Seven players scored in double figures: Cornel Parker (20), Junior Burrough (15), Ted Jeffries (14), Cory Alexander (13), Jason Williford (12), Yuri Barnes (11) and Doug Smith (11) vs. Clemson (1/13/93)
- Had 15 rebounds: Mike Scott (15) vs. SC State (11/13/11)
- Had 20 rebounds: Travis Watson (20) vs. Wofford (1/2/03)
- Had 25 rebounds: Bob Mortell (25) vs. Washington & Lee (2/27/60)
- Two players with 10 rebounds: Akil Mitchell (12) and Mike Scott (10) vs. NC State (3/9/11)
- Three players with 10 rebounds: Yuri Barnes (13), Jason Willford (12) and Junior Burrough (11) vs. Rice (12/4/93)
- Double-Double: Akil Mitchell (15 pts, 13 rebs) vs. Delaware (11/13/12)
- Two players had a double-double: Mike Scott (23 pts, 10 rebs) and Akil Mitchell (10 pts, 12 rebs) vs. NC State (3/9/12)
- Three players had a double-double: Jason Williford (10 pts, 15 rebs), Ted Jeffries (23 pts, 10 rebs), and Cornel Parker (11 pts, 11 rebs) at William & Mary (1/25/93)
- Double-Double with points and assists: Sean Singletary (22 pts, 10 assts) vs. Old Dominion (3/24/08)
- Triple-Double: Ralph Sampson (15 pts, 22 rebs, 10 blks) vs. Old Dominion (12/29/79)
- Four Double-Doubles in a row: Mike Scott [5 in a row] (27 pts, 15 rebs) vs. Oklahoma (11/23/10), (16 pts, 10 rebs) vs. Wichita State (11/24/10), (17 pts, 12 rebs) at Minnesota (11/29/10), (21 pts, 13 rebs) at Virginia Tech (12/5/10), (10 pts, 13 rebs) vs. Radford (12/7/10)
- 20 points and 20 rebounds: Travis Watson (21 pts, 20 rebs) vs. Wofford (1/2/03)
- **10 assists:** Jontel Evans (10) vs. Howard (1/4/11)
- 5 Blocked Shots: Assane Sene (5) at Boston College (1/19/11)
- 5 Steals: Sammy Zeglinski (5) vs. Florida State (1/24/09)
- Led UVa in Points, Rebounds and Assists: Joe Harris (10 pts, 7 rebs, 1 asst) vs. Virginia Tech (1/22/12)
- Hit a last second shot to win a game: Sean Singletary vs. Duke (2/1/07) [jumper with one second in 0T]; J.R. Reynolds vs. Loyola Marymount (12/23/04) [layup with 1.5 seconds in regulation]
- Played every minute: Sylven Landesberg (45) vs. Clemson (2/15/09)
- Played 40 or more minutes: Mike Scott (44), Sammy Zeglinski (44), Jontel Evans (42) at Maryland (3/4/12)

VIRGINIA TEAM

- Won in Overtime: at Maryland, 75-72 (3/4/12)
- Lost in Overtime: vs. Miami, 62-69 (3/10/11)
- Played Two Overtimes: vs. Maryland, L 89-92 (2/19/05)
- Played Three Overtimes: vs. Georgetown, L 111-115 (3/15/00)
- Shot 70 percent for a Half: 70.8% (17-24) vs. Wake Forest 1st Half (2/8/12)
- Shot 60 percent in a Game: 60.5% (26-43) vs. George Mason (12/6/11)
- Shot less than 30 percent in a Game: 28.6% (16-56) vs. Duke (2/16/11)
- Shot 90 percent from the free throw line: 100.0 % (1-1) at Clemson (2/14/12)
- Shot 50 percent from 3-point line: 60.0% (6-10) vs. Maryland (2/18/12)
- Shot less than 30 percent in a half: 22.2% (6-27) in 1st Half vs. Delaware (11/13/12)
- Shot less than 20 percent in a half: 16.7% (4-24) in 2nd Half vs. Radford (12/7/10)
- Shot 55 percent or better and lost: 56.9% (29-51) vs. Duke (3/14/03)
- Attempted 50 FTs: 52 (made 34) vs. Howard (12/12/94)
- Made 30 FTs: 31 (36 att.) vs. Tennessee (3/18/07)
- Made 10 3-pt FGs: 10 vs. NC State (3/1/11)
- Failed to make a 3-pt FG: vs. Drake (11/21/11)
- Had 50 rebounds: 50 vs. North Carolina (1/15/09)
- Had 25 assists: 27 vs. Howard (11/21/01)
- Had 15 steals: 16 vs. NC State (2/24/08)
- Had 10 blocks: 10 at Virginia Tech (1/10/09)
- Scored 50 pts in a half: 58 at Minnesota, 2nd half (11/29/10)
- Scored 60 pts in a half: 60 vs. Gonzaga, 1st half (1/3/07)
- Scored 70 pts in a half: 70 vs. Coastal Carolina, 2nd half (11/20/00)
- Scored 100 pts (ACC): 103 vs. Maryland (1/16/07)
- Scored 100 pts (non-conf): 107 vs. VMI (11/16/08)
- Scored under 20 pts in 1st half: 15 vs. Delaware
- (11/13/12)
- Scored under 20 pts in 2nd half: 16 vs. BC (2/26/11)
- Scored under 50 pts in a game: 45 vs. Florida (3/16/12)

OPPONENT INDIVIDUALS

- Scored 30 points: Greivis Vasquez (30), Maryland (2/15/10)
- Scored 35 points: J.J. Redick (40), Duke (1/28/06)
- Scored 40 points: J.J. Redick (40), Duke (1/28/06)
- Scored 50 points: Len Chappell (50), Wake (2/12/62)
- Two players with 20 points: Kyle Singler (21) and Jon Scheyer (20), Duke (2/28/10)
- Three players with 20 points: Seth Curry (26), Kyle Ohman (26), Anthony Smith (21), Liberty (11/25/08)
- Two players with 30 points: Trevor Powell (31) and Tony Smith (31), Marquette (2/3/90)
- No players scored in double figures: George Mason (12/6/11)
- Five players scored in double figures: Isaiah Thomas (18), C.J. Wilcox (17), Abdul Gaddy (12), Terrence Ross (12), Justin Holiday (11), Washington (11/22/10)
- Six players scored in double figures: C.J. Harris (15), Ari Stewart (12), Travis McKie (12), J.T. Terrell (11), Ty Walker (11), Gary Clark (10), at Wake Forest (1/29/11)
- Seven players scored in double figures: Stanley Burrell (15), Drew Lavender (13), C.J. Anderson (12), B.J. Raymond (12), Josh Duncan (11), Charles Bronson (11), and Jason Love (10), at Xavier (1/3/08)
- Double-Double: Bradley Beal (14 pts, 11 rebs), Florida (3/16/12)

- Double-Double with points and assists: Eric Hayes (10 pts, 11 assts), at Maryland (1/20/09)
- Two players had a double-double: Harrison Barnes (14 pts, 11 rebs) and John Henson (10 pts, 10 rebs), at North Carolina (2/11/12)
- Had 15 rebounds: Richard Howell (18), NC State (1/28/12)
- Had 20 rebounds: Tim Duncan (23), Wake (2/22/97)
- Had 10 assists: Eric Hayes (11), at Maryland (1/20/09)
 S Blocked Shots: Robert Nwankwo (5), Towson
- (12/30/11) • **5 Steals:** Allen Tate (5), at Seattle (12/21/11)
- Hit a last second shot to win a game: lan Miller of Florida State (3/1/12) [0.8 seconds in regulation]

OPPONENT TEAM

- Shot less than 30 percent in a Game: 26.9% (14-52), Maryland (2/18/12)
- Shot less than 30 percent in a Game (ACC): 26.9% (14-52), Maryland (2/18/12)
- Shot 60 percent in a Game: 63.8% (37-58), at Xavier (1/3/08)
- Shot 55 percent or better and lost: 55.3% (26-47), Cleveland State (11/25/09)
- Scored 100 pts: 106, Washington (11/22/10)
- Scored 60 pts in a half: 60, at Miami, 2nd half (3/1/08)
- Scored under 20 pts in 1st half: 19, Wake (2/8/12)
- Scored under 20 pts in 2nd half: 15, Fairfield (11/12/12)
- Scored under 50 pts in a game: 45, Fairfield (11/12/12)
- Had 25 assists: 27, at Xavier (1/3/08)
- Had 15 steals: 15, VMI (11/16/08)
- Had 10 blocks: 10 at Maryland (3/5/11)
- Failed to make a 3-pt FG: vs. Arizona State (11/27/99)



John Paul Jones Arena Records

VIRGINIA PLAYERS

Points:	40, J.R. Reynolds
	vs. Wake Forest, 1/21/07
Most 1st Half Points:	23, Sean Singletary
	vs. Virginia Tech, 1/16/08
Most 2nd Half Points:	
	vs. Boston College, 2/4/09
Rebounds:	18, Mike Scott
B	vs. VMI, 11/16/08
Field Goals:	13, Sylven Landesberg
	vs. Boston College, 2/4/09
Field Goal Attempts:	23, Sylven Landesberg
Field Goal Pct.:	vs. Boston College, 2/4/09 1.000 (9-9), Mike Scott
rielu Goal ret.:	vs. Wake Forest, 2/8/12
3-Point Field Goals:	8, Mustapha Farrakhan
5-1 onit Field Goals.	vs. Howard, 1/4/11
3-Point FG Attempts:	12, Sean Singletary
· · · · · · · · · · · · · · · · · · ·	vs. Gonzaga, 1/3/07
	12, Sean Singletary
	vs. Georgia Tech, 2/24/07
3-Point FG Pct.: 1.0	000 (3-3), Šammy Zeglinski
	vs. Clemson, 2/15/09
	(3-3), KT Harrell
	vs. Radford , 12/7/10
Free Throws Made:	14, Sean Singletary
	vs. Hampton, 12/16/06
	14, Sylven Landesberg
	vs. Florida State, 1/24/09
Free Throw Attempts:	16, Sean Singletary
-	16, Sean Singletary vs. Hampton, 12/16/06
-	16, Sean Singletary vs. Hampton, 12/16/06 (14-14), Sylven Landesberg
FT Pct.: 1.000	16, Sean Singletary vs. Hampton, 12/16/06 (14-14), Sylven Landesberg vs. Florida State, 1/24/09
FT Pct.: 1.000	16, Sean Singletary vs. Hampton, 12/16/06 (14-14), Sylven Landesberg vs. Florida State, 1/24/09 ee times by Sean Singletary
FT Pct.: 1.000	16, Sean Singletary vs. Hampton, 12/16/06 (14-14), Sylven Landesberg vs. Florida State, 1/24/09
FT Pct.: 1.000	16, Sean Singletary vs. Hampton, 12/16/06 (14-14), Sylven Landesberg vs. Florida State, 1/24/09 ee times by Sean Singletary vs. Old Dominion, 3/24/08
FT Pct.: 1.000	16, Sean Singletary vs. Hampton, 12/16/06 (14-14), Sylven Landesberg vs. Florida State, 1/24/09 ee times by Sean Singletary vs. Old Dominion, 3/24/08 10, Jontel Evans vs. Howard, 1/4/11 7, Sean Singletary
FT Pct.: 1.000 Assists: 10, thr last Steals:	16, Sean Singletary vs. Hampton, 12/16/06 (14-14), Sylven Landesberg vs. Florida State, 1/24/09 ee times by Sean Singletary vs. Old Dominion, 3/24/08 10, Jontel Evans vs. Howard, 1/4/11 7, Sean Singletary vs. NC State, 2/24/08
FT Pct.: 1.000 Assists: 10, thru last	16, Sean Singletary vs. Hampton, 12/16/06 (14-14), Sylven Landesberg vs. Florida State, 1/24/09 ee times by Sean Singletary vs. Old Dominion, 3/24/08 10, Jontel Evans vs. Howard, 1/4/11 7, Sean Singletary

VIRGINIA TEAM

Most Points:	108 vs. Gonzaga, 1/3/07
Fewest Points:	41 vs. Duke, 2/16/11
Most 1st Half:	60 vs. Gonzaga, 1/3/07
Fewest 1st Half:	15, vs. Iowa State, 12/30/10
Most 2nd Half:	57 vs. Arizona, 11/12/06
Fewest 2nd Half:	15 vs. Duke, 2/16/11
Rebounds:	54 vs. UMES, 11/26/06
Field Goals:	43 vs. VMI, 11/16/08
Field Goal Attps.:	82 vs. UNC, 1/15/09
Field Goal Pct.:	.667 (32-48)
	vs. Howard, 1/4/11
3-Pt. FG:	18 vs. Gonzaga, 1/3/07
3-Pt. FG Attempts:	36 vs. Georgia Tech,
	1/27/08
3-Point FG Pct.:	.667 (10-15)
	vs. Georgia Tech, 1/22/11
Free Throws:	39 vs. Maryland, 1/16/07
FT Attempted:	49 vs. Maryland, 1/16/07
Free Throw Pct.:	1.000 (19-19)
	vs. Winthrop, 11/15/11
Assists:	24 vs. Howard, 11/14/07
	24 vs. VMI, 11/16/08
Steals:	16 vs. NC State, 2/24/08
Blocks:	12 vs. Longwood, 2/13/07
Most Turnovers:	21 vs. Longwood, 12/7/07
	21 vs. Hampton, 12/19/07
Fewest Turnovers:	4 vs. North Carolina, 2/25/12

OPPONENT PLAYERS Points:

	-
Points:	32, K.C. Rivers
	Clemson, 2/7/08
	32, Talor Battle
	Penn State, 11/30/09
Most 1st Half Points:	17, four times
	Last by Elijah Millsap
	UAB, 12/30/09
Most 2nd Half Points:	28, Talor Battle
	Penn State, 11/30/09
Rebounds:	16, Al Thornton
	Florida State, 2/17/07
Field Goals:	13, Elijah Millsap
	UAB, 12/30/09
Field Goal Attempts:	24, Malcolm Delaney
	Virginia Tech, 1/28/10
Field Goal Pct.:	.875 (7-8), Ahmed Grant
	IC Wilmington, (1/18/10)
3-Point Field Goals:	8, K.C. Rivers
	Clemson, 2/7/08
3-Pt. FG Attempts:	15, Malcolm Delaney
	Virginia Tech, 2/19/11
3-Pt. FG Pct.:	1.000 (5-5), Tony Dukes
	USC Upstate, 11/15/10
Free Throws Made:	15, Tyler Hansbrough
	North Carolina, 1/15/09
FT Attempted:	17, Tyler Hansbrough
	North Carolina, 1/15/09
FT Pct.:	1.000 (8-8), Tyrese Rice
	Boston College, 2/4/09
	1.000 (8-8), Sean Mosley
	Maryland, 3/6/10
Assists:	11, Cliff Hammonds
	Clemson, 2/7/08
Steals:	5, Jon Scheyer
DI 1	Duke, 2/28/10
Blocks:	6, Eric Hall
	Radford, 11/21/08

OPPONENT TEAM

Most Points:	97, VMI, 11/16/08
Fewest Points:	37, NJIT, 12/21/09
Most 1st Half:	50, North Carolina, 1/15/09
Fewest 1st Half:	13, Clemson, 2/2/11
Most 2nd Half:	61, Gonzaga, 1/3/07
Fewest 2nd Half	: 13, Maryland, 2/18/12
Rebounds:	48, North Carolina, 2/25/12
Field Goals:	37, VMI, 11/16/08
Field Goal Attps.:	79, VMI, 11/16/08
Field Goal Pct.:	.566 (30-53)
	Liberty, 11/25/08
3-Pt. FG:	16, Clemson, 2/7/08
3-Pt. FG Attempts:	39, Hartford, 12/30/07
3-Point FG Pct.:	.615 (16-26)
	Clemson, (2/7/08
Free Throws:	26, Boston College, 2/4/09
FT Attempted:	31, Boston College, 2/4/09
Free Throw Pct.:	.944 (17-18)
	American, 12/28/06
Assists:	22, Clemson, 2/7/08
Steals:	15, VMI, 11/16/08
Blocks:	10, Radford, 11/21/08
	North Carolina, 1/15/09
Most Turnovers:	25, NC State, 2/24/08
Fewest Turnovers:	4, Clemson, 1/31/12

RECORD AT JPJA

2006-07 to present 104 games 73-31

LONGEST WIN STREAK

12 games

from 1/16/07 vs. Maryland through 11/27/07 vs. Northwestern

LONGEST LOSING STREAK

4 games from 2/6/10 vs. Wake Forest through 3/6/10 vs. Maryland

MISCELLANEOUS

Biggest Comeback:	19 points				
vs. Arizo	na, 11/12/06				
Biggest Lead Given up in a l	Loss:14 points				
vs. Brad	dley, 3/26/08				
Largest Lead:	45 points				
vs. Northweste	ern, 11/27/07				
Biggest Deficit:	38 points				
vs. Cler	mson, 2/7/08				
Largest Margin of Victory:	42 points,				
vs. Northweste	ern, 11/27/07				
Largest Margin of Defeat:	31 points,				
vs. Cler	nson, 2/7/08				
Overtime Games (Record): 6 (2-4)					
Last: 61-64 loss vs. Wake Forest, 2/6/10					

012-13				4 11		- <i>G</i> 1	. h					11/0/	12)	A
		unds and t nutes vs. I				s off th	e benc	h at G	ieorg	ge Ma	ison (11/9/	12)	SINGLE GAME BESTS
														POINTSSeason:Career:3 on three occasionsACC:3 vs. Maryland (2/18/12)
														REBOUNDSSeason:3 at George Mason (11/9/12)Career:3, 2x last at George Mason (11/9/12)ACC:3 at Georgia Tech (1/19/12)
														FG MADE Season: Career: 1 on four occasions ACC: 1 vs. Maryland (2/18/12)
														FG ATTEMPTS Season: 2 vs. Delaware (11/13/12) Career: 2, 3x last vs. Delaware (11/13/12) ACC: 1 vs. Maryland (2/18/12)
														3 PT FG MADE Season: Career: 1 on three occasions ACC: 1 vs. Maryland (2/18/12)
														3 PT FG ATTEMPTS Season: 2 vs. Delaware (11/13/12) Career: 2, 2x last vs. Delaware (11/13/12) ACC: 1 vs. Maryland (2/18/12)
<u>nent</u> Mason eld	GP-GS 1-0 1-0	0-0 0-0	3FG-3FGA 0-0 0-0	FT-FTA 0-0 0-0 0-0	<u>Off-Def</u> 0-3 0-0 0-1	<u>Total</u> 3 0 1	<u>A</u> 2 1	TO 0 3 0	Blk 0 0 0	<u>Stl</u> 0 0 0	PF 1 0 0	<u>Min</u> 11 6 8	Pts 0 0	FT MADESeason:Career:1 at Georgia Tech (1/19/12)ACC:1 at Georgia Tech (1/19/12)
vare	1-0	0-2	0-2	0-0	0-1	I	I	U	U	U	U	0	0	FT ATTEMPTS Season: Career: 2 at Georgia Tech (1/19/12) ACC: 2 at Georgia Tech (1/19/12)
														ASSISTS Season: 2 at George Mason (11/9/12) Career: 2, 2x last at George Mason (11/9/12) ACC: 2 vs. Maryland (2/18/12)
														TURNOVERS Season: 3 vs. Fairfield (11/12/12) Career: 3 vs. Fairfield (11/12/12) ACC: 1 vs. Wake Forest (2/8/12)
														BLOCKS Season: Career: ACC:
														STEALS Season: Career: 2 vs. SC State (11/13/11) ACC:
														MINUTES Season: 11 at George Mason (11/9/12) Career: 11 at George Mason (11/9/12 ACC: 6 vs. Wake Forest (2/8/12)

2010-11	0-0	0-0.0										-	-	-	-	
ACC	0-0	0-0.0										-	-	-	-	
2011-12	11-0	35-3.2	4-6	.667	3-5	.600	1-2	.500	1-4	5-0.5	6-0	5	3	0	3	12-1.1
ACC	5-0	15-3.0	1-1	1.000	1-1	1.000	1-2	.500	1-2	3-0.6	0-0	4	1	0	0	4-0.8
2012-13	3-0	25-8.3	0-2	.000	0-2	.000	0-0	.000	0-4	4-1.3	1	4	3	0	0	0-0.0
ACC												-	-	-	-	
CAREER	18-0	67-3.7	4-8	.500	3-7	.429	1-2	.500	1-9	10-0.6	9-0	9	7	0	3	12-0.7
ACC	6-0	16-2.7	1-1	1.000	1-1	1.000	1-2	.500	1-2	3-0.5	0-0	4	1	0	0	4-0.7

Senior • Guard • 5-11 • 188 • Hampton, Va. • Bethel



2012-13 SEASON:

2012-13 GAME-BY-GAME:

FG-FGA 3FG-3FGA

0-0

0-0

FT-FTA

.000

Off-Def

0-1

Total

1

T0 Blk Stl

2

0 0 1 3

А

0

GP-GS

DNP

DNP

1-0

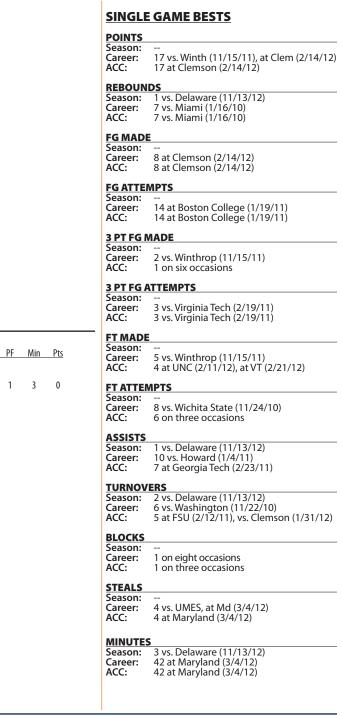
Opponent

Fairfield

Delaware

at G. Mason

- Missed the first two games of the season due to injury
- Returned to the lineup and played three minutes vs. Delaware (11/13/12)



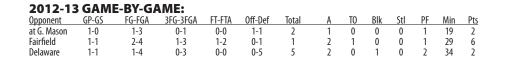
CAREE	R STAT	ISTICS														
Year	G-GS	Min-Avg.	FG-FGA	Pct.	3FG-3FGA	Pct.	FT-FTA	Pct.	Off-Def.	Reb-Avg.	PF-DQ	Ast	то	Blk	Stl	Pts-Avg
2009-10	31-11	512-16.5	31-84	.369	2-12	.167	9-16	.563	6-40	46-1.5	55-1	60	27	1	34	73-2.4
ACC	16-10	287-17.9	14-53	.264	0-7	.000	6-12	.500	5-18	23-1.4	34-1	31	13	1	19	34-2.1
2010-11	31-27	846-27.3	71-182	.390	5-14	.357	31-52	.596	13-60	73-2.4	72-0	109	58	2	40	178-5.7
ACC	16-14	432-27.0	39-108	.361	4-9	.444	11-18	.611	6-31	37-2.3	39-0	52	25	0	18	93-5.8
2011-12	32-32	984-30.8	97-206	.471	5-14	.357	36-58	.621	7-58	65-2.0	67-1	124	77	5	50	235-7.3
ACC	16-16	508-31.8	57-124	.460	2-7	.286	18-32	.563	4-31	35-2.2	34-1	67	40	2	24	134-8.4
2012-13	1-0	3-3.0	0-0	.000	0-0	.000	0-0	.000	0-0	0-0.0	1-0	0	2	0	0	0-0.0
ACC												-	-	-	-	
CAREER	95-70	2345-24.7	199-472	.422	12-40	.300	76-126	.603	26-159	185-1.9	195-2	293	164	8	124	486-5.2
ACC	48-40	1227-25.6	110-285	.386	6-23	.261	35-62	.565	15-80	95-2.0	107-2	150	78	3	61	261-5.4



Sophomore • Guard • 6-6 • 197 • Merrill, Wis. • Merrill

2012-13 SEASON:

- Has started the past two games
- Contributed two points, two rebounds and one assist in 19 minutes off the bench at George Mason (11/9/12)
- Tallied six points and career-high 29 minutes during first career start vs. Fairfield (11/12/12)
- Grabbed a career-best five rebounds in 34 minutes vs. Delaware (11/13/12)



SINGLE GAME BESTS

POINTS

(

(1

Season:	6 vs. Fairfeld (11/12/12)
Career: ACC:	7 at Virginia Tech (2/21/12) 7 at Virginia Tech (2/21/12)

<u>REBOU</u>NDS

Season:	5 vs. Delaware (11/13/12)
Career: ACC:	5 vs. Delaware (11/13/12) 3 on three occasions

FG MAD	E
Season:	2 vs. Fairfeld (11/12/12)
Career:	3 at Virginia Tech (2/21/12)
ACC:	3 at Virginia Tech (2/21/12)

FG ATTEMPTS

Season:	4, 2x last vs. Delaware (11/13/12)
Career:	6 vs. Md-Eastern Shore (12/27/11)
ACC:	5 on three occasions

3 PT FG MADE

Season:	1 vs. Fairfeld (11/12/12)
Career:	2 at Georgia Tech (1/19/12)
ACC:	2 at Georgia Tech (1/19/12)
	-

3 PT FG ATTEMPTS						
Season:	3, 2x last vs. Delaware (11/13/12)					
Career:	5 at Georgia Tech (1/19/12)					
ACC:	5 at Georgia Tech (1/19/12)					

 FT MADE

 Season:
 1 vs. Fairfeld (11/12/12)

 Career:
 1 vs. Fairfeld (11/12/12)

FT ATTEMPTSSeason:2 vs. Fairfeld (11/12/12)Career:2 vs. Fairfeld (11/12/12) ACC:

ASSISTS Season: Career: 2, 2x last vs. Delaware (11/13/12) 3 at Virginia Tech (2/21/12) 3 at Virginia Tech (2/21/12) ACC:

TURNOV	ERS
Season:	1 vs. Fairfeld (11/12/12)
Career:	2 at Georgia Tech (1/19/12)
ACC:	2 at Georgia Tech (1/19/12)

BLOCKS Season:

1 vs. Delaware (11/13/12) Career: 1, 2x last vs. Delaware (11/13/12) ACC: 1 vs. Wake Forest (2/8/12)

Season:

ACC:

Career: 1 on three occasions 1 on three occasions

MINUTES

Season:	34 vs. Delaware (11/13/12)
Career:	34 vs. Delaware (11/13/12)
ACC:	28 at Virginia Tech (2/21/12)
Career:	34 vs. Delaware (11/13/12)

CAREE	R STAT	ISTICS														
Year	G-GS	Min-Avg.	FG-FGA	Pct.	3FG-3FGA	Pct.	FT-FTA	Pct.	Off-Def.	Reb-Avg.	PF-DQ	Ast	то	Blk	Stl	Pts-Avg
2011-12	21-0	220-10.5	12-43	.279	7-31	.226	0-0	.000	2-15	17-0.8	18-0	5	9	1	3	31-1.5
ACC	16-0	171-10.7	9-31	.290	5-23	.217	0-0	.000	1-15	16-1.0	15-0	5	6	1	3	23-1.4
2012-13	3-2	82-27.3	4-11	.364	1-7	.143	1-2	.500	1-7	8-2.7	4-0	5	1	1	0	10-1.7
ACC												-	-	-	-	
CAREER	24-2	302-12.6	16-54	.296	8-38	.211	1-2	.500	3-22	25-1.0	22	10	10	2	0	41-1.7
ACC	16-0	171-10.7	9-31	.290	5-23	.217	0-0	.000	1-15	16-1.0	15-0	5	6	1	3	23-1.4

012-1	3 SEAS		<u>hman</u> •	Guard	 •6-3 •	172.	Lexi	ngto	n ₇ Ky	Շ∘Լ	exing	iton	<u>Christia</u>	an
Posted f	five poin	ts as starte	r in 27 m	ninutes d	uring co	llegiate	debut	at Ge	orge I	Mason	n			SINGLE GAME BESTS
														POINTS Season: 5 at George Mason (11/9/12) Career: 5 at George Mason (11/9/12) ACC:
														REBOUNDSSeason:1 vs. Fairfeld (11/12/12)Career:1 vs. Fairfeld (11/12/12)ACC:
														FG MADESeason:2 at George Mason (11/9/12)Career:2 at George Mason (11/9/12)ACC:
														FG ATTEMPTSSeason:6 at George Mason (11/9/12)Career:6 at George Mason (11/9/12)ACC:
														3 PT FG MADE Season: 1 at George Mason (11/9/12) Career: 1 at George Mason (11/9/12) ACC:
														3 PT FG ATTEMPTSSeason:5 at George Mason (11/9/12)Career:5 at George Mason (11/9/12)ACC:
12-13 <u>onent</u> Mason ield ware	B GAMI GP-GS 1-1 1-1 1-0	E-BY-GA FG-FGA 2-6 0-0 0-1	ME: <u>3FG-3FGA</u> 1-5 0-0 0-1	FT-FTA 0-0 0-0 0-0	0ff-Def 0-0 0-1 0-0	<u>Total</u> 0 1 0	A 0 0 0	<u>T0</u> 1 0 0	Blk 0 0 0	Stl 0 0 0	PF 1 1 1	<u>Min</u> 27 18 5	Pts 5 0 0	FT MADE Season: Career: ACC:
Mult	10		0 1	00	00	Ū	Ū	Ū	Ū	Ū		5	0	FT ATTEMPTS Season: Career: ACC:
														ASSISTS Season: Career: ACC:
														TURNOVERSSeason:1 at George Mason (11/9/12)Career:1 at George Mason (11/9/12)ACC:
														BLOCKS Season: Career: ACC:
														STEALS Season: Career: ACC:
														MINUTES Season: 27 at George Mason (11/9/12) Career: 27 at George Mason (11/9/12) ACC:

Year	G-GS	Min-Avg.	FG-FGA	Pct.	3FG-3FGA	Pct.	FT-FTA	Pct.	Off-Def.	Reb-Avg.	PF-DQ	Ast	то	Blk	Stl	Pts-Avg
2012-13	3-2	50-16.7	2-7	.286	1-6	.167	0-0	.000	0-1	1-0.5	3-0	0	1	0	0	5-1.7
ACC												-	-	-	-	
CAREER	3-2	50-16.7	2-7	.286	1-6	.167	0-0	.000	0-1	1-0.5	3-0	0	1	0	0	5-1.7
ACC												-	-	-	-	

TEVENJONES

R-Freshman • Guard • 6-0 • 180 • Kannapolis, N.C. • Fishburne Military School



2012-13 SEASON:

<u>ACC</u> CAREER

ACC

- \bullet Missed the first game at George Mason (11/9/12) and two exhibition due to team suspension
- Missed the Fairfield (11/12/12) and Delaware (11/13/12) games due to injury

SINGLE GAME BESTS

Seas Care ACC: 3PT Seas Care ACC: ACC: Mason DNP Bik Sti PF Min Pts eld DNP DNP ware DNP ACC:	: INDS : DE : : : EMPTS : : : : : : : : : : : : : :
12-13 GAME-BY-GAME: FGM	
ACC: FGM Seas Care ACC: FGA Seas Care ACC: FGA Seas Care ACC: FGA Seas Care ACC: FGA Seas Care ACC: FGA Seas Care ACC: FGA Seas Care ACC: FGA Seas Care ACC: FGA Seas Care ACC: FGA Seas Care ACC: Seas Care ACC: Seas Care ACC: Seas Care ACC: Seas Care ACC: Seas Care ACC: Seas Care ACC: Seas Care ACC: Seas Care ACC: Seas Care ACC: Seas Care ACC: Seas Care ACC: Seas Care ACC: Seas Care ACC: Care ACC: Seas Care ACC: Seas Care ACC: ACC: Seas Care ACC: Care	INDS
12-13 GAME-BY-GAME: FG M 12-13 GAME - BY-GAME: FG M 12-13 GAME - BY-GAME: FG M 13-14 GP-GS FG M 14-15 GP FG M 15-15 GP FG M 15-16 GP FG M 15-17 GP FG M 15-17 GP FG M 15-17 GP FG M 15-18 GP	: DE EMPTS : EMPTS : : : : : : : : : : : : : :
12-13 GAME-BY-GAME: FG M 12-13 GAME - BY-GAME: FG M 12-13 GAME - BY-GAME: FG M 13-14 GP-GS FG M 14-15 GP FG M 15-15 GP FG M 15-16 GP FG M 15-17 GP FG M 15-17 GP FG M 15-17 GP FG M 15-18 GP	: DE EMPTS : EMPTS : : : : : : : : : : : : : :
Care ACC: Seas Care Care Care Seas Care Care Care ACC: Seas Care Care ACC: Seas Care ACC: Seas Care Mason DNP Seas Mason DNP Seas Mason DNP Seas Care ACC: Seas Care Care ACC: Mason DNP Seas Mason DNP Seas ACC: Seas Care ACC: Seas Care Care ACC:	 DE EMPTS -
12-13 GAME-BY-GAME: FG M 12-13 GAME-BY-GAME: FG A 12-13 GAME-BY-GAME: FI M 13-14 GP-GS FG-FGA 14-15 GP-GS FG-FGA 15-15 GA FI M 16-15 GA FI M 16-15 GA FI M	 DE -
12-13 GAME-BY-GAME: FGA 12-13 GAME-BY-GAME: 3PT Seas Care ACC: 3PT Mason DNP eld DNP ware DNP Game ACC: Game FT Mis Seas Care ACC: ACC: Mason DNP ware DNP ACC: ACC: BLOD BLOD	DE
12-13 GAME-BY-GAME: FGA ment GP-GS FG-FGA 3FG-3FG-GA Mason DNP Seas Care Mason DNP A TO Blk Stl PF Min Pts Seas Care ACC: ACC: ACC: ACC: ACC: ACC: Mason DNP NP A TO Blk Stl PF Min Pts Seas Care ACC: A TO Blk Stl PF Min Pts Seas Mason DNP A TO Blk Stl PF Min Pts Seas Mase DNP A TO Blk Stl PF Min Pts Seas Care ACC: ACC: <t< td=""><td>: EMPTS :</td></t<>	: EMPTS :
12-13 GAME-BY-GAME: FGA ment GP-GS FG-FGA 3FG-3FG-GA Mason DNP Seas Care Mason DNP A TO Blk Stl PF Min Pts Seas Care ACC: ACC: ACC: ACC: ACC: ACC: Mason DNP NP A TO Blk Stl PF Min Pts Seas Care ACC: A TO Blk Stl PF Min Pts Seas Mason DNP A TO Blk Stl PF Min Pts Seas Mase DNP A TO Blk Stl PF Min Pts Seas Care ACC: ACC: <t< td=""><td>: EMPTS :</td></t<>	: EMPTS :
12-13 GAME-BY-GAME: FG A Incert GP-GS FG-A Seas Seas Seas Mason DNP eld DNP Mare DNP ACC: FIM TACC: Seas Care ACC: Mason DNP Vare DNP ACC: TACC: ACC: TACC: ACC: ACC: ACC: ACC: Mason DNP ACC: ACC: ACC: ACC: ACC: ACC: ACC: ACC: ACC: ACC: ACC: ACC: ACC: BL ACC: BL ACC: BL ACC: BL	 EMPTS -
12-13 GAME-BY-GAME: Image: Sease	EMPTS
12-13 GAME-BY-GAME: Seas Care ACC: intent GP-GS FG-GA 3FG-3FGA FT Minore Seas Care ACC: Mason DNP ware DNP Vare DNP ACC: Seas Care ACC: Image: Care ACC: Seas Care ACC:	: 5 MADE : 5 ATTEMPTS : DE
12-13 GAME-BY-GAME: Seas Care ACC: intent GP-GS FG-GA 3FG-3FGA FT Minore Seas Care ACC: Mason DNP ware DNP Vare DNP ACC: Seas Care ACC: Image: Care ACC: Seas Care ACC:	: 5 MADE : 5 ATTEMPTS : DE
12-13 GAME-BY-GAME: FI Inent GP-GS FG-FGA 3FG-3FGA FI Min Mason DNP eld DNP ware DNP Vare DNP Seas: Garee Garee Garee Garee Garee Garee Garee ACC: FIM Seas: Garee Garee Garee ACC: Garee Garee Garee Garee <td> </td>	
ACC: 3 PT Seas Care ACC: 12-13 GAME-BY-GAME: Intent GP-GS FG-FGA 3FG-3FGA FT-FTA Off-Def Total A TO Blk Stl PF Min Pts Mason DNP eld DNP ware DNP Eld DNP Kare DNP Eld Seas Care ACC: 4 CC: 4 CC: 5 Care ACC: 5	 5 MADE 5 ATTEMPTS DE
12-13 GAME-BY-GAME: 3 PT inent GP-GS FG-FGA 3FG-3FGA FT-FTA Off-Def Total A TO Bik Sti PF Min Pts Seas Care ACC: Mason DNP NP NP NP NP Seas Care ACC: Seas Care ACC: BLO Seas Care ACC: BLO Seas Care ACC: BLO Seas Care ACC: BLO Seas ACC: BLO Seas Care ACC: BLO Seas ACC: BLO ACC: ACC: BLO ACC: BLO ACC: ACC: ACC: ACC: ACC: ACC: ACC: ACC:	: 5 ATTEMPTS : DE
12-13 GAME-BY-GAME: 3 PT inent GP-GS FG-FGA 3FG-3FGA FT-FTA Off-Def Total A TO Bik Sti PF Min Pts Seas Care ACC: Mason DNP NP NP NP NP Seas Care ACC: Seas Care ACC: BLO Seas Care ACC: BLO Seas Care ACC: BLO Seas Care ACC: BLO Seas ACC: BLO Seas Care ACC: BLO Seas ACC: BLO ACC: ACC: BLO ACC: BLO ACC: ACC: ACC: ACC: ACC: ACC: ACC: ACC:	: 5 ATTEMPTS : DE
12-13 GAME-BY-GAME: Gareacon Careacon	 5 ATTEMPTS DE
ACC: 12-13 GAME-BY-GAME: Intent GP-GS FG-FGA 3FG-3FGA FT-FTA Off-Def Total A TO BIK Sti PF Min Pts Mason DNP eld DNP ware DNP FTA Seas Care ACC: BSeas Care ACC: ITURI Seas Care ACC: BLOB Seas Care ACC: BLOB Seas	 5 ATTEMPTS DE
J2-13 GAME-BY-GAME: FT-FTA Off-Def Total A TO Blk Stl PF Min Pts FTM Mason DNP eld DNP NP Seass Caree Vare DNP FTA Seass Caree ACC: Bio Seass Caree ACC: Seass Caree Vare DNP FTA Seass Caree ACC: ACC: Bio Seass Caree ACC: Seass Caree ACC: Bio Seass Caree ACC: Seass Vare DNP Seass Caree ACC: Seass Caree BLO Seass Seass Caree ACC: BLO Seass	<u>5 ATTEMPTS</u>
12-13 GAME-BY-GAME: FT M ment GP-GS FG-FGA 3FG-3FGA FT-FTA Off-Def Total A TO Bik Sti PF Min Pts Seas Care Mason DNP DNP DNP DNP FT A Seas Care ACC: ACC	: DE
12-13 GAME-BY-GAME: FT M ment GP-GS FG-FGA 3FG-3FGA FT-FTA Off-Def Total A TO Bik Sti PF Min Pts Seas Care Mason DNP DNP DNP DNP FT A Seas Care ACC: ACC	: DE
ACC: 12-13 GAME-BY-GAME: ment GP-GS FG-3FGA 3FG-3FGA FT-FTA Off-Def Total A TO BIk Sti PF Min Pts Mason DNP eld DNP ware DNP FTA Seas Care ACC: Mason Care ACC: BLO Seas Seas Care ACC: BLO Seas	 DE
12-13 GAME-BY-GAME: Image: GP-GS FG-FGA 3FG-3FGA FT-FTA Off-Def Total A TO Blk Stl PF Min Pts Seass Caree AcC: Acc: <td>DE</td>	DE
Inent GP-GS FG-FGA 3FG-3FGA FT-FTA Off-Def Total A TO Blk Stl PF Min Pts Mason DNP eld DNP ware DNP FT A Seas Care ACC: ASSI Seas Care ACC: BLO Seas	
Inent GP-GS FG-FGA 3FG-3FGA FT-FTA Off-Def Total A TO Blk Stl PF Min Pts Mason DNP eld DNP ware DNP FT A Seas Care ACC: ASSI Seas Care ACC: BLO Seas	
Mason DNP eld DNP ware DNP FT A Seas Care ACC: ASSI Seas Care ACC: I Seas Care ACC: BLO Seas Care ACC: BLO Seas Care ACC: BLO Seas	
eld DNP ware DNP FT A Seas Care ACC: ASSI Seas Care ACC: BLO Seas Care ACC: BLO Seas	
FTA Seas Care ACC: Seas Care ACC: TURI Seas Care ACC: BLO Seas	
Seas Care ACC: Seas Care ACC: TUR Seas Care ACC: BLO Seas	
Care ACC: Seas Care ACC: TUR Seas Care ACC: BLO Seas	EMPTS
ACC: ASSI Seas Care ACC: TURI Seas Care ACC: BLO Seas Care ACC: BLO Seas	
ASSI Seas Care ACC: TURI Seas Care ACC: BLO Seas	
Seas Care ACC: <u>TUR</u> Seas Care ACC: BLO Seas	
Seas Care ACC: <u>TUR</u> Seas Care ACC: BLO Seas	S
ACC: TURI Seas Care ACC: BLO Seas	
TUR Seas Care ACC: BLO Seas	
Seas Care ACC: BLO Seas	
Seas Care ACC: BLO Seas	WERE
Care ACC: BLO Seas	
ACC: BLO Seas	
BLO Seas	
Seas	
ACC	
ACC:	
STEA	
Seas	
Care	5
ACC:	5 :
	5 :
MIN	S
Seas	S
Care	S
ACC:	5 ES
	S
	5 ES
AREER STATISTICS	5 ES
ar G-GS Min-Avg. FG-FGA Pct. 3FG-3FGA Pct. FT-FTA Pct. Off-Def. Reb-Avg. PF-D	5 ES

--

--

--

. . . .





Freshman • Forward/Center • 6-11 • 227 • Monroe, N.Y. • Blair Academy

2012-13 SEASON:

2012-13 GAME-BY-GAME:

FG-FGA

2-6

3-8

0-2

3FG-3FGA

.333

.375

.000

FT-FTA

0-0

0-0

0-0

Off-Def

0-1

1-2

0-1

Total

1

3

1

T0 Blk Stl PF Min Pts

1

1 1

0 0 18

16 6

5

5

0

2

1

0

0

Α

0

0 0 0 0

0

GP-GS

1-1

1-0

1-0

Opponent

Fairfield

Delaware

at G. Mason

- Tallied five points and one rebound as starter in collegiate debut at George Mason (11/9/12)
- Scored six points off the bench vs. Fairfield (11/12/12)
- Played a season-low five minutes vs. Delaware (11/13/12)

SINGLE GAME BESTS

POINTS Season:

6 vs. Fairfield (11/12/12) Career: 6 vs. Fairfield (11/12/12) ACC:

REBOUNDS Season: 3 vs. Fairfield (11/12/12) Career: 3 vs. Fairfield (11/12/12) ACC:

FG MADE Season: 3 vs. Fairfield (11/12/12) Career: 3 vs. Fairfield (11/12/12) ACC:

FG ATTEMPTSSeason:8 vs. Fairfield (11/12/12)Career:8 vs. Fairfield (11/12/12) ACC:

3 PT FG MADE Season: 1 at C

1 at George Mason (11/9/12) 1 at George Mason (11/9/12) Career: ACC:

 Season:
 1, 2x last vs. Fairfield (11/12/12)

 Career:
 1, 2x last vs. Fairfield (11/12/12)
 ACC:

FT MADE

Season: --Career: ---ACC: ___

FT ATTEMPTS

Season: Career: ---

ACC:

- ASSISTS Season: Career: ---
- ACC: ---

TURNOVERS

Season: 1, 2x last vs. Delaware (11/13/12) Career: 1, 2x last vs. Delaware (11/13/12) ACC:

BLOCKS

Season: 1 vs. Delaware (11/13/12) Career: 1 vs. Delaware (11/13/12) ACC:

STEALS

Career:

ACC:

--

MINUTES

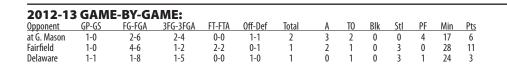
Season: Career: 18 at George Mason (11/9/12) 18 at George Mason (11/9/12) ACC:

CAREE	R STAT	ISTICS														
Year	G-GS	Min-Avg.	FG-FGA	Pct.	3FG-3FGA	Pct.	FT-FTA	Pct.	Off-Def.	Reb-Avg.	PF-DQ	Ast	то	Blk	Stl	Pts-Avg
2012-13	3-1	39-13.0	5-16	.313	1-2	.500	0-0	.000	1-4	5-1.7	3-0	0	2	1	0	11-3.7
ACC												-	-	-	-	
CAREER	3-1	39-13.0	5-16	.313	1-2	.500	0-0	.000	1-4	5-1.7	3-0	0	2	1	0	11-3.7
ACC												-	-	-	-	

Freshman • Forward • 6-8 • 207 • Milton, Ga. • Milton

2012-13 SEASON:

- \bullet Tallied six points on a pair of three-pointers in collegiate debut at George Mason (11/9/12)
- Recorded 11 points and three steals in 28 minutes off the bench vs. Fairfield (11/12/12)
- Made first career start vs. Delaware (11/13/12)
- Had three steals vs. Fairfield (11/12/12) and Delaware (11/13/12)



SINGLE GAME BESTS

POINTS Season:

11 vs. Fairfield (11/12/12) Career: 11 vs. Fairfield (11/12/12) ACC:

REBOUNDS Season: 2 at George Mason (11/9/12) Career: 2 at George Mason (11/9/12) ACC:

FG MADE Season:

4 vs. Fairfield (11/12/12) 4 vs. Fairfield (11/12/12) Career: ACC:

FG ATTEMPTS

8 vs. Delaware (11/13/12) 8 vs. Delaware (11/13/12) Season: Career: ACC:

3 PT FG MADE Season: 2 at 0

2 at George Mason (11/9/12) 2 at George Mason (11/9/12) Career: ACC:

 B PT FG ATTEMPTS

 Season:
 5 vs. Delaware (11/13/12)

 Career:
 5 vs. Delaware (11/13/12)
 ACC:

FT MADE

Season: 2 vs. Fairfield (11/12/12) Career: 2 vs. Fairfield (11/12/12) ACC:

FT ATTEMPTS

2 vs. Fairfield (11/12/12) 2 vs. Fairfield (11/12/12) Season: Career: ACC:

ASSISTS Season: Career: 3 at George Mason (11/9/12) 3 at George Mason (11/9/12) ACC: --

TURNOVERS

Season: 2 at George Mason (11/9/12) Career: 2 at George Mason (11/9/12) ACC:

BLOCKS

Season: Career: ACC:

STEALS

3, 2x last vs. Delaware (11/13/12) Career: 3, 2x last vs. Delaware (11/13/12) ACC:

MINUTES

Season: Career: 28 vs. Fairfield (11/12/12) 28 vs. Fairfield (11/12/12) ACC:

CAREE	R STAT	ISTICS														
Year	G-GS	Min-Avg.	FG-FGA	Pct.	3FG-3FGA	Pct.	FT-FTA	Pct.	Off-Def.	Reb-Avg.	PF-DQ	Ast	то	Blk	Stl	Pts-Avg
2012-13	3-1	69-23.0	7-20	.350	4-11	.364	2-2	1.000	2-2	4-1.0	5-0	5	4	0	6	20-6.7
ACC												-	-	-	-	
CAREER	3-1	69-23.0	7-20	.350	4-11	.364	2-2	1.000	2-2	4-1.0	5-0	5	4	0	6	20-6.7
ACC												-	-	-	-	





Junior • Guard • 6-6 • 211 • Chelan, Wash. • Chelan

2012-13 SEASON:

- Has led Virginia in scoring in each of the first three games
- Averaging a career-high 18 points and 6.3 rebounds per game
- Tallied 19 points and eight rebounds at George Mason (11/9/12)
- Led team with 15 points vs. Fairfield
- Scored a season-high 20 points vs. Delaware (11/13/12)
- Shooting a career-high 43.8 percent from three-point range (7-16)



SINGLE GAME BESTS

POINTS Season:

1 011115	
Season:	20 vs. Delaware (11/13/12)
Career:	24 at Minnesota (11/29/10)
ACC:	19, 2x last vs. Clemson (1/31/12)
REBOUN	DS
Season:	8 at George Mason (11/9/12)
Career:	10 vs. Boston College (2/26/11)
ACC:	10 vs. Boston College (2/26/11)

areer:	10 vs. Boston College (2/26/11)
CC:	10 vs. Boston College (2/26/11)

FG MADE

Season:	7 vs. Delaware (11/13/12)
Career:	8, 2x last at Minnesota (11/29/10)
ACC:	7, 2x last vs. Clemson (1/31/12)

FG ATTEMPTS

Season:	19 vs. Delaware (11/13/12)
Career:	19 vs. Delaware (11/13/12)
ACC:	14 at Florida State (2/12/11)

3 PT FG MADE

Season:	4 at George Mason (11/9/12)
Career:	5, 2x last vs. Clemson (1/31/12)
ACC:	5 vs. Clemson (1/31/12)

3 PT FG ATTEMPTS

9 vs. Delaware (11/13/12)
10 vs. Radford (12/7/10)
9, 2x last at Georgia Tech (2/23/11)

FT MADE

5 vs. Fairfield (11/12/12)
8 vs. NC State (3/9/12)
7 vs. NC State (3/1/11)

FT ATTEMPTS

Season:	6 vs. Fairfield (11/12/12)
Career:	10 vs. NC State (3/9/12)
ACC:	7 vs. NC State (3/1/11)

ASSISTS

Season:	3, 2x last vs. Fairfield (11/12/12)
Career:	5 vs. Florida State (3/1/12)
ACC:	5 vs. Florida State (3/1/12)

TURNOVERS

Season:	4 at George Mason (11/9/12)
Career:	5 vs. Florida State (3/1/12)
ACC:	5 vs. Florida State (3/1/12)

BLOCKS	
Season:	1 vs. Fairfield (11/12/12)
Career:	3 vs. North Carolina (2/25/12)
ACC:	3 vs. North Carolina (2/25/12)

STEALS

Season:	1 vs. Fairfield (11/12/12)
Career:	4, 2x last vs. Michigan (11/29/11)
ACC:	3, 2x last vs. Virginia Tech (2/19/11)

MINUTE	S
Season:	38 vs. Delaware (11/13/12)
Career:	41 at Miami (2/5/11)
ACC:	41 at Miami (2/5/11)

Min-Avg.	FG-FGA	Pct.	3FG-3FGA	Pct.	FT-FTA	Pct.	Off-Def.	Reb-Avg.	PF-DQ	Ast	TO	Blk	Stl	Pts-Avg
910-29.4	107-256	.418	65-156	.417	44-58	.759	35-100	135-4.4	69-2	39	49	11	27	323-10.4
512-32.0	55-140	.393	39-93	.419	30-39	.769	18-63	81-5.1	35-2	22	25	6	13	179-11.2
969-30.3	121-274	.442	49-129	.380	71-92	.772	29-95	124-3.9	68-2	55	46	12	23	362-11.3
472-29.5	56-129	.434	25-57	.439	18-28	.643	20-44	64-4.0	38-1	30	27	8	8	155-9.7
107-35.7	18-45	.400	7-16	.438	11-14	.786	5-14	19-6.3	10-1	7	8	1	1	54-18.0
										-	-	-	-	
1986-30.1	246-575	.428	121-301	.402	126-164	.768	69-209	278-4.2	147-5	101	103	24	51	739-11.2
984-30.8	111-269	.413	64-150	.427	48-67	.716	38-107	145-4.5	73-3	52	52	14	21	334-10.4
	910-29.4 512-32.0 969-30.3 472-29.5 107-35.7 1986-30.1	910-29.4 107-256 512-32.0 55-140 969-30.3 121-274 472-29.5 56-129 107-35.7 18-45 1986-30.1 246-575	910-29.4 107-256 .418 512-32.0 55-140 .393 969-30.3 121-274 .442 472-29.5 56-129 .434 107-35.7 18-45 .400 1986-30.1 246-575 .428	910-29.4 107-256 .418 65-156 512-32.0 55-140 .393 39-93 969-30.3 121-274 .442 49-129 472-29.5 56-129 .434 25-57 107-35.7 18-45 .400 7-16 1986-30.1 246-575 .428 121-301	910-29.4 107-256 .418 65-156 .417 512-32.0 55-140 .393 39-93 .419 969-30.3 121-274 .442 49-129 .380 472-29.5 56-129 .434 25-57 .439 107-35.7 18-45 .400 7-16 .438 1986-30.1 246-575 .428 121-301 .402	910-29.4 107-256 .418 65-156 .417 44-58 512-32.0 55-140 .393 39-93 .419 30-39 969-30.3 121-274 .442 49-129 .380 71-92 472-29.5 56-129 .434 25-57 .439 18-28 107-35.7 18-45 .400 7-16 .438 11-14 1986-30.1 246-575 .428 121-301 .402 126-164	910-29.4 107-256 .418 65-156 .417 44-58 .759 512-32.0 55-140 .393 39-93 .419 30-39 .769 969-30.3 121-274 .442 49-129 .380 71-92 .772 472-29.5 56-129 .434 25-57 .439 18-28 .643 107-35.7 18-45 .400 7-16 .438 11-14 .786 1986-30.1 246-575 .428 121-301 .402 126-164 .768	910-29.4 107-256 .418 65-156 .417 44-58 .759 35-100 512-32.0 55-140 .393 39-93 .419 30-39 .769 18-63 969-30.3 121-274 .442 49-129 .380 71-92 .772 29-95 472-29.5 56-129 .434 25-57 .439 18-28 .643 20-44 107-35.7 18-45 .400 7-16 .438 11-14 .786 5-14 1986-30.1 246-575 .428 121-301 .402 126-164 .768 69-209	910-29.4 107-256 .418 65-156 .417 44-58 .759 35-100 135-4.4 512-32.0 55-140 .393 39-93 .419 30-39 .769 18-63 81-5.1 969-30.3 121-274 .442 49-129 .380 71-92 .772 29-95 124-3.9 472-29.5 56-129 .434 25-57 .439 18-28 .643 20-44 64-4.0 107-35.7 18-45 .400 7-16 .438 11-14 .786 5-14 19-6.3 1986-30.1 246-575 .428 121-301 .402 126-164 .768 69-209 278-4.2	910-29.4 107-256 .418 65-156 .417 44-58 .759 35-100 135-4.4 69-2 512-32.0 55-140 .393 39-93 .419 30-39 .769 18-63 81-5.1 35-2 969-30.3 121-274 .442 49-129 .380 71-92 .772 29-95 124-3.9 68-2 472-29.5 56-129 .434 25-57 .439 18-28 .643 20-44 64-4.0 38-1 107-35.7 18-45 .400 7-16 .438 11-14 .786 5-14 19-6.3 10-1	910-29.4 107-256 .418 65-156 .417 44-58 .759 35-100 135-4.4 69-2 39 512-32.0 55-140 .393 39-93 .419 30-39 .769 18-63 81-5.1 35-2 22 969-30.3 121-274 .442 49-129 .380 71-92 .772 29-95 124-3.9 68-2 55 472-29.5 56-129 .434 25-57 .439 18-28 .643 20-44 64-4.0 38-1 30 107-35.7 18-45 .400 7-16 .438 11-14 .786 5-14 19-6.3 10-1 7 <	910-29.4 107-256 .418 65-156 .417 44-58 .759 35-100 135-4.4 69-2 39 49 512-32.0 55-140 .393 39-93 .419 30-39 .769 18-63 81-5.1 35-2 22 25 969-30.3 121-274 .442 49-129 .380 71-92 .772 29-95 124-3.9 68-2 55 46 472-29.5 56-129 .434 25-57 .439 18-28 .643 20-44 64-4.0 38-1 30 27 107-35.7 18-45 .400 7-16 .438 11-14 .786 5-14 19-6.3 10-1 7 8 -	910-29.4 107-256 .418 65-156 .417 44-58 .759 35-100 135-4.4 69-2 39 49 11 512-32.0 55-140 .393 39-93 .419 30-39 .769 18-63 81-5.1 35-2 22 25 6 969-30.3 121-274 .442 49-129 .380 71-92 .772 29-95 124-3.9 68-2 55 46 12 472-29.5 56-129 .434 25-57 .439 18-28 .643 20-44 64-4.0 38-1 30 27 8 107-35.7 18-45 .400 7-16 .438 11-14 .786 5-14 19-6.3 10-1 7 8 1	910-29.4 107-256 .418 65-156 .417 44-58 .759 35-100 135-4.4 69-2 39 49 11 27 512-32.0 55-140 .393 39-93 .419 30-39 .769 18-63 81-5.1 35-2 22 25 6 13 969-30.3 121-274 .442 49-129 .380 71-92 .772 29-95 124-3.9 68-2 55 46 12 23 472-29.5 56-129 .434 25-57 .439 18-28 .643 20-44 64-4.0 38-1 30 27 8 8 107-35.7 18-45 .400 7-16 .438 11-14 .786 5-14 19-6.3 10-1 7 8 1 1 <t< td=""></t<>

3

2012-13 GAME-BY-GAME: Opponent GP-GS FG-FGA 3FG-3FGA FT-FTA Off-Def Total T0 Blk Stl PF Min Pts A 1-7 2-5 2-2 19 15 at G. Mason 3-4 5-6 3-4 0 1 35 34 1-1 6-15 5-11 4-7 3 3 1 0 1 0 3 2 5 8 7 4 1 Fairfield 1-1 0-0 1-1 7-19 3-9 4 0 38 Delaware 20

JUSTIN MILLER

Freshman • Guard • 6-1 • 175 • Columbia, Mo. • Rock Bridge



2012-13 SEASON:

• Has not played this season

2012-13 GAME-BY-GAME:

GP-GS

DNP DNP

DNP

Opponent at G. Mason vs. Fairfield

vs. Delaware

	POINTS
	Season:
	Career:
	ACC:
	REBOUNDS
	Season:
	Career:
	ACC:
	FG MADE
	Season:
	Career:
	ACC:
	FG ATTEMPTS
	Season:
	Career:
	ACC:
	ACC:
	3 PT FG MADE
	Season:
	Career:
	ACC:
	3 PT FG ATTEMPTS
	Season:
	Career: ACC:
Y-GAME:	_ ACC:
-FGA 3FG-3FGA FT-FTA Off-Def Total A TO BIk Stl PF Min Pts	FT MADE
	Season:
	Career:
	ACC:
	FT ATTEMPTS
	Season:
	Career:
	ACC:
	ASSISTS
	Season:
	Career:
	ACC:
	TURNOVERS
	Season:
	Career:
	ACC:
	BLOCKS
	Season:
	Career:
	ACC:
	STEALS
	Season:
	Career: ACC:
	MINUTES
	Season:
	Career:
	ACC:

SINGLE GAME BESTS

CAREE	R STAT															
Year	G-GS	Min-Avg.	FG-FGA	Pct.	3FG-3FGA	Pct.	FT-FTA	Pct.	Off-Def.	Reb-Avg.	PF-DQ	Ast	то	Blk	Stl	Pts-Avg
2012-13		-								-						-
ACC												-	-	-	-	
CAREER																
ACC												-	-	-	-	

BROCD

Sophomore • Guard • 6-5 • 215 • Norcross, Ga. • Greater Atlanta Christian School



2012-13 SEASON:

• Has missed the first three games due to an ankle injury

SINGLE GAME BESTS

POINTS

Season:	
Career:	16 vs. Michigan (11/29/11)
ACC:	14 vs. Maryland (2/18/12)
ACC.	14 VS. Marylanu (2/10/12)
DEDOUNU	P.C
REBOUN	DS
Season:	
Career:	7 vs. Boston College (1/26/12)
ACC:	7 vs. Boston College (1/26/12)
	3
FG MADE	
Season:	
Career:	5, 2x last vs. Maryland (2/18/12)
ACC:	5 vs. Maryland (2/18/12)
Acc.	5 v3. Waryland (2/10/12)
EC ATTER	ADTC
FG ATTEN	MP13
Season:	
Career:	9, 2x last at Florida State (2/4/12)
ACC:	9 at Florida State (2/4/12)
3 PT FG N	IADE
Season:	
Career:	3 vs. Michigan (11/29/11)
ACC:	2 on three occasions
nee.	2 of the occusions
	TTEMPTS
Season:	
	 5. 2l. at
Career:	5, 2x last vs. Towson (12/30/11)
 ACC:	4,. 2x last at Clemson (2/14/12)
FT MADE	
Season:	
Career:	8 at Seattle (12/21/11)
ACC:	4 vs. Virginia Tech (1/22/12)
	5
FT ATTEN	APTS
Season:	
Career:	9 at Seattle (12/21/11)
ACC:	5 vs. Virginia Tech (1/22/12)
ACC.	5 vs. virginia lech (1/22/12)
ACCICTO	
ASSISTS	
Season:	
Career:	4, 2x last vs. UMES (12/27/11)
ACC:	3, 2x last at Clemson (2/14/12)
TURNOV	ERS
Season:	
	4, 2x last at Clemson (2/14/12)
ACC:	4 at Clemson (2/14/12)
nee.	

BLOCKS Season: Career: ACC: 2 vs. Green Bay (11/25/11) 1 at Georgia Tech (1/19/12)

STEALS

Career: ACC: 2, 2x last at Clemson (2/14/12) 2, 2x last at Clemson (2/14/12)

MINUTES Season: Career: ACC: 34 at Clemson (2/14/12) 34 at Clemson (2/14/12)

R STAT	ISTICS														
G-GS	Min-Avg.	FG-FGA	Pct.	3FG-3FGA	Pct.	FT-FTA	Pct.	Off-Def.	Reb-Avg.	PF-DQ	Ast	то	Blk	Stl	Pts-Avg
28-1	626-22.4	63-159	.396	22-68	.324	40-50	.800	14-64	78-2.8	38-0	38	44	3	14	188-6.7
14-1	333-23.8	35-80	.438	10-32	.313	11-15	.733	7-27	34-2.4	20-0	14	19	1	9	91-6.5
											-	-	-	-	
28-1	626-22.4	63-159	.396	22-68	.324	40-50	.800	14-64	78-2.8	38-0	38	44	3	14	188-6.7
14-1	333-23.8	35-80	.438	10-32	.313	11-15	.733	7-27	34-2.4	20-0	14	19	1	9	91-6.5
	G-GS 28-1 14-1 28-1	28-1 626-22.4 14-1 333-23.8 28-1 626-22.4	G-GS Min-Avg. FG-FGA 28-1 626-22.4 63-159 14-1 333-23.8 35-80 28-1 626-22.4 63-159 24-1 333-23.8 35-80 28-1 626-22.4 63-159	G-GS Min-Avg. FG-FGA Pct. 28-1 626-22.4 63-159 .396 14-1 333-23.8 35-80 .438 28-1 626-22.4 63-159 .396 .421 333-23.8 35-80 .438 28-1 626-22.4 63-159 .396	G-GS Min-Avg. FG-FGA Pct. 3FG-3FGA 28-1 626-22.4 63-159 .396 22-68 14-1 333-23.8 35-80 .438 10-32 28-1 626-22.4 63-159 .396 22-68 14-1 333-23.8 35-80 .438 10-32 28-1 626-22.4 63-159 .396 22-68	G-GS Min-Avg. FG-FGA Pct. 3FG-3FGA Pct. 28-1 626-22.4 63-159 .396 22-68 .324 14-1 333-23.8 35-80 .438 10-32 .313 28-1 626-22.4 63-159 .396 22-68 .324 28-1 626-22.4 63-159 .396 22-68 .324	G-GS Min-Avg. FG-FGA Pct. 3FG-3FGA Pct. FT-FTA 28-1 626-22.4 63-159 .396 22-68 .324 40-50 14-1 333-23.8 35-80 .438 10-32 .313 11-15 28-1 626-22.4 63-159 .396 22-68 .324 40-50 28-1 626-22.4 63-159 .396 22-68 .324 40-50	G-GS Min-Avg. FG-FGA Pct. 3FG-3FGA Pct. FT-FTA Pct. 28-1 626-22.4 63-159 .396 22-68 .324 40-50 .800 14-1 333-23.8 35-80 .438 10-32 .313 11-15 .733 28-1 626-22.4 63-159 .396 22-68 .324 40-50 .800	G-GS Min-Avg. FG-FGA Pct. 3FG-3FGA Pct. FT-FTA Pct. Off-Def. 28-1 626-22.4 63-159 .396 22-68 .324 40-50 .800 14-64 14-1 333-23.8 35-80 .438 10-32 .313 11-15 .733 7-27 28-1 626-22.4 63-159 .396 22-68 .324 40-50 .800 14-64 28-1 626-22.4 63-159 .396 22-68 .324 40-50 .800 14-64	G-GS Min-Avg. FG-FGA Pct. 3FG-3FGA Pct. FT-FTA Pct. Off-Def. Reb-Avg. 28-1 626-22.4 63-159 .396 22-68 .324 40-50 .800 14-64 78-2.8 14-1 333-23.8 35-80 .438 10-32 .313 11-15 .733 7-27 34-2.4	G-GS Min-Avg. FG-FGA Pct. 3FG-3FGA Pct. FT-FTA Pct. Off-Def. Reb-Avg. PF-DQ 28-1 626-22.4 63-159 .396 22-68 .324 40-50 .800 14-64 78-2.8 38-0 14-1 333-23.8 35-80 .438 10-32 .313 11-15 .733 7-27 34-2.4 20-0	G-GS Min-Avg. FG-FGA Pct. 3FG-3FGA Pct. FT-FTA Pct. Off-Def. Reb-Avg. PF-DQ Ast 28-1 626-22.4 63-159 .396 22-68 .324 40-50 .800 14-64 78-2.8 38-0 38 14-1 333-23.8 35-80 .438 10-32 .313 11-15 .733 7-27 34-2.4 20-0 14	G-GS Min-Avg. FG-FGA Pct. 3FG-3FGA Pct. FT-FTA Pct. Off-Def. Reb-Avg. PF-DQ Ast TO 28-1 626-22.4 63-159 .396 22-68 .324 40-50 .800 14-64 78-2.8 38-0 38 44 14-1 333-23.8 35-80 .438 10-32 .313 11-15 .733 7-27 34-2.4 20-0 14 19	G-GS Min-Avg. FG-FGA Pct. 3FG-3FGA Pct. FT-FTA Pct. Off-Def. Reb-Avg. PF-DQ Ast TO Blk 28-1 626-22.4 63-159 .396 22-68 .324 40-50 .800 14-64 78-2.8 38-0 38 44 3 14-1 333-23.8 35-80 .438 10-32 .313 11-15 .733 7-27 34-2.4 20-0 14 19 1	G-GS Min-Avg. FG-FGA Pct. 3FG-3FGA Pct. FT-FTA Pct. Off-Def. Reb-Avg. PF-DQ Ast TO Blk Sti 28-1 626-22.4 63-159 .396 22-68 .324 40-50 .800 14-64 78-2.8 38-0 38 44 3 14 14-1 333-23.8 35-80 .438 10-32 .313 11-15 .733 7-27 34-2.4 20-0 14 19 1 9

2012-13 GAME-BY-GAME:

Opponent at G. Mason vs. Fairfield GP-GS FG-FGA 3FG-3FGA FT-FTA Off-Def Total A TO Blk Stl PF Min Pts DNP DNP

vs. Delaware DNP

Freshman • Guard • 6-6 • 226 • Montross, Va. • Montrose Christian

2012-13 SEASON:

• Tallied four points, three rebounds and three assists as starter in collegiate debut at George Mason (11/9/12)

- Recorded four points, five rebounds and four assists vs. Fairfield (11/12/13)
- Had two points and two rebounds vs. Delaware (11/13/12)
- Leads team in assists at 3.0 per game



SINGLE GAME BESTS

POINTS

Season: 4, 2x last vs. Fairfield (11/9/12) Career: 4, 2x last vs. Fairfield (11/9/12) ACC:

REBOUNDS Season: 5 vs. Fairfield (11/12/12) Career: 5 vs. Fairfield (11/12/12) ACC:

FG MADE Season:

1, 3x last vs. Delaware (11/13/12) 1, 3x last vs. Delaware (11/13/12) Career: ACC:

FG ATTEMPTS

5, 2x last vs. Fairfield (11/12/12) 5, 2x last vs. Fairfield (11/12/12) Season: Career: ACC:

3 PT FG MADE Season: --

Career: ---ACC: ---

3 PT FG ATTEMPTSSeason:3 at George Mason (11/9/12)Career:3 at George Mason (11/9/12) ACC:

FT MADE

2, 2x last vs. Fairfield (11/12/12) Season: Career: 2, 2x last vs. Fairfield (11/12/12) ACC:

FT ATTEMPTS

5 at George Mason (11/9/12) 5 at George Mason (11/9/12) Season: Career: ACC:

ASSISTS Season: Career: 4 vs. Fairfield (11/12/12) 4 vs. Fairfield (11/12/12) ACC:

TURNOVERS

4 vs. Delaware (11/12/12) Season: Career: 4 vs. Delaware (11/12/12) ACC:

BLOCKS

Season: 1, 2x last vs. Delaware (11/13/12) Career: 1, 2x last vs. Fairfield (11/13/12) ACC:

STEALS

2 vs. Delware (11/13/12) Career: 2 vs. Delware (11/13/12) ACC:

MINUTES

Season: Career: 30 vs. Delaware (11/13/12) 30 vs. Delaware (11/13/12) ACC:

CAREE	R STAT	ISTICS														
Year	G-GS	Min-Avg.	FG-FGA	Pct.	3FG-3FGA	Pct.	FT-FTA	Pct.	Off-Def.	Reb-Avg.	PF-DQ	Ast	то	Blk	Stl	Pts-Avg
2012-13	3-2	84-28.0	3-13	.231	0-6	.000	4-9	.444	5-4	9-3.0	7-0	9	6	2	3	10-3.3
ACC												-	-	-	-	
CAREER	3-2	84-28.0	3-13	.231	0-6	.000	4-9	.444	5-4	9-3.0	7-0	9	6	2	3	10-3.3
ACC												-	-	-	-	

2012-13 GAME-BY-GAME: Opponent GP-GS FG-FGA 3FG-3FGA FT-FTA Off-Def T0 Blk PF Min Pts Total Stl at G. Mason 0-3 2-1 2-3 27 27 1-1 1-5 2-5 0 1 3 5 3 4 1 1 1 3 1 4 1-5 0-2 2-4 02 vs. Fairfield 1-0 4 0-0 vs. Delaware 1-3 0-1 30 2 1-1 1-0

CAID KIRVEN

Freshman • Forward • 6-8 • 217 • Raleigh, N.C. • Woodberry Forest



2012-13 SEASON:

• Has not played this season

2012-13 GAME-BY-GAME:

GP-GS DNP

DNP DNP

Opponent at G. Mason vs. Fairfield vs. Delaware

	POINTS
	Season:
	Career:
	ACC:
	REBOUNDS
	Season:
	Career:
	ACC:
	Acc.
	FG MADE
	Season:
	Career:
	ACC:
	FG ATTEMPTS
	Season:
	Career:
	ACC:
	3 PT FG MADE
	Season:
	Career:
	ACC:
	3 PT FG ATTEMPTS
	Season:
	Career:
	ACC:
-BY-GAME:	
FG-FGA 3FG-3FGA FT-FTA Off-Def Total A TO Blk Stl PF Min Pts	FT MADE
	Season:
	Career: ACC:
	ACC:
	FT ATTEMPTS
	Season:
	Career:
	ACC:
	ASSISTS
	Season:
	Career:
	ACC:
	TURNOVERS
	Season:
	Career:
	ACC:
	BLOCKS
	Season:
	Career:
	ACC:
	STEALS
	Season:
	Career: ACC:
	ACC
	MINUTES
	Season:
	Career: ACC:
	ACC:

SINGLE GAME BESTS

CAREE	R STAT	ISTICS														
Year	G-GS	Min-Avg.	FG-FGA	Pct.	3FG-3FGA	Pct.	FT-FTA	Pct.	Off-Def.	Reb-Avg.	PF-DQ	Ast	то	Blk	Stl	Pts-Avg
2012-13		-								-						-
ACC												-	-	-	-	
CAREER																
ACC												-	-	-	-	

Junior • Forward • 6-8 • 234 • Charlotte, N.C. • Charlotte Christian School

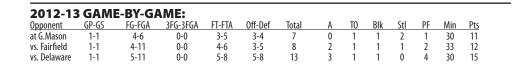
2012-13 SEASON:

• Posted 11 points, seven rebounds and two steals at George Mason (11/9/12)

• Tallied 12 points and eight rebounds vs. Fairfield (11/12/12)

• Posted career highs in points (15) and rebounds (13) for his second career double-double vs. Delaware (11/13/12)

• Averaging a career-high 12.7 and 9.3 rebounds in 31 minutes per game



SINGLE GAME BESTS

POINTS

Season:	15 vs. Delaware (11/13/12)
Career:	15 vs. Delaware (11/13/12)
ACC:	10 vs. BC (1/26/12), vs. WF (2/8/12)
Acc.	10 V3. DC (1/20/12), V3. VVI (2/0/12)

REBOUNDS

Season:	13 vs. Delaware (11/13/12)
Career:	13 vs. Delaware (11/13/12)
ACC:	10 vs. Maryland (2/18/12)

FG MADE

(

FUMADE	
Season:	5 vs. Delaware (11/13/12)
Career:	5 vs. Delaware (11/13/12)
ACC:	4 vs. BC (1/26/12), vs. WF (2/8/12)

FG ATTEMPTS

Season:	11, 2x last vs. Delaware (11/13/12)
Career:	11, 2x last vs. Delaware (11/13/12)
ACC:	10 vs. Wake Forest (2/8/12)

3 PT FG MADE

Season:	
Career:	1 vs. North Carolina (1/8/11)
ACC:	1 vs. North Carolina (1/8/11)

<u>3 PT FG ATTEMPTS</u> Season: --

Season:	
Career:	1 on eight occasions
ACC:	1 on five occasions

FT MADE

Season:	5 vs. Delaware (11/13/12)
Career: ACC:	5 vs. Delaware (11/13/12) 4 vs. Clemson (1/31/12)
ACC.	+ v3. Cleffi30ff (1/31/12)

FT ATTEMPTS

Season:	8 vs. Delaware (11/13/12)
Career:	8 vs. Delaware (11/13/12)
ACC:	6, 2x last at Maryland (3/4/12)

ASSISTS

Season:	3 vs. Delaware (11/13/12)
	4 vs. Wake Forest (2/8/12)
ACC:	4 vs. Wake Forest (2/8/12)

TURNOVERS

Season:	1, 3x last vs. Delaware (11/13/12)
Career:	3, 2x last at Clemson (2/14/12)
ACC:	3, 2x last at Clemson (2/14/12)
BLOCKS	

BLOCKS Season: Career: ACC: 1, 3x last vs. Delaware (11/13/12) 2, 2x last at North Carolina (2/11/12)

2	, 2x la	st at N	North	Carolina	(2/11	/12)

STEALS	
Season:	2 at George Mason (11/9/12)
Career:	3 on four occasions
ACC:	3 on three occasions

MINUTES

MINIO I L.	<i>,</i>
Season:	33 vs. Fairfield (11/12/12)
Career:	38 vs. NC State (3/9/12)
ACC:	35, 2x last vs. Wake Forest (2/8/12)

R STAT	ISTICS														
G-GS	Min-Avg.	FG-FGA	Pct.	3FG-3FGA	Pct.	FT-FTA	Pct.	Off-Def.	Reb-Avg.	PF-DQ	Ast	то	Blk	Stl	Pts-Avg
29-1	438-15.1	27-80	.338	1-8	.125	15-29	.517	22-64	86-3.0	51-1	24	17	6	18	70-2.4
16-0	254-15.9	15-43	.349	1-5	.200	12-18	.667	11-25	36-2.3	30-1	12	9	4	11	43-2.7
32-15	705-22.0	52-103	.505	0-0	.000	27-53	.509	39-102	141-4.4	71-1	27	26	10	21	131-4.1
16-13	383-23.9	26-57	.456	0-0	.000	16-27	.593	22-52	74-4.6	42-1	16	16	4	14	68-4.3
3-3	93-31.0	13-28	.464	0-0	.000	12-19	.632	11-17	28-9.3	7-0	5	3	3	3	38-12.7
											-	-	-	-	
64-19	1236-19.3	92-211	.436	1-8	.125	54-101	.535	72-183	255-4.0	129-2	56	46	19	42	239-3.7
32-13	637-19.9	41-100	.410	1-5	.200	28-45	.622	33-77	110-3.4	72-2	28	25	8	25	111-3.5
_	G-GS 29-1 16-0 32-15 16-13 3-3 64-19	29-1 438-15.1 16-0 254-15.9 32-15 705-22.0 16-13 383-23.9 3-3 93-31.0 64-19 1236-19.3	G-GS Min-Avg. FG-FGA 29-1 438-15.1 27-80 16-0 254-15.9 15-43 32-15 705-22.0 52-103 16-13 383-23.9 26-57 3-3 93-31.0 13-28 64-19 1236-19.3 92-211	G-GS Min-Avg. FG-FGA Pct. 29-1 438-15.1 27-80 .338 16-0 254-15.9 15-43 .349 32-15 705-22.0 52-103 .505 16-13 383-23.9 26-57 .456 3-3 93-31.0 13-28 .464	G-GS Min-Avg. FG-FGA Pct. 3FG-3FGA 29-1 438-15.1 27-80 .338 1-8 16-0 254-15.9 15-43 .349 1-5 32-15 705-22.0 52-103 .505 0-0 16-13 383-23.9 26-57 .456 0-0 3-3 93-31.0 13-28 .464 0-0 64-19 1236-19.3 92-211 .436 1-8	G-GS Min-Avg. FG-FGA Pct. 3FG-3FGA Pct. 29-1 438-15.1 27-80 .338 1-8 .125 16-0 254-15.9 15-43 .349 1-5 .200 32-15 705-22.0 52-103 .505 0-0 .000 16-13 383-23.9 26-57 .456 0-0 .000 3-3 93-31.0 13-28 .464 0-0 .000 64-19 1236-19.3 92-211 .436 1-8 .125	G-GS Min-Avg. FG-FGA Pct. 3FG-3FGA Pct. FT-FTA 29-1 438-15.1 27-80 .338 1-8 .125 15-29 16-0 254-15.9 15-43 .349 1-5 .200 12-18 32-15 705-22.0 52-103 .505 0-0 .000 27-53 16-13 383-23.9 26-57 .456 0-0 .000 12-27 3-3 93-31.0 13-28 .464 0-0 .000 12-27 64-19 1236-19.3 92-211 .436 1-8 .125 54-101	G-GS Min-Avg. FG-FGA Pct. 3FG-3FGA Pct. FT-FTA Pct. 29-1 438-15.1 27-80 .338 1-8 .125 15-29 .517 16-0 254-15.9 15-43 .349 1-5 .200 12-18 .667 32-15 705-22.0 52-103 .505 0-0 .000 27-53 .509 16-13 383-23.9 26-57 .456 0-0 .000 16-27 .593 3-3 93-31.0 13-28 .464 0-0 .000 12-19 .593 64-19 1236-19.3 92-211 .436 1-8 .125 54-101 .535	G-GS Min-Avg. FG-FGA Pct. 3FG-3FGA Pct. FT-FTA Pct. Off-Def. 29-1 438-15.1 27-80 .338 1-8 .125 15-29 .517 22-64 16-0 254-15.9 15-43 .349 1-5 .200 12-18 .667 11-25 32-15 705-22.0 52-103 .505 0-0 .000 27-53 .509 39-102 16-13 383-23.9 26-57 .456 0-0 .000 16-27 .593 22-52 3-3 93-31.0 13-28 .464 0-0 .000 16-27 .593 22-52 3-3 93-51.0 13-28 .464 0-0 .000 12-19 .632 11-17 64-19 1236-19.3 92-211 .436 1-8 .125 54-101 .535 72-183	G-GS Min-Avg. FG-FGA Pct. 3FG-3FGA Pct. FT-FTA Pct. Off-Def. Reb-Avg. 29-1 438-15.1 27-80 .338 1-8 .125 15-29 .517 22-64 86-3.0 16-0 254-15.9 15-43 .349 1-5 .200 12-18 .667 11-25 36-2.3 32-15 705-22.0 52-103 .505 0-0 .000 27-53 .509 39-102 141-4.4 16-13 383-23.9 26-57 .456 0-0 .000 16-27 .593 22-52 74-4.6 3-3 93-31.0 13-28 .464 0-0 .000 12-19 .632 11-17 28-9.3	G-GS Min-Avg. FG-FGA Pct. 3FG-3FGA Pct. FT-FTA Pct. Off-Def. Reb-Avg. PF-DQ 29-1 438-15.1 27-80 .338 1-8 .125 15-29 .517 22-64 86-3.0 51-1 16-0 254-15.9 15-43 .349 1-5 .200 12-18 .667 11-25 36-2.3 30-1 32-15 705-22.0 52-103 .505 0-0 .000 27-53 .509 39-102 141-4.4 71-1 16-13 383-23.9 26-57 .456 0-0 .000 16-27 .593 22-52 74-4.6 42-1 3-3 93-31.0 13-28 .464 0-0 .000 12-18 .632 11-17 28-9.3 7-0	G-GSMin-Avg.FG-FGAPct.3FG-3FGAPct.FT-FTAPct.Off-Def.Reb-Avg.PF-DQAst29-1438-15.127-80.3381-8.12515-29.51722-6486-3.051-12416-0254-15.915-43.3491-5.20012-18.66711-2536-2.330-11232-15705-22.052-103.5050-0.00027-53.50939-102141-4.471-12716-13383-23.926-57.4560-0.00016-27.59322-5274-4.642-1163-393-31.013-28.4640-0.00012-18.63211-1728-9.37-0564-191236-19.392-211.4361-8.12554-101.53572-183255-4.0129-256	G-GSMin-Avg.FG-FGAPct.3FG-3FGAPct.FT-FTAPct.Off-Def.Reb-Avg.PF-DQAstTO29-1438-15.127-80.3381-8.12515-29.51722-6486-3.051-1241716-0254-15.915-43.3491-5.20012-18.66711-2536-2.330-112932-15705-22.052-103.5050-0.00027-53.50939-102141-4.471-1272616-13383-23.926-57.4560-0.00016-27.59322-5274-4.642-116163-393-31.013-28.4640-0.00012-19.63211-1728-937-05364-191236-19.392-211.4361-8.12554-101.53572-183255-4.0129-25646	G-GS Min-Avg. FG-FGA Pct. 3FG-3FGA Pct. FT-FTA Pct. Off-Def. Reb-Avg. PF-DQ Ast TO Blk 29-1 438-15.1 27-80 .338 1-8 .125 15-29 .517 22-64 86-3.0 51-1 24 17 6 16-0 254-15.9 15-43 .349 1-5 .200 12-18 .667 11-25 36-2.3 30-1 12 9 4 32-15 705-22.0 52-103 .505 0-0 .000 27-53 .509 39-102 141-4.4 71-1 27 26 10 16-13 383-23.9 26-57 .456 0-0 .000 16-27 .593 22-52 74-4.6 42-1 16 16 4 3-3 93-31.0 13-28 .464 0-0 .000 12-19 .632 11-17 28-9.3 70 5 3 3 <	G-GSMin-Avg.FG-FGAPct.3FG-3FGAPct.FT-FTAPct.Off-Def.Reb-Avg.PF-DQAstTOBlkStl29-1438-15.127-80.3381-8.12515-29.51722-6486-3.051-1241761816-0254-15.915-43.3491-5.20012-18.66711-2536-2.330-112941132-15705-22.052-103.5050-0.00027-53.50939-102141-4.471-12726102116-13383-23.926-57.4560-0.00016-27.59322-5274-4.642-116164143-393-31.013-28.4640-0.00012-19.63211-1728-9.37-0533364-191236-19.392-211.4361-8.12554-101.53572-183255-4.0129-256461942



THOMAS ROGERS

Junior • Guard • 6-6 • 209 • Farmville, Va. • Fork Union Military Academy



2012-13 SEASON:

• Has not played this season.

2012-13 GAME-BY-GAME:

GP-GS

DNP DNP

DNP

Opponent at G. Mason vs. Fairfield

vs. Delaware

SINGLE GAME BESTS

	POINTS
	Season: Career:
	ACC:
	REBOUNDS Season:
	Career: 1 on three occasions ACC: 1 at GT (1/19/12), vs. Md. (2/18/12)
	FG MADE
	Season: Career:
	ACC:
	FG ATTEMPTS
	Season: Career: 2 vs. Howard (1/4/11), Green Bay (11/25/11)
	ACC: 1 at GT (1/19/12), vs. WF (2/8/12)
	3 PT FG MADE
	Season: Career:
	ACC:
	3 PT FG ATTEMPTS
	Season: Career: 2 vs. Howard (1/4/11), Green Bay (11/25/11) ACC: 1 at GT (1/19/12), vs. WF (2/8/12)
E-BY-GAME:	FT MADE
FG-FGA 3FG-3FGA FT-FTA Off-Def Total A TO Blk Stl PF Min Pts	Season: Career:
	ACC:
	FT ATTEMPTS
	Season:
	Career: ACC:
	ASSISTS Season:
	Career: 1 vs. SC State (11/13/11)
	ACC:
	TURNOVERS
	Season: Career: 1 vs. SC State (11/13/11) ACC:
	BLOCKS
	Season: Career:
	ACC:
	STEALS
	Season: Career:
	ACC:
	MINUTES
	Season:
	Career: 4 vs. Howard (1/4/11), SC State (11/13/11) ACC: 3 vs. WF (2/8/12), Md (2/18/12)
	1

CAREE	R STAT	ISTICS														
Year	G-GS	Min-Avg.	FG-FGA	Pct.	3FG-3FGA	Pct.	FT-FTA	Pct.	Off-Def.	Reb-Avg.	PF-DQ	Ast	то	Blk	Stl	Pts-Avg
2010-11	6-0	8-1.3	0-2	.000	0-2	.000	0-0	.000	0-0	0-0.0	0-0	0	0	0	0	0-0.0
ACC	2-0	2-1.0	0-0	.000	0-0	.000	0-0	.000	0-0	0-0.0	0-0	0	0	0	0	0-0.0
2011-12	7-0	19-2.7	0-6	.000	0-6	.000	0-0	.000	0-3	3-0.4	3-0	1	1	0	0	0-0.0
ACC	3-0	8-2.7	0-2	.000	0-2	.000	0-0	.000	0-2	2-0.7	1-0	0	0	0	0	0-0.0
2012-13																
ACC												-	-	-	-	
CAREER	13-0	27-2.1	0-8	.000	0-8	.000	0-0	.000	0-3	3-0.2	3-0	1	1	0	0	0-0.0
ACC	5-0	10-2.0	0-2	.000	0-2	.000	0-0	.000	0-2	2-0.4	1-0	0	0	0	0	0-0.0

DARION ATKINS

Sophomore • Forward • 6-8 • 222 • Clinton, Md. • Landon School

2012-13 SEASON:

2012-13 GAME-BY-GAME:

GP-GS

1-0 1-1

1-0

FG-FGA

3-5 0-2 5-7 3FG-3FGA

0-0

0-0

0-0

Opponent at G. Mason vs. Fairfield

vs. Delaware

• Tallied seven points and four rebounds in 16 minutes off the bench at George Mason

0ff-Def 3-1 0-1

3-0

Total

4 1 3 TO Blk Stl PF Min Pts

2 0 1 1

0 0

0 0 0 16 9

23 11

7

0

4

0 0

A

0 0 1

FT-FTA

1-1

0-0 1-3

- (11/9/12)
- Made his first career start vs. Fairfield (11/12/12)
- Scored a career-high 11 points against Delaware (11/13/12)



SINGLE GAME BESTS

11 vs. Delaware (11/13/12)
11 vs. Delaware (11/13/12)
6 vs. Boston College (1/26/12)
DC .
DS 4 at George Mason (11/9/12)
7 vs. Md-Eastern Shore (12/27/11)
6 vs. North Carolina (2/25/12)
, , , , , , , , , , , , , , , , , , ,
5 vs. Delaware (11/13/12)
6 vs. Md-Eastern Shore (12/27/11)
2 on four occasions
MPTS
7 vs. Delaware (11/13/12) 7 vs. Md-Eastern Shore (12/27/11)
/ vs. Md-Eastern Shore (12/27/11)
5 vs. Wake Forest (2/8/12)
IADE
TTEMPTS
1, 2x last vs. Delaware (11/13/12)
4 vs. Longwood (12/3/11)
2 at GT (1/19/12), vs. BC (1/26/12)
ЛРТЅ
3 vs. Delaware (11/13/12)
6 vs. Longwood (12/3/11)
2 on four occasions
1 vs. Delaware (11/13/12)
1 on three occasions
1 at GT (1/19/12), vs. WF (2/8/12)
ERS
2, 2x last at George Mason (11/9/12)
2 at Maryland (3/4/12)
1 vs. Fairfield (11/12/12)
3 vs. Longwood (12/3/11)
2 on six occasions
2 vs. Longwood (12/3/11). WF (2/8/1
2 vs. Wake Forest (2/8/12)
23 vs. Delaware (11/13/12)
23 vc Dolawaro (11/12/12)
23 vs. Delaware (11/13/12)

CAREER STATISTICS																
Year	G-GS	Min-Avg.	FG-FGA	Pct.	3FG-3FGA	Pct.	FT-FTA	Pct.	Off-Def.	Reb-Avg.	PF-DQ	Ast	то	Blk	Stl	Pts-Avg
2011-12	27-0	275-10.2	25-43	.581	0-0	.000	11-19	.579	23-39	62-2.3	50-1	3	5	19	12	61-2.3
ACC	16-0	190-11.9	15-27	.556	0-0	.000	5-8	.625	14-25	39-2.4	36-1	2	3	14	8	35-2.2
2012-13	3-1	48-16.0	8-14	.571	0-0	.000	2-4	.500	6-2	8-2.7	4-0	1	3	1	0	18-6.0
ACC												-	-	-	-	
CAREER	30-1	323-10.8	33-57	.579	0-0	.000	13-23	.565	29-41	70-2.3	54-1	4	8	20	12	79-2.6
ACC	16-0	190-11.9	15-27	.556	0-0	.000	5-8	.625	14-25	39-2.4	36-1	2	3	14	8	35-2.2

2012-13 Virginia Basketball Virginia Season Schedule/Results & Leaders (as of Nov 16, 2012) All games

RECORD:		OVERALL	HOME		AWA	٩Y	NEUTRAL	
ALL GAMES		1-2	1-1		0-1		0-0	-
CONFERENCE		0-0	0-0		0-0)	0-0	
NON-CONFERE	ENCE	1-2	1-1		0-1	l	0-0	
	-			-				
Date	Oppone	nt		Score		Att. Hig	gh Points	High Rebounds
11/9/12	at Georg	e Mason		59-63	L	9840 (19)Joe Harris	(8)Joe Harris
11/12/12	FAIRFIEL	D	W	54-45		8568 (15	i)Joe Harris	(8)Akil Mitchell
11/13/12	DELAWA	RE		53-59	L	8490 (20)Joe Harris	(13)Akil Mitchell

* - Conference game			
Attendance Summary	Games	Attend	Avg/Game
Home	2	17058	8529
Away	1	9840	9840
Neutral	0	0	0
Total	3	26898	8966

2012-13 Virginia Basketball Virginia Season Box Score (as of Nov 16, 2012) All games

RECORD:	OVERALL	HOME	AWAY	NEUTRAL
ALL GAMES	1-2	1-1	0-1	0-0
CONFERENCE	0-0	0-0	0-0	0-0
NON-CONFERENCE	1-2	1-1	0-1	0-0

					Tota		3-Poi	nt	F-Thro	w	F	Rebou	nds									
##	Player	gp-gs	min	avg	fg-fga	fg%	3fg-fga	3fg%	ft-fta	ft%	off	def	tot	avg	pf	dq	а	to	blk	stl	pts	avg
12	Joe Harris	3-3	107	35.7	18-45	.400	7-16	.438	11-14	.786	5	14	19	6.3	10	1	7	8	1	1	54	18.0
25	Akil Mitchell	3-3	93	31.0	13-28	.464	0-0	.000	12-19	.632	11	17	28	9.3	7	0	5	3	3	3	38	12.7
11	Evan Nolte	3-1	69	23.0	7-20	.350	4-11	.364	2-2	1.000	2	2	4	1.3	5	0	5	4	0	6	20	6.7
32	Darion Atkins	3-1	48	16.0	8-14	.571	0-0	.000	2-4	.500	6	2	8	2.7	4	0	1	3	1	0	18	6.0
10	Mike Tobey	3-1	39	13.0	5-16	.313	1-2	.500	0-0	.000	1	4	5	1.7	3	0	0	2	1	0	11	3.7
23	Justin Anderson	3-2	84	28.0	3-13	.231	0-6	.000	4-9	.444	5	4	9	3.0	7	0	9	6	2	3	10	3.3
02	Paul Jesperson	3-2	82	27.3	4-11	.364	1-7	.143	1-2	.500	1	7	8	2.7	4	0	5	1	1	0	10	3.3
04	Taylor Barnette	3-2	50	16.7	2-7	.286	1-6	.167	0-0	.000	0	1	1	0.3	3	0	0	1	0	0	5	1.7
01	Jontel Evans	1-0	3	3.0	0-0	.000	0-0	.000	0-0	.000	0	1	1	1.0	1	0	0	2	0	0	0	0.0
00	Doug Browman	3-0	25	8.3	0-2	.000	0-2	.000	0-0	.000	0	4	4	1.3	1	0	4	3	0	0	0	0.0
	Team										7	5	12									
	Total	3	600		60-156	.385	14-50	.280	32-50	.640	38	61	99	33.0	45	1	36	33	9	13	166	55.3
	Opponents	3	600		61-138	.442	19-51	.373	26-42	.619	23	66	89	29.7	45	0	30	37	9	17	167	55.7

Score by Periods	1st	2nd	Totals
Virginia	68	98	166
Opponents	86	81	167

2012-13 Virginia Basketball Virginia Overall Team Statistics (as of Nov 16, 2012) All games

TEAM STATISTICS			VA	OPP
SCORING			166	167
Points per game			55.3	55.7
Scoring margin			-0.3	-
FIELD GOALS-ATT			60-156	61-138
Field goal pct			.385	.442
3 POINT FG-ATT			14-50	19-51
3-point FG pct			.280	.373
3-pt FG made per game			4.7	6.3
FREE THROWS-ATT			32-50	26-42
Free throw pct			.640	.619
F-Throws made per game			10.7	8.7
REBOUNDS			99	89
Rebounds per game			33.0	29.7
Rebounding margin			+3.3	-
ASSISTS			36	30
Assists per game			12.0	10.0
TURNOVERS			33	37
Turnovers per game			11.0	12.3
Turnover margin			+1.3	-
Assist/turnover ratio			1.1	0.8
STEALS			13	17
Steals per game			4.3	5.7
BLOCKS			9	9
Blocks per game			3.0	3.0
WINNING STREAK			0	-
Home win streak			0	-
ATTENDANCE			17058	9840
Home games-Avg/Game			2-8529	1-9840
Neutral site-Avg/Game			-	0-0
Score by Periods	1st	2nd	Totals	
Virginia	68	98	166	
Opponents	86	81	167	

2012-13 Virginia Basketball Virginia Team Game-by-Game (as of Nov 16, 2012) All games

TEAM STATISTICS

				Total		3-Point	ers	Free th	rows		Rebou	nds								
Opponent	Date	Score		fg-fga	pct	3fg-fga	pct	ft-fta	pct	off	def	tot	avg	pf	а	t/o	blk	stl	pts	avg
at George Mason	11/9/12	59-63	L	21-52	.404	8-21	.381	9-15	.600	11	21	32	32.0	20	12	12	1	3	59	59.0
FAIRFIELD	11/12/12	54-45	W	19-47	.404	2-8	.250	14-20	.700	11	21	32	32.0	8	14	9	4	5	54	56.5
DELAWARE	11/13/12	53-59	L	20-57	.351	4-21	.190	9-15	.600	16	19	35	33.0	17	10	12	4	5	53	55.3
Virginia		166		60-156	.385	14-50	.280	32-50	.640	38	61	99	33.0	45	36	33	9	13	166	55.3
Opponents		167		61-138	.442	19-51	.373	26-42	.619	23	66	89	29.7	45	30	37	9	17	167	55.7

Games played: 3 Points/game: 55.3 FG Pct: 38.5 3FG Pct: 28.0 FT Pct: 64.0 Rebounds/game: 33.0 Assists/game: 12.0 Turnovers/game: 11.0 Assist/turnover ratio: 1.1 Steals/game: 4.3 Blocks/game: 3.0

2012-13 Virginia Basketball Virginia Team Game-by-Game Comparison (as of Nov 16, 2012) All games

Opponent	1st	2nd	Score	Mar	Total FG	FG Pct	3-Pointers	3FG Pct	Free Throws	FT Pct	Rebou	unds	A
George Mason	25/28	34/35	59-63	(4)	21-52/24-44	.404/.545	8-21/7-14	.381/.500	9-15/8-19	.600/.421	32/26	+6	1
FAIRFIELD	28/30	26/15	54-45	+9	19-47/17-47	.404/.362	2-8/7-21	.250/.333	14-20/4-6	.700/.667	32/30	+2	
DELAWARE	15/28	38/31	53-59	(6)	20-57/20-47	.351/.426	4-21/5-16	.190/.313	9-15/14-17	.600/.824	35/33	+2	

Note: Game totals are displayed in the format TEAM/OPPONENT for each category

2012-13 Virginia Basketball Virginia Points-Rebounds-Assists (as of Nov 16, 2012) All games

			(00	01	02	04	10	11	12
Opponent	Date	Score	BROW	MAN,DO	EVANS, JONT	JESPERSON,	BARNETTE,T	TOBEY,MIKE	NOLTE, EVAN	HARRIS, JOE
at George Mason	11/9/12	59-63	L 0.	-3-2	DNP	2-2-1	5-0-0	5-1-0	6-2-3	19-8-3
FAIRFIELD	11/12/12	54-45	w 0-	-0-1	DNP	6-1-2	0-1-0	6-3-0	11-1-2	15-7-3
DELAWARE	11/13/12	53-59	L 0-	-1-1	0-1-0	2-5-2	0-0-0	0-1-0	3-1-0	20-4-1
				23	25	32				
Opponent	Date	Score	ANDE	RSON,J	MITCHELL,A	ATKINS,DAR				
at George Mason	11/9/12	59-63	L 4-	-3-3	11-7-0	7-4-0				
FAIRFIELD	11/12/12	54-45	w 4-	-5-4	12-8-2	0-1-0				
DELAWARE	11/13/12	53-59	1 2	-1-2	15-13-3	11-3-1				
BEEKIN	11/13/12	55-57	L Z	-1-Z	10-10-0	11-3-1				

2012-13 Virginia Basketball Virginia Game-by-Game Highs (as of Nov 16, 2012) All games

Opponent	Date	Score	Points	Rebounds	Assists	Steals	Blocked shots
at George Mason	11/9/12	59-63	19-Joe Harris	8-Joe Harris	3-Joe Harris Justin Anderson Evan Nolte	2-Akil Mitchell	1-Akil Mitchell
FAIRFIELD	11/12/12	54-45	15-Joe Harris	8-Akil Mitchell	4-Justin Anderson	3-Evan Nolte	1-Akil Mitchell Joe Harris Darion Atkins Justin Anderson
DELAWARE	11/13/12	53-59	20-Joe Harris	13-Akil Mitchell	3-Akil Mitchell	3-Evan Nolte	1-Mike Tobey Justin Anderson Paul Jesperson Akil Mitchell