

2011-12 CAVALIER MEN'S BASKETBALL GAME NOTES

2011-12 Schedule/Results

11/13	SC STATE	[ESPN3]	W 75-38
11/15	WINTHROP	[RSN ^]	W 69-48
11/18	vs.TCU ¹		L 55-57
11/19	vs. Drexel 1		W 49-35
11/21	vs. Drake ¹		W 60-52
11/25	GREEN BAY	[ESPNU]	W 68-42
11/29	#14 MICHIGAN ²	[ESPN2 ^]	W 70-58
12/3	LONGWOOD	[RSN ^]	1:00 pm
12/6	GEORGE MASON	[ESPN3]	7:00 pm
12/18	at Oregon	[FSN]	5:30 pm
12/21		[Sports NW]	10:00 pm
12/27	MD-EASTERN SHOP	re [accdn]	7:00 pm
12/30	TOWSON	[ESPN3]	7:00 pm
1/2	at LSU	[CSS]	7:00 pm
1/7	MIAMI *	[ESPNU^]	6:00 pm
1/12		PN/ESPN2^]	9:00 pm
1/19	at Georgia Tech *	[ACCN%^]	8:00 pm
1/22	VIRGINIA TECH *	[ESPNU]	6:00 pm
1/26	BOSTON COLLEGE	1	9:00 pm
1/28	at NC State *	[ESPN2^]	8:00 pm
1/31	CLEMSON *	[ESPN2 ^]	7:00 pm
2/4	at Florida State *	[ACCN%^]	1:00 pm
2/8	WAKE FOREST *	[RSN]	7:30 pm
2/11	at North Carolina *	[ACCN%^]	1:00 pm
2/14	at Clemson *	[ESPNU]	7:00 pm
2/18	MARYLAND *	[ACCN% ^]	1:00 pm
2/21	at Virginia Tech *	[ESPNU]	9:00 pm
2/25	N. CAROLINA * [ESF	-	4:00 pm
3/1	FLORIDA ST. * [ESP	-	7:00 pm
3/4	at Maryland *	[ACCN^]	2:00 pm
3/8-11	at ACC Tournament	(Atlanta, Ga	.)

* ACC game

1 Paradise Jam; St. Thomas, U.S. Virgin Islands 2 Big Ten/ACC Challenge

[ACCDN] – ACC Digital Network [ACCN] – ACC Network (% denotes split broadcast) [RSN] – Regional Sports Networks [FCS] – Fox College Sports

∧ also available online on ESPN3

All Times Eastern

Game #8 • December 3, 2011

John Paul Jones Arena • Charlottesville, Va.



Virginia Cavaliers (6-1, 0-0 ACC)

vs. Longwood Lancers (2-5)

RSN	Mike Hogewood, Dan Bonner	also available on: ESPN 3
	Dave Koehn, Ted Jeffries	

TODAY'S GAME

- Virginia continues a season-long four-game homestand by hosting Longwood
- The Cavaliers look to remain undefeated at home this season
- UVa seeks its first 7-1 start to a season since 2004-05

SERIES HISTORY

- Virginia leads 5-0 (all previous games in Charlottesville)
- The Cavaliers have won each of the previous five meetings by double figures
- The last meeting was an 85-72 Cavalier win in 2009-10, the closest game in the series

AGAINST THE COMMONWEALTH

• Since the 1999-2000 season, Virginia has a 39-9 record against teams from the Commonwealth of Virginia

- The Cavaliers are 30-3 at home against in-state foes during that time
- UVa has an 18-3 record against in-state opponents at John Paul Jones Arena
- Virginia was 5-0 vs. in-state opponents last season

LAST TIME OUT

- Virginia defeated No. 14 Michigan 70-58 on Tuesday at John Paul Jones Arena
- UVa's highest ranked win since topping No. 12 Clemson 85-81 (ot) on Feb. 15, 2009
- Mike Scott had 18 pts and 11 rebs for his third double-double of the season
- Joe Harris had 18 points and Malcolm Brogdon had 16 points, marking the first time this season UVa has had three players score at least 15 points each in a game (also first time this season UVa had four players in double figures in a game)

CAVALIERS TOP MICHIGAN

• UVa's 70-58 win over No. 14 Michigan was its highest ranked win of the Bennett era • It was the Cavaliers' first double-digit win over a top-15 opponent since a 72-58 win over No. 11 Boston College on Feb. 21, 2006 at University Hall

Possible Starting Lineup

G ∙Care	1 eer-high	Jontel Evans 17 points vs. Winthrop	Jr.	6.1 ppg	1.6 rpg	2.7 apg
C ∙Rani	5 ks sever	Assane Sene onth in UVa history with 100 ca	Sr. areer blo		3.7 rbg	1.0 blk
G • 92.9		Joe Harris 6-28) this season	So.	12.6 ppg	4.1 rbg	1.9 apg
G • 10tl	13 h in UVa	Sammy Zeglinski history with 147 career 3-pc	Sr. Dinters	6.2 ppg	2.0 rbg	1.8 apg
F ∙ <i>ACC</i>	23 Cactive	Mike Scott leader in points, rebounds an	Sr. nd doub	15.3 ppg ole-doubles	10.1 rbg	1.6 apg

Virginia Athletics Media Relations •154 John Paul Jones Arena, PO Box 400853, Charlottesville, VA 22904 • Office: (434) 982-5500 • Fax: (434) 982-5525

Office: (434) 982-5530 Office: (434) 982-5535

32-5530Cell: (434) 981-494232-5535Cell: (434) 825-5241



National Rankings

	<u></u>					
ASS	ASSOCIATED PRESS					
1.	Kentucky	6-0				
2.	Ohio State	6-0				
3.		7-0				
4.	Syracuse	6-0				
5.	North Carolina	5-1				
б.	Louisville	5-0				
7.	Baylor	5-0				
8.	Connecticut	6-1				
	Wisconsin	6-0				
	Florida	4-1				
	Xavier	4-0				
	Alabama	7-0				
	Missouri	6-0				
	Michigan	5-1				
15.		3-2				
	Marquette	5-0				
17.		5-1				
18.		7-0				
19.		4-0				
	Vanderbilt	5-1				
21.		7-1				
22.		2-2				
23.		6-0				
	California	5-1				
25.	Texas A&M	4-1				

Receiving Votes: Creighton, Harvard, Michigan State, San Diego State, Georgetown, **Florida State**, Arizona, Illinois, Washington, Cleveland State, Purdue, Marshall, Stanford, Villanova, **Virginia Tech**, Northwestern, Cincinnati.

ESPN/USA TODAY COACHES

EJF	ESFIN/USA IUDAI CUACHES					
1.	Kentucky	6-0				
2.	Ohio State	6-0				
3.	Syracuse	6-0				
4.	Duke	7-0				
5.	North Carolina	5-1				
6.	Louisville	5-0				
7.	Wisconsin	6-0				
8.	Baylor	5-0				
9.	Florida	4-1				
10.	Connecticut	6-1				
11.	Xavier	4-0				
12.	Alabama	7-0				
13.	Missouri	6-0				
	Kansas	3-2				
15.	Michigan	5-1				
16.	Marquette	5-0				
17.		5-1				
18.	Gonzaga	4-0				
19.	Vanderbilt	5-1				
20.	UNLV	7-0				
21.	Memphis	2-2				
22.	Creighton	5-0				
	California	5-1				
24.	Mississippi State	7-1				
25.	Saint Louis	6-0				

Receiving Votes: Texas A&M, Harvard, Arizona, **Florida State**, Purdue, Northwestern, San Diego State, Cleveland State, Georgetown, Michigan State, Illinois, Indiana, Marshall, **George Mason**, Washington, Texas, Stanford, Cincinnati.

2011-12 Opponents in Bold

2011-12 MEN'S BASKETBALL GAME NOTES

CAVALIERS GET DEFENSIVE

- Virginia is second in the nation in scoring defense at 47.1 ppg (as of 12/1)
- The Cavaliers have held each of their first seven opponents under 60 points, the first time they have held seven straight opponents under 60 points since 1948-49
- UVa held four of its first seven opponents to under 50 points, a feat it has done 11 times in the Tony Bennett era
- Virginia held Drexel to 35 points, the second lowest scoring total by a UVa opponent in the shot clock era
- South Carolina State's 25.5% shooting (13-51) was the lowest percentage allowed by UVa since Liberty shot 22.6% percent (12-53) against UVa in the 2005-06 season opener
- Virginia has held two opponents under 30% shooting this season (only accomplished the feat twice in the previous three seasons combined)
- It is the first time UVa has held multiple opponents under 30% shooting in the same season since 2005-06 (three times)

FREE THROW PRODUCTION

• Virginia leads the ACC and ranks sixth nationally with a 78.3 free throw percentage

• UVa has scored 29.1 percent of its points this season from the free throw line
• The Cavaliers are going to the line 7.1 more

CAVALIERS FROM THE LINE				
	2011-12	2010-11		
FT%	78.3 (6th)	69.0 (174th)		
Pt % from FTs	29.1 (6th)	18.6 (290th)		
FTM/Game	18.6	11.5		
FTA/Game	23.7	16.6		
		(national rank)		

times a game this season and scoring 7.1 _____ more points from the line per game this season

THEY CALL THEM FREE THROWS FOR A REASON

- UVa set a school record by going 19-for-19 from the free throw line against Winthrop
- The previous school record was 16-for-16 against South Carolina on Jan. 8, 1965
- It was the best free throw performance by an ACC team since Wake Forest shot
- an ACC-record 32-for-32 against North Carolina in 2005

VIRGINIA PICKED FOURTH IN ACC

- Virginia was selected fourth in the preseason poll at ACC Operation Basketball
- It was highest the Cavaliers were picked in the poll since 2001-02, when they were picked to finish third
- UVa has finished higher than its place in the preseason poll in each of the last three seasons
- North Carolina was the preseason favorite, followed by Duke, Florida State, Virginia, Miami, Virginia Tech, Clemson, NC State, Maryland, Georgia Tech, Wake Forest and Boston College

SCOTT NAMED PRESEASON ALL-ACC

- Senior forward Mike Scott was one of six players named to the preseason All-ACC team at ACC Operation Basketball
- He is the first Cavalier selected as preseason All-ACC since Sean Singletary in 2007-08

70 IS A MAGIC NUMBER

- Under Tony Bennett, Virginia is 20-2 when scoring at least 70 points
- The Cavaliers are 17-30 over the past three seasons when scoring under 70 points

HOOS BACK

- 10 players return from last season's team that went 16-15 (7-9 ACC)
- The Cavaliers return 69.0% of scoring and 79.4% of rebounding from last season



2011-12 MEN'S BASKETBALL GAME NOTES

AT JOHN PAUL JONES ARENA

- Virginia is 64-28 all-time at John Paul Jones Arena
- The Cavaliers went 11-6 at home last season
- Virginia is 4-0 at home this season

CAVALIER DEBUTS

 Malcolm Brogdon and James Johnson, along with walk-ons Rob Vozenilek and Angus Mitchell made their collegiate debuts in the season opener vs. SC State

- Brogdon had nine points, four assists and two rebounds in his debut
- Johnson had six points (6-8 FT) and three rebounds in his debut

SCOTT DOUBLING IT UP

• Mike Scott enters the game with 27 career double-doubles (4th in UVa history)

- He had six double-doubles in his 10 games last season before suffering a seasonending injury
- His 27 career double-doubles leads all active ACC players
- Scott had his first double-double of the season against Drexel (21 pts, 10 rebs)
- It was his fifth "20-10" game of his career (at least 20 points and 10 rebounds)

SCOTT LEADS THE ACC

• Mike Scott is the ACC active leader in points (1,070), rebounds (750) and doubledoubles (27)

SCOTT JOINS 1,000 POINT CLUB

• Mike Scott became the 43rd Cavalier to score 1,000 career points, reaching the milestone against TCU in the Virgin Islands

• He enters the game with 1,070 career points, 40th in Virginia history

RETURN TO SENE-DER

- Assane Sene ranks seventh in school history with 100 career blocks
- He led the Cavaliers last season with 39 blocks

ZEGLINSKI FROM LONG RANGE

• Sammy Zeglinski enters the game with 147 career 3-pointers, which ranks 10th in school history

EVANS SHINES AGAINST WINTHROP

- Jontel Evans scored a career-high 17 points against Winthrop
- He was 5-6 from the field, made a career-high two 3-pointers, and went 5-5 from the free throw line
- His previous career high was 11 points

JESPERSON TO REDSHIRT

• Freshman guard Paul Jesperson is expected to redshirt this season

• Virginia head coach Tony Bennett indicated that after Virginia's game with South Carolina State on Nov. 13

FOUR SIGN WITH VIRGINIA

• UVa signed four players to National Letters of Intent for the 2012 recruiting class • The four players are 6-6 wing Justin Anderson of Spotsylvania, Va.; 6-0 guard Teven Jones of Kannapolis, N.C.; 6-8 forward Evan Nolte of Alpharetta, Ga.; and 6-11 post player Mike Tobey of Monroe, N.Y.

UVa Career Record Book

POINTS

36. 37. 38.	NTS Paul Adkins (1958-60) Devin Smith (2003-05) Adam Hall (1999-02)	1,150 1,131 1,104
39. 40.	Gene Engel (1961-63) Mike Scott (2008-pres.)	1,071 1,070
REE 1. 2. 3. 4. 5. 6. 7. 8. 9. 10.	Ralph Sampson (1980-83) Travis Watson (2000-03) Junior Burrough (1992-95) Bryant Stith (1989-92) Steve Castellan (1976-79) Ted Jeffries (1990-93) Chris Williams (1999-02) Norman Nolan (1995-98) Scott McCandlish (1970-72) Mike Scott (2008-pres.)	1,511 1,115 929 859 799 787 786 765 761 750
DO 1. 2. 3. 4. 5. 6.	UBLE-DOUBLES Ralph Sampson (1980-83) Travis Watson (2000-03) Scott McCandlish (1970-72) Mike Scott (2008-pres.) Norman Nolan (1995-98) Norm Carmichael (1967-69) Bill Gerry (1969-71) Junior Burrough (1992-95)	84 54 29 27 26 25 25 25
3-P 1. 2. 3. 4. 5. 6. 7. 8. 10.	OINTERS Curtis Staples (1995-98) Harold Deane (1994-97) Sean Singletary (2005-08) J.R. Reynolds (2004-07) John Crotty (1988-91) Devin Smith (2003-05) Adrian Joseph (2005-08) Donald Hand (1998-01) Todd Billet (2003-04) Sammy Zeglinski (2008-pres.)	413 237 222 221 179 161 158 156 156 156
BLC 1. 2. 3. 4. 5. 6. 7. 8. 9.	CKS Ralph Sampson (1980-83) Chris Alexander (1993-96) Travis Watson (2000-03) Kris Hunter (1997-99) Jason Clark (2002-05) Steve Castellan (1976-79) Assane Sene (2009-pres.) Chris Williams (1999-02) Junior Burrough (1992-95) Tunji Soroye (2005-09)	462 148 130 126 112 108 100 97 96 96



Double Time

DOUBLE-DOUBLES

	2011-12	Career
Mike Scott	3	27
Assane Sene	-	1

DOUBLE-FIGURE SCORING GAMES

	2011-12	Career
Mike Scott	6	57
Sammy Zeglinski	1	36
Joe Harris	5	21
KT Harrell	2	13
Jontel Evans	1	6
Assane Sene	1	5
Malcolm Brogdon	1	1

20-POINT SCORING GAMES

	2011-12	Career
Mike Scott	1	7
Sammy Zeglinski	-	3
KT Harrell	-	1
Joe Harris	-	1

DOURI E-EIGURE REBOUNDING GAMES

	2011-12	Career
Mike Scott	4	32
Assane Sene	-	9
Joe Harris	-	1

DOUBLE-FIGURE ASSIST GAMES

Jontel Evans

2011-12 Career 1

On The Line

CONSECUTIVE MADE FREE THROWS

		Season	Career
	Current	High	<u>High</u>
Harris	6	17	17
Zeglinski	4	4	16
Harrell	2	7	10
Sene	2	6	9
Scott	1	9	20
Brogdon	1	8	8
Johnson	1	6	6
Evans		5	6
Akil Mitchell		2	4
Vozenilek		1	1
AND ONES*			

	2011-12	Career
Scott	3	16
Harris	4	6
Evans	2	5
Harrell	1	5
Sene	1	4
Zeglinski	-	4(1)

(#) - number of four-point plays

* Times making a basket when fouled and making the ensuing free throw too

2011-12 MEN'S BASKETBALL GAME NOTES

ON THE AIR

 Virginia will have almost every game this season broadcast either on television or online

- All 16 ACC games and all 16 home games will be broadcast
- 13 games will be televised nationally by ESPN, ESPN2, ESPNU or FSN

McKAY PARTICIPATING IN "SHOTS FROM THE HEART"

- Associate Head Coach Ritchie McKay is participating in "Shots from the Heart",
- a project designed to raise awareness for the growing problem of heart disease
- College basketball coaches are competing against one another in a free throw shooting tournament, which benefits the American Heart Association
- The event also pays tribute to the late Skip Prosser who passed away on July 26, 2007 of a heart attack
- Last year, McKay reached the guarterfinals of the assistant coach bracket in the inaugural event
- McKay faces Ricky Yahn of Longwood in the round of 64 of this year's event

UP NEXT

- Virginia will host George Mason on Tuesday in the final game before a 12-day break for exams
- Game time at John Paul Jones Arena is 7 p.m. and the game will be broadcast online by ESPN3
- The Cavaliers are 6-0 all-time against George Mason, but the teams haven't met since the 1997-98 season

Head Coach Tony Bennett

THIRD SEASON AT VIRGINIA Alma Mater: Hometown:

Green Bay'92 Green Bay, Wisc.

CAREER RECORD

at Virginia at Washington State CARFFR

AT VIRGINIA

• First coach in UVa history to win his first three ACC games Recorded his 100th career win at Maryland in the 2010-11 regular season finale

37-32

69-33

106-65

3 seasons

3 seasons

6 seasons

AT WASHINGTON STATE

• 2007 National Coach of the Year

- Led the Cougars to the 2007 and 2008 NCAA Tournaments • 2008 NCAA Šweet Sixteen
- · Led WSU to the highest ranking in school history (No. 4)
- PLAYING CAREER
- · Played for his father, Dick Bennett, at Green Bay
- Two-time Mid-Continent Conference Player of the Year • Finished career as the all-time leading scorer in conference history with 2,285 points
- Still the NCAA career 3-point percentage leader at 49.7 percent
- 1992 Frances Pomeroy Naismith Award (best senior player under six-feet tall)
- 1992 GTE Academic All-American of the Year
- Played three seasons in the NBA with Charlotte Hornets (1992-95) One of 19 active Division I head coaches who played in the NBA





2011-12 MEN'S BASKETBALL GAME NOTES

<u>No.</u>	Player	Pos.	Yr.	Ht.	Hometown	PPG	RBG	Other	Minutes
0 • Scol	Doug Browman (Brow-man) red first career points (3) vs. South Carolina State	G	Jr.	5-11	Midlothian, Va.	1.0	0.3	0.7 stl	3.0
1	Jontel Evans eer-high 17 points vs. Winthrop	G	Jr.	5-11	Hampton, Va.	6.1	1.6	2.7 apg	26.1
2 •201	Paul Jesperson 0-11 Wisconsin State Player of the Year - plans to redsh	G irt this s	Fr. eason	6-6	Merrill, Wis.				-
4 ∙Wal	Ryan Wright k-on transfer from Hamilton College, must sit out of go	G ames du	So. e to NC/		Upper Marlboro, Md.				-
5 • Seve	Assane Sene (Uh-Sahn Sen) enth in Virginia history with 100 career blocks	C	Sr.	7-0	Saint-Louis, Senegal	5.9	3.7	1.0 blk	21.1
11 ∙Join	Rob Vozenilek (Voze-en-ah-leck) ed the program as a walk-on prior to the season	G	Fr.	6-2	Richmond, Va.	0.5	0.0		2.5
12 • 92.9	Joe Harris % FT (26-28) this season	G	So.	6-6	Chelan, Wash.	12.6	4.1	1.9 apg	31.0
13 • 10tł	Sammy Zeglinski (Zuh-glin-ski) h in UVa history with 147 career 3-pointers	G	Sr.	6-1	Philadelphia, Pa.	6.2	2.0	1.8 apg	23.4
21 • Join	Angus Mitchell ed the program as a walk-on prior to the season	F	Jr.	6-6	Houston, Texas	0.0	0.0	1.0 blk	1.0
22 •201	Malcolm Brogdon 0-11 Georgia Mr. Basketball	G	Fr.	6-5	Norcross, Ga.	7.3	3.3	1.9 apg	22.6
23 ∙ACC	Mike Scott Cactive leader in career points, rebounds and double-d	F oubles	Sr.	6-8	Chesapeake, Va.	15.3	10.1	1.6 apg	30.7
24 ▪ Scoi	KT Harrell (Hair-ull) red in double figures 11 times during freshman season	G	So.	6-4	Montgomery, Ala.	6.6	1.1	1.4 apg	24.0
25 ∙Haa	Akil Mitchell (Ah-keel) la career-high eight rebounds vs. Miami in last year's A	F CC Tour	So. mament	6-8	Charlotte, N.C.	3.4	3.0	1.0 apg	18.0
30 • Join	Thomas Rogers ed the program as a walk-on	G	So.	6-6	Farmville, Va.	0.0	0.5	0.5 apg	3.0
32 ∙Haa	Darion Atkins (Derry-on) I three triple-doubles in high school last season	F	Fr.	6-8	Clinton, Md.	1.0	2.0	0.5 stl	8.0
34	James Johnson I six points in collegiate debut vs. SC State	F	Fr.	6-9	Wildomar, Calif.	1.8	1.4		6.2

Head Coach: Associate Head Coach: **Assistant Coaches:**

Director of Basketball Operations: Asst. Dir. of Operations/Video Coordinator: Strength and Conditioning Coach: Athletic Trainer:

Bios of Players Not in the Factbook

#21 ANGUS MITCHELL

Jr • F • 6-6 • 205 • Houston, Texas (St. John's School)

WORTH NOTING

· Joined the team as a walk-on prior to the start of the

2011-12 season

· Earned All-Conference honors in basketball at St. John's School

HIGH SCHOOL

 Lettered three times in basketball at St. John's School for head coach Harold Baber • Team captain and earned All-Conference honors

- Lettered twice in football and once in baseball Tight end in football and earned honorable mention
- All-Conference honors
- Outfielder in baseball

PERSONAL

Angus Parker Mitchell

- Parents are Michele Follen and Rod Mitchell
- One younger brother (Calum), two older brothers (Clay and Brad) and an older sister (Larkin)
- · His father played football at Harvard
- National Merit semifinalist and an AP Scholar with Distinction
- On the Dean's List every semester at UVa
- Math and computer science major

#4 RYAN WRIGHT

So•G•5-10•150•Upper Marlboro, Md. (Bullis School)

Tony Bennett (Green Bay '92 / third season at Virginia)

Mike Curtis (Virginia '98 / third season at Virginia) Ethan Saliba (Kansas '79 / 29th year at Virginia)

Ritchie McKay (Seattle Pacific '87 / third season at Virginia)

Ron Sanchez (SUNY-Oneonta '97 / third season at Virginia) Jason Williford (Virginia '95 / third season at Virginia)

Brad Soucie (Christian Heritage '91 / third season at Virginia)

Ronnie Wideman (Washington State '06 / third season at Virginia)

WORTH NOTING

· Joined the team as a walk-on prior to the start of the 2011-12 season

 Transferred to Virginia from Hamilton College (Clinton, N.Y.) where he played basketball last season Can practice with the team, but can not play in games for Virginia this season because of NCAA transfer rules

HAMILTON COLLEGE (2010-11)

· Lettered for head coach Tobin Anderson as a starting guard Named to the Liberty League All-Tournament Team and the Liberty League All-Rookie Team

HIGH SCHOOL

· Lettered three times in basketball for head coach Bruce Kelley at the Bullis School

 Earned All-Interstate Athletic Conference honors and was A member of the Montgomery County All-Gazette Team
 Received the Bullis School Coach's Award

PERSONAL

- Ryan Jordan Wright
- Parents are Rhonda and Marcellus Wright
- One older sister (Shatice) and one younger sister (Sydni)
- Bullis Upper School President as a senior

#11 ROB VOZENILEK

Fr • G • 6-2 • 185 • Richmond, Va. (St., Christopher's)

WORTH NOTING

· Joined the team as a walk-on prior to the start of the 2011-12 season

HIGH SCHOOL

- · Lettered three times in basketball at St. Christopher's School for head coach Hamill Jones
- · Earned All-Conference honors, was the team's Most Valuable Player and was a team captain
- Lettered three times in football and lacrosse
- Scholar Athlete of the Year finalist by the Richmond Times-Dispatch

PERSONAL

- William Robert Vozenilek
- · Parents are Betty Baugh and Tom Vozenilek
- Two older brothers (Harrison and Alec), one younger brother (Charlie) and one younger sister (B.B.) His brother Alec is a member of the Virginia football
- team, his mother played tennis at North Carolina and his father played tennis at Pacific Lutheran
- · Earned high honors academically as a junior and senior at St. Christopher's School where he was a Student Council Representative and a Class Vice-President



2011-12 MEN'S BASKETBALL GAME NOTES

<u>The Last Time</u>

VIRGINIA INDIVIDUALS

- Scored 30 points: Mustapha Farrakhan (31) vs. Howard (1/4/11)
- Scored 40 points: Sean Singletary (41) at Miami (3/1/08)
- Two players with 20 points: Joe Harris (24) and Mustapha Farrakhan (23) at Minnesota (11/29/10)
- Three players with 20 points: Chris Williams (27), Roger Mason, Jr. (22) and Donald Hand (20) vs. Duke (1/5/00)
- Four players with 20 points: Chris Williams (23), Donald Hand (22), Adam Hall (21), and Travis Watson (20) vs. Georgetown (3/15/00)
- A player with back-to-back 25-point games: Sylven
- Landesberg, 26 at Georgia Tech (12/28/08), 25 vs. Xavier (1/3/09) • One player scored in double figures: Mustapha Farrakhan (11) vs. Duke (2/16/11)
- No players scored in double figures: vs. Maryland (1/27/11)
- Five players scored in double figures: 45 Hallytand (127/11)
 Five players scored in double figures: Assane Sene (15), Joe Harris (14), Mustapha Farrakhan (13), Sammy Zeglinski (11), Jontel Evans (10), at Wake Forest (1/29/11)
- Six players scored in double figures: Sean Singletary (27), Adrian Joseph (13), Jamil Tucker (13), Mamadi Diane (12), Calvin Baker (11), Laurynas Mikalauskas (11), vs. Maryland (3/9/08)
- Seven players scored in double figures: Cornel Parker (20), Junior Burrough (15), Ted Jeffries (14), Cory Alexander (13), Jason Williford (12), Yuri Barnes (11) and Doug Smith (11) vs. Clemson (1/13/93)
- Had 15 rebounds: Mike Scott (15) vs. SC State (11/13/11)
- Had 20 rebounds: Travis Watson (20) vs. Wofford (1/2/03)
- Had 25 rebounds: Bob Mortell (25) vs. Washington & Lee (2/27/60)
- Two players with 10 rebounds: Sylven Landesberg (11) and Mike Scott (10) at Maryland (1/20/09)
- Three players with 10 rebounds: Yuri Barnes (13), Jason Willford (12) and Junior Burrough (11) vs. Rice (12/4/93)
- Double-Double: Mike Scott (18 pts, 11 rebs) vs. Michigan (11/29/11)
- Two players had a double-double: Adrian Joseph (23 pts, 11 rebs) and Mike Scott (10 pts, 13 rebs) at Penn (11/23/07)
- Three players had a double-double: Jason Williford (10 pts, 15 rebs), Ted Jeffries (23 pts, 10 rebs), and Cornel Parker (11 pts, 11 rebs) at William & Mary (1/25/93)
- Double-Double with points and assists: Sean Singletary (22 pts, 10 assts) vs. Old Dominion (3/24/08)
- Triple-Double: Ralph Sampson (15 pts, 22 rebs, 10 blks) vs. Old Dominion (12/29/79)
- Four Double-Doubles in a row: Mike Scott [5 in a row] (27 pts, 15 rebs) vs. Oklahoma (11/23/10), (16 pts, 10 rebs) vs. Wichita State (11/24/10), (17 pts, 12 rebs) at Minnesota (11/29/10), (21 pts, 13 rebs) at Virginia Tech (12/5/10), (10 pts, 13 rebs) vs. Radford (12/7/10)
- 20 points and 20 rebounds: Travis Watson (21 pts, 20 rebs) vs. Wofford (1/2/03)
- 10 assists: Jontel Evans (10) vs. Howard (1/4/11)
- 5 Blocked Shots: Assane Sene (5) at Boston College (1/19/11)
- 5 Steals: Sammy Zeglinski (5) vs. Florida State (1/24/09)
- Led UVa in Points, Rebounds and Assists: Mike Scott (21 pts, 10 rebs, 2 assts) vs. Drexel (11/19/11)
- Hit a last second shot to win a game: Sean Singletary vs. Duke (2/1/07) [jumper with one second in OT]; J.R. Reynolds vs. Loyola Marymount (12/23/04) [layup with 1.5 seconds in regulation]
- Played every minute: Sylven Landesberg (45) vs. Clemson (2/15/09)
- Played 40 or more minutes: Joe Harris (41) at Miami (2/5/11)

VIRGINIA TEAM

- Won in Overtime: vs. Clemson, 85-81 (2/15/09)
- Lost in Overtime: vs. Miami, 62-69 (3/10/11)
- Played Two Overtimes: vs. Maryland, L 89-92 (2/19/05)
- Played Three Overtimes: vs. Georgetown, L 111-115 (3/15/00)
- Shot 70 percent for a Half: 76.2% (16-21) vs. Howard 1st Half (1/4/11)
- Shot 60 percent in a Game: 66.7% (32-48) vs. Howard (1/4/11)
- Shot less than 30 percent in a Game: 28.6% (16-56) vs. Duke (2/16/11)
- Shot 90 percent from the free throw line: 100.0 % (19-19) vs. Winthrop (11/15/11)
- Shot 50 percent from 3-point line: 57.9% (11-19) at Miami (2/5/11)
- Shot less than 30 percent in a half: 23.5% (4-17) in 2nd Half vs. Drexel (11/19/11)
- Shot less than 20 percent in a half: 16.7% (4-24) in 2nd Half vs. Radford (12/7/10)
- Shot 55 percent or better and lost: 56.9% (29-51) vs. Duke (3/14/03)
- Attempted 50 FTs: 52 (made 34) vs. Howard (12/12/94)
- Made 30 FTs: 31 (36 att.) vs. Tennessee (3/18/07)
- Made 10 3-pt FGs: 10 vs. NC State (3/1/11)
- Failed to make a 3-pt FG: vs. Drake (11/21/11)
- Had 50 rebounds: 50 vs. North Carolina (1/15/09)
- Had 25 assists: 27 vs. Howard (11/21/01)
- Had 15 steals: 16 vs. NC State (2/24/08)
- Had 10 blocks: 10 at Virginia Tech (1/10/09)
- Scored 50 pts in a half: 58 at Minnesota, 2nd half (11/29/10)
- Scored 60 pts in a half: 60 vs. Gonzaga, 1st half (1/3/07)
- Scored 70 pts in a half: 70 vs. Coastal Carolina, 2nd half (11/20/00)
- Scored 100 pts (ACC): 103 vs. Maryland (1/16/07)
- Scored 100 pts (non-conf): 107 vs. VMI (11/16/08)
- Scored under 20 pts in 1st half: 15 vs. lowa St (12/30/10)
- Scored under 20 pts in 2nd half: 16 vs. BC (2/26/11)
- Scored under 50 pts in a game: 49 vs. Drexel (11/19/11)

OPPONENT INDIVIDUALS

- Scored 30 points: Greivis Vasquez (30), Maryland (2/15/10)
- Scored 35 points: J.J. Redick (40), Duke (1/28/06)
- Scored 40 points: J.J. Redick (40), Duke (1/28/06)
- Scored 50 points: Len Chappell (50), Wake (2/12/62) • Two players with 20 points: Kyle Singler (21) and Jon
- Scheyer (20), Duke (2/28/10) • Three players with 20 points: Seth Curry (26), Kyle Ohman (26), Anthony Smith (21), Liberty (11/25/08)
- Two players with 30 points: Trevor Powell (31) and Tony Smith (31), Marquette (2/3/90)
- Five players scored in double figures: Isaiah Thomas (18), C.J. Wilcox (17), Abdul Gaddy (12), Terrence Ross (12), Justin Holiday (11), Washington (11/22/10)
- Six players scored in double figures: C.J. Harris (15), Ari Stewart (12), Travis McKie (12), J.T. Terrell (11), Ty Walker (11), Gary Clark (10), at Wake Forest (1/29/11)

 Seven players scored in double figures: Stanley Burrell (15), Drew Lavender (13), C.J. Anderson (12), B.J. Raymond (12), Josh Duncan (11), Charles Bronson (11), and Jason Love (10), at Xavier (1/3/08)

- Double-Double: Samme Givens (10 pts, 10 rebs), Drexel (11/19/11)
- Double-Double with points and assists: Eric Hayes (10 pts, 11 assts), at Maryland (1/20/09)

- Two players had a double-double: Donte Green (20 pts, 10 rebs) and Paul Harris (10 pts, 14 rebs), Syracuse (12/5/07)
- Had 15 rebounds: Jeff Allen (15), Virginia Tech (2/19/11)
- Had 20 rebounds: Tim Duncan (23), Wake (2/22/97)
- Had 10 assists: Eric Hayes (11), at Maryland (1/20/09)
 5 Blocked Shots: Jordan Williams (6), at Maryland
- (3/5/11) • **5 Steals:** Justin Holiday (6), Washington (11/22/10)
- Hit a last second shot to win a game: Deron Washington of Virginia Tech (1/16/08) [0.0 seconds in overtime]

OPPONENT TEAM

- Shot less than 30 percent in a Game: 25.9% (14-54) Drexel (11/19/11)
- Shot less than 30 percent in a Game (ACC): 29.0% (20-69), Wake Forest (2/24/96)
- Shot 60 percent in a Game: 63.8% (37-58), at Xavier (1/3/08)
 Shot 55 percent or better and lost: 55.3% (26-47),
- Cleveland State (11/25/09) • Scored 100 pts: 106, Washington (11/22/10)
- Scored 60 pts in a half: 60, at Miami, 2nd half (3/1/08)
- Scored 60 pts in a hait: 60, at Miami, 2nd hait (3/1/08)
- Scored under 20 pts in 1st half: 15, Drake (11/21/11)
 Scored under 20 pts in 2nd half: 19, Green Bay (11/25/11)
- Scored under 50 pts in a game: 42, Green Bay (11/25/11)
- Had 25 assists: 27, at Xavier (1/3/08)
- Had 15 steals: 15, VMI (11/16/08)
- Had 10 blocks: 10 at Maryland (3/5/11)
- Failed to make a 3-pt FG: vs. Arizona State (11/27/99)



John Paul Jones Arena Records

VIRGINIA PLAYERS

Points:	40, J.R. Reynolds
	vs. Wake Forest, 1/21/07
Most 1st Half Points:	23, Sean Singletary
	vs. Virginia Tech, 1/16/08
Most 2nd Half Points:	26, Sylven Landesberg
	vs. Boston College, 2/4/09
Rebounds:	18, Mike Scott
	vs. VMI, 11/16/08
Field Goals:	13, Sylven Landesberg
	vs. Boston College, 2/4/09
Field Goal Attempts:	23, Sylven Landesberg
	vs. Boston College, 2/4/09
Field Goal Pct.: 1.0	00 (6-6), Sammy Zeglinski
	vs. Clemson, 2/15/09
3-Point Field Goals:	8, Mustapha Farrakhan
	vs. Howard, 1/4/11
3-Point FG Attempts:	12, Sean Singletary
	vs. Gonzaga, 1/3/07
	12, Sean Singletary
	vs. Georgia Tech, 2/24/07
3-Point FG Pct.: 1.0	00 (3-3), Sammy Zeglinski
	vs. Clemson, 2/15/09
	(3-3), KT Harrell
Free Throws Made:	vs. Radford , 12/7/10
Free Throws Made:	14, Sean Singletary
	vs. Hampton, 12/16/06 14, Sylven Landesberg
	vs. Florida State, 1/24/09
Free Throw Attempts:	16, Sean Singletary
The Throw Attempts.	vs. Hampton, 12/16/06
FT Pct.: 1.000 ((14-14), Sylven Landesberg
111000 (vs. Florida State, 1/24/09
Assists: 10. three	ee times by Sean Singletary
	vs. Old Dominion, 3/24/08
	10, Jontel Evans
	vs. Howard, 1/4/11
Steals:	7, Sean Singletary
	vs. NC State, 2/24/08
Blocks:	5, Assane Sene
	vs. Hampton, 12/23/09
	-

VIRGINIA TEAM Most Points:

Most Points:	108 vs. Gonzaga, 1/3/07
Fewest Points:	41 vs. Duke, 2/16/11
Most 1st Half:	60 vs. Gonzaga, 1/3/07
Fewest 1st Half:	15, vs. Iowa State, 12/30/10
Most 2nd Half:	57 vs. Arizona, 11/12/06
Fewest 2nd Half:	15 vs. Duke, 2/16/11
Rebounds:	54 vs. UMES, 11/26/06
Field Goals:	43 vs. VMI, 11/16/08
Field Goal Attps.:	82 vs. UNC, 1/15/09
Field Goal Pct.:	.667 (32-48)
	vs. Howard, 1/4/11
3-Pt. FG:	18 vs. Gonzaga, 1/3/07
3-Pt. FG Attempts:	36 vs. Georgia Tech,
	1/27/08
3-Point FG Pct.:	.667 (10-15)
	vs. Georgia Tech, 1/22/11
Free Throws:	39 vs. Maryland, 1/16/07
FT Attempted:	49 vs. Maryland, 1/16/07
Free Throw Pct.:	1.000 (19-19)
	vs. Winthrop, 11/15/11
Assists:	24 vs. Howard, 11/14/07
	24 vs. VMI, 11/16/08
Steals:	16 vs. NC State, 2/24/08
Blocks:	12 vs. Longwood, 2/13/07
Most Turnovers:	21 vs. Longwood, 12/7/07
	21 vs. Hampton, 12/19/07
Fewest Turnovers:	6 vs. Boston Coll., 1/19/08

OPPONENT PLAYERS

IIENJ
32, K.C. Rivers
Clemson, 2/7/08
32, Talor Battle
Penn State, 11/30/09
17, four times
Last by Elijah Millsap
UAB, 12/30/09
28, Talor Battle
Penn State, 11/30/09
16, Al Thornton
Florida State, 2/17/07
13, Elijah Millsap
UAB, 12/30/09
24, Malcolm Delaney
Virginia Tech, 1/28/10
.875 (7-8), Ahmed Grant
IC Wilmington, (1/18/10)
8, K.C. Rivers
Clemson, 2/7/08
15, Malcolm Delaney
Virginia Tech, 2/19/11
1.000 (5-5), Tony Dukes
USC Upstate, 11/15/10
15, Tyler Hansbrough
North Carolina, 1/15/09
17, Tyler Hansbrough
North Carolina, 1/15/09
1.000 (8-8), Tyrese Rice
Boston College, 2/4/09
1.000 (8-8), Sean Mosley
Maryland, 3/6/10
11, Cliff Hammonds
Clemson, 2/7/08
5, Jon Scheyer Duke, 2/28/10
6, Eric Hall
6, Eric Hall Radford, 11/21/08
Raufold, 11/21/06

OPPONENT TEAM

•••••	
Most Points:	97, VMI, 11/16/08
Fewest Points:	37, NJIT, 12/21/09
Most 1st Half:	50, North Carolina, 1/15/09
Fewest 1st Half:	13, Clemson, 2/2/11
Most 2nd Half:	61, Gonzaga, 1/3/07
Fewest 2nd Half	: 18, NJIT, 12/21/09
Rebounds:	47, Virginia Tech, 1/16/08
	North Carolina, 1/15/09
Field Goals:	37, VMI, 11/16/08
Field Goal Attps.:	79, VMI, 11/16/08
Field Goal Pct.:	.566 (30-53)
	Liberty, 11/25/08
3-Pt. FG:	16, Clemson, 2/7/08
3-Pt. FG Attempts	: 39, Hartford, 12/30/07
3-Point FG Pct.:	.615 (16-26)
	Clemson, (2/7/08
Free Throws:	26, Boston College, 2/4/09
FT Attempted:	31, Boston College, 2/4/09
Free Throw Pct.:	.944 (17-18)
	American, 12/28/06
Assists:	22, Clemson, 2/7/08
Steals:	15, VMI, 11/16/08
Blocks:	10, Radford, 11/21/08
	North Carolina, 1/15/09
Most Turnovers:	25, NC State, 2/24/08
Fewest Turnovers:	6, Miami, 2/3/07

RECORD AT JPJA

2006-07 to present 92

92 games 64-28

LONGEST WIN STREAK

12 games

from 1/16/07 vs. Maryland through 11/27/07 vs. Northwestern

LONGEST LOSING STREAK

4 games from 2/6/10 vs. Wake Forest through 3/6/10 vs. Maryland

MISCELLANEOUS

Biggest Comeback:	19 points
vs. Arizo	na, 11/12/06
Biggest Lead Given up in a	Loss:14 points
vs. Brad	dley, 3/26/08
Largest Lead:	45 points
vs. Northweste	ern, 11/27/07
Biggest Deficit:	38 points
vs. Cler	mson, 2/7/08
Largest Margin of Victory:	42 points,
vs. Northweste	ern, 11/27/07
Largest Margin of Defeat:	31 points,
vs. Cler	mson, 2/7/08
Overtime Games (Record):	6 (2-4)
Last: 61-64 loss vs. Wake F	orest, 2/6/10

P			Ŀ								
		Junio	oroGua	rd • 5-1	1•176•N	lidlo	thian, \	/a.oM	ontrose	Christian	
	ree poir				teals and a r the team	eboun	d vs. Sou	ıth Car	olina State		SINGLE GAME BESTS
											POINTS Season: 3 vs. SC State (11/13/11) Career: 3 vs. SC State (11/13/11) ACC:
											REBOUNDS Season: 1 vs. SC State (11/13/11) Career: 1 vs. NJIT (12/21/09), SC State (11/13/1 ACC:
											FG MADE Season: 1 vs. SC State (11/13/11) Career: 1 vs. SC State (11/13/11) ACC:
											FG ATTEMPTS Season: 2 vs. SC State (11/13/11) Career: 2 vs. SC State (11/13/11) ACC:
											Season: 1 vs. SC State (11/13/11) Career: 1 vs. SC State (11/13/11) ACC:
											Season: 2 vs. SC State (11/13/11) Career: 2 vs. SC State (11/13/11) ACC:
ponent	GP-GS		3FG-3FGA		<u>Off-Def Total</u>	A		<u>Blk Stl</u>	PF Min		FT MADE Season:
State nthrop TCU	1-0 2-0 DNP	1-2 0-0	1-2 0-0	0-0 0-0	0-1 1 0-0 0	0 0		0 2 0 0	2 6 0 1	3 0	Career: ACC:
Drexel Drake	DNP DNP										FT ATTEMPTS Season:
een Bay chigan	3-0 DNP	0-0	0-0	0-0	0-0 0	0	0	0 0	2 2	0	Career: ACC:
											ASSISTS Season:
											Career: ACC:
											TURNOVERS Season:
											Career: 1 vs. Hampton (12/23/09) ACC:
											BLOCKS
											Season: Career: ACC:
											STEALS
											Season: 2 vs. SC State (11/13/11) Career: 2 vs. SC State (11/13/11) ACC:
											MINUTES Season: 6 vs. SC State (11/13/11) Career: 6 vs. SC State (11/13/11) ACC: 1 at North Carolina (1/31/10)
AREEI	R STAT G-GS	ISTICS Min-Avg.	56.54	GA Det	3FG-3FGA	Det	ET_ETA	Pct.	Off-Def.	Reb-Avg.	PF-DQ Ast TO Blk Stl Pts-Avg
<u>ear</u> 009-10 .CC	<u>4-0</u> 1-0	7-1.8 7-1.0	<u></u>	.000		.000	0-0	.000	01-Der. 0-1 0-0	1-0.3 0-0.0	PF-DQ Ast TO Blk Stl Pts-Avg 2-0 0 1 0 0 0-0.0 0-0 0 0 0 0 0-0.0
010-11 CC	0-0 0-0	0-0.0									
011-12 CC	3-0 	9-3.0 	1-2	.500	1-2	.500	0-0 	.000	0-1 	1-0.3 	4-0 0 0 0 2 3-1.0
CAREER	7-0 1-0	16-2.3 1-1.0	1-2 0-0			.500 .000	0-0 <i>0-0</i>	.000 .000	0-2 <i>0-0</i>	2-0.3 <i>0-0.0</i>	6-0 0 1 0 2 3-0.4 0-0 0 0 0 0 0 0-0.0

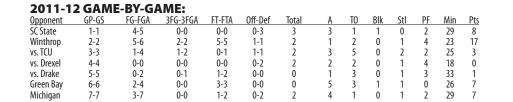
#

DALIC DDAUMAN

Junior • Guard • 5-11 • 188 • Hampton, Va. • Bethel

2011-12 SEASON:

- Had seven points and four assists vs. #14 Michigan
- Had seven points and five assists vs. Green Bay
- Scored a career-high 17 points (5-6 FG, 2-2 3FG, 5-5 FT) vs. Winthrop
- Had eight points (4-5 FG), three assists and three rebounds vs. South Carolina State





POINTS	
Season:	17 vs. Winthrop (11/15/11)
Career:	17 vs. Winthrop (11/15/11)
ACC:	11 vs. North Carolina (1/8/11)

REBOUNDS

Season:	3 vs. SC State (11/13/11)
Career:	7 vs. Miami (1/16/10)
ACC:	7 vs. Miami (1/16/10)

Season:	5 vs. Winthrop (11/15/11)
Career:	5 on three occasions
ACC:	5 vs. UNC (1/8/11), at Wake (1/29/11)

FG ATTE	MPTS
Season:	7 vs. Michigan (11/29/11)
Career:	14 at Boston College (1/19/11)
ACC:	14 at Boston College (1/19/11)

3 PT FG MADE

Season:	2 vs. Winthrop (11/15/11)
Career: ACC:	2 vs. Winthrop (11/15/11) 1 on four occasions
	i onriour occusions

3 PT FG /	ATTEMPTS
Season: Career: ACC:	2 vs. Winthrop (11/15/11), TCU (11/18/11) 3 vs. Virginia Tech (2/19/11) 3 vs. Virginia Tech (2/19/11)

FT MADE Season:

Season:	5 vs. Winthrop (11/15/11)
Career:	5 vs. Winthrop (11/15/11)
ACC:	3 on three occasions

FT ATTEMPTS

Season:	5 vs. Winthrop (11/15/11)
Career:	8 vs. Wichita State (11/24/10)
ACC:	6 vs. Georgia Tech (1/22/11)

ASSISTS

Season:	5 vs. Green Bay (11/25/11)
Career:	10 vs. Howard (1/4/11)
ACC:	7 at Georgia Tech (2/23/11)

TURNOV	ERS
Season: Career: ACC:	5 vs. TCU (11/18/11) 6 vs. Washington (11/22/10) 5 at Florida State (2/12/11)

BLOCKS

1 vs. SCSU (11/13/11), Green Bay (11/25/11) Season: Career: 1 on five occasions 1 vs. Duke (2/28/10) ACC:

STEALS

Season:	2 vs. TCU (11/18/11)
Career:	3 on nine occasions
ACC:	3 on three occasions

MINUTES

Season:	33 vs. Drake (11/21/11)
Career:	37 at Stanford (11/18/10)
ACC:	35 vs. Clemson (2/2/11)

CAREE	R STAT	ISTICS														
Year	G-GS	Min-Avg.	FG-FGA	Pct.	3FG-3FGA	Pct.	FT-FTA	Pct.	Off-Def.	Reb-Avg.	PF-DQ	Ast	то	Blk	Stl	Pts-Avg
2009-10	31-11	512-16.5	31-84	.369	2-12	.167	9-16	.563	6-40	46-1.5	55-1	60	27	1	34	73-2.4
ACC	16-10	287-17.9	14-53	.264	0-7	.000	6-12	.500	5-18	23-1.4	34-1	31	13	1	19	34-2.1
2010-11	31-27	846-27.3	71-182	.390	5-14	.357	31-52	.596	13-60	73-2.4	72-0	109	58	2	40	178-5.7
ACC	16-14	432-27.0	39-108	.361	4-9	.444	11-18	.611	6-31	37-2.3	39-0	52	25	0	18	93-5.8
2011-12	7-7	183-26.1	15-28	.536	3-5	.600	10-13	.769	2-9	11-1.6	17-0	19	17	2	7	43-6.1
ACC												-	-	-	-	
CAREER	69-45	1541-22.3	117-294	.398	10-31	.323	50-81	.617	21-109	130-1.9	144-1	188	102	5	81	294-4.3
ACC	32-24	719-22.5	53-161	.329	4-16	.250	17-30	.567	11-49	60-1.9	73-1	83	38	1	37	127-4.0

UTTE CENT

Freshman • Guard • 6-6 • 197 • Merrill, Wis. • Merrill

FG-FGA 3FG-3FGA FT-FTA Off-Def Total A TO Blk Stl PF Min Pts



2011-12 SEASON:

• Plans to redshirt the 2011-12 season

2011-12 GAME-BY-GAME:

GP-GS

DNP

DNP

DNP

DNP

DNP DNP

DNP

Opponent

SC State Winthrop

vs. TCU

vs. Drexel

vs. Drake

Green Bay

Michigan

POINTS Season: Career: ------ACC: ---REBOUNDS Season: --Career: --ACC: ---FG MADE Season: Career: ------ACC: ---FG ATTEMPTS Season: --Career: --ACC: ---**3 PT FG MADE**Season:--Career:--ACC:--**<u>3 PT FG ATTEMPTS</u>** Season: --Career: --ACC: ---FT MADE Season: --Career: --ACC: ---FT ATTEMPTS Season: --Career: --ACC: ASSISTS Season: Career: ---ACC: ---TURNOVERS Season: --Career: --ACC: ---BLOCKS Season: --Career: --ACC: ----

SINGLE GAME BESTS

Season: --Career: --ACC: ---

MINUTES Season: -Career: -ACC: ----------

CAREE	R STAT	ISTICS														
Year	G-GS	Min-Avg.	FG-FGA	Pct.	3FG-3FGA	Pct.	FT-FTA	Pct.	Off-Def.	Reb-Avg.	PF-DQ	Ast	то	Blk	Stl	Pts-Avg
2011-12	0-0	0-0.0										-	-	-	-	
ACC												-	-	-	-	
CAREER	0-0	0-0.0										-	-	-	-	
ACC												-	-	-	-	

Senior • Center • 7-0 • 239 • Saint-Louis, Senegal • South Kent Prep

2011-12 SEASON:

- Enters the game ranked seventh in Virginia history with 100 career blocks
- Had eight points and four rebounds vs. Green Bay
- Had four points, five rebounds and four blocks vs. Drexel
- Had 10 points (3-4 FG, 4-4 FT) and three rebounds vs, Winthrop
- Had seven points and five rebounds vs. South Carolina State



SINGLE GAME BESTS

POINTS

Season:	10 vs. Winthrop (11/15/11)
Career:	15 at Wake (1/29/11), at Md. (3/5/11)
ACC:	15 at Wake (1/29/11), at Md. (3/5/11)

REBOUNDS ŝ

Season:	5 vs. SC State (11/13/11), Drexel (11/19/11)
Career:	15 vs. Maryland (1/27/11)
ACC:	15 vs. Maryland (1/27/11)

FG MADE	
Season:	3 on four occasions
Career:	7 at Maryland (3/5/11)
ACC:	7 at Maryland (3/5/11)

FG ATTEMPTS

Season:	6 vs. SC State (11/13/11)
Career:	10 at Wake Forest (1/29/11)
ACC:	10 at Wake Forest (1/29/11)

3 PT FG MADE Season: --

Career: ---ACC:

3 PT FG ATTEMPTS

Season:	
Career:	
ACC:	

٩C	L:		

 FT MADE

 Season:
 4 vs. Winthrop (11/15/11)

 Career:
 7 at Minnesota (11/29/10)
 7 at Minnesota (11/29/10) ACC:

3 on three occasions

FT ATTEMPTS

4 vs. Winthrop (11/15/11), TCU (11/18/11) 8 at Minn (11/29/10), at Wake (1/29/11) Season: Career: ACC: 8 at Wake Forest (1/29/11)

ASSISTS Season: Career: 1 vs. Drexel (11/19/11), Michigan (11/29/11) 2 vs. Auburn (12/20/08) 1 on four occasions ACC:

TURNOV	'ERS
Season:	2 vs. TCU (11/18/11)
Career:	6 vs. Maryland (1/27/11)
ACC:	6 vs. Maryland (1/27/11)

BLOCKS

4 vs. Drexel (11/19/11) Season: 5 vs. Hampton (12/23/09), at BC (1/19/11) 5 at Boston College (1/19/11) Career: ACC:

STEALS

Season:	3 vs. Drake (11/21/11)
Career:	3 vs. Drake (11/21/11)
ACC:	2 at FSU (2/12/11), at GT (2/23/11)

MINUTES

Season:	33 vs. Drexel (11/19/11)
Career:	34 at Maryland (3/5/11)
ACC:	34 at Maryland (3/5/11)

CAREE	R STAT	ISTICS														
Year	G-GS	Min-Avg.	FG-FGA	Pct.	3FG-3FGA	Pct.	FT-FTA	Pct.	Off-Def.	Reb-Avg.	PF-DQ	Ast	то	Blk	Stl	Pts-Avg
2008-09	22-16	381-17.3	25-65	.385	0-0	.000	6-21	.286	36-65	101-4.6	61-2	6	18	35	0	56-2.5
ACC	14-12	245-17.5	15-42	.357	0-0	.000	1-8	.125	24-36	60-4.3	35-1	0	12	20	0	31-2.2
2009-10	25-5	316-12.6	14-42	.333	0-0	.000	11-18	.611	27-63	90-3.6	50-1	4	13	19	4	39-1.6
ACC	14-2	176-12.6	4-15	.267	0-0	.000	4-5	.800	13-33	46-3.3	32-0	2	9	5	2	12-0.9
2010-11	31-27	697-22.5	59-112	.527	0-0	.000	39-70	.557	62-109	171-5.5	91-1	3	35	39	10	157-5.1
ACC	16-16	437-27.3	45-75	.600	0-0	.000	22-46	.478	38-71	109-6.8	51-1	2	25	27	7	112-7.0
2011-12	7-7	148-21.1	15-27	.556	0-0	.000	11-13	.846	8-18	26-3.7	22-0	2	6	7	4	41-5.9
ACC												-	-	-	-	
CAREER	85-55	1542-18.1	113-246	.459	0-0	.000	67-122	.549	133-255	388-4.6	224-4	15	72	100	18	293-3.4
ACC	44-30	858-19.5	64-132	.485	0-0	.000	27-59	.458	75-140	215-4.9	118-2	4	46	52	9	155-3.5

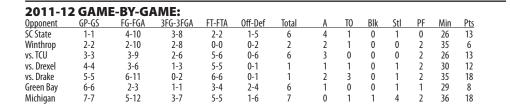
2011-1	2 GAM	E-BY-G/	AME:										
Opponent	GP-GS	FG-FGA	3FG-3FGA	FT-FTA	Off-Def	Total	Α	TO	Blk	Stl	PF	Min	Pts
SC State	1-1	3-6	0-0	1-1	1-4	5	0	1	0	1	2	19	7
Winthrop	2-2	3-4	0-0	4-4	0-3	3	0	1	1	0	2	26	10
vs. TCU	3-3	1-2	0-0	3-4	2-2	4	0	2	0	0	4	19	5
vs. Drexel	4-4	2-5	0-0	0-0	2-3	5	1	1	4	0	4	33	4
vs. Drake	5-5	3-5	0-0	1-2	1-0	1	0	1	0	3	3	18	7
Green Bay	6-6	3-4	0-0	2-2	0-4	4	0	0	1	0	4	14	8
Michigan	7-7	0-1	0-0	0-0	2-2	4	1	0	1	0	3	19	0



Sophomore • Guard • 6-6 • 211 • Chelan, Wash. • Chelan



- Has scored in double figures in five games this season
- Had 18 points, seven rebounds and tied a career high with four steals vs. #14 Michigan
- Had 18 points vs. Drake
- · Had 12 points vs. Drexel
- Had 13 points, six rebounds and three assists vs. TCU
- Had 13 points, six rebounds and tied a career high with four assists vs. South Carolina State





POINTS Season:

18 vs. Drake (11/21/11), Michigan (11/29/11) Career: 24 at Minnesota (11/29/10) ACC: 19 vs. NC State (3/1/11)

REBOUNDS

Season:	7 vs. Michigan (11/29/11)
Career:	10 vs. Boston College (2/26/11)
ACC:	10 vs. Boston College (2/26/11)

FG MADE

(

FUMAD	
Season:	6 vs. Drake (11/21/11)
Career:	8 vs. Wash (11/22/10), at Minn (11/29/10)
ACC:	6 at Miami (2/5/11), at FSU (2/12/11)

FG ATTEMPTS

Season:	12 vs. Michigan (11/29/11)
Career:	14 vs. Radford (12/7/10), at FSU (2/12/11)
ACC:	14 at Florida State (2/12/11)

3 PT FG MADE

Season:	3 vs. SCSU (11/13/11), Michigan (11/29/11)
Career:	5 vs. Howard (1/4/11)
ACC:	4 on four occasions

<u>3 PT FG ATTEMPTS</u> Season: 8 vs. SC Sta Career: 10 vs. Radi 8 vs. SC State (11/13/11), Winthrop (11/15/11) 10 vs. Radford (12/7/10) 9 at FSU (2/12/11), at GT (2/23/11) ACC:

FT MADE Season:

Season:	6 vs. Drake (11/21/11)
Career:	7 vs. NC State (3/1/11)
ACC:	7 vs. NC State (3/1/11)

 FT ATTEMPTS

 Season:
 6 vs. TCU (11/18/11), Drake (11/21/11)

 Career:
 7 vs. NC State (3/1/11)
 ACC: 7 vs. NC State (3/1/11)

ASSISTS Season: Career: 4 vs. SC State (11/13/11) 4 vs. Iowa St (12/30/10), SC State (11/13/11) 3 vs. NC State (3/1/11) ACC:

TURNOVERS					
Season:	3 vs. Drake (11/21/11)				
Career:	3 on eight occasions				
ACC:	3 on three occasions				

BLOCKS

Season: 1 vs. Michigan (11/29/11) Career: 2 vs. LSU (1/2/11) ACC: 1 on seven occasions

STEALS

Season:	4 vs. Michigan (11/29/11)
Career:	4 vs. Miami (3/10/11), Michigan (11/29/11)
ACC:	3 at Miami (2/5/11), vs. VT (2/19/11)

MINUTES

Season:	36 vs. Michigan (11/29/11)
Career:	41 at Miami (2/5/11)
ACC:	41 at Miami (2/5/11)

CAREE	R STAT	ISTICS														
Year	G-GS	Min-Avg.	FG-FGA	Pct.	3FG-3FGA	Pct.	FT-FTA	Pct.	Off-Def.	Reb-Avg.	PF-DQ	Ast	то	Blk	Stl	Pts-Avg
2010-11	31-25	910-29.4	107-256	.418	65-156	.417	44-58	.759	35-100	135-4.4	69-2	39	49	11	27	323-10.4
ACC	16-13	512-32.0	55-140	.393	39-93	.419	30-39	.769	18-63	81-5.1	35-2	22	25	6	13	179-11.2
2011-12	7-7	217-31.0	25-61	.410	12-35	.343	26-28	.929	4-25	29-4.1	11-0	13	7	1	8	88-12.6
ACC												-	-	-	-	
CAREER	38-32	1127-29.7	132-317	.416	77-191	.403	70-86	.814	39-125	164-4.3	80-2	52	56	12	35	411-10.8
ACC	16-13	512-32.0	55-140	.393	39-93	.419	30-39	.769	18-63	81-5.1	35-2	22	25	6	13	179-11.2

Senior • Guard • 6-1 • 184 • Philadelphia, Pa. • The William Penn Charter School

2011-12 SEASON:

- Missed the first two games this season due to injury
- One of two fifth-year seniors on the team (Mike Scott)
- Enters the game 10th in school history with 147 career 3-pointers
- Had 11 points and six assists vs. #14 Michigan
- Had eight points and five rebounds vs. Drexel



SINGLE GAME BESTS

POINTS Season:

Season:	1 I vs. Michigan (11/29/11)
Career:	25 at Maryland (3/5/11)
ACC:	25 at Maryland (3/5/11)

REBOUNDS

Season:	5 vs. Drexel (11/19/11)
Career:	8 on three occasions
ACC:	8 at NCSU (1/9/10), at Clemson (2/20/10)

FG MADE

(

(1

Season:	3 vs. Michigan (11/29/11)
Career:	8 vs. Liberty (11/25/08), vs. BC (3/11/10)
ACC:	7 at FSU (2/12/11), at Md. (3/5/11)

FG ATTEMPTS

Season:	10 vs. Michigan (11/29/11)
Career:	16 at Florida State (2/12/11)
ACC:	16 at Florida State (2/12/11)

3 PT FG I	MADE
Season: Career: ACC:	3 vs. Michigan (11/29/11) 6 vs. Liberty (11/25/08), at Md. (3/5/11) 6 at Maryland (3/5/11)

3 PT FG ATTEMPTS

Season:	10 vs. Michigan (11/29/11)
Career:	11 at Florida State (2/12/11)
ACC:	11 at Florida State (2/12/11)

FT MADE

Season:	3 vs. Drexel (11/19/11)
Career:	5 at Maryland (3/5/11)
ACC:	5 at Maryland (3/5/11)

FT ATTEMPTS

Season:	4 vs. Drexel (11/19/11)
Career:	8 vs. Florida State (1/24/09)
ACC:	8 vs. Florida State (1/24/09)

ASSISTS

Season:	6 vs. Michigan (11/29/11)
Career:	8 at Virginia Tech (1/10/09)
ACC:	8 at Virginia Tech (1/10/09)

TURNOV	ERS
Season:	2 vs. Drexel (11/19/11)
Career:	6 vs. Clemson (2/15/09)
ACC:	6 vs. Clemson (2/15/09)

BLOCKS Season:

Career: ACC: 3 at Miami (2/5/11) 3 at Miami (2/5/11)

STEALS	
Season:	3 vs. Drake (11/21/11)
Career:	5 vs. Florida State (1/24/09)
ACC:	5 vs. Florida State (1/24/09)

MINUTES

INTER STATES	•
Season:	34 vs. Michigan (11/29/11)
Career:	40 vs. Virginia Tech (1/28/10)
ACC:	40 vs. Virginia Tech (1/28/10)

CAREE	R STAT	ISTICS														
Year	G-GS	Min-Avg.	FG-FGA	Pct.	3FG-3FGA	Pct.	FT-FTA	Pct.	Off-Def.	Reb-Avg.	PF-DQ	Ast	то	Blk	Stl	Pts-Avg
2007-08	8-0	62-7.8	3-12	.250	1-7	.143	0-2	.000	3-6	9-1.1	8-0	15	9	1	3	7-0.9
ACC																
2008-09	28-15	669-23.9	82-213	.385	33-105	.314	20-35	.571	9-57	66-2.4	68-2	84	70	2	36	217-7.8
ACC	16-7	362-22.6	32-101	.317	12-56	.214	6-16	.375	6-27	33-2.1	33-0	44	37	0	18	82-5.1
2009-10	31-29	899-29.0	94-252	.373	61-162	.377	27-34	.794	12-107	119-3.8	63-0	80	57	8	38	276-8.9
ACC	16-14	461-28.8	38-128	.297	24-83	.289	15-18	.833	6-61	67-4.2	30-0	41	23	3	14	115-7.2
2010-11	24-11	614-25.6	63-177	.356	46-119	.387	16-28	.571	10-64	74-3.1	44-1	54	29	4	32	188-7.8
ACC	16-9	444-27.8	45-123	.366	34-78	.436	13-19	.684	8-44	52-3.3	33-1	42	18	3	22	137-8.6
2011-12	5-2	117-23.4	9-26	.346	6-19	.316	7-10	.700	0-10	10-2.0	7-0	9	6	0	8	31-6.2
ACC												-	-	-	-	
CAREER	96-57	2361-24.6	251-680	.369	147-412	.357	70-109	.642	34-244	278-2.9	190-3	242	171	15	117	719-7.5
ACC	48-30	1267-26.4	115-352	.327	70-217	.323	34-53	.642	20-132	152-3.2	96-1	127	78	6	54	334-7.0

2011-1	2 GAM	E-BY-G/	AME:										
Opponent	GP-GS	FG-FGA	3FG-3FGA	FT-FTA	Off-Def	Total	Α	TO	Blk	Stl	PF	Min	Pts
SC State	DNP												
Winthrop	DNP												
vs. TCU	1-0	2-2	2-2	0-1	0-0	0	1	1	0	0	0	21	6
vs. Drexel	2-0	2-7	1-4	3-4	0-5	5	0	2	0	2	0	22	8
vs. Drake	3-0	1-3	0-1	2-3	0-3	3	1	1	0	3	4	19	4
Green Bay	4-1	1-4	0-2	0-0	0-1	1	1	1	0	2	2	21	2
Michigan	5-2	3-10	3-10	2-2	0-1	1	6	1	0	1	1	34	11

Freshman • Guard • 6-5 • 215 • Norcross, Ga. • Greater Atlanta Christian School



2011-12 SEASON:

- Had 16 points (5-7 FG, 3-4 3FG) and five rebounds vs. #14 Michigan
- Had two points, four rebounds, three assists and two blocks vs. Green Bay
- Had eight points and five rebounds vs. Drake
- Had eight points, three assists and three rebounds vs. Winthrop
- Had nine points, four assists and two rebounds vs. South Carolina State in collegiate debut



POINTS

Season: 16 vs. Michigan (11/29/11) Career: 16 vs. Michigan (11/29/11) ACC:

REBOUNDS Season: 5 vs. Drake (11/21/11), Michigan (11/29/11) Career: 5 vs. Drake (11/21/11), Michigan (11/29/11) ACC:

FG MADE Season:

5 vs. Michigan (11/29/11) 5 vs. Michigan (11/29/11) Career: ACC:

FG ATTEMPTS

7 vs. Drake (11/21/11), Michigan (11/29/11) 7 vs. Drake (11/21/11), Michigan (11/29/11) Season: Career: ACC:

3 PT FG MADESeason:3 vs. Michigan (11/29/11)Career:3 vs. Michigan (11/29/11) ACC:

 Season:
 5 vs. Winthrop (11/15/11)

 Career:
 5 vs. Winthrop (11/15/11)
 ACC:

FT MADE Season: 4 vs. SC State (11/13/11) Career: 4 vs. SC State (11/13/11) ACC:

FT ATTEMPTS

 Season:
 6 vs. Michigan (11/29/11)

 Career:
 6 vs. Michigan (11/29/11)
 ACC:

 ASSISTS

 Season:
 4 vs. SC State (11/13/11)

 Career:
 4 vs. SC State (11/13/11)
 ACC:

TURNOVERS

Season: 4 vs. TCU (11/18/11) Career: 4 vs. TCU (11/18/11) ACC:

BLOCKS

Season: 2 vs. Green Bay (11/25/11) Career: 2 vs. Green Bay (11/25/11) ACC:

STEALS

1 on four occasions Career: 1 on four occasions ACC:

MINUTES

Season: Career: 30 vs. Winthrop (11/15/11) 30 vs. Winthrop (11/15/11) ACC:

CAREE	R STAT	ISTICS														
Year	G-GS	Min-Avg.	FG-FGA	Pct.	3FG-3FGA	Pct.	FT-FTA	Pct.	Off-Def.	Reb-Avg.	PF-DQ	Ast	то	Blk	Stl	Pts-Avg
2011-12	7-0	158-22.6	14-33	.424	7-16	.438	16-20	.800	5-18	23-3.3	9-0	13	14	2	4	51-7.3
ACC												-	-	-	-	
CAREER	7-0	158-22.6	14-33	.424	7-16	.438	16-20	.800	5-18	23-3.3	9-0	13	14	2	4	51-7.3
ACC												-	-	-	-	

2011-1	2 GAM	E-BY-G/	AME:										
Opponent	GP-GS	FG-FGA	3FG-3FGA	FT-FTA	Off-Def	Total	Α	TO	Blk	Stl	PF	Min	Pts
SC State	1-0	2-3	1-2	4-4	0-2	2	4	2	0	1	0	22	9
Winthrop	2-0	2-6	2-5	2-2	2-1	3	3	2	0	1	3	30	8
vs. TCU	3-0	1-4	1-3	3-4	0-1	1	0	4	0	0	2	16	6
vs. Drexel	4-0	1-3	0-1	0-0	1-2	3	0	1	0	1	0	18	2
vs. Drake	5-0	3-7	0-0	2-2	0-5	5	2	1	0	1	2	29	8
Green Bay	6-0	0-3	0-1	2-2	0-4	4	3	2	2	0	1	19	2
Michigan	7-0	5-7	3-4	3-6	2-3	5	1	2	0	0	1	24	16

Senior • Forward • 6-8 • 237 • Chesapeake, Va. • Hargrave Military Academy

2011-12 SEASON:

- Preseason All-ACC
- ACC's leading active scorer (1,070 pts) and rebounder (750 rebs)
- Ranks 10th in Virginia history in career rebounding and 40th in career scoring
- His 27 career double-doubles leads active ACC players and ranks 4th in UVa history
- Named to Paradise Jam All-Tournament Team
- Has led Virginia in rebounding each game this season
- Had 18 points, 11 rebounds and three assists vs. #14 Michigan
- Had 15 points and 10 rebounds vs. Green Bay
- Had 14 points and nine rebounds vs. Drake
- Had 21 points and 10 rebounds vs. Drexel for first double-double of the season
- Scored his 1,000th career point vs, TCU (43rd Cavalier with 1,000 career points)
- Had 18 points and eight rebounds vs. Winthrop in his 100th career game
- Had eight points and 15 rebounds vs. South Carolina State

2011-12 GAME-BY-GAME: GP-GS FG-FGA 3FG-3FGA FT-FTA Off-Def Total T0 Blk Stl PF Min Pts Opponent Α 7-8 24 SC State 1-1 3-9 0-0 2-4 15 2 1 0 1 2 8 Winthrop 0 30 2-2 6-9 0-0 6-6 1-7 8 2 0 1 18 1 vs. TCU 3-5 35 34 35 27 3-3 5-10 0-0 3-6 3 2 0 3 13 8 2 4-4 vs. Drexel 6-14 8-10 1-9 0 1-2 10 2 2 0 0 1 21 2-7 3-7 5-5 0 4-6 9 0 vs. Drake 0-1 6-6 4 2 3 14 0 Green Bay 6-9 3-5 10 0 15 6-6 7-7 0-0 1 1 30 6-11 6-7 3-8 2 0 18 Michigan 0-1 11 3 1 1

SINGLE GAME BESTS

POINTS

Season:	21 vs. Drexel (11/19/11)
Career:	27 vs. Oklahoma (11/23/10)
ACC:	21 vs. VT (1/28/10), at VT (12/5/10)

REBOUNDS

Season:	15 vs. SC State (11/13/11)
Career:	18 vs. VMI (11/16/08)
ACC:	13 at VT (2/13/10), at VT (12/5/10)

FG MADE

A

(

Season:	6 on four occasions
Career:	11 vs. VMI (11/16/08)
ACC:	9 at Virginia Tech (12/5/10)

FG ATTEMPTS

Season:	14 vs. Drexel (11/19/11)
Career:	16 vs. VT (1/28/10), at VT (2/13/10)
ACC:	16 vs. VT (1/28/10), at VT (2/13/10)

3 PT FG MADE

Season:	1 vs. Drexel (11/19/11)
Career:	2 vs. Georgia Tech (3/13/08)
ACC:	2 vs. Georgia Tech (3/13/08)
	-

<u>3 PT FG ATTEMPTS</u>

Season:	2 vs. Drexel (11/19/11)
Career:	2 on four occasions
ACC:	2 on three occasions

FT MADE

ŀ

(

Season:	8 vs. Drexel (11/19/11)
Career:	13 vs. Oklahoma (11/23/10)
ACC:	10 at Maryland (1/20/09)

FT ATTEMPTS

Season:	10 vs. Drexel (11/19/11)
Career:	15 vs. Oklahoma (11/23/10)
ACC:	10 at Maryland (1/20/09)

ASSISTS

Season:	3 vs. Michigan (11/29/11)
Career:	4 at Syracuse (11/28/08)
ACC:	3 on three occasions

TURNOV	ERS
Season:	4 vs. Drake (11/21/11)
Career:	6 vs. Radford (12/7/10)
ACC:	4 vs. Maryland (3/7/09)

BLOCKS Seas

Season:	1 on three occasions
Career:	3 vs. Duke (3/5/08), vs. Richmond (3/18/08)
ACC:	3 vs. Duke (3/5/08)

ACC

STEALS	
Season:	3 vs. TCU (11/18/11)
Career:	3 on five occasions
ACC:	3 vs. FSU (1/24/09), vs. Clemson (2/15/09)

MINUTES

Season:	35 vs. TCU (11/18/11), Drake (11/21/11)
Career:	40 vs. Clemson (2/15/09), vs. VT (1/28/10)
ACC:	40 vs. Clemson (2/15/09), vs. VT (1/28/10)

CAREE	R STAT	ISTICS														
Year	G-GS	Min-Avg.	FG-FGA	Pct.	3FG-3FGA	Pct.	FT-FTA	Pct.	Off-Def.	Reb-Avg.	PF-DQ	Ast	то	Blk	Stl	Pts-Avg
2007-08	32-21	579-18.1	63-143	.441	4-10	.400	52-74	.703	67-101	168-5.3	69-1	15	25	12	20	182-5.7
ACC	16-14	310-19.4	30-77	.390	1-4	.250	20-33	.606	30-50	80-5.0	39-1	6	15	5	8	81-5.1
2008-09	28-19	774-27.6	111-204	.544	2-6	.333	63-85	.741	95-113	208-7.4	68-2	21	49	9	24	287-10.3
ACC	16-7	431-26.9	59-110	.536	2-2	1.000	39-52	.750	45-50	95-5.9	41-1	11	30	5	14	159-9.9
2009-10	28-25	768-27.4	143-283	.505	3-7	.429	46-64	.719	64-137	201-7.2	54-1	35	46	8	17	335-12.0
ACC	16-15	417-26.1	73-161	.453	3-6	.500	25-30	.833	33-62	95-5.9	26-0	18	27	4	11	174-10.9
2010-11	10-9	337-33.7	53-110	.482	1-1	1.000	52-59	.881	38-64	102-10.2	16-0	16	24	7	3	159-15.9
ACC	1-1	38-38.0	9-14	.643	1-1	1.000	2-3	.667	4-9	13-13.0	0-0	2	1	1	0	21-21.0
2011-12	7-7	215-30.7	36-68	.529	1-4	.250	34-44	.773	20-51	71-10.1	9-0	11	14	3	6	107-15.3
ACC												-	-	-	-	
CAREER	105-81	2673-25.5	406-808	.502	11-28	.393	247-326	.758	284-466	750-7.1	216-4	98	158	39	70	1070-10.2
ACC	49-37	1196-24.4	171-362	.472	7-13	.538	86-118	.729	112-171	283-5.8	106-2	37	73	15	33	435-8.9



Sophomore • Guard • 6-4 • 202 • Montgomery, Ala. • Brewbaker Tech Magnet

2011-12 SEASON:

- Had 14 points vs. Green Bay
- Had nine points vs. TCU
- Had eight points and a career-high four assists vs. Winthrop
- Had 13 points, four rebounds, tied a career high with three 3-pointers and had a career-high

two steals vs. South Carolina State



2011-1	2 GAM	E-BY-G/	AME:										
Opponent	GP-GS	FG-FGA	3FG-3FGA	FT-FTA	Off-Def	Total	А	T0	Blk	Stl	PF	Min	Pts
SC State	1-1	5-11	3-6	0-0	0-4	4	3	3	0	2	0	31	13
Winthrop	2-2	3-9	0-3	2-2	0-2	2	4	0	0	0	1	30	8
vs. TCU	3-3	2-8	0-2	5-6	0-2	2	1	3	1	0	2	32	9
vs. Drexel	4-4	0-4	0-2	2-2	0-0	0	1	0	0	0	3	33	2
vs. Drake	5-5	0-0	0-0	0-0	0-0	0	0	3	1	1	0	13	0
Green Bay	6-5	5-8	1-2	3-4	0-0	0	1	1	1	1	1	19	14
Michigan	7-5	0-4	0-3	0-0	0-0	0	0	1	0	0	2	10	0



POINTS

Season:	14 vs. Green Bay (11/25/11)
Career:	20 vs. Oregon (12/17/10)
ACC:	17 vs. Georgia Tech (1/22/11)

REBOUNDS Season: 4

Season:	4 vs. SC State (11/13/11)
Career: ACC:	8 vs. Washington (11/22/10) 5 vs. North Carolina (1/8/11)

FG MADI	E
Season:	5 vs. SCSU (11/13/11), Green Bay (11/25/11)
Career:	8 vs. Oregon (12/17/10)
ACC:	6 vs. North Carolina (1/8/11)

FG ATTEMPTS

Season:	11 vs. SC State (11/13/11)
Career: ACC:	14 vs. North Carolina (1/8/11) 14 vs. North Carolina (1/8/11)

3 PT FG MADE

Season:	3 vs. SC State (11/13/11)
Career:	3 on four occasions
ACC:	3 at BC (1/19/11), vs. GT (1/22/11)

3 PT FG ATTEMPTS Season: 6 vs. SC St

Season:	6 vs. SC State (11/13/11)
Career:	6 vs. SC State (11/13/11)
ACC:	4 at BC (1/19/11), vs. GT (1/22/11)

FT MADE	
Season:	5 vs. TCU (11/18/11)
Career:	8 vs. Washington (11/22/10)
ACC:	4 vs. Georgia Tech (1/22/11)

FT ATTEMPTS

Season:	6 vs.TCU (11/18/11)
Career:	13 vs. Washington (11/22/10)
ACC:	6 vs. Georgia Tech (1/22/11)

ASSISTS

Season:	4 vs. Winthrop (11/15/11)
Career:	4 vs. Winthrop (11/15/11)
ACC:	3 vs. Georgia Tech (1/22/11)

TURNOVERS			
Season:	3 on three occasions		
Career:	3 on four occasions		
ACC:	2 on three occasions		

BLOCKS

DLOCKS	
Season:	1 on three occasions
Career:	1 on six occasions
ACC:	1 vs. UNC (1/8/11), at Miami (2/5/11)

STEALS	
Season:	2 vs. SC State (11/13/11)
Career:	2 vs. SC State (11/13/11)
ACC:	1 on six occasions

MINUTES

WIINOTES	
Season:	33 vs. Drexel (11/19/11)
Career:	35 vs. Oregon (12/17/10)
ACC:	34 vs. North Carolina (1/8/11)

Pct.	3FG-3FGA	Pct.	FT-FTA	Pct.	Off-Def.	Reb-Avg.	PF-DQ	Ast	то	Blk	Stl	Pts-Avg
.423	24-57	.421	43-67	.642	20-44	64-2.1	48-0	26	27	3	8	249-8.0
.354	11-25	.440	11-19	.579	4-21	25-1.6	18-0	14	12	2	6	92-5.8
.341	4-18	.222	12-14	.857	0-8	8-1.1	9-0	10	11	3	4	46-6.6
								-	-	-	-	
.409	28-75	.373	55-81	.679	20-52	72-1.9	57-0	36	38	6	12	295-7.8
.354	11-25	.440	11-19	.579	4-21	25-1.6	18-0	14	12	2	6	92-5.8
	.423 .354 .341 9 .409	.423 24-57 .354 11-25 .341 4-18 9 .409 28-75	.423 24-57 .421 .354 11-25 .440 .341 4-18 .222 	.423 24-57 .421 43-67 .354 11-25 .440 11-19 .341 4-18 .222 12-14 	.354 11-25 .440 11-19 .579 .341 4-18 .222 12-14 .857 9 .409 28-75 .373 55-81 .679	.423 24-57 .421 43-67 .642 20-44 .354 11-25 .440 11-19 .579 4-21 .341 4-18 .222 12-14 .857 0-8 9 .409 28-75 .373 55-81 .679 20-52	.423 24-57 .421 43-67 .642 20-44 64-2.1 .354 11-25 .440 11-19 .579 4-21 25-1.6 .341 4-18 .222 12-14 .857 0-8 8-1.1 9 .409 28-75 .373 55-81 .679 20-52 72-1.9	.423 24-57 .421 43-67 .642 20-44 64-2.1 48-0 .354 11-25 .440 11-19 .579 4-21 25-1.6 18-0 .341 4-18 .222 12-14 .857 0-8 8-1.1 9-0 9 .409 28-75 .373 55-81 .679 20-52 72-1.9 57-0	.423 24-57 .421 43-67 .642 20-44 64-2.1 48-0 26 .354 11-25 .440 11-19 .579 4-21 25-1.6 18-0 14 .341 4-18 .222 12-14 .857 0-8 8-1.1 9-0 10 9 .409 28-75 .373 55-81 .679 20-52 72-1.9 57-0 36	.423 24-57 .421 43-67 .642 20-44 64-2.1 48-0 26 27 .354 11-25 .440 11-19 .579 4-21 25-1.6 18-0 14 12 .341 4-18 .222 12-14 .857 0-8 8-1.1 9-0 10 11	.423 24-57 .421 43-67 .642 20-44 64-2.1 48-0 26 27 3 .354 11-25 .440 11-19 .579 4-21 25-1.6 18-0 14 12 2 .341 4-18 .222 12-14 .857 0-8 8-1.1 9-0 10 11 3 <td< td=""><td>.423 24-57 .421 43-67 .642 20-44 64-2.1 48-0 26 27 3 8 .354 11-25 .440 11-19 .579 4-21 25-1.6 18-0 14 12 2 6 .341 4-18 .222 12-14 .857 0-8 8-1.1 9-0 10 11 3 4 <!--</td--></td></td<>	.423 24-57 .421 43-67 .642 20-44 64-2.1 48-0 26 27 3 8 .354 11-25 .440 11-19 .579 4-21 25-1.6 18-0 14 12 2 6 .341 4-18 .222 12-14 .857 0-8 8-1.1 9-0 10 11 3 4 </td

Sophomore • Forward • 6-8 • 234 • Charlotte, N.C. • Charlotte Christian School

2011-12 SEASON:

- Had eight points and five rebounds vs. Green Bay
- Had six points and three rebounds vs. Drake
- Had two points, seven rebounds and tied a career high with three assists vs. Winthrop
- Had eight points and two rebounds vs. South Carolina State



SINGLE GAME BESTS

POINTS Season: Career: 8 vs. SCSU (11/13/11), Green Bay (11/25/11) 9 vs. LSU (1/2/11) 6 at BC (1/19/11), vs. BC (2/26/11) ACC:

REBOUN	IDS
Season:	7 vs. Winthrop (11/15/11)
Career:	8 vs. Miami (3/10/11)
ACC:	7 vs. Virginia Tech (2/19/11)

FG MAD	E
Season:	3 on three occasions
Career:	4 vs. LSU (1/2/11)
ACC:	2 on three occasions

FG ATTEMPTS

Season:	5 vs. Green Bay (11/25/11)
Career:	6 vs. LSU (1/2/11), at Duke (1/15/11)
ACC:	6 at Duke (1/15/11)

3 PT FG MADE

(

Season:	
Career:	1 vs. North Carolina (1/8/11)
ACC:	1 vs. North Carolina (1/8/11)

3 PT FG /	ATTEMPTS
Season: Career: ACC:	 1 on eight occasions 1 on five occasions

FT MADE	
Season:	2 vs. SCSU (11/13/11), Green Bay (11/25/11)
Career:	3 vs. Georgia Tech (1/22/11)
ACC:	3 vs. Georgia Tech (1/22/11)

FT ATTEMPTS

Season:	4 vs. SC State (11/13/11)
Career:	4 vs. GT (1/22/11), SC State (11/13/11)
ACC:	4 vs. Georgia Tech (1/22/11)

ASSISTS

Season:	3 vs. Winthrop (11/15/11)
Career:	3 on four occasions
ACC:	3 at Miami (2/5/11), at GT (2/23/11)

TURNOVERS

2 vs. SCSU (11/13/11), Green Bay (11/25/11)
2 on five occasions
2 at VT (12/5/10), vs. Clem (2/2/11)

BLOCKS Season:

1 vs. Winthrop (11/15/11), Green Bay (11/25/11) 2 vs. NC State (3/1/11) 2 vs. NC State (3/1/11) Career: ACC:

STEALS

Season:	2 vs. TCU (11/18/11)
Career:	3 on three occasions
ACC:	3 at FSU (2/12/11), vs. Duke (2/16/11)

MINUTES

Season:	26 vs. TCU (11/18/11)
Career:	28 vs. Virginia Tech (2/19/11)
ACC:	28 vs. Virginia Tech (2/19/11)

CAREE	CAREER STATISTICS															
Year	G-GS	Min-Avg.	FG-FGA	Pct.	3FG-3FGA	Pct.	FT-FTA	Pct.	Off-Def.	Reb-Avg.	PF-DQ	Ast	то	Blk	Stl	Pts-Avg
2010-11	29-1	438-15.1	27-80	.338	1-8	.125	15-29	.517	22-64	86-3.0	51-1	24	17	6	18	70-2.4
ACC	16-0	254-15.9	15-43	.349	1-5	.200	12-18	.667	11-25	36-2.3	30-1	12	9	4	11	43-2.7
2011-12	7-0	126-18.0	10-16	.625	0-0	.000	4-8	.500	4-17	21-3.0	17-0	7	7	2	3	24-3.4
ACC												-	-	-	-	
CAREER	36-1	564-15.7	37-96	.385	1-8	.125	19-37	.514	26-81	107-3.0	68-1	31	24	8	21	94-2.6
ACC	16-0	254-15.9	15-43	.349	1-5	.200	12-18	.667	11-25	36-2.3	30-1	12	9	4	11	43-2.7

2011-12	2 GAM	E-BY-G/	AME:										
Opponent	GP-GS	FG-FGA	3FG-3FGA	FT-FTA	Off-Def	Total	А	TO	Blk	Stl	PF	Min	Pts
SC State	1-0	3-4	0-0	2-4	1-1	2	0	2	0	1	4	22	8
Winthrop	2-0	1-1	0-0	0-0	2-5	7	3	1	1	0	2	20	2
vs. TCU	3-0	0-1	0-0	0-1	0-2	2	1	1	0	2	4	26	0
vs. Drexel	4-0	0-0	0-0	0-0	0-0	0	2	1	0	0	1	10	0
vs. Drake	5-0	3-4	0-0	0-0	1-2	3	0	0	0	0	4	14	6
Green Bay	6-0	3-5	0-0	2-3	0-5	5	0	2	1	0	1	19	8
Michigan	7-0	0-1	0-0	0-0	0-2	2	1	0	0	0	1	15	0

0 X C

Sophomore • Guard • 6-6 • 209 • Farmville, Va. • Fork Union Military Academy

2011-12 SEASON:

Michigan

DNP

- Had his first career assist vs. South Carolina State
- In his second season as a walk-on member of the team



SINGLE GAME BESTS

POINTS
Season:

Career: ---ACC: ---

 REBOUNDS

 Season:
 1 vs. Green Bay (11/25/11)

 Career:
 1 vs. Green Bay (11/25/11)
 ACC:

FG MADE

Season:	
Career:	
ACC:	

 EG ATTEMPTS

 Season:
 2 vs. Green Bay (11/25/11)

 Career:
 2 vs. Howard (1/4/11), Green Bay (11/25/11)
 ACC:

3 PT FG MADE Season: --

Career: --

ACC: ---

 B PT FG ATTEMPTS

 Season:
 2 vs. Green Bay (11/25/11)

 Career:
 2 vs. Howard (1/4/11), Green Bay (11/25/11)
 ACC:

FT MADE Season: --

Career: ---

ACC:

FT ATTEMPTS

Season: Career: ---

---ACC:

 ASSISTS

 Season:
 1 vs. SC State (11/13/11)

 Career:
 1 vs. SC State (11/13/11)
 ACC: ---

TURNOVERS

Season: 1 vs. SC State (11/13/11) Career: 1 vs. SC State (11/13/11) Career: ACC:

BLOCKS Season:

---Career: ---ACC: ---

Season: ---

Career: ---ACC: ---

MINUTES

Season: Career: 4 vs. SC State (11/13/11) 4 vs. Howard (1/4/11), SC State (11/13/11) 1 at Duke (1/15/11), vs. Md. (1/27/11) ACC:

CAREER STATISTICS																
Year	G-GS	Min-Avg.	FG-FGA	Pct.	3FG-3FGA	Pct.	FT-FTA	Pct.	Off-Def.	Reb-Avg.	PF-DQ	Ast	то	Blk	Stl	Pts-Avg
2010-11	6-0	8-1.3	0-2	.000	0-2	.000	0-0	.000	0-0	0-0.0	0-0	0	0	0	0	0-0.0
ACC	2-0	2-1.0	0-0	.000	0-0	.000	0-0	.000	0-0	0-0.0	0-0	0	0	0	0	0-0.0
2011-12	2-0	6-3.0	0-3	.000	0-3	.000	0-0	.000	0-1	1-0.5	2-0	1	1	0	0	0-0.0
ACC												-	-	-	-	
CAREER	8-0	14-1.8	0-5	.000	0-5	.000	0-0	.000	0-1	1-0.1	2-0	1	1	0	0	0-0.0
ACC	2-0	2-1.0	0-0	.000	0-0	.000	0-0	.000	0-0	0-0.0	0-0	0	0	0	0	0-0.0

2011-12 GAME-BY-GAME: Opponent GP-GS FG-FGA 3FG-3FGA FT-FTA Off-Def Total T0 Blk Stl PF Min Pts А 1-0 0-1 0-1 0-0 0-0 SC State 0 0 0 4 0 1 1 1 Winthrop DNP vs. TCU DNP vs. Drexel DNP vs. Drake DNP 0-2 0-2 0-0 0 0 Green Bay 2-0 0-1 1 0 0 1 2 0

Freshman • Forward • 6-8 • 222 • Clinton, Md. • Landon School

2011-12 SEASON:

• Made collegiate debut vs. Green Bay and had two points and three rebounds

• Was suspended for the first three games of the season (SC State, Winthrop, TCU) for a violation of team rules

SINGLE GAME BESTS

POINTS Season: Career: 2 vs. Green Bay (11/25/11) 2 vs. Green Bay (11/25/11) ACC:

 Season:
 3 vs. Green Bay (11/25/11)

 Career:
 3 vs. Green Bay (11/25/11)
 ACC:

FG MADE Season: Career: L 1 vs. Green Bay (11/25/11) 1 vs. Green Bay (11/25/11) ACC:

 FG ATTEMPTS

 Season:
 1 vs. Green Bay (11/25/11)

 Career:
 1 vs. Green Bay (11/25/11)
 ACC: ---

3 PT FG MADE Season: --

Career: --ACC: ---

<u>3 PT FG ATTEMPTS</u> Season: --Career: --ACC: ---

FT MADE Season: Career: -----ACC: ---

FT ATTEMPTS

Season: Career: ---ACC:

ASSISTS Season: Career: ---ACC: ---

TURNOVERS

Season: 1 vs. Green Bay (11/25/11) Career: 1 vs. Green Bay (11/25/11) ACC:

BLOCKS Season:

---Career: ---

ACC: ---

Season:

1 vs. Green Bay (11/25/11) 1 vs. Green Bay (11/25/11) Career: ACC:

MINUTES

Season: Career: ACC: 13 vs. Green Bay (11/25/11) 13 vs. Green Bay (11/25/11)

CAREE	CAREER STATISTICS															
Year	G-GS	Min-Avg.	FG-FGA	Pct.	3FG-3FGA	Pct.	FT-FTA	Pct.	Off-Def.	Reb-Avg.	PF-DQ	Ast	то	Blk	Stl	Pts-Avg
2011-12	2-0	16-8.0	1-1	1.000	0-0	.000	0-0	.000	2-2	4-2.0	4-0	0	1	0	1	2-1.0
ACC												-	-	-	-	
CAREER	2-0	16-8.0	1-1	1.000	0-0	.000	0-0	.000	2-2	4-2.0	4-0	0	1	0	1	2-1.0
ACC												-	-	-	-	

2011-1	2 GAM	E-BY-G/	AME:										
Opponent	GP-GS	FG-FGA	3FG-3FGA	FT-FTA	Off-Def	Total	Α	T0	Blk	Stl	PF	Min	Pts
SC State	DNP												
Winthrop	DNP												
vs. TCU	DNP												
vs. Drexel	DNP												
vs. Drake	DNP												
Green Bay	1-0	1-1	0-0	0-0	2-1	3	0	1	0	1	4	13	2
Michigan	2-0	0-0	0-0	0-0	0-1	1	0	0	0	0	0	3	0



Redshirt Freshman • Forward • 6-9 • 238 • Wildomar, Calif. • Elsinore

2011-12 SEASON:

- All of his points this season have come from the free throw line
- Had one point and three rebounds vs. Green Bay
- Had two points vs. Drake

• Had six points and three rebounds vs. South Carolina State in collegiate debut



SINGLE GAME BESTS

POINTS Season: Career: 6 vs. SC State (11/13/11) 6 vs. SC State (11/13/11) ACC:

 REBOUNDS

 Season:
 3 vs. SCSU (11/13/11), Green Bay (11/25/11)

 Career:
 3 vs. SCSU (11/13/11), Green Bay (11/25/11)
 ACC:

FG MADE

Season:	-
Career:	-
ACC:	-

 FG ATTEMPTS

 Season:
 1 vs. Winthrop (11/15/11), Green Bay (11/25/11)

 Career:
 1 vs. Winthrop (11/15/11), Green Bay (11/25/11)
 ACC:

3 PT FG MADE Season: --

Career: ---ACC:

3 PT FG ATTEMPTS

Season:	
Career:	
ACC	

ACC:

 FT MADE

 Season:
 6 vs. SC State (11/13/11)

 Career:
 6 vs. SC State (11/13/11)
 ACC:

 FT ATTEMPTS

 Season:
 8 vs. SC State (11/13/11)

 Career:
 8 vs. SC State (11/13/11)
 ACC:

ASSISTS Season: Career: 1 vs. SC State (11/13/11) 1 vs. SC State (11/13/11) ACC: --

TURNOVERS

Season: 1 vs. SCSU (11/13/11), Green Bay (11/25/11) Career: 1 vs. SCSU (11/13/11), Green Bay (11/25/11) ACC:

BLOCKS Season:

Career:	
ACC:	

Steason: --

Career: ---ACC: ---

MINUTES Season: Career: ACC: 13 vs. SC State (11/13/11) 13 vs. SC State (11/13/11)

CAREE	R STAT	ISTICS														
Year	G-GS	Min-Avg.	FG-FGA	Pct.	3FG-3FGA	Pct.	FT-FTA	Pct.	Off-Def.	Reb-Avg.	PF-DQ	Ast	то	Blk	Stl	Pts-Avg
2011-12 ACC		·				Ree	dshirt Sea	ason								-
2011-12	5-0	31-6.2	0-2	.000	0-0	.000	9-14	.643	2-5	7-1.4	7-0	1	2	0	0	9-1.8
ACC												-	-	-	-	
CAREER ACC	5-0 	31-6.2	0-2	.000	0-0	.000	9-14 	.643	2-5	7-1.4 	7-0 	1 -	2	0	0	9-1.8

<u>Ourses</u>			AME: 3FG-3FGA		Off-Def	Tetal	٨	TO	Blk	C+I	PF	M.:	Dee
<u>Opponent</u>	GP-GS	FG-FGA	3FG-3FGA	FT-FTA	UII-Del	Total	A	10	DIK	Stl	11	Min	<u>Pts</u>
SC State	1-0	0-0	0-0	6-8	0-3	3	1	1	0	0	4	13	6
Winthrop	2-0	0-1	0-0	0-0	0-1	1	0	0	0	0	1	5	0
vs. TCU	DNP												
vs. Drexel	3-0	0-0	0-0	0-0	0-0	0	0	0	0	0	1	2	0
vs. Drake	4-0	0-0	0-0	2-2	0-0	0	0	0	0	0	0	4	2
Green Bay	5-0	0-1	0-0	1-4	2-1	3	0	1	0	0	1	7	1
Michigan	DNP												

VIRGINIA 2011-12 MEN'S BASKETBALL GAME NOTES

VIRGINIA S.C. STATE		75 38		lovember ohn Paul J			Charlotte	esville, Va.	VIRGINIA WINTHROP		69 48		November Iohn Paul .	-		۰Cł	narlotte	esville,
SOUTH CARC Player Sanders (F) Joint (F) Martin (F) Bell (C) Toombs (G) Opon Barber Wooten Radovic TOTALS	FG 5-10 0-4 0-10 4-8 3-8 0-0 1-7 0-3 0-1 13-51	3FG 2-4 0-3 0-5 0-1 0-1 0-0 1-2 0-0 0-0 3-16	FT 1-4 0-0 2-4 2-5 4-7 0-0 0-0 0-0 0-0 0-0 9-20	O-D Reb 1-2 3 2-2 4 1-5 6 2-0 2 2-1 3 0-0 0 0-2 2 0-1 1 0-3 3 1-4 5 9-20 29	PF Pts 3 13 5 0 3 2 3 10 1 10 1 3 2 0 2 0 2 0 2 0 2 0	0 4 2 1 0 0 2 3 3 0 0 1 1 1 0 3 0 1	Bik Sti 1 1 0 1 0 1 0 0 1 1 0 0 1 1 0 0 1 0 2 1 0 0 2 1 0 0 5 3	Min 33 18 34 18 39 4 23 12 19 200	WINTHROP (O Player Morgan (F) Jerome (F) Valentine (C) Middleton (G) Jones (G) Henry Gamble Smith King Bourne Diop Prove	P-2) FG 0-2 2-4 2-5 5-10 4-8 0-0 0-1 3-6 0-0 1-4 0-0 0-2	3FG 0-0 0-0 1-3 2-3 0-0 0-1 2-5 0-0 0-0 0-0 0-0 0-1	FT 1-2 0-3 0-0 5-8 2-2 0-2 0-0 0-0 0-0 0-0 0-0 1-2 0-0	O-D Reb 0-1 1 1-5 6 0-4 4 0-2 2 0-3 3 0-0 0 0-1 1 0-0 0 0-1 1 0-0 0 0-1 1 0-0 0 1-0 0 1-0 0 0-0 0	PF Pts 5 1 2 4 4 4 1 16 0 12 0 0 2 8 0 0 1 2 1 1 1 1	0 4 0 1 0 0 0 0 0 0 0 0	TO 1 2 1 2 0 0 0 0 0 2 0 0 0 0 0 0 0 0 0 0 0 0 0	Blk Still 1 0 0 1 1 1 0 0 0 1 0 0 0 0 0 0 0 0 0 0 0 0 0 0 0 0 0 0 0 0 0 0	Min 15 31 27 31 35 1 35 1 3 5 2 25 10 5
	.255	.188	.450						Brown	17-42	-	9-19	0-0 0 0-2 2 2-18 20	18 48			2 3	200
VIRGINIA (1- Player	FG	3FG	FT	O-D Reb	PF Pts	A TO) Blk Stl	Min	IUIALS	.405	.385	.474	2-18 20	18 48	2	10	2 3	200
Scott (F) Sene (C) Evans (G) Harris (G) Harrell (G) Browman Vozenilek An. Mitchell Brogdon Ak. Mitchell Rogers Johnson	3-9 3-6 4-5 4-10 5-11 1-2 0-0 0-0 2-3 3-4 0-1 0-0	0-0 0-0 3-8 3-6 1-2 0-0 0-0 1-2 0-0 0-1 0-1 0-0	2-4 1-1 0-0 2-2 0-0 0-0 0-0 0-0 4-4 2-4 0-0 6-8	$\begin{array}{cccccccccccccccccccccccccccccccccccc$	$\begin{array}{cccccccccccccccccccccccccccccccccccc$	$\begin{array}{cccccccccccccccccccccccccccccccccccc$	$\begin{array}{cccc} 0 & 1 \\ 0 & 1 \\ 1 & 0 \\ 0 & 1 \\ 0 & 2 \\ 0 & 2 \\ 0 & 0 \\ 1 & 0 \\ 0 & 1 \\ 0 & 1 \\ 0 & 1 \\ 0 & 0 \\ 0 & 0 \end{array}$	24 19 29 26 31 6 3 1 22 22 22 4 13	VIRGINIA (2-0 Player Scott (F) Sene (C) Evans (G) Harris (G) Harrell (G) Browman Brogdon Ak. Mitchell Johnson	FG 6-9 3-4 5-6 2-10 3-9 0-0 2-6 1-1 0-1	3FG 0-0 2-2 2-8 0-3 0-0 2-5 0-0 0-0	FT 6-6 4-4 5-5 0-0 2-2 0-0 2-2 0-0 0-0 0-0	O-D Reb 1-7 8 0-3 3 1-1 2 0-2 2 0-2 2 0-0 0 2-1 3 2-5 7 0-1 1	PF Pts 1 18 2 10 4 17 2 6 1 8 0 0 3 8 2 2 1 0	0 0 1 2 4 0 3 3	T0 2 1 2 1 0 0 2 1 0 0 0 0 0 0 0 0 0 0 0 0	Bik Sti 1 0 0 1 0 0 0 0 0 0 0 0 0 1 1 0 0 0 0 0 0 0 0 0 0 0 0 0	Min 30 26 23 35 30 1 30 20 5
TOTALS	25-51 .490	8-19 .421	17-23 .739	0-3 3 10-34 44	17 75	18 14	129	200	TOTALS	22-46 .478	6-18 .333	19-19 1.000		16 69	13	9	32	200
TCU VIRGINIA		57 55		Attendance: Jovember ports & Fit	18, 201		St. Thom	nas, USVI	VIRGINIA DREXEL		49 35		Attendance November Sports & Fi	19, 201		r•St	t. Thon	nas, US
TCU (3-0) Player McKinney (F) Green (F) Thorns (G) Butler (G) Cadot (G) Ray Crossland Fields	FG 1-3 3-8 6-10 0-2 4-4 0-0 1-1 1-5	3FG 0-0 2-4 2-5 0-0 0-0 0-0 1-1 0-1	FT 0-0 2-2 2-4 0-0 4-4 0-0 0-0 2-2	O-D Reb 1-2 3 0-0 0 0-1 1 1-7 8 2-3 5 0-0 0 0-0 0 0-1 1 1-7 8 2-3 5 0-0 0 0-2 2 1-3 4	PF Pts 4 2 4 10 2 16 3 0 3 12 0 0 1 3 1 4	A TC 0 5 0 1 4 4 1 1 0 1 0 0 0 2 1 2		Min 24 20 30 30 29 1 12 19	DREXEL (1-2) Player McCoy (F) Givens (F) Massenat (G) Lee (G) Thomas (G) Younger Ruffin	FG 1-5 5-10 4-12 2-11 1-9 0-3 1-4	3FG 0-0 2-6 1-9 0-5 0-1 0-0	FT 2-2 0-1 2-2 0-1 0-0 0-0 0-0 0-0	O-D Reb 1-5 6 4-6 10 2-2 4 2-3 5 1-3 4 0-0 0 2-3 5 3-0 3	PF Pts 1 4 3 10 3 12 4 5 4 2 1 0 4 2	A 0 1 2 2 0 1 0	TO 1 4 3 2 0 1	Bik Sti 0 0 1 0 0 0 0 0 0 1 0 3 1 0	Min 27 36 36 35 27 21 18
Anderson Williams	2-5 1-5	0-1 0-1	2-3 2-2	0-3 3	1 6 4 4	1 2	0 1 0 0	19 16	TOTALS	14-54 .259	3-21 . <i>143</i>	4-6 .667	15-22 37	20 35	6	14	24	200
TOTALS	19-43 .442	5-13 . <i>385</i>	14-17 .824	1-2 3 6-24 30	23 57	2 8 21	103	200	VIRGINIA (3-1 Player	FG	3FG	FT	0-D Reb	PF Pts			Bik Sti	
VIRGINIA (2- Player Scott (F) Sene (C) Evans (G) Harris (G) Harrell (G) Zeglinski Brogdon	1) FG 5-10 1-2 1-4 3-9 2-8 2-2 1-4 0-1	3FG 0-0 1-2 2-6 0-2 2-2 1-3 0-0	FT 3-6 3-4 0-1 5-6 5-6 0-1 3-4 0-1	O-D Reb 3-5 8 2-2 4 1-1 2 0-6 6 0-2 2 0-0 0 0-1 1 0-2 2	PF Pts 2 13 4 5 2 3 2 13 2 9 0 6 2 6 4 0	A TC 2 3 0 2 3 5 3 0 1 3 1 1 0 4 1 1	Bik Sti 0 3 0 0 0 2 0 0 1 0 0 0 0 0 0 0 0 0 0 0 0 0 0 0 0 2	Min 35 19 25 26 32 21 16 26	Scott (F) Sene (C) Evans (G) Harris (G) Harrell (G) Zeglinski Brogdon Ak. Mitchell Johnson TOTALS	6-14 2-5 0-0 3-6 0-4 2-7 1-3 0-0 0-0 14-39		8-10 0-0 5-5 2-2 3-4 0-0 0-0 0-0 18-21	1-9 10 2-3 5 0-2 2 0-1 1 0-0 0 0-5 5 1-2 3 0-0 0 0-0 0 1-2 3 0-0 0 1-4 5 5-26 31	1 21 4 4 4 0 2 12 3 2 0 8 0 2 1 0 1 0 1 0 16 49	2 1 2 1 1 0 0 2 0 9	0 1 2 1 0 2 1 1 0 8	0 0 4 0 0 1 0 1 0 0 0 2 0 1 0 0 0 0 0 0 4 5	34 33 18 30 33 22 18 10 2 200
Ak. Mitchell						1		1	1	.359	.250	.857		1	1			1
Ak. Mitchell TOTALS		6-15 .400	19-29 .655	3-0 3 9-19 28	18 55	11 19	917	200					1	1	I			I

VIRGINIA 2011-12 MEN'S BASKETBALL GAME NOTES

VIRGINIA

68

VIRGINIA DRAKE		60 52		lover ports					r•S	t. Tł	nom	as, USVI
VIRGINIA (4-1 Player) FG	3FG	FT	0-D	Reb	PF	Pts	A	TO	Bik	Stl	Min
Player Scott (F) Scott (C) Evans (G) Harris (G) Harrell (G) Zeglinski Brogdon Ak. Mitchell Johnson	4-6 3-5 0-2 6-11 0-0 1-3 3-7 3-4 0-0	0-1 0-0 0-1 0-2 0-0 0-1 0-0 0-0 0-0 0-0	6-6 1-2 1-2 6-6 0-0 2-3 2-2 0-0 2-2	2-7 1-0 0-0 0-1 0-0 0-3 0-5 1-2 0-0	Red 9 1 0 1 0 3 5 3 0	3 3 3 2 0 4 2 4 0	14 7 1 18 0 4 8 6 2	2 0 1 2 0 1 2 0 1 2 0 0	4 1 3 3 1 1 0 0	0 0 0 0 1 0 0 0 0 0	0 3 1 1 3 1 0 0	35 18 33 35 13 19 29 14 4
TOTALS	20-38 .526	0-5 .000	20-23 .870	1-0 5-18	1 23	21	60	8	16	1	10	200
DRAKE (3-2) Player	FG	3FG	FT	0-D	Reb	DE	Pts	A	TO	RIL	Stl	Min
Clarke (F) Clarke (F) Simons (F) Madison (G) Rice (G) Hawley Alexander Jeffers Smith	0-2 0-3 4-12 2-5 4-8 2-3 1-3 2-2 1-3	0-0 0-0 0-4 0-0 1-4 1-2 0-0 0-0 0-0	0-0 2-2 6-6 5-6 3-4 0-0 0-0 2-4 0-1	2-1 1-2 0-3 2-3 0-2 0-2 0-2 0-1 0-0 0-1 4-0	3 3 5 2 2 1 0 1 4	3 4 1 2 5 0 2 1 2	0 2 14 9 12 5 2 6 2	1 0 2 1 0 0 1 1 0	3 2 0 1 3 2 1 1 2 1 2	0 1 0 0 0 0 0 0 0	3 0 1 3 0 1 0 1	26 20 38 26 23 17 21 14 15
TOTALS	16-41 .390	2-10 .200	18-23 . <i>783</i>	9-15	24	20	52	6	16	1	9	200
VIRGINIA DRAKE	26 15	34 37	60 52		als: nicals: idance:	Sea nor 2,3	ie	l, Lou	ie An	draka	akos, C	Oonnie Eppl

GREEN BAY		42	John Paul Jones Arena • Charlottesville, Va.									
GREEN BAY (2- Player	- 4) FG	3FG	FT	0-D	Reb	DE	Pts	A	TO	RIL	Stl	Min
Turner (F) Brown (C) Armstead (G) Baker (G) Sykes (G) Johnson Humphrey Williams Cerroni Mays Cougill Heuer	0-2 3-10 0-3 3-8 3-6 4-6 0-0 2-6 0-2 0-2 0-2 0-2 0-3 0-2	0-0 0-1 0-1 1-1 0-1 1-2 0-0 0-1 0-1 0-1 0-0 0-1 0-2	2-2 3-3 0-1 0-0 5-6 0-0 0-0 0-0 0-0 0-0 0-0 0-0	1-1 1-2 0-1 2-1 1-1 0-1 1-3 0-0 1-1 0-3 0-0 2-2	2 3 1 3 2 1 1 4 0 2 3 0 4	4 4 2 0 2 2 0 1 2 2 2 1	2 9 0 7 11 9 0 4 0 0 0 0	1 0 0 0 0 0 0 0 0 0 0 0 0 0 0 0 0 0	2 2 3 1 2 0 1 0 0 1 1	0 1 0 0 0 0 0 0 0 0 0 0 0	1 3 0 0 1 0 2 1 0 0 1	11 25 15 27 26 19 2 22 10 13 26 4
TOTALS	15-50 .300	2-11 . <i>182</i>	10-12 .833	9-17	<u> </u>	22	42	3	15	1	9	200
VIRGINIA (5-1) Player	FG	3FG	FT	0-D	Reb	PF	Pts	A	TO	BI	Stl	Min
Scott (F) Sene (C) Evans (G) Harris (G) Zeglinski (G) Browman Vozenilek Brogdon Harrell Ak. Mitchell Rogers Atkins Johnson TOTALS	6-9 3-4 2-4 2-3 1-4 0-0 0-1 0-3 5-8 3-5 0-2 1-1 0-1 23-45 511	0-0 0-0 0-0 1-1 0-2 0-0 0-0 0-1 1-2 0-0 0-2 0-0 0-0 0-0 0-0 2-8 ,250	3-5 2-2 3-3 3-4 0-0 0-0 1-2 2-2 3-4 2-3 0-0 0-0 1-4 20-29 .690	3-7 0-4 0-0 2-4 0-1 0-0 0-0 0-4 0-0 0-5 0-1 2-1 2-1 2-1 0-0 9-28	10 4 0 6 1 0 0 4 0 5 1 3 3 0 37	0 4 0 1 2 0 1 1 1 1 4 1	15 8 7 8 2 0 1 2 14 8 0 2 1 4 8 0 2 1	0 0 5 1 1 0 0 3 1 0 0 0 0 0 0 0 0	2 0 3 0 1 0 0 2 1 2 0 1 1 1 1 1 3	1 1 1 0 0 0 0 2 1 1 0 0 0 0 7	1 0 1 1 2 0 0 0 0 1 0 0 1 0 0 1 0 0 7	27 14 26 29 21 2 2 19 19 19 19 2 13 7 200
GREEN BAY VIRGINIA	23 33	19 35	42 68	Offici Techr		Tim non		or, Be	rnard	Clin	ton, Se	ean Hull

November 25, 2011

VIRGINIA #14 MICHI	GAN	70 58		Nover Iohn F					۰Cł	narl	otte	sville, V
MICHIGAN (Player	5-2) FG	3FG	FT	0-D	Reb	DE	Pts	A	TO	DIL	Stl	Min
Smotrycz (F)	4-4	2-2	0-0	0-5	5	5	10	0	1	0	1	22
Morgan (F)	2-3	0-0	1-2	1-4	5	2	5	0	3	2	1	21
Novak (G)	5-8	2-3	0-0	0-3	3	3	12	0	0	0	2	36
Burke (G)	4-10	1-4	2-2	0-4	4	1	11	4	ŝ	Õ	1	33
Hardaway (G)	2-9	1-3	0-0	0-0	0	3	5	2	2	0	0	25
Douglass	3-9	2-6	1-1	1-4	5	2	9	1	0	0	0	28
Brundidge	0-0	0-0	0-0	0-0	0	0	0	0	0	0	0	1
Akunne	1-1	1-1	0-0	0-1	1	1	3	0	0	0	0	3
Vogrich	0-2	0-2	0-0	0-0	0	1	0	1	0	0	0	14
Horford	0-2	0-0	0-0	0-0	0	0	0	0	1	0	0	6
McLimans	1-1	1-1	0-0	0-1	1	0	3	0	0	1	0	6
Christian	0-1	0-0	0-2	0-0	0 2	2	0	0	1	0	0	5
TOTALS	22-50 .440	10-22 . <i>455</i>	4-7 .571	3-23	26	20	58	8	11	3	5	200
VIRGINIA (6												
Player	FG	3FG	FT	0-D	Reb		Pts	A	<u>T0</u>	Blk	Stl	Min
Scott (F)	6-11	0-1	6-7	3-8	11	0	18	3	2	1	1	30

MICHIGAN VIRGINIA	23 24	35 46	58 70		als: nicals: ndance:	nor		Bryar	n Ker	sey, B	irian D	orsey
TOTALS	22-53 .415	9-25 .360	17-22 .773	10-20	5 36	12	70	16	8	3	7	200
Atkins	0-0	0-0	0-0	0-1 2-1	1 3	0	0	0	0	0	0	3
Ak. Mitchell	0-1	0-0	0-0	0-2	2	1	0	1	0	0	0	15
Harrell	0-4	0-3	0-0	0-0	0	2	0	Ö	1	Ő	Õ	10
Brogdon	5-7	3-4	3-6	2-3	5	1	16	1	2	Ő	0	24
Zeglinski (G)	3-10	3-10	2-2	0-1	1	1	11	6	1	0	1	34
Harris (G)	5-12	3-7	5-5	1-6	7	2	18	0	1	1	4	36
Evans (G)	3-7	0-0	1-2	0-2	2	2	7	4	1	0	1	29
Scott (F) Sene (C)	6-11 0-1	0-1 0-0	6-7 0-0	3-8 2-2	11 4	0	18 0	3	2 0	1	1	30



VIRGINIA TEAM AND INDIVIDUAL HIGHS FOR THE 2011-12 SEASON

Team			Individual		
Points:	75	vs. South Carolina State	Points:	21	Mike Scott vs. Drexel
FG Att:	53	vs. Michigan (22-53)	FG Att:	14	Mike Scott vs. Drexel (6-14)
FG Made:	25	vs. South Carolina State (25-51)	FG Made:	6	on five occasions
FG %:	52.6	vs. Drake (20-38)	FG %:*	83.3	Jontel Evans vs. Winthrop (5-6)
3-FG Att:	25	vs. Michigan (9-25)	3-FG Att:	10	Sammy Zeglinski vs. Michigan (3-10)
3-FG Made:	9	vs. Michigan (9-25)	3-FG Made:	3	on five occasions
3-FG %:	42.1	vs. South Carolina State (8-19)	3-FG%:**	75.0	Malcolm Brogdon (3-4) vs. Michigan
FT Att:	29	vs.TCU (19-29)	FT Att:	10	Mike Scott (8-10) vs. Drexel
		vs. Green Bay (20-29)			
FT Made:	20	vs. Drake (20-23)	FT Made:	8	Mike Scott (8-10) vs. Drexel
		vs. Green Bay (20-29)			
FT %:	100.0	vs. Winthrop (19-19)	FT %:*	100.0	on three occasions (6-6)
Rebounds:	44	vs. South Carolina State	Rebounds:	15	Mike Scott vs. South Carolina State
Assists:	18	vs. South Carolina State	Assists:	6	Sammy Zeglinski vs. Michigan
Turnovers:	19	vs.TCU	Turnovers:	5	Jontel Evans vs. TCU
Blocks:	7	vs. Green Bay	Blocks:	4	Assane Sene vs. Drexel
Steals:	10	vs. Drake	Steals:	4	Joe Harris vs. Michigan
Fouls:	21	vs. Drake			

OPPONENT TEAM AND INDIVIDUAL HIGHS FOR THE 2011-12 SEASON Team Individual

leam			individual		
Points:	58	by Michigan	Points:	16	Hank Thorns (TCU)
					Reggie Middleton (Winthrop)
FG Att:	54	by Drexel (14-54)	FG Att:	12	Ben Simons (4-12, Drake)
					Frantz Massenat (4-12, Drexel)
FG Made:	22	by Michigan (22-50)	FG Made:	6	Hank Thorns (6-10, TCU)
FG%:	44.2	by TCU (19-43)	FG%:*	62.5	Zack Novak (5-8, Michigan)
3-FG Att:	22	by Michigan (10-22)	3-FG Att:	9	Damion Lee (1-9, Drexel)
3-FG Made:	10	by Michigan (10-22)	3-FG Made:	2	on nine occasions
3-FG %:	45.5	by Michigan (10-22)	3-FG%:**	66.7	Andre Jones (2-3, Winthrop)
					Zack Novak (2-3, Michigan)
FT Att:	23	by Drake (18-23)	FT Att:	8	Reggie Middleton (5-8, Winthrop)
FT Made:	18	by Drake (18-23)	FT Made:	6	Ben Simons (6-6, Drake)
FT %:	83.3	by Green Bay (10-12)	FT %:*	100.0	Ben Simons (6-6, Drake)
Rebounds:	37	by Drexel	Rebounds:	10	Samme Givens (Drexel)
Assists:	8	by TCU, Michigan	Assists:	4	on three occasions
Turnovers:	21	byTCU	Turnovers:	5	Adrick McKinney (TCU)
Blocks:	3	by SC State, Michigan	Blocks:	2	Dante Wooten (South Carolina State)
					Jordan Morgan (Michigan)
Steals:	9	by Drake, Green Bay	Steals:	3	on four occasions
Fouls:	23	byTCU			

VIRGINIA AND OPPONENT TEAM LOWS FOR THE 2011-12 SEASON

Virginia			Opponent		
Points:	49	vs. Drexel	Points:	35	by Drexel
FG Att:	38	vs. Drake (20-38)	FG Att:	41	by Drake (16-41)
FG Made:	14	vs. Drexel (14-39)	FG Made:	13	by South Carolina State (13-51)
FG %:	35.9	vs. Drexel (14-39)	FG %:	25.5	by South Carolina State (13-51)
3-FG Att:	5	vs. Drake (0-5)	3-FG Att:	10	by Drake (2-10)
3-FG Made:	0	vs. Drake (0-5)	3-FG Made:	2	by Drake (2-10), Green Bay (2-11)
3-FG %:	0.0	vs. Drake (0-5)	3-FG %:	14.3	by Drexel (3-21)
FT Att:	19	vs. Winthrop (19-19)	FT Att:	6	by Drexel (4-6)
FT Made:	17	vs. South Carolina State (17-23)	FT Made:	4	by Drexel (4-6)
		vs. Michigan (17-22)			by Michigan (4-7)
FT %:	65.5	vs. TCU (19-29)	FT %:	45.0	by South Carolina State (9-20)
Rebounds:	23	vs. Drake	Rebounds:	20	by Winthrop
Assists:	8	vs. Drake	Assists:	3	by Green Bay
Turnovers:	8	vs. Drexel, Michigan	Turnovers:	10	by Winthrop
Blocks:	1	vs. TCU, Drake	Blocks:	0	by TCU
Steals:	2	vs. Winthrop	Steals:	3	by Winthrop, TCU
Fouls:	12	vs. Michigan	Fouls:	18	by Winthrop

*-min 5 made **-min 3 attempts



THE CAVALIERS' RECORD IN 2011-12 WHEN UVa:

leads at halftime	6-0
trails at halftime	0-1
tied at halftime	0-0
goes into overtime	0-0
leads by 10 or more points	6-0
trails by 10 or more points	
shoots 50% or better	
shoots less than 50%	
shoots less than 45%	
shoots less than 40%	1-1
opponent shoots 50% or better	0-0
opponent shoots less than 50%	6-1
opponent shoots less than 45%	6-1
opponent shoots less than 40%	
has higher FG% than opponent	
has lower FG% than opponent	1-1
has same FG% as opponent	0-0
outrebounds its opponent	
is outrebounded by opponent	
has same rebounds as opponent	0-0
has more offensive rebounds than opponent	
has fewer offensive rebounds than opponent	
has same offensive rebounds as opponent	1-0
has fewer turnovers than opponent	
has more turnovers than opponent	0-0
has same turnovers as opponent	
has fewer than 10 turnovers	
opponent has fewer than 10 turnovers	
shoots more FTs than opponent	
shoots fewer FTs than opponent	
shoots the same FTs as opponent	2-0
has game decided by 10 points or less	1-1
has game decided by 5 points or less	0-1
scores <60 points	
scores 60-69 points	
scores 70-79 points	
scores 80-89 points	
scores 90+ points	
allows <60 points	
allows 60-69 points	
allows 70-79 points	
allows 80-89 points	0-0
allows 90+ points	
wins the tip	
loses the tip	1-1

VIRGINIA IN ITS 6 WINS:

UVa's FG percentage	
UVa's FT percentage	
UVa's 3FG percentage	
UVa's offensive rebounds /game	7.5 (45)
UVa's rebounds/game	
UVa's rebound margin/game	+7.0 (34.0-27.0)
UVa's assists/game	
UVa's turnovers/game	
UVa's points/game	65.2 (391)
Opponent's FG percentage	
Opponent's points./game	45.5 (273)
Opponent's turnovers/game	
Opponent's FT attempts/game	

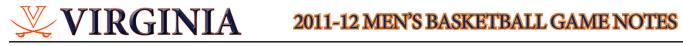
VIRGINIA IN ITS 1 LOSS:

UVa's FG percentage	
UVa's FT percentage	65.5 (19-29)
UVa's 3FG percentage	
UVa's offensive rebounds /game	
UVa's rebounds/game	
UVa's rebound margin/game	2.0 (28.0-30.0)
UVa's assists/game	11.0 (11)
UVa's turnovers/game	
UVa's points/game	
Opponent's FG percentage	
Opponent's 3FG percentage	
Opponent's points./game	
Opponent's turnovers/game	
Opponent's FT attempts/game	

ADDITIONAL TEAM INFORMATION ... Largest halftime lead:

Largest halftime lead: Largest halftime deficit: Largest halftime deficit overcome in a victory: Largest halftime lead surrendered in a loss: Largest deficit overcome in a victory: Largest lead surrendered in a loss: Largest lead surrendered in a loss: Largest deficit at any time: Largest lead at any time: Most consecutive points scored: Most consecutive points allowed: 15 vs. South Carolina State (33-18) 6 vs. TCU (23-29)

5 vs. Michigan (trailed 34-39 @ 13:42, 2nd Half) 5 vs. TCU (led 12-7 @ 12:03, 1st Half) 11 vs. TCU (trailed 17-28 @ 1:56, 1st Half) 40 vs. South Carolina State (led 75-35 @ 0:47, 2nd Half) 24 vs. South Carolina State 14 vs. TCU



VIRGINIA'S LEADING PERFORMERS IN 2011-12 ...

OPPONENT	SCORE	POINTS	REBOUNDS	ASSISTS
South Carolina Stat	te W 75-38	KT Harrell (13) Joe Harris (13)	Mike Scott (15)	Malcolm Brogdon (4) Joe Harris (4)
Winthrop	W 69-48	Mike Scott (18)	Mike Scott (8)	KT Harrell (4)
vs. TCU	L 55-57	Joe Harris (13) Mike Scott (13)	Mike Scott (8)	Jontel Evans (3) Joe Harris (3)
vs. Drexel	W 49-35	Mike Scott (21)	Mike Scott (10)	Three tied (2)
vs. Drake	W 60-52	Joe Harris (18)	Mike Scott (9)	Three tied (2)
Green Bay	W 68-42	Mike Scott (15)	Mike Scott (10)	Jontel Evans (5)
#14 Michigan	W 70-58	Mike Scott (18) Joe Harris (18)	Mike Scott (11)	Sammy Zeglinski (6)

LED VIRGINIA IN...

SCORING						
	'12	'11	'10	'09	'08	Career
Scott	5	4	9	2	-	20
Harris	4	6				10
Harrell	1	5				6
Zeglinski	-	2	1	1	-	4
Sene	-	2	-	-		2

REBOUNDII	٧G					
	'12	'11	'10	'09	'08	Career
Scott	7	9	20	13	8	57
Sene	-	12	3	5		20
Zeglinski	-	-	6	1	-	7
Harris	-	6				6
Akil Mitchell	-	2				2
Harrell	-	1				1
Evans	-	-	1			1

ASSISTS						
	'12	'11	'10	'09	'08	Career
Zeglinski	1	11	11	13	-	36
Evans	3	19	7			29
Scott	2	-	2	3	-	7
Harris	3	2				5
Brogdon	2					2
Harrell	1	1				2
Akil Mitchell	1	1				2

2011-12 Virginia Basketball Virginia Season Schedule/Results & Leaders (as of Nov 29, 2011) All games

RECORD:	OVERALL	HOME		AWAY	NEUTRAL	
ALL GAMES	6-1	4-0		0-0	2-1	_
CONFERENCE	0-0	0-0		0-0	0-0	
NON-CONFERE	NCE 6-1	4-0		0-0	2-1	
Date	Opponent		Score	Att.	High Points	High Rebounds
11/13/11	SOUTH CAROLINA STATE	W	75-38	8954	(13)Joe Harris	(15)Mike Scott
					(13)KT Harrell	
11/15/11	WINTHROP	W	69-48	7983	(18)Mike Scott	(8)Mike Scott
11/18/11	vs TCU		55-57	L	(13)Mike Scott	(8)Mike Scott
					(13)Joe Harris	
11/19/11	vs Drexel	W	49-35		(21)Mike Scott	(10)Mike Scott
11/21/11	vs Drake	W	60-52	2322	(18)Joe Harris	(9)Mike Scott
11/25/11	GREEN BAY	W	68-42	9113	(15)Mike Scott	(10)Mike Scott
11/29/11	MICHIGAN	W	70-58	10564	(18)Mike Scott	(11)Mike Scott
					(18)Joe Harris	

*	-	Confer	ence	game

Attendance Summary	Games	Attend	Avg/Game
Home	4	36614	9154
Away	0	0	0
Neutral	3	2322	774
Total	7	38936	5562

2011-12 Virginia Basketball Virginia Points-Rebounds-Assists (as of Nov 29, 2011) All games

Opponent	Date	Score		00 BROWMAN.DO	01 EVANS.JONT	05 SENE,ASSAN	11 Vozenilek,	12 HARRIS, JOE	13 ZEGLINSKI,	21 MITCHELL,A
SOUTH CAROLINA STATE	11/13/11	75-38	W	3-1-0	8-3-3	7-5-0	0-0-0	13-6-4	DNP	0-0-0
WINTHROP	11/15/11	69-48	W	0-0-0	17-2-1	10-3-0	DNP	6-2-2	DNP	DNP
vs TCU	11/18/11	55-57	L	DNP	3-2-3	5-4-0	DNP	13-6-3	6-0-1	DNP
vs Drexel	11/19/11	49-35	W	DNP	0-2-2	4-5-1	DNP	12-1-1	8-5-0	DNP
vs Drake	11/21/11	60-52	W	DNP	1-0-1	7-1-0	DNP	18-1-2	4-3-1	DNP
GREEN BAY	11/25/11	68-42	W	0-0-0	7-0-5	8-4-0	1-0-0	8-6-1	2-1-1	DNP
MICHIGAN	11/29/11	70-58	W	DNP	7-2-4	0-4-1	DNP	18-7-0	11-1-6	DNP
				22	23	24	25	30	32	34
Opponent	Date	Score		22 BROGDON,MA	23 SCOTT,MIKE	24 HARRELL,KT	25 MITCHELL,A	30 ROGERS,THO	32 ATKINS,DAR	34 Johnson, Ja
Opponent SOUTH CAROLINA STATE	Date 11/13/11	<u>Score</u> 75-38	W							
				BROGDON,MA	SCOTT,MIKE	HARRELL,KT	MITCHELL,A	ROGERS,THO	ATKINS, DAR	JOHNSON, JA
SOUTH CAROLINA STATE	11/13/11	75-38	W	BROGDON,MA 9-2-4	SCOTT,MIKE 8-15-2	HARRELL,KT 13-4-3	MITCHELL,A 8-2-0	ROGERS,THO 0-0-1	ATKINS,DAR DNP	JOHNSON,JA 6-3-1
SOUTH CAROLINA STATE WINTHROP	11/13/11 11/15/11	75-38 69-48	W	BROGDON,MA 9-2-4 8-3-3	SCOTT,MIKE 8-15-2 18-8-0	HARRELL,KT 13-4-3 8-2-4	MITCHELL,A 8-2-0 2-7-3	ROGERS,THO 0-0-1 DNP	ATKINS,DAR DNP DNP	JOHNSON,JA 6-3-1 0-1-0
SOUTH CAROLINA STATE WINTHROP vs TCU	11/13/11 11/15/11 11/18/11	75-38 69-48 55-57	W W L	BROGDON,MA 9-2-4 8-3-3 6-1-0	SCOTT,MIKE 8-15-2 18-8-0 13-8-2	HARRELL,KT 13-4-3 8-2-4 9-2-1	MITCHELL,A 8-2-0 2-7-3 0-2-1	ROGERS,THO 0-0-1 DNP DNP	ATKINS,DAR DNP DNP DNP	JOHNSON,JA 6-3-1 0-1-0 DNP
SOUTH CAROLINA STATE WINTHROP vs TCU vs Drexel	11/13/11 11/15/11 11/18/11 11/19/11	75-38 69-48 55-57 49-35	W W L W	BROGDON,MA 9-2-4 8-3-3 6-1-0 2-3-0	SCOTT,MIKE 8-15-2 18-8-0 13-8-2 21-10-2	HARRELL,KT 13-4-3 8-2-4 9-2-1 2-0-1	MITCHELL,A 8-2-0 2-7-3 0-2-1 0-0-2	ROGERS,THO 0-0-1 DNP DNP DNP	ATKINS,DAR DNP DNP DNP DNP DNP	JOHNSON,JA 6-3-1 0-1-0 DNP 0-0-0

2011-12 Virginia Basketball Virginia Team Game-by-Game Comparison (as of Nov 29, 2011) All games

Opponent	1st	2nd	Score	Mar	Total FG	FG Pct	3-Pointers	3FG Pct	Free Throws	FT Pct	Rebo	unds	Assist	T/Over	Block	Steal	Fouls
SOUTH CAROLINA STATE	33/18	42/20	75-38	+37	25-51/13-51	.490/.255	8-19/3-16	.421/.188	17-23/9-20	.739/.450	44/29	+15	18/6	14/15	2/3	9/7	17/21
WINTHROP	25/22	44/26	69-48	+21	22-46/17-42	.478/.405	6-18/5-13	.333/.385	19-19/9-19	1000/.474	33/20	+13	13/5	9/10	3/2	2/3	16/18
TCU	23/29	32/28	55-57	(2)	15-40/19-43	.375/.442	6-15/5-13	.400/.385	19-29/14-17	.655/.824	28/30	(2)	11/8	19/21	1/0	7/3	18/23
Drexel	28/14	21/21	49-35	+14	14-39/14-54	.359/.259	3-12/3-21	.250/.143	18-21/4-6	.857/.667	31/37	(6)	9/6	8/14	4/2	5/4	16/20
Drake	26/15	34/37	60-52	+8	20-38/16-41	.526/.390	0-5/2-10	.000/.200	20-23/18-23	.870/.783	23/24	(1)	8/6	16/16	1/1	10/9	21/20
GREEN BAY	33/23	35/19	68-42	+26	23-45/15-50	.511/.300	2-8/2-11	.250/.182	20-29/10-12	.690/.833	37/26	+11	11/3	13/15	7/1	7/9	18/22
MICHIGAN	24/23	46/35	70-58	+12	22-53/22-50	.415/.440	9-25/10-22	.360/.455	17-22/4-7	.773/.571	36/26	+10	16/8	8/11	3/3	7/5	12/20

Note: Game totals are displayed in the format TEAM/OPPONENT for each category

2011-12 Virginia Basketball Virginia Game-by-Game Highs (as of Nov 29, 2011) All games

Opponent	Date	Score	Points	Rebounds	Assists	Steals	Blocked shots
SOUTH CAROLINA STATE	11/13/11	75-38	13-KT Harrell Joe Harris	15-Mike Scott	4-Joe Harris Malcolm Brogdon	2-Doug Browman KT Harrell	1-Angus Mitchell Jontel Evans
WINTHROP	11/15/11	69-48	18-Mike Scott	8-Mike Scott	4-KT Harrell	1-Jontel Evans Malcolm Brogdon	1-Mike Scott Assane Sene Akil Mitchell
vs TCU	11/18/11	55-57	13-Joe Harris Mike Scott	8-Mike Scott	3-Jontel Evans Joe Harris	3-Mike Scott	1-KT Harrell
vs Drexel	11/19/11	49-35	21-Mike Scott	10-Mike Scott	2-Jontel Evans Akil Mitchell Mike Scott	2-Sammy Zeglinski	4-Assane Sene
vs Drake	11/21/11	60-52	18-Joe Harris	9-Mike Scott	2-Malcolm Brogdon Mike Scott Joe Harris	3-Assane Sene Sammy Zeglinski	1-KT Harrell
GREEN BAY	11/25/11	68-42	15-Mike Scott	10-Mike Scott	5-Jontel Evans	2-Sammy Zeglinski	2-Malcolm Brogdon
MICHIGAN	11/29/11	70-58	18-Joe Harris Mike Scott	11-Mike Scott	6-Sammy Zeglinski	4-Joe Harris	1-Assane Sene Mike Scott Joe Harris

2011-12 Virginia Basketball Virginia Team Game-by-Game (as of Nov 29, 2011) All games

TEAM STATISTICS

				Total		3-Point	ers	Free th	rows		Rebou	nds								
Opponent	Date	Score		fg-fga	pct	3fg-fga	pct	ft-fta	pct	off	def	tot	avg	pf	а	t/o	blk	stl	pts	avg
SOUTH CAROLINA STAT	11/13/11	75-38	W	25-51	.490	8-19	.421	17-23	.739	10	34	44	44.0	17	18	14	2	9	75	75.0
WINTHROP	11/15/11	69-48	W	22-46	.478	6-18	.333	19-19	1.000	6	27	33	38.5	16	13	9	3	2	69	72.0
vs TCU	11/18/11	55-57	L	15-40	.375	6-15	.400	19-29	.655	9	19	28	35.0	18	11	19	1	7	55	66.3
vs Drexel	11/19/11	49-35	W	14-39	.359	3-12	.250	18-21	.857	5	26	31	34.0	16	9	8	4	5	49	62.0
vs Drake	11/21/11	60-52	W	20-38	.526	0-5	.000	20-23	.870	5	18	23	31.8	21	8	16	1	10	60	61.6
GREEN BAY	11/25/11	68-42	W	23-45	.511	2-8	.250	20-29	.690	9	28	37	32.7	18	11	13	7	7	68	62.7
MICHIGAN	11/29/11	70-58	W	22-53	.415	9-25	.360	17-22	.773	10	26	36	33.1	12	16	8	3	7	70	63.7
Virginia		446		141-312	.452	34-102	.333	130-166	.783	54	178	232	33.1	118	86	87	21	47	446	63.7
Opponents		330		116-331	.350	30-106	.283	68-104	.654	53	139	192	27.4	144	42	102	12	40	330	47.1

Games played: 7 Points/game: 63.7 FG Pct: 45.2 3FG Pct: 33.3 FT Pct: 78.3 Rebounds/game: 33.1 Assists/game: 12.3 Turnovers/game: 12.4 Assist/turnover ratio: 1.0 Steals/game: 6.7 Blocks/game: 3.0

2011-12 Virginia Basketball Virginia Overall Team Statistics (as of Nov 29, 2011) All games

TEAM STATISTICS	VA	OPP
SCORING	446	330
Points per game	63.7	47.1
Scoring margin	+16.6	-
FIELD GOALS-ATT	141-312	116-331
Field goal pct	.452	.350
3 POINT FG-ATT	34-102	30-106
3-point FG pct	.333	.283
3-pt FG made per game	4.9	4.3
FREE THROWS-ATT	130-166	68-104
Free throw pct	.783	.654
F-Throws made per game	18.6	9.7
REBOUNDS	232	192
Rebounds per game	33.1	27.4
Rebounding margin	+5.7	-
ASSISTS	86	42
Assists per game	12.3	6.0
TURNOVERS	87	102
Turnovers per game	12.4	14.6
Turnover margin	+2.1	-
Assist/turnover ratio	1.0	0.4
STEALS	47	40
Steals per game	6.7	5.7
BLOCKS	21	12
Blocks per game	3.0	1.7
WINNING STREAK	4	-
Home win streak	4	-
ATTENDANCE	36614	2322
Home games-Avg/Game	4-9154	0-0
Neutral site-Avg/Game	-	3-774

Score by Periods	1st	2nd	Totals
Virginia	192	254	446
Opponents	144	186	330

2011-12 Virginia Basketball Virginia Season Box Score (as of Nov 29, 2011) All games

RECORD:	OVERALL	HOME	AWAY	NEUTRAL
ALL GAMES	6-1	4-0	0-0	2-1
CONFERENCE	0-0	0-0	0-0	0-0
NON-CONFERENCE	6-1	4-0	0-0	2-1

					Total		3-Poir	nt	F-Thro	w	I	Rebou	nds									
##	Player	gp-gs	min	avg	fg-fga	fg%	3fg-fga	3fg%	ft-fta	ft%	off	def	tot	avg	pf	dq	а	to	blk	stl	pts	avg
23	Mike Scott	7-7	215	30.7	36-68	.529	1-4	.250	34-44	.773	20	51	71	10.1	9	0	11	14	3	6	107	15.3
12	Joe Harris	7-7	217	31.0	25-61	.410	12-35	.343	26-28	.929	4	25	29	4.1	11	0	13	7	1	8	88	12.6
22	Malcolm Brogdon	7-0	158	22.6	14-33	.424	7-16	.438	16-20	.800	5	18	23	3.3	9	0	13	14	2	4	51	7.3
24	KT Harrell	7-5	168	24.0	15-44	.341	4-18	.222	12-14	.857	0	8	8	1.1	9	0	10	11	3	4	46	6.6
13	Sammy Zeglinski	5-2	117	23.4	9-26	.346	6-19	.316	7-10	.700	0	10	10	2.0	7	0	9	6	0	8	31	6.2
01	Jontel Evans	7-7	183	26.1	15-28	.536	3-5	.600	10-13	.769	2	9	11	1.6	17	0	19	17	2	7	43	6.1
05	Assane Sene	7-7	148	21.1	15-27	.556	0-0	.000	11-13	.846	8	18	26	3.7	22	0	2	6	7	4	41	5.9
25	Akil Mitchell	7-0	126	18.0	10-16	.625	0-0	.000	4-8	.500	4	17	21	3.0	17	0	7	7	2	3	24	3.4
34	James Johnson	5-0	31	6.2	0-2	.000	0-0	.000	9-14	.643	2	5	7	1.4	7	0	1	2	0	0	9	1.8
32	Darion Atkins	2-0	16	8.0	1-1	1.000	0-0	.000	0-0	.000	2	2	4	2.0	4	0	0	1	0	1	2	1.0
00	Doug Browman	3-0	9	3.0	1-2	.500	1-2	.500	0-0	.000	0	1	1	0.3	4	0	0	0	0	2	3	1.0
11	Rob Vozenilek	2-0	5	2.5	0-1	.000	0-0	.000	1-2	.500	0	0	0	0.0	0	0	0	0	0	0	1	0.5
21	Angus Mitchell	1-0	1	1.0	0-0	.000	0-0	.000	0-0	.000	0	0	0	0.0	0	0	0	0	1	0	0	0.0
30	Thomas Rogers	2-0	6	3.0	0-3	.000	0-3	.000	0-0	.000	0	1	1	0.5	2	0	1	1	0	0	0	0.0
	Team										7	13	20					1				
	Total	7	1400		141-312	.452	34-102	.333	130-166	.783	54	178	232	33.1	118	0	86	87	21	47	446	63.7
	Opponents	7	1400		116-331	.350	30-106	.283	68-104	.654	53	139	192	27.4	144	4	42	102	12	40	330	47.1

Score by Periods	1st	2nd	Totals
Virginia	192	254	446
Opponents	144	186	330