

# 2011-12 CAVALIER MEN'S BASKETBALL GAME NOTES

# 2011-12 Schedule/Results

11/13 11/15 11/18 11/19	SC STATE WINTHROP vs. TCU <sup>1</sup> vs. Drexel <sup>1</sup>	[ESPN3] [RSN^]	<b>W 75-38 W 69-48</b> L 55-57 W 49-35
11/21	vs. Drake 1	(FCDNI II	W 60-52
11/25 11/29	GREEN BAY MICHIGAN <sup>2</sup>	[ESPNU]	7:00 pm
11/29	LONGWOOD		7:00 pm
12/5	GEORGE MASON	[RSN]	1:00 pm
12/18		[ESPN3]	7:00 pm
12/10	at Oregon at Seattle <i>IROC</i>	[FSN]	5:30 pm
12/21 <b>12/27</b>		TSports NW]	10:00 pm
12/27	MD-EASTERN SHO TOWSON	[ESPN3]	7:00 pm 7:00 pm
1/2	at LSU	[CSS]	7:00 pm
1/2 1/7	MIAMI*	[ESPNU^]	6:00 pm
1/12		SPN/ESPN2^]	9:00 pm
1/12	at Georgia Tech *	[ACCN%^]	8:00 pm
1/12	VIRGINIA TECH *	[ESPNU]	6:00 pm
1/26	BOSTON COLLEGE		9:00 pm
1/28	at NC State *	[ESPN2^]	8:00 pm
1/20	CLEMSON *	[ESPN2^]	7:00 pm
2/4	at Florida State *	[ACCN%^]	1:00 pm
2/8	WAKE FOREST *	[RSN]	7:30 pm
2/11	at North Carolina *	[ACCN%^]	1:00 pm
2/14	at Clemson *	[ESPNU]	7:00 pm
2/18	MARYLAND*	[ACCN%^]	1:00 pm
2/21	at Virginia Tech *	[ESPNU]	9:00 pm
2/25	N. CAROLINA * [ES		4:00 pm
3/1	FLORIDA ST. * [ESI	=	7:00 pm
3/4	at Maryland *	[ACCN^]	2:00 pm
3/8-11	at ACC Tournament	2 3	•
		, ,	•

### \* ACC game

1 Paradise Jam; St. Thomas, U.S. Virgin Islands

2 Big Ten/ACC Challenge

[ACCDN] - ACC Digital Network

[ACCN] - ACC Network (% denotes split broadcast)

[RSN] - Regional Sports Networks

[FCS] - Fox College Sports

^ also available online on ESPN3

All Times Eastern

# Game #6 • November 25, 2011

John Paul Jones Arena • Charlottesville, Va.

Virginia Cavaliers (4-1, 0-0 ACC)

**Green Bay Phoenix** (2-3, 0-0 Horizon)



#### **TONIGHT'S GAME**

- Virginia opens a season-long four-game homestand by hosting Green Bay
- It marks the first time Tony Bennett will coach against his alma mater

#### **SERIES HISTORY**

- First all-time meeting between Virginia and Green Bay
- Green Bay is the fourth and final first-time opponent on Virginia's 2011-12 schedule (South Carolina State, TCU, Drake, Green Bay)

#### **AGAINST THE HORIZON LEAGUE**

- Green Bay is the only Horizon League opponent for Virginia this season
- The Cavaliers are 2-0 all-time against the Horizon League (1-0 vs. Cleveland State, 1-0 vs. Loyola-Chicago)
- UVa last played a HL team in 2009-10, a 76-65 win over Cleveland State in Cancun

### **BENNETT FACES ALMA MATER**

- Tony Bennett is coaching against his alma mater, Green Bay, for the first time
- Bennett is still the school's all-time leading scorer with 2,285 career points
- His 49.7% career 3-point percentage is still the NCAA record
- The 1992 graduate led the Phoenix to the school's first NCAA Division I Tournament in 1991

#### **LAST TIME OUT**

- Virginia downed Drake 60-52 in its final game at the Paradise Jam
- The Cavaliers went 2-1 in the tournament at the University of the Virgin Islands
- Joe Harris led Virginia with 18 points against Drake
- Mike Scott had 14 points and nine rebounds against the Bulldogs and was named to the Paradise Jam All-Tournament team

# **Possible Starting Lineup**

<b>G</b> • Car	<b>1</b> eer-high	Jontel Evans 17 points vs. Winthrop	Jr.	5.8 ppg	1.8 rbg	2.0 apg
<b>C</b> • Ran	<b>5</b> nks sever	<b>Assane Sene</b> onth in UVa history with 98 cal	<b>Sr.</b> reer blo	<b>6.6 ppg</b> cks	3.6 rbg	1.0 blk
<b>G</b> • 94.7		<b>Joe Harris</b> 8-19) this season	So.	12.4 ppg	3.2 rbg	2.4 apg
<b>F</b> • AC	<b>23</b> C active	Mike Scott leader in points, rebounds ar	<b>Sr.</b> nd doul	14.8 ppg ble-doubles	10.0 rbg	1.6 apg
<b>G</b> • Ha	<b>24</b> d a care	KT Harrell er-high four assists vs. Winth	<b>So.</b> rop	6.4 ppg	1.6 rbg	1.8 apg

Email: rmurray@virginia.edu

Email: skirkland@virginia.edu

Cell: (434) 981-4942

Cell: (434) 825-5241

Virginia Athletics Media Relations •154 John Paul Jones Arena, PO Box 400853, Charlottesville, VA 22904 • Office: (434) 982-5500 • Fax: (434) 982-5525

Office: (434) 982-5530

Office: (434) 982-5535



# **National Rankings**

#### **ASSOCIATED PRESS**

1.	North Carolina	3-0
2.	Kentucky	4-0
3.	Ohio State	3-0
4.	Connecticut	4-0
5.	Syracuse	4-0
6.	Duke	4-0
7.	Louisville	3-0
8.	Memphis	1-0
9.	Baylor	3-0
10.		2-1
11.	Wisconsin	3-0
12.	Xavier	3-0
13.	Alabama	5-0
14.	Kansas	1-1
15.	Michigan	3-0
16.		4-0
17.		2-1
18.	Vanderbilt	3-1
19.	Gonzaga	3-0
20.	California	3-0
21.	Missouri	3-0
22.	Florida State	4-0
23.	Arizona	4-1
24.	Mississippi State	4-1
25.	Texas A&M	3-1

Receiving Votes: Cleveland State, Michigan State, Creighton, Cincinnati, Washington, UNLV, Villanova, Temple, San Diego State, Saint Mary's, Oregon State, Kent State, Belmont, Saint Louis, Purdue, New Mexico State, Notre Dame, Long Beach State, Texas, Harvard, Illinois, Georgetown, Middle Tennessee, Minnesota, Marshall, West Virginia.

#### **ESPN/USA TODAY COACHES**

LJF	ESFIN/OSA TODAT COACITES				
1.	North Carolina	3-0			
2.	Kentucky	4-0			
3.	Ohio State	3-0			
4.	Connecticut	4-0			
5.	Syracuse	4-0			
6.	Duke	4-0			
7.	Louisville	3-0			
8.	Memphis	1-0			
9.	Florida	2-1			
10.	Baylor	3-0			
11.	Wisconsin	3-0			
12.	Xavier	3-0			
13.	Alabama	5-0			
14.	Kansas	1-1			
15.		3-0			
16.	Pittsburgh	2-1			
17.	Marquette	4-0			
18.	California	3-0			
19.	Gonzaga	3-0			
20.	Florida State	4-0			
21.	Missouri	3-0			
22.	Vanderbilt	3-1			
23.	Arizona	4-1			
24.	Texas A&M	3-1			
25.	Creighton	4-0			

Receiving Votes: Mississippi State, Purdue, Villanova, Texas, UNLV, Cincinnati, Northwestern, Temple, Cleveland State, Saint Louis, Michigan State, **George Mason**, Illinois, Long Beach State, San Diego State, Saint Mary's, Oklahoma State, Washington, **VIRGINIA**, Indiana, Marshall, Harvard, Notre Dame.

### 2011-12 Opponents in Bold

#### **CAVALIERS GET DEFENSIVE**

- Virginia is fourth in the nation in scoring defense at 46.0 ppg (as of 11/23)
- The Cavaliers have held each of their first five opponents under 60 points, the first time they have done that to open a season since 1948-49
- Virginia has held opponents under 20 points in a half three times this season, once more than all last season (two) and tying the entire 2009-10 season (three)
- UVa held three of its first five opponents to under 50 points, a feat it has done 10 times in the Tony Bennett era
- Virginia held Drexel to 35 points, the second lowest scoring total by a UVa opponent in the shot clock era
- South Carolina State's 25.5% shooting (13-51) was the lowest percentage allowed by UVa since Liberty shot 22.6% percent (12-53) against UVa in the 2005-06 season opener
- Virginia has held two opponents under 30% shooting this season (only accomplished the feat twice in the previous three seasons combined)
- It is the first time UVa has held multiple opponents under 30% shooting in the same season since 2005-06 (three times)

#### THEY CALL THEM FREE THROWS FOR A REASON

- UVa set a school record by going 19-for-19 from the free throw line against Winthrop
- The previous school record was 16-for-16 against South Carolina on Jan. 8, 1965
- It was the best free throw performance by an ACC team since Wake Forest shot an ACC-record 32-for-32 against North Carolina in 2005
- The Cavaliers lead the ACC in free throw shooting at 80.9% this season

#### **VIRGINIA PICKED FOURTH IN ACC**

- Virginia was selected fourth in the preseason poll at ACC Operation Basketball
- It was highest the Cavaliers were picked in the poll since 2001-02, when they were picked to finish third
- UVa has finished higher than its place in the preseason poll in each of the last three seasons
- North Carolina was the preseason favorite, followed by Duke, Florida State, Virginia, Miami, Virginia Tech, Clemson, NC State, Maryland, Georgia Tech, Wake Forest and Boston College

#### **SCOTT NAMED PRESEASON ALL-ACC**

- Senior forward Mike Scott was one of six players named to the preseason All-ACC team at ACC Operation Basketball
- He is the first Cavalier selected as preseason All-ACC since Sean Singletary in 2007-08

#### **EXPERIENCE COUNTS**

- Virginia opened the season with the roster having 256 career starts, which is the most among ACC schools
- The Cavaliers had seven players who made a start in their career prior to this season (Mike Scott-74, Sammy Zeglinski-55, Assane Sene-48, Jontel Evans-38, Joe Harris-25, KT Harrell-15, Akil Mitchell-1)

<b>CAREER STARTS ENTERING 2011-12</b>	
Virginia	256
Miami	249
Virginia Tech	188
North Carolina	184
NC State	166
Florida State	149
Clemson	142
Duke	130
Wake Forest	121
Georgia Tech	120
Maryland	99
Boston College	31

#### **70 IS A MAGIC NUMBER**

- Under Tony Bennett, Virginia is 19-2 when scoring at least 70 points
- The Cavaliers are 16-30 over the past three seasons when scoring under 70 points



#### **'HOOS BACK**

- 10 players return from last season's team that went 16-15 (7-9 ACC)
- The Cavaliers return 69.0% of scoring and 79.4% of rebounding from last season

#### AT JOHN PAUL JONES ARENA

- Virginia is 62-28 all-time at John Paul Jones Arena
- The Cavaliers went 11-6 at home last season

#### **CAVALIER DEBUTS**

- Malcolm Brogdon and James Johnson, along with walk-ons Rob Vozenilek and Angus Mitchell made their collegiate debuts in the season opener vs. SC State
- Brogdon had nine points, four assists and two rebounds in his debut
- Johnson had six points (6-8 FT) and three rebounds in his debut

#### **SCOTT DOUBLING IT UP**

- Mike Scott enters the game with 25 career double-doubles (T-5th in UVa history)
- He had six double-doubles in his 10 games last season before suffering a season-ending injury
- His 25 career doubles leads all active ACC players
- Scott had his first double-double of the season against Drexel (21 pts, 10 rebs)
- It was his fifth "20-10" game of his career (at least 20 points and 10 rebounds)

#### **SCOTT LEADS THE ACC**

• Mike Scott is the ACC active leader in points (1,037), rebounds (729) and doubledoubles (25)

#### **SCOTT JOINS 1,000 POINT CLUB**

- Mike Scott became the 43rd Cavalier to score 1,000 career points, reaching the milestone against TCU in the Virgin Islands
- He enters the game with 1,037 career points, 40th in Virginia history

#### **RETURN TO SENE-DER**

- Assane Sene ranks seventh in school history with 98 career blocks
- He led the Cavaliers last season with 39 blocks

#### **ZEGLINSKI FROM LONG RANGE**

• Sammy Zeglinski enters the game with 144 career 3-pointers, which ranks 10th in school history

#### **EVANS SHINES AGAINST WINTHROP**

- Jontel Evans scored a career-high 17 points against Winthrop
- He was 5-6 from the field, made a career-high two 3-pointers, and went 5-5 from the free throw line
- His previous career high was 11 points

#### JESPERSON TO REDSHIRT

- Freshman guard Paul Jesperson is expected to redshirt this season
- Virginia head coach Tony Bennett indicated that after Virginia's game with South Carolina State on Nov. 13

#### **FOUR SIGN WITH VIRGINIA**

- UVa signed four players to National Letters of Intent for the 2012 recruiting class
- The four players are 6-6 wing Justin Anderson of Spotsylvania, Va.; 6-0 guard Teven Jones of Kannapolis, N.C.; 6-8 forward Evan Nolte of Alpharetta, Ga.; and 6-11 post player Mike Tobey of Monroe, N.Y.

# **UVa Career Record Book**

1,150

1,131

1,104

1,071

1,037

1,511

1,115

929

859

799

787

786

765

761 **729** 

#### **POINTS** 36. Paul Adkins (1958-60) Devin Smith (2003-05) Adam Hall (1999-02) Gene Engel (1961-63) 40. Mike Scott (2008-pres.) **REBOUNDS** Ralph Sampson (1980-83) Travis Watson (2000-03) 3. Junior Burrough (1992-95) Bryant Stith (1989-92) 5. Steve Castellan (1976-79) 6. Ted Jeffries (1990-93) Chris Williams (1999-02) Norman Nolan (1995-98) Scott McCandlish (1970-72) Mike Scott (2008-pres.) **DOUBLE-DOUBLES**

1.	Ralph Sampson (1980-83)	84
2.	Travis Watson (2000-03)	54
3.	Scott McCandlish (1970-72)	29
4.	Norman Nolan (1995-98)	26
_		
5.	Mike Scott (2008-pres.)	25
5.	Mike Scott (2008-pres.) Norm Carmichael (1967-69)	<b>25</b> 25
5.		

#### **3-POINTERS**

8.	Donald Hand (1998-01) Todd Billet (2003-04)	156 156
7.	Adrian Joseph (2005-08)	158
6.	Devin Smith (2003-05)	161
5.	John Ćrotty (1988-91)	179
4.	J.R. Reynolds (2004-07)	221
3.	Sean Singletary (2005-08)	222
2.	Harold Deane (1994-97)	237
1.	Curtis Staples (1995-98)	413

### **BLOCKS**

١.	Raiph Sampson (1980-83)	462
2.	Chris Alexander (1993-96)	148
3.	Travis Watson (2000-03)	130
4.	Kris Hunter (1997-99)	126
5.	Jason Clark (2002-05)	112
6.	Steve Castellan (1976-79)	108
7.	Assane Sene (2009-pres.)	98
8.	Chris Williams (1999-02)	97
9.	Junior Burrough (1992-95)	96
	Tunji Soroye (2005-09)	96



# **Double Time**

#### DOUBLE-DOUBLES

	2011-12	Career
Mike Scott	1	25
Assane Sene	-	1

#### **DOUBLE-FIGURE SCORING GAMES**

	2011-12	Career
Mike Scott	4	55
Sammy Zeglinski	-	35
Joe Harris	4	20
KT Harrell	1	12
Jontel Evans	1	6
Assane Sene	1	5

#### **20-POINT SCORING GAMES**

	2011-12	Career
Mike Scott	1	7
Sammy Zeglinski	-	3
KT Harrell	-	1
Joe Harris	-	1

#### **DOUBLE-FIGURE REBOUNDING GAMES**

	2011-12	Career
Mike Scott	2	30
Assane Sene	-	9
Joe Harris	_	1

#### **DOUBLE-FIGURE ASSIST GAMES**

	2011-12	Career
Jontel Evans	-	1

# On The Line

#### **CONSECUTIVE MADE FREE THROWS**

		Season	Career
	Current	High	<u>High</u>
Harris	15	15	15
Scott	8	9	20
Johnson	6	6	6
Brogdon	3	8	8
Harrell	2	7	10
Zeglinski	2	2	16
Evans	1	5	6
Sene		6	9
Akil Mitchell		1	4

#### **AND ONES\***

	2011-12	Career
Scott	1	14
Harris	3	5
Evans	1	4
Sene	1	4
Harrell	-	4
Zealinski	_	4(1)

### (#) - number of four-point plays

\*Times making a basket when fouled and making the ensuing free throw too

#### **ON THE AIR**

- Virginia will have almost every game this season broadcast either on television or online
- All 16 ACC games and all 16 home games will be broadcast
- 13 games will be televised nationally by ESPN, ESPN2, ESPNU or FSN

#### McKAY PARTICIPATING IN "SHOTS FROM THE HEART"

- Associate Head Coach Ritchie McKay is participating in "Shots from the Heart", a project designed to raise awareness for the growing problem of heart disease
- College basketball coaches are competing against one another in a free throw shooting tournament, which benefits the American Heart Association
- The event also pays tribute to the late Skip Prosser who passed away on July 26, 2007 of a heart attack
- Last year, McKay reached the quarterfinals of the assistant coach bracket in the inaugural event
- McKay faces Ricky Yahn of Longwood in the round of 64 of this year's event

#### **UP NEXT**

- Virginia will host Michigan on Tuesday as part of the Big Ten/ACC Challenge
- Game time at John Paul Jones Arena is 7 p.m. and the game will be televised by FSPN2
- The Cavaliers haven't faced Michigan since a 102-65 loss to the eventual-NCAA Champion Wolverines in the Elite Eight of the 1989 NCAA Tournament
- Virginia is 6-5 all-time in the Challenge, including an 87-79 win at No. 15 Minnesota last season

# **Head Coach Tony Bennett**

#### THIRD SEASON AT VIRGINIA

Alma Mater: Green Bay '92 Hometown: Green Bay, Wisc.

#### **CAREER RECORD**

at Virginia	35-32	3 seasons
at Washington State	69-33	3 seasons
CARFFR	104-65	6 seasons

#### **AT VIRGINIA**

- First coach in UVa history to win his first three ACC games
- Recorded his 100th career win at Maryland in the 2010-11 regular season finale

#### AT WASHINGTON STATE

- 2007 National Coach of the Year
- Led the Cougars to the 2007 and 2008 NCAA Tournaments
- 2008 NCAA Šweet Sixteen
- $\bullet$  Led WSU to the highest ranking in school history (No. 4)

#### **PLAYING CAREER**

- · Played for his father, Dick Bennett, at Green Bay
- Two-time Mid-Continent Conference Player of the Year • Finished career as the all-time leading scorer in conference history with 2,285 points
- Still the NCAA career 3-point percentage leader at 49.7 percent
- 1992 Frances Pomeroy Naismith Award (best senior player under six-feet tall)
- 1992 GTE Academic All-American of the Year
- Played three seasons in the NBA with Charlotte Hornets (1992-95)
- One of 19 active Division I head coaches who played in the NBA





No.	Player	Pos.	Yr.	Ht.	Hometown	PPG	RBG	Other	Minutes
<b>0</b> •Sco	<b>Doug Browman (Brow-man)</b> red first career points (3) vs. South Carolina State	G	Jr.	5-11	Midlothian, Va.	1.5	0.5	1.0 stl	3.5
1	<b>Jontel Evans</b> eer-high 17 points vs. Winthrop	G	Jr.	5-11	Hampton, Va.	5.8	1.8	2.0 apg	25.6
<b>2</b> •201	<b>Paul Jesperson</b> 0-11 Wisconsin State Player of the Year - plans to redsl	<b>G</b> hirt this s	<b>Fr.</b> season	6-6	Merrill, Wis.				-
<b>4</b> • Wa	<b>Ryan Wright</b> lk-on transfer from Hamilton College, must sit out of g	<b>G</b> ames du	<b>So.</b> ie to NC		<b>Upper Marlboro, Md.</b> fer rules				-
<b>5</b> • Sev	<b>Assane Sene (Uh-Sahn Sen)</b> enth in Virginia history with 98 career blocks	C	Sr.	7-0	Saint-Louis, Senegal	6.6	3.6	1.0 blk	23.0
<b>11</b> • Joir	<b>Rob Vozenilek</b> ( <i>Voze-en-ah-leck</i> ) ned the program as a walk-on prior to the season	G	Fr.	6-2	Richmond, Va.	0.0	0.0		3.0
1 <b>2</b> • 94.7	<b>Joe Harris</b> 7% FT (18-19) this season	G	So.	6-6	Chelan, Wash.	12.4	3.2	2.4 apg	30.4
13 • 10t	<b>Sammy Zeglinski (Zuh-glin-ski)</b> h in UVa history with 144 career 3-pointers	G	Sr.	6-1	Philadelphia, Pa.	6.0	2.7	1.7 stl	20.7
<b>21</b> • Joir	Angus Mitchell ned the program as a walk-on prior to the season	F	Jr.	6-6	Houston, Texas	0.0	0.0	1.0 blk	1.0
<b>22</b> •201	<b>Malcolm Brogdon</b> 0-11 Georgia Mr. Basketball	G	Fr.	6-5	Norcross, Ga.	6.6	2.8	1.8 apg	23.0
<b>23</b> • AC€	Mike Scott Cactive leader in career points, rebounds and double-c	<b>F</b> doubles	Sr.	6-8	Chesapeake, Va.	14.8	10.0	1.6 apg	31.6
<b>24</b> ∙Sco	KT Harrell (Hair-ull) red in double figures 11 times during freshman seasor	G	So.	6-4	Montgomery, Ala.	6.4	1.6	1.8 apg	27.8
<b>25</b> ∙Had	<b>Akil Mitchell (Ah-keel)</b> d a career-high eight rebounds vs. Miami in last year's <i>i</i>	<b>F</b> ACC Tou	<b>So.</b> rnamen	<b>6-8</b>	Charlotte, N.C.	3.2	2.8	1.2 apg	18.4
<b>30</b> • Joir	Thomas Rogers ned the program as a walk-on	G	So.	6-6	Farmville, Va.	0.0	0.0	1.0 apg	4.0
32	Darion Atkins (Derry-on) It three triple-doubles in high school last season	F	Fr.	6-8	Clinton, Md.				
34	James Johnson d six points in collegiate debut vs. SC State	F	Fr.	6-9	Wildomar, Calif.	2.0	1.0	80% FT	6.0

**Head Coach:** 

**Associate Head Coach: Assistant Coaches:** 

**Director of Basketball Operations:** Asst. Dir. of Operations/Video Coordinator:

Strength and Conditioning Coach:

**Athletic Trainer:** 

Tony Bennett (Green Bay '92 / third season at Virginia) **Ritchie McKay** (Seattle Pacific '87 / third season at Virginia) Ron Sanchez (SUNY-Oneonta '97 / third season at Virginia) Jason Williford (Virginia '95 / third season at Virginia) **Brad Soucie** (Christian Heritage '91 / third season at Virginia) Ronnie Wideman (Washington State '06 / third season at Virginia)

Mike Curtis (Virginia '98 / third season at Virginia)

Ethan Saliba (Kansas '79 / 29th year at Virginia)

# Bios of Players Not in the Factbook

### **#21 ANGUS MITCHELL**

Jr • F • 6-6 • 205 • Houston, Texas (St. John's School)

#### **WORTH NOTING**

- · Joined the team as a walk-on prior to the start of the
- Earned All-Conference honors in basketball at St. John's School

#### **HIGH SCHOOL**

- Lettered three times in basketball at St. John's School for head coach Harold Baber

  • Team captain and earned All-Conference honors
- Lettered twice in football and once in baseball • Tight end in football and earned honorable mention All-Conference honors
- Outfielder in baseball

#### **PERSONAL**

- Angus Parker Mitchell
- Parents are Michele Follen and Rod Mitchell
- One younger brother (Calum), two older brothers
- (Clay and Brad) and an older sister (Larkin) · His father played football at Harvard
- National Merit semifinalist and an AP Scholar with Distinction
- On the Dean's List every semester at UVa
- Math and computer science major

### #4 RYAN WRIGHT

So • G • 5-10 • 150 • Upper Marlboro, Md. (Bullis School)

#### **WORTH NOTING**

- Joined the team as a walk-on prior to the start of the 2011-12 season
- Transferred to Virginia from Hamilton College (Clinton, N.Y.) where he played basketball last season
- Can practice with the team, but can not play in games for Virginia this season because of NCAA transfer rules

#### **HAMILTON COLLEGE (2010-11)**

· Lettered for head coach Tobin Anderson as a starting guard Named to the Liberty League All-Tournament Team and the Liberty League All-Rookie Team

#### **HIGH SCHOOL**

- Lettered three times in basketball for head coach Bruce Kelley at the Bullis School
- Earned All-Interstate Athletic Conference honors and was Received the Bullis School Coach's Award

#### **PERSONAL**

- Ryan Jordan Wright
- Parents are Rhonda and Marcellus Wright
- One older sister (Shatice) and one younger sister (Sydni)
- Bullis Upper School President as a senior

### **#11 ROB VOZENILEK**

Fr • G • 6-2 • 185 • Richmond, Va. (St., Christopher's)

#### **WORTH NOTING**

· Joined the team as a walk-on prior to the start of the 2011-12 season

#### HIGH SCHOOL

- · Lettered three times in basketball at St. Christopher's School for head coach Hamill Jones
- · Earned All-Conference honors, was the team's Most Valuable Player and was a team captain
- Lettered three times in football and lacrosse
- Scholar Athlete of the Year finalist by the Richmond Times-Dispatch

#### **PERSONAL**

- William Robert Vozenilek
- · Parents are Betty Baugh and Tom Vozenilek
- Two older brothers (Harrison and Alec), one younger brother (Charlie) and one younger sister (B.B.)
- His brother Alec is a member of the Virginia football team, his mother played tennis at North Carolina and his father played tennis at Pacific Lutheran
- · Earned high honors academically as a junior and senior at St. Christopher's School where he was a Student Council Representative and a Class Vice-President



# **The Last Time**

#### **VIRGINIA INDIVIDUALS**

- **Scored 30 points:** Mustapha Farrakhan (31) vs. Howard (1/4/11)
- Scored 40 points: Sean Singletary (41) at Miami (3/1/08)
- Two players with 20 points: Joe Harris (24) and Mustapha Farrakhan (23) at Minnesota (11/29/10)
- Three players with 20 points: Chris Williams (27), Roger Mason, Jr. (22) and Donald Hand (20) vs. Duke (1/5/00)
- Four players with 20 points: Chris Williams (23), Donald Hand (22), Adam Hall (21), and Travis Watson (20) vs. Georgetown (3/15/00)
- A player with back-to-back 25-point games: Sylven Landesberg, 26 at Georgia Tech (12/28/08), 25 vs. Xavier (1/3/09)
- One player scored in double figures: Mustapha Farrakhan (11) vs. Duke (2/16/11)
- Five players scored in double figures: Assane Sene (15), Joe Harris (14), Mustapha Farrakhan (13), Sammy Zeglinski (11), Jontel Evans (10), at Wake Forest (1/29/11)
- Six players scored in double figures: Sean Singletary (27), Adrian Joseph (13), Jamil Tucker (13), Mamadi Diane (12), Calvin Baker (11), Laurynas Mikalauskas (11), vs. Maryland (3/9/08)
- Seven players scored in double figures: Cornel Parker (20), Junior Burrough (15), Ted Jeffries (14), Cory Alexander (13), Jason Williford (12), Yuri Barnes (11) and Doug Smith (11) vs. Clemson (1/13/93)
- Had 15 rebounds: Mike Scott (15) vs. SC State (11/13/11)
- Had 20 rebounds: Travis Watson (20) vs. Wofford (1/2/03)
- Had 25 rebounds: Bob Mortell (25) vs. Washington & Lee (2/27/60)
- Two players with 10 rebounds: Sylven Landesberg (11) and Mike Scott (10) at Maryland (1/20/09)
- Three players with 10 rebounds: Yuri Barnes (13), Jason Willford (12) and Junior Burrough (11) vs. Rice (12/4/93)
- **Double-Double:** Mike Scott (21 pts, 10 rebs) vs. Drexel (11/19/11)
- Two players had a double-double: Adrian Joseph (23 pts, 11 rebs) and Mike Scott (10 pts, 13 rebs) at Penn (11/23/07)
- Three players had a double-double: Jason Williford (10 pts, 15 rebs), Ted Jeffries (23 pts, 10 rebs), and Cornel Parker (11 pts, 11 rebs) at William & Mary (1/25/93)
- **Double-Double with points and assists:** Sean Singletary (22 pts, 10 assts) vs. Old Dominion (3/24/08)
- **Triple-Double:** Ralph Sampson (15 pts, 22 rebs, 10 blks) vs. Old Dominion (12/29/79)
- Four Double-Doubles in a row: Mike Scott [5 in a row] (27 pts, 15 rebs) vs. Oklahoma (11/23/10), (16 pts, 10 rebs) vs. Wichita State (11/24/10), (17 pts, 12 rebs) at Minnesota (11/29/10), (21 pts, 13 rebs) at Virginia Tech (12/5/10), (10 pts, 13 rebs) vs. Radford (12/7/10)
- 20 points and 20 rebounds: Travis Watson (21 pts, 20 rebs) vs. Wofford (1/2/03)
- 10 assists: Jontel Evans (10) vs. Howard (1/4/11)
- 5 Blocked Shots: Assane Sene (5) at Boston College (1/19/11)
- **5 Steals:** Sammy Zeglinski (5) vs. Florida State (1/24/09)
- Led UVa in Points, Rebounds and Assists: Mike Scott (21 pts, 10 rebs, 2 assts) vs. Drexel (11/19/11)
- Hit a last second shot to win a game: Sean Singletary vs. Duke (2/1/07) [jumper with one second in 0T]; J.R. Reynolds vs. Loyola Marymount (12/23/04) [layup with 1.5 seconds in regulation]
- **Played every minute:** Sylven Landesberg (45) vs. Clemson (2/15/09)
- Played 40 or more minutes: Joe Harris (41) at Miami (2/5/11)

#### **VIRGINIA TEAM**

- Won in Overtime: vs. Clemson, 85-81 (2/15/09)
- Lost in Overtime: vs. Miami, 62-69 (3/10/11)
- **Played Two Overtimes:** vs. Maryland, L 89-92 (2/19/05)
- Played Three Overtimes: vs. Georgetown, L 111-115 (3/15/00)
- **Shot 70 percent for a Half:** 76.2% (16-21) vs. Howard 1st Half (1/4/11)
- **Shot 60 percent in a Game:** 66.7% (32-48) vs. Howard (1/4/11)
- Shot less than 30 percent in a Game: 28.6% (16-56) vs. Duke (2/16/11)
- Shot 90 percent from the free throw line: 100.0 % (19-19) vs. Winthrop (11/15/11)
- **Shot 50 percent from 3-point line:** 57.9% (11-19) at Miami (2/5/11)
- Shot less than 30 percent in a half: 23.5% (4-17) in 2nd Half vs. Drexel (11/19/11)
- Shot less than 20 percent in a half: 16.7% (4-24) in 2nd Half vs. Radford (12/7/10)
- Shot 55 percent or better and lost: 56.9% (29-51) vs. Duke (3/14/03)
- Attempted 50 FTs: 52 (made 34) vs. Howard (12/12/94)
- Made 30 FTs: 31 (36 att.) vs. Tennessee (3/18/07)
- Made 10 3-pt FGs: 10 vs. NC State (3/1/11)
- Failed to make a 3-pt FG: vs. Drake (11/21/11)
- Had 50 rebounds: 50 vs. North Carolina (1/15/09)
- Had 25 assists: 27 vs. Howard (11/21/01)
- Had 15 steals: 16 vs. NC State (2/24/08)
- **Had 10 blocks:** 10 at Virginia Tech (1/10/09)
- **Scored 50 pts in a half:** 58 at Minnesota, 2nd half (11/29/10)
- Scored 60 pts in a half: 60 vs. Gonzaga, 1st half (1/3/07)
- Scored 70 pts in a half: 70 vs. Coastal Carolina, 2nd half
- Scored 100 pts (ACC): 103 vs. Maryland (1/16/07)
- Scored 100 pts (non-conf): 107 vs. VMI (11/16/08)
- Scored under 20 pts in 1st half: 15 vs. lowa St (12/30/10)
- Scored under 20 pts in 2nd half: 16 vs. BC (2/26/11)
- Scored under 50 pts in a game: 49 vs. Drexel (11/19/11)

#### **OPPONENT INDIVIDUALS**

- Scored 30 points: Greivis Vasquez (30), Maryland (2/15/10)
- Scored 35 points: J.J. Redick (40), Duke (1/28/06)
- Scored 40 points: J.J. Redick (40), Duke (1/28/06)
- Scored 50 points: Len Chappell (50), Wake (2/12/62)
- **Two players with 20 points:** Kyle Singler (21) and Jon Scheyer (20), Duke (2/28/10)
- Three players with 20 points: Seth Curry (26), Kyle Ohman (26), Anthony Smith (21), Liberty (11/25/08)
- **Two players with 30 points:** Trevor Powell (31) and Tony Smith (31), Marquette (2/3/90)
- Five players scored in double figures: Isaiah Thomas (18), C.J. Wilcox (17), Abdul Gaddy (12), Terrence Ross (12), Justin Holiday (11), Washington (11/22/10)
- Six players scored in double figures: C.J. Harris (15), Ari Stewart (12), Travis McKie (12), J.T. Terrell (11), Ty Walker (11), Gary Clark (10), at Wake Forest (1/29/11)
- Seven players scored in double figures: Stanley Burrell (15), Drew Lavender (13), C.J. Anderson (12), B.J. Raymond (12), Josh Duncan (11), Charles Bronson (11), and Jason Love (10), at Xavier (1/3/08)
- **Double-Double:** Samme Givens (10 pts, 10 rebs), Drexel (11/19/11)
- Double-Double with points and assists: Eric Hayes (10 pts, 11 assts), at Maryland (1/20/09)

- Two players had a double-double: Donte Green (20 pts, 10 rebs) and Paul Harris (10 pts, 14 rebs), Syracuse (12/5/07)
- Had 15 rebounds: Jeff Allen (15), Virginia Tech (2/19/11)
- Had 20 rebounds: Tim Duncan (23), Wake (2/22/97)
- Had 10 assists: Eric Hayes (11), at Maryland (1/20/09)
- **5 Blocked Shots:** Jordan Williams (6), at Maryland (3/5/11)
- 5 Steals: Justin Holiday (6), Washington (11/22/10)
- **Hit a last second shot to win a game:** Deron Washington of Virginia Tech (1/16/08) [0.0 seconds in overtime]

#### **OPPONENT TEAM**

- Shot less than 30 percent in a Game: 25.9% (14-54) Drexel (11/19/11)
- Shot less than 30 percent in a Game (ACC): 29.0% (20-69), Wake Forest (2/24/96)
- Shot 60 percent in a Game: 63.8% (37-58), at Xavier (1/3/08)
- **Shot 55 percent or better and lost:** 55.3% (26-47), Cleveland State (11/25/09)
- Scored 100 pts: 106, Washington (11/22/10)
- Scored 60 pts in a half: 60, at Miami, 2nd half (3/1/08)
- Scored under 20 pts in 1st half: 15, Drake (11/21/11)
- Scored under 20 pts in 2nd half: 19, NC State (2/3/10)
- Scored under 50 pts in a game: 35, Drexel (11/19/11)
- Had 25 assists: 27, at Xavier (1/3/08)
- Had 15 steals: 15, VMI (11/16/08)
- Had 10 blocks: 10 at Maryland (3/5/11)
- Failed to make a 3-pt FG: vs. Arizona State (11/27/99)





# **John Paul Jones Arena Records**

### **VIRGINIA PLAYERS**

Points: 40, I.R. Revnolds vs. Wake Forest, 1/21/07 Most 1st Half Points: 23, Sean Singletary vs. Virginia Tech, 1/16/08 **Most 2nd Half Points:** 26, Sylven Landesberg vs. Boston College, 2/4/09 18, Mike Scott Rebounds: vs. VMI, 11/16/08 Field Goals: 13, Sylven Landesberg vs. Boston College, 2/4/09 23, Sylven Landesberg **Field Goal Attempts:** vs. Boston College, 2/4/09 Field Goal Pct.: 1.000 (6-6), Sammy Zeglinski vs. Clemson, 2/15/09 3-Point Field Goals: 8, Mustapha Farrakhan vs. Howard, 1/4/11 3-Point FG Attempts: 12, Sean Singletary vs. Gonzaga, 1/3/07 12, Sean Singletary vs. Georgia Tech, 2/24/07 3-Point FG Pct.: 1.000 (3-3), Sammy Zeglinski vs. Clemson, 2/15/09 (3-3), KT Harrell vs. Radford , 12/7/10 Free Throws Made: 14, Sean Singletary vs. Hampton, 12/16/06 14, Sylven Landesberg vs. Florida State, 1/24/09 Free Throw Attempts: 16, Sean Singletary vs. Hampton, 12/16/06 1.000 (14-14), Sylven Landesberg FT Pct.: vs. Florida State, 1/24/09 Assists: 10, three times by Sean Singletary last vs. Old Dominion, 3/24/08 10, Jontel Evans vs. Howard, 1/4/11 Steals: 7, Sean Singletary vs. NC State, 2/24/08 Blocks: 5. Assane Sene vs. Hampton, 12/23/09

### **VIRGINIA TEAM**

**Most Points:** 108 vs. Gonzaga, 1/3/07 41 vs. Duke, 2/16/11 **Fewest Points:** Most 1st Half: 60 vs. Gonzaga, 1/3/07 Fewest 1st Half: 15, vs. Iowa State, 12/30/10 Most 2nd Half: 57 vs. Arizona, 11/12/06 Fewest 2nd Half: 15 vs. Duke, 2/16/11 54 vs. UMES, 11/26/06 Rebounds: Field Goals: 43 vs. VMI, 11/16/08 Field Goal Attps.: 82 vs. UNC, 1/15/09 Field Goal Pct.: .667 (32-48) vs. Howard, 1/4/11 18 vs. Gonzaga, 1/3/07 3-Pt. FG: 3-Pt. FG Attempts: 36 vs. Georgia Tech, 1/27/08 .667 (10-15) 3-Point FG Pct.: vs. Georgia Tech, 1/22/11 39 vs. Maryland, 1/16/07 Free Throws: FT Attempted: 49 vs. Maryland, 1/16/07 Free Throw Pct.: 1.000 (19-19) vs. Winthrop, 11/15/11 24 vs. Howard, 11/14/07 Assists: 24 vs. VMI, 11/16/08 16 vs. NC State, 2/24/08 **Steals:** 12 vs. Longwood, 2/13/07 Blocks: 21 vs. Longwood, 12/7/07 Most Turnovers: 21 vs. Hampton, 12/19/07 **Fewest Turnovers:** 6 vs. Boston Coll., 1/19/08

# **OPPONENT PLAYERS**

Points. 32, K.C. Rivers Clemson, 2/7/08 32, Talor Battle Penn State, 11/30/09 Most 1st Half Points: 17, four times Last by Elijah Millsap UAB, 12/30/09 Most 2nd Half Points: 28, Talor Battle Penn State, 11/30/09 Rebounds: 16, Al Thornton Florida State, 2/17/07 Field Goals: 13, Elijah Millsap UAB, 12/30/09 Field Goal Attempts: 24, Malcolm Delaney Virginia Tech, 1/28/10 .875 (7-8), Ahmed Grant Field Goal Pct.: UNC Wilmington, (1/18/10) 3-Point Field Goals: 8, K.C. Rivers Clemson, 2/7/08 3-Pt. FG Attempts: 15, Malcolm Delaney Virginia Tech, 2/19/11 3-Pt. FG Pct.: 1.000 (5-5), Tony Dukes USC Upstate, 11/15/10 Free Throws Made: 15, Tyler Hansbrough North Carolina, 1/15/09 FT Attempted: 17, Tyler Hansbrough North Carolina, 1/15/09 FT Pct.: 1.000 (8-8), Tyrese Rice Boston College, 2/4/09 1.000 (8-8), Sean Mosley Maryland, 3/6/10 Assists: 11, Cliff Hammonds Clemson, 2/7/08 Steals: 5, Jon Scheyer Duke, 2/28/10 **Blocks:** 6, Eric Hall Radford, 11/21/08

# **OPPONENT TEAM**

Fewest Turnovers:

**Most Points:** 97, VMI, 11/16/08 37, NJIT, 12/21/09 **Fewest Points:** Most 1st Half: 50, North Carolina, 1/15/09 Fewest 1st Half: 13, Clemson, 2/2/11 Most 2nd Half: 61, Gonzaga, 1/3/07 Fewest 2nd Half: 18, NJIT, 12/21/09 Rebounds: 47, Virginia Tech, 1/16/08 North Carolina, 1/15/09 Field Goals: 37, VMI, 11/16/08 Field Goal Attps.: 79, VMI, 11/16/08 Field Goal Pct.: .566 (30-53) Liberty, 11/25/08 3-Pt. FG: 16, Clemson, 2/7/08 3-Pt. FG Attempts: 39, Hartford, 12/30/07 3-Point FG Pct.: .615 (16-26) Clemson, (2/7/08 26, Boston College, 2/4/09 Free Throws: FT Attempted: 31, Boston College, 2/4/09 Free Throw Pct.: .944 (17-18) American, 12/28/06 22, Clemson, 2/7/08 Assists: 15, VMI, 11/16/08 Steals: Blocks: 10, Radford, 11/21/08 North Carolina, 1/15/09 Most Turnovers: 25, NC State, 2/24/08

6, Miami, 2/3/07

# RECORD AT JPJA

2006-07 to present 90 games ...... 62-28

### LONGEST WIN STREAK

#### 12 games

from 1/16/07 vs. Maryland through 11/27/07 vs. Northwestern

# LONGEST LOSING STREAK

#### 4 games

from 2/6/10 vs. Wake Forest through 3/6/10 vs. Maryland

# MISCELLANEOUS

**Biggest Comeback:** 19 points

vs. Arizona, 11/12/06

Biggest Lead Given up in a Loss:14 points

vs. Bradley, 3/26/08

**Largest Lead:** 45 points

vs. Northwestern, 11/27/07

**Biggest Deficit:** 38 points

vs. Clemson, 2/7/08

Largest Margin of Victory: 42 points,

vs. Northwestern, 11/27/07

**Largest Margin of Defeat:** 31 points,

vs. Clemson, 2/7/08

Overtime Games (Record): 6 (2-4) Last: 61-64 loss vs. Wake Forest, 2/6/10



Junior • Guard • 5-11 • 176 • Midlothian, Va. • Montrose Christian

#### **2011-12 SEASON:**

**2011-12 GAME-BY-GAME:** 

FG-FGA

1-2

0-0

3FG-3FGA

1-2

0-0

FT-FTA

0-0

0-0

Off-Def

0-1

0-0

Total

TO

0 0 0 Min Pts

GP-GS

1-0

2-0

DNP DNP

DNP

**Opponent** 

SC State

vs. TCU

vs. Drexel

vs. Drake

Winthrop

- Had three points (first career points), two steals and a rebound vs. South Carolina State
- In his third season as a walk-on member of the team

#### **SINGLE GAME BESTS**

POINTS Season:

3 vs. SC State (11/13/11) Career: 3 vs. SC State (11/13/11)

ACC:

 REBOUNDS

 Season:
 1 vs. SC State (11/13/11)

 Career:
 1 vs. NJIT (12/21/09), SC State (11/13/11)

FG MADE Season: Season: 1 vs. SC State (11/13/11)
Career: 1 vs. SC State (11/13/11)

 FG ATTEMPTS

 Season:
 2 vs. SC State (11/13/11)

 Career:
 2 vs. SC State (11/13/11)

ACC:

**3 PT FG MADE**Season: 1 vs. SC State (11/13/11)

Career: 1 vs. SC State (11/13/11)

ACC:

**3 PT FG ATTEMPTS Season:** 2 vs. SC State (11/13/11) **Career:** 2 vs. SC State (11/13/11)

FT MADE

Season: --Career: ACC:

**FT ATTEMPTS** 

Season: Career: ACC:

ASSISTS Season: Career: ACC:

**TURNOVERS** 

Season:

1 vs. Hampton (12/23/09) Career:

ACC:

**BLOCKS** Season: Career:

ACC:

STEALS Season: 2 vs. SC State (11/13/11) Career: 2 vs. SC State (11/13/11)

**MINUTES** 

Season: Career: 6 vs. SC State (11/13/11) 6 vs. SC State (11/13/11) 1 at North Carolina (1/31/10) ACC:

CAREE	R STAT	ISTICS														
Year	G-GS	Min-Avg.	FG-FGA	Pct.	3FG-3FGA	Pct.	FT-FTA	Pct.	Off-Def.	Reb-Avg.	PF-DQ	Ast	TO	Blk	Stl	Pts-Avg
2009-10	4-0	7-1.8	0-0	.000	0-0	.000	0-0	.000	0-1	1-0.3	2-0	0	1	0	0	0-0.0
ACC	1-0	1-1.0	0-0	.000	0-0	.000	0-0	.000	0-0	0-0.0	0-0	0	0	0	0	0-0.0
2010-11	0-0	0-0.0										-	-	-	-	
ACC	0-0	0-0.0										-	-	-	-	
2011-12	2-0	7-3.5	1-2	.500	1-2	.500	0-0	.000	0-1	1-0.5	2-0	0	0	0	2	3-1.5
ACC												-	-	-	-	
CAREER	6-0	14-2.3	1-2	.500	1-2	.500	0-0	.000	0-2	2-0.3	4-0	0	1	0	2	3-0.5
ACC	1-0	1-1.0	0-0	.000	0-0	.000	0-0	.000	0-0	0-0.0	0-0	0	0	0	0	0-0.0



#### Junior • Guard • 5-11 • 188 • Hampton, Va. • Bethel

#### 2011-12 SEASON:

**2011-12 GAME-BY-GAME:** 

FG-FGA

4-5

5-6

1-4

0-0

0-2

3FG-3FGA

0-0

2-2

1-2

0-0

0-1

FT-FTA

0-0

5-5

0-1

0-0

1-2

Off-Def

0-3

1-1

1-1

0-2

0-0

Total

3

2

2

2

0

2 0

5 0

1

3

GP-GS

1-1

2-2

3-3

4-4

5-5

Opponent |

SC State

vs. TCU

vs. Drexel

vs. Drake

Winthrop

- Scored a career-high 17 points (5-6 FG, 2-2 3FG, 5-5 FT) vs. Winthrop
- Had eight points (4-5 FG), three assists and three rebounds vs. South Carolina State

#### **SINGLE GAME BESTS**

**POINTS** 

17 vs. Winthrop (11/15/11) 17 vs. Winthrop (11/15/11) 11 vs. North Carolina (1/8/11) Season: Career: ACC:

**REBOUNDS** 

3 vs. SC State (11/13/11) 7 vs. Miami (1/16/10) 7 vs. Miami (1/16/10) Season: Career: ACC:

**FG MADE** 

5 vs. Winthrop (11/15/11) Season:

Career:

5 on three occasions 5 vs. UNC (1/8/11), at Wake (1/29/11) ACC:

FG ATTEMPTS Season: 6 vs.

6 vs. Winthrop (11/15/11) Career: 14 at Boston College (1/19/11) ACC: 14 at Boston College (1/19/11)

**3 PT FG MADE**Season: 2 vs. Winthrop (11/15/11)
Career: 2 vs. Winthrop (11/15/11) 1 on four occasions

**3 PT FG ATTEMPTS**Season: 2 vs. Winthrop (11/15/11), TCU (11/18/11)

Career: 3 vs. Virginia Tech (2/19/11)

3 vs. Virginia Tech (2/19/11) ACC:

**FT MADE** 

Min Pts

29

25

4 23

2

4

2

0

8

17

3 18

0

5 vs. Winthrop (11/15/11) 5 vs. Winthrop (11/15/11) Season: Career: ACC: 3 on three occasions

FT ATTEMPTS Season: 5 vs. 5 vs. Winthrop (11/15/11) Career: 8 vs. Wichita State (11/24/10) ACC: 6 vs. Georgia Tech (1/22/11)

ASSISTS Season: 3 vs. SC State (11/13/11), TCU (11/18/11)

Career: 10 vs. Howard (1/4/11) ACC: 7 at Georgia Tech (2/23/11)

TURNOVERS Season: 5 vs

5 vs. TCU (11/18/11)

6 vs. Washington (11/22/10) 5 at Florida State (2/12/11) Career: ACC:

**BLOCKS** 

1 vs. SC State (11/13/11) Season: Career: 1 on four occasions 1 vs. Duke (2/28/10) ACC:

STEALS Season: 2 vs. TCU (11/18/11) Career: 3 on nine occasions ACC: 3 on three occasions

MINUTES Season:

33 vs. Drake (11/21/11) Career: 37 at Stanford (11/18/10) ACC: 35 vs. Clemson (2/2/11)

CAREE	R STAT	ISTICS														
Year	G-GS	Min-Avg.	FG-FGA	Pct.	3FG-3FGA	Pct.	FT-FTA	Pct.	Off-Def.	Reb-Avg.	PF-DQ	Ast	TO	Blk	Stl	Pts-Avg
2009-10	31-11	512-16.5	31-84	.369	2-12	.167	9-16	.563	6-40	46-1.5	55-1	60	27	1	34	73-2.4
ACC	16-10	287-17.9	14-53	.264	0-7	.000	6-12	.500	5-18	23-1.4	34-1	31	13	1	19	34-2.1
2010-11	31-27	846-27.3	71-182	.390	5-14	.357	31-52	.596	13-60	73-2.4	72-0	109	58	2	40	178-5.7
ACC	16-14	432-27.0	39-108	.361	4-9	.444	11-18	.611	6-31	<i>37-2.3</i>	39-0	52	25	0	18	93-5.8
2011-12	5-5	128-25.6	10-17	.588	3-5	.600	6-8	.750	2-7	9-1.8	15-0	10	13	1	5	29-5.8
ACC												-	-	-	-	
CAREER	67-43	1486-22.2	112-283	.396	10-31	.323	46-76	.605	21-107	128-1.9	142-1	179	98	4	79	280-4.2
ACC	32-24	719-22.5	53-161	.329	4-16	.250	17-30	.567	11-49	60-1.9	73-1	83	38	1	37	127-4.0

# **PAUL JESPERSON**

#2



Freshman • Guard • 6-6 • 197 • Merrill, Wis. • Merrill

#### **2011-12 SEASON:**

 $\bullet$  Plans to redshirt the 2011-12 season

# 2011-12 GAME-BY-GAME:

<b>Z</b> V I I - I		L-DI-01	~!VIE.										
<b>Opponent</b>	GP-GS	FG-FGA	3FG-3FGA	FT-FTA	Off-Def	Total	Α	TO	Blk	Stl	PF	Min	Pts
SC State	DNP												
Winthrop	DNP												
vs. TCU	DNP												
vs. Drexel	DNP												
vs. Drake	DNP												

### **SINGLE GAME BESTS**

POINTS	
Season:	
Career:	
ACC:	
	D.C.
REBOUN	
Season:	
Career: ACC:	
ACC:	
FG MADI	<b>=</b>
Season:	
Career:	
ACC:	
FG ATTE	MPTS
Season:	
Career:	
ACC:	
3 PT FG I	
Season:	
Career:	
ACC:	
2 DT EG /	ATTEMPTS
Season:	
Career:	
ACC:	
Acc.	
FT MADE	
Season:	<del>-</del>
Career:	
ACC:	
FT ATTE	MPTS
Season:	
Career:	
ACC:	
ASSISTS	
Season:	
Career:	<del></del>
ACC:	
/100.	
TURNOV	ERS
Season:	
Career:	
ACC:	
BLOCKS	
Season:	
Career:	 
ACC:	<del></del>
STEALS	
Season:	
Career:	
ACC:	
MINITE	•
MINUTE:	<u></u>
Season: Career:	
ACC:	

Year	G-GS	Min-Avg.	FG-FGA	Pct.	3FG-3FGA	Pct.	FT-FTA	Pct.	Off-Def.	Reb-Avg.	PF-DQ	Ast	TO	Blk	Stl	Pts-Avg
2011-12	0-0	0-0.0										-	-	-	-	
ACC												-	-	-	-	
CAREER	0-0	0-0.0										-	-	-	-	
ACC												_	_	_	_	





Senior • Center • 7-0 • 239 • Saint-Louis, Senegal • South Kent Prep

#### 2011-12 SEASON:

- Enters the game ranked seventh in Virginia history with 98 career blocks
- Had four points, five rebounds and four blocks vs. Drexel
- Had 10 points (3-4 FG, 4-4 FT) and three rebounds vs, Winthrop
- Had seven points and five rebounds vs. South Carolina State

# **POINTS**

Season:

**SINGLE GAME BESTS** 

10 vs. Winthrop (11/15/11) 15 at Wake (1/29/11), at Md. (3/5/11) 15 at Wake (1/29/11), at Md. (3/5/11) Career: ACC:

**REBOUNDS Season:** 5 vs. SC State (11/13/11), Drexel (11/19/11)

Career: 15 vs. Maryland (1/27/11) ACC: 15 vs. Maryland (1/27/11)

FG MADE Season: 3 on three occasions 7 at Maryland (3/5/11) Career: ACC: 7 at Maryland (3/5/11)

**FG ATTEMPTS** 

6 vs. SC State (11/13/11) 10 at Wake Forest (1/29/11) 10 at Wake Forest (1/29/11) Season: Career: ACC:

3 PT FG MADE Season: --Career: ACC:

3 PT FG ATTEMPTS Season: --

Career: ACC:

FT MADE

4 vs. Winthrop (11/15/11) Season: Career: 7 at Minnesota (11/29/10) 3 on three occasions

**FT ATTEMPTS** 

4 vs. Winthrop (11/15/11), TCU (11/18/11) 8 at Minn (11/29/10), at Wake (1/29/11) Season: Career: ACC:

8 at Wake Forest (1/29/11)

ASSISTS Season: Career: 1 vs. Drexel (11/19/11) 2 vs. Auburn (12/20/08) ACC: 1 on four occasions

**TURNOVERS** 

2 vs. TCU (11/18/11) 6 vs. Maryland (1/27/11) 6 vs. Maryland (1/27/11) Career: ACC:

**BLOCKS** 

Season: 4 vs. Drexel (11/19/11)

5 vs. Hampton (12/23/09), at BC (1/19/11) 5 at Boston College (1/19/11) Career:

ACC:

STEALS Season:

3 vs. Drake (11/21/11) Career: 3 vs. Drake (11/21/11)

ACC: 2 at FSU (2/12/11), at GT (2/23/11)

**MINUTES** 

Season: Career: 33 vs. Drexel (11/19/11) 34 at Maryland (3/5/11) 34 at Maryland (3/5/11) ACC:

2011-12 GAME-BY-GAME:													
Opponent	GP-GS	FG-FGA	3FG-3FGA	FT-FTA	Off-Def	Total	Α	TO	Blk	Stl	PF	Min	<u>Pts</u>
SC State	1-1	3-6	0-0	1-1	1-4	5	0	1	0	1	2	19	7
Winthrop	2-2	3-4	0-0	4-4	0-3	3	0	1	1	0	2	26	10
vs. TCU	3-3	1-2	0-0	3-4	2-2	4	0	2	0	0	4	19	5
vs. Drexel	4-4	2-5	0-0	0-0	2-3	5	1	1	4	0	4	33	4
vs. Drake	5-5	3-5	0-0	1-2	1-0	1	0	1	0	3	3	18	7

CAREE	R STAT	ISTICS														
Year	G-GS	Min-Avg.	FG-FGA	Pct.	3FG-3FGA	Pct.	FT-FTA	Pct.	Off-Def.	Reb-Avg.	PF-DQ	Ast	TO	Blk	Stl	Pts-Avg
2008-09	22-16	381-17.3	25-65	.385	0-0	.000	6-21	.286	36-65	101-4.6	61-2	6	18	35	0	56-2.5
ACC	14-12	245-17.5	15-42	.357	0-0	.000	1-8	.125	24-36	60-4.3	35-1	0	12	20	0	31-2.2
2009-10	25-5	316-12.6	14-42	.333	0-0	.000	11-18	.611	27-63	90-3.6	50-1	4	13	19	4	39-1.6
ACC	14-2	176-12.6	4-15	.267	0-0	.000	4-5	.800	13-33	46-3.3	32-0	2	9	5	2	12-0.9
2010-11	31-27	697-22.5	59-112	.527	0-0	.000	39-70	.557	62-109	171-5.5	91-1	3	35	39	10	157-5.1
ACC	16-16	437-27.3	45-75	.600	0-0	.000	22-46	.478	38-71	109-6.8	51-1	2	25	27	7	112-7.0
2011-12	5-5	115-23.0	12-22	.545	0-0	.000	9-11	.818	6-12	18-3.6	15-0	1	6	5	4	33-6.6
<u>ACC</u>												-	-	-	-	
CAREER	83-53	1509-18.2	110-241	.456	0-0	.000	65-120	.542	131-249	380-4.6	217-4	14	72	98	18	285-3.4
ACC	44-30	858-19.5	64-132	.485	0-0	.000	27-59	.458	75-140	215-4.9	118-2	4	46	52	9	155-3.5





#### Sophomore • Guard • 6-6 • 211 • Chelan, Wash. • Chelan

#### 2011-12 SEASON:

- Has scored in double figures in four games this season
- Had 18 points vs. Drake
- Had 12 points vs. Drexel
- Had 13 points, six rebounds and three assists vs. TCU
- Had 13 points, six rebounds and tied a career high with four assists vs. South Carolina State

#### **2011-12 GAME-BY-GAME:** GP-GS FG-FGA 3FG-3FGA FT-FTA Off-Def Total Min Pts Opponent SC State 1-1 4-10 3-8 1-5 26 13 2-2 6 0 0 Winthrop 2-2 2-10 2-8 0-0 0-2 2 0 0 35 2 2 6 5-6 vs. TCU 3-3 3-9 2-6 0-6 3 0 0 26 6 0 13 5-5 30 vs. Drexel 4-4 3-6 1-3 0-1 0 12 1 1 2 6-6 5-5 6-11 0-1 35 vs. Drake 0-2 18

#### **SINGLE GAME BESTS**

POINTS Season:

18 vs. Drake (11/21/11) Career: 24 at Minnesota (11/29/10) ACC: 19 vs. NC State (3/1/11)

**REBOUNDS** 

**Season:** 6 vs. SC State (11/13/11), TCU (11/18/11) Career: 10 vs. Boston College (2/26/11) ACC: 10 vs. Boston College (2/26/11)

FG MADE

Season:

6 vs. Drake (11/21/11) 8 vs. Wash (11/22/10), at Minn (11/29/10) Career: ACC: 6 at Miami (2/5/11), at FSU (2/12/11)

**FG ATTEMPTS** 

Season:

11 vs. Drake (11/21/11) 14 vs. Radford (12/7/10), at FSU (2/12/11) Career:

14 at Florida State (2/12/11) ACC:

**3 PT FG MADE** Season: 3 vs.

3 vs. SC State (11/13/11) 5 vs. Howard (1/4/11) Career: ACC: 4 on four occasions

3 PT FG ATTEMPTS Season: 8 vs. SC Sta

8 vs. SC State (11/13/11), Winthrop (11/15/11)

Career: 10 vs. Radford (12/7/10)

9 at FSU (2/12/11), at GT (2/23/11) ACC:

**FT MADE** 

6 vs. Drake (11/21/11) Season: 7 vs. NC State (3/1/11) Career: ACC: 7 vs. NC State (3/1/11)

**FT ATTEMPTS** 

6 vs. TCU (11/18/11), Drake (11/21/11) 7 vs. NC State (3/1/11) Season: Career:

ACC: 7 vs. NC State (3/1/11)

4 vs. SC State (11/13/11)

ASSISTS Season: Career: 4 vs. Iowa St (12/30/10), SC State (11/13/11)

3 vs. NC State (3/1/11) ACC:

**TURNOVERS** 

Season: 3 vs. Drake (11/21/11) Career: 3 on eight occasions ACC: 3 on three occasions

**BLOCKS** 

Season: Career: 2 vs. LSU (1/2/11) ACC: 1 on seven occasions

STEALS Season:

1 on three occasions Career: 4 vs. Miami (3/10/11)

3 at Miami (2/5/11), vs. VT (2/19/11)

ACC:

**MINUTES** 

Season: Career: 35 vs. Winthrop (11/15/11), Drake (11/21/11) 41 at Miami (2/5/11) 41 at Miami (2/5/11) ACC:

CAREE	R STAT	ISTICS														
Year	G-GS	Min-Avg.	FG-FGA	Pct.	3FG-3FGA	Pct.	FT-FTA	Pct.	Off-Def.	Reb-Avg.	PF-DQ	Ast	TO	Blk	Stl	Pts-Avg
2010-11	31-25	910-29.4	107-256	.418	65-156	.417	44-58	.759	35-100	135-4.4	69-2	39	49	11	27	323-10.4
ACC	16-13	512-32.0	55-140	.393	39-93	.419	30-39	.769	18-63	81-5.1	35-2	22	25	6	13	179-11.2
2011-12	5-5	152-30.4	18-46	.391	8-27	.296	18-19	.947	1-15	16-3.2	8-0	12	6	0	3	62-12.4
ACC												-	-	-	-	
CAREER	36-30	1062-29.5	125-302	.414	73-183	.399	62-77	.805	36-115	151-4.2	77-2	51	55	11	30	385-10.7
ACC	16-13	512-32.0	55-140	.393	39-93	.419	30-39	.769	18-63	81-5.1	35-2	22	25	6	13	179-11.2





#### 2011-12 SEASON:

- · Missed the first two games this season due to injury
- One of two fifth-year seniors on the team (Mike Scott)
- Enters the game 10th in school history with 144 career 3-pointers
- Had eight points and five rebounds vs. Drexel

2011-12	2 GAM	E-BY-G	AME:										
Opponent	GP-GS	FG-FGA	3FG-3FGA	FT-FTA	Off-Def	Total	Α	TO	Blk	Stl	PF	Min	<u>Pts</u>
SC State	DNP												
Winthrop	DNP												
vs. TCU	1-0	2-2	2-2	0-1	0-0	0	1	1	0	0	0	21	6
vs. Drexel	2-0	2-7	1-4	3-4	0-5	5	0	2	0	2	0	22	8
vs. Drake	3-0	1-3	0-1	2-3	0-3	3	1	1	0	3	4	19	4

#### **SINGLE GAME BESTS**

**POINTS** 

Season: 8 vs. Drexel (11/19/11) Career: 25 at Maryland (3/5/11) ACC: 25 at Maryland (3/5/11)

REBOUNDS Season: 5 vs. Drexel (11/19/11) Career: 8 on three occasions

ACC: 8 at NCSU (1/9/10), at Clemson (2/20/10)

FG MADE Season:

2 vs. TCU (11/18/11), Drexel (11/19/11) 8 vs. Liberty (11/25/08), vs. BC (3/11/10) 7 at FSU (2/12/11), at Md. (3/5/11) Career: ACC:

**FG ATTEMPTS** 

7 vs. Drexel (11/19/11) Season: 16 at Florida State (2/12/11) 16 at Florida State (2/12/11) Career: ACC:

3 PT FG MADE Season: 2 vs.

2 vs. TCU (11/18/11) 6 vs. Liberty (11/25/08), at Md. (3/5/11) Career: ACC:

6 at Maryland (3/5/11)

3 PT FG ATTEMPTS Season: 4 vs. Drexe

4 vs. Drexel (11/19/11) Career: 11 at Florida State (2/12/11) ACC: 11 at Florida State (2/12/11)

FT MADE

3 vs. Drexel (11/19/11) Season: Career: 5 at Maryland (3/5/11) ACC: 5 at Maryland (3/5/11)

**FT ATTEMPTS** 

4 vs. Drexel (11/19/11) 8 vs. Florida State (1/24/09) Season: Career: ACC: 8 vs. Florida State (1/24/09)

ASSISTS Season: Career: 1 vs. TCU (11/18/11), Drake (11/21/11) 8 at Virginia Tech (1/10/09) 8 at Virginia Tech (1/10/09) ACC:

**TURNOVERS** 

2 vs. Drexel (11/19/11) 6 vs. Clemson (2/15/09) 6 vs. Clemson (2/15/09) Career: ACC:

**BLOCKS** Season:

Career: 3 at Miami (2/5/11) ACC: 3 at Miami (2/5/11)

STEALS Season:

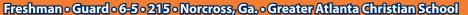
3 vs. Drake (11/21/11) Career: 5 vs. Florida State (1/24/09) ACC: 5 vs. Florida State (1/24/09)

**MINUTES** 

Season: Career: 22 vs. Drexel (11/19/11) 40 vs. Virginia Tech (1/28/10) 40 vs. Virginia Tech (1/28/10) ACC:

CAREE	R STAT	ISTICS														
Year	G-GS	Min-Avg.	FG-FGA	Pct.	3FG-3FGA	Pct.	FT-FTA	Pct.	Off-Def.	Reb-Avg.	PF-DQ	Ast	TO	Blk	Stl	Pts-Avg
2007-08	8-0	62-7.8	3-12	.250	1-7	.143	0-2	.000	3-6	9-1.1	8-0	15	9	1	3	7-0.9
ACC																
2008-09	28-15	669-23.9	82-213	.385	33-105	.314	20-35	.571	9-57	66-2.4	68-2	84	70	2	36	217-7.8
ACC	16-7	362-22.6	32-101	.317	12-56	.214	6-16	.375	6-27	33-2.1	33-0	44	37	0	18	82-5.1
2009-10	31-29	899-29.0	94-252	.373	61-162	.377	27-34	.794	12-107	119-3.8	63-0	80	57	8	38	276-8.9
ACC	16-14	461-28.8	38-128	.297	24-83	.289	15-18	.833	6-61	67-4.2	30-0	41	23	3	14	115-7.2
2010-11	24-11	614-25.6	63-177	.356	46-119	.387	16-28	.571	10-64	74-3.1	44-1	54	29	4	32	188-7.8
ACC	16-9	444-27.8	45-123	.366	34-78	.436	13-19	.684	8-44	52-3.3	33-1	42	18	3	22	137-8.6
2011-12	3-0	62-20.7	5-12	.417	3-7	.429	5-8	.625	0-8	8-2.7	4-0	2	4	0	5	18-6.0
ACC												-	-	-	-	
CAREER	94-55	2306-24.5	247-666	.371	144-400	.360	68-107	.636	34-242	276-2.9	187-3	235	169	15	114	706-7.5
ACC	48-30	1267-26.4	115-352	.327	70-217	.323	34-53	.642	20-132	152-3.2	96-1	127	<i>7</i> 8	6	54	334-7.0







#### 2011-12 SEASON:

**2011-12 GAME-BY-GAME:** 

FG-FGA

2-3

2-6

1-4

1-3

3-7

GP-GS

1-0

2-0

3-0

4-0

5-0

Opponent

SC State

vs. TCU

vs. Drexel

vs. Drake

Winthrop

- Had eight points and five rebounds vs. Drake
- Had eight points, three assists and three rebounds vs. Winthrop

3FG-3FGA

1-2

2-5

1-3

0-1

0-0

• Had nine points, four assists and two rebounds vs. South Carolina State in collegiate debut

Off-Def

0-2

2-1

0-1

1-2

0-5

4-4

2-2

3-4

0-0

2-2

Total

3

1

3

3 2

0 4

0

# **SINGLE GAME BESTS**

**POINTS** 

Season: 9 vs. SC State (11/13/11) Career: 9 vs. SC State (11/13/11)

ACC:

REBOUNDS Season: 5 vs. Drake (11/21/11) Career: 5 vs. Drake (11/21/11)

FG MADE Season: 3 vs. Drake (11/21/11) 3 vs. Drake (11/21/11) Career:

FG ATTEMPTS

7 vs. Drake (11/21/11) 7 vs. Drake (11/21/11) Season: Career:

ACC:

**3 PT FG MADE**Season: 2 vs. Winthrop (11/15/11)
Career: 2 vs. Winthrop (11/15/11)

ACC:

**3 PT FG ATTEMPTS Season:** 5 vs. Winthrop (11/15/11) **Career:** 5 vs. Winthrop (11/15/11)

ACC:

FT MADE

Min Pts

22

30 8

16

6

8

0

3

0 18

0

0

0 0

0

Season: 4 vs. SC State (11/13/11) Career: 4 vs. SC State (11/13/11)

FT ATTEMPTS
Season: 4 vs. SC State (11/13/11), TCU (11/18/11)
Career: 4 vs. SC State (11/13/11), TCU (11/18/11)

ACC:

ASSISTS
Season: 4 vs. SC State (11/13/11)
Career: 4 vs. SC State (11/13/11)

ACC:

**TURNOVERS** 

Season: 4 vs. TCU (11/18/11) 4 vs. TCU (11/18/11)

Career:

ACC:

**BLOCKS** 

Season: Career: ACC:

STEALS Season: 1 on four occasions

Career: 1 on four occasions

**MINUTES** 

Season: Career: 30 vs. Winthrop (11/15/11) 30 vs. Winthrop (11/15/11)

ACC:

CAREE	R STAT	ISTICS														
Year	G-GS	Min-Avg.	FG-FGA	Pct.	3FG-3FGA	Pct.	FT-FTA	Pct.	Off-Def.	Reb-Avg.	PF-DQ	Ast	TO	Blk	Stl	Pts-Avg
2011-12	5-0	115-23.0	9-23	.391	4-11	.364	11-12	.917	3-11	14-2.8	7-0	9	10	0	4	33-6.6
ACC												-	-	-	-	
CAREER	5-0	115-23.0	9-23	.391	4-11	.364	11-12	.917	3-11	14-2.8	7-0	9	10	0	4	33-6.6
ACC												-	-	-	-	



Senior • Forward • 6-8 • 237 • Chesapeake, Va. • Hargrave Military Academy

#### 2011-12 SEASON:

- Preseason All-ACC
- ACC's leading active scorer (1,037 pts) and rebounder (729 rebs)
- Ranks 10th in Virginia history in career rebounding and 40th in career scoring
- His 25 career double-doubles leads active ACC players and ranks T-5th in UVa history
- Named to Paradise Jam All-Tournament Team
- Had 14 points and nine rebounds vs. Drake

2011 12 CAME DV CAME.

- Had 21 points and 10 rebounds vs. Drexel for first double-double of the season
- Scored his 1,000th career point vs, TCU (43rd Cavalier with 1,000 career points)
- Had 18 points and eight rebounds vs. Winthrop in his 100th career game
- Had eight points and 15 rebounds vs. South Carolina State

2011-1	Z GAMI	E-D1-G <i>i</i>	AIVIE:										
Opponent	GP-GS	FG-FGA	3FG-3FGA	FT-FTA	Off-Def	Total	Α	TO	Blk	Stl	PF	Min	<u>Pts</u>
SC State	1-1	3-9	0-0	2-4	7-8	15	2	1	0	1	2	24	8
Winthrop	2-2	6-9	0-0	6-6	1-7	8	0	2	1	0	1	30	18
vs. TCU	3-3	5-10	0-0	3-6	3-5	8	2	3	0	3	2	35	13
vs. Drexel	4-4	6-14	1-2	8-10	1-9	10	2	0	0	0	1	34	21
vs. Drake	5-5	4-6	0-1	6-6	2-7	9	2	4	0	0	3	35	14

#### **SINGLE GAME BESTS**

**POINTS** 

Season: 21 vs. Drexel (11/19/11) Career: 27 vs. Oklahoma (11/23/10) 21 vs. VT (1/28/10), at VT (12/5/10) ACC:

**REBOUNDS** 

15 vs. SC State (11/13/11) Season: 18 vs. VMI (11/16/08) Career: ACC: 13 at VT (2/13/10), at VT (12/5/10)

FG MADE

6 vs. Winthrop (11/15/11), Drexel (11/19/11) 11 vs. VMI (11/16/08) Season: Career: ACC: 9 at Virginia Tech (12/5/10)

**FG ATTEMPTS** 

14 vs. Drexel (11/19/11) Season:

16 vs. VT (1/28/10), at VT (2/13/10) 16 vs. VT (1/28/10), at VT (2/13/10) Career: ACC:

**3 PT FG MADE** Season: 1 vs. 1 vs. Drexel (11/19/11) 2 vs. Georgia Tech (3/13/08) Career: ACC: 2 vs. Georgia Tech (3/13/08)

3 PT FG ATTEMPTS Season: 2 vs. Drexe 2 vs. Drexel (11/19/11) 2 on four occasions Career: ACC: 2 on three occasions

**FT MADE** 

8 vs. Drexel (11/19/11) Season: Career: 13 vs. Oklahoma (11/23/10) ACC: 10 at Maryland (1/20/09)

**FT ATTEMPTS** 

10 vs. Drexel (11/19/11) Season: Career: 15 vs. Oklahoma (11/23/10) ACC: 10 at Maryland (1/20/09)

**ASSISTS** 

Season: Career: 2 on four occasions 4 at Syracuse (11/28/08) ACC: 3 on three occasions

**TURNOVERS** 

4 vs. Drake (11/21/11) Career: 6 vs. Radford (12/7/10) ACC: 4 vs. Maryland (3/7/09)

**BLOCKS** 

1 vs. Winthrop (11/15/11) Season:

Career: 3 vs. Duke (3/5/08), vs. Richmond (3/18/08)

ACC: 3 vs. Duke (3/5/08)

STEALS Season:

3 vs. TCU (11/18/11) Career: 3 on five occasions

ACC: 3 vs. FSU (1/24/09), vs. Clemson (2/15/09)

**MINUTES** 

Season: Career: 35 vs. TCU (11/18/11), Drake (11/21/11) 40 vs. Clemson (2/15/09), vs. VT (1/28/10) 40 vs. Clemson (2/15/09), vs. VT (1/28/10) ACC:

CAREE	R STAT	ISTICS														
Year	G-GS	Min-Avg.	FG-FGA	Pct.	3FG-3FGA	Pct.	FT-FTA	Pct.	Off-Def.	Reb-Avg.	PF-DQ	Ast	TO	Blk	Stl	Pts-Avg
2007-08	32-21	579-18.1	63-143	.441	4-10	.400	52-74	.703	67-101	168-5.3	69-1	15	25	12	20	182-5.7
ACC	16-14	310-19.4	30-77	.390	1-4	.250	20-33	.606	30-50	80-5.0	39-1	6	15	5	8	81-5.1
2008-09	28-19	774-27.6	111-204	.544	2-6	.333	63-85	.741	95-113	208-7.4	68-2	21	49	9	24	287-10.3
ACC	16-7	431-26.9	59-110	.536	2-2	1.000	39-52	.750	45-50	95-5.9	41-1	11	30	5	14	159-9.9
2009-10	28-25	768-27.4	143-283	.505	3-7	.429	46-64	.719	64-137	201-7.2	54-1	35	46	8	17	335-12.0
ACC	16-15	417-26.1	73-161	.453	3-6	.500	25-30	.833	33-62	95-5.9	26-0	18	27	4	11	174-10.9
2010-11	10-9	337-33.7	53-110	.482	1-1	1.000	52-59	.881	38-64	102-10.2	16-0	16	24	7	3	159-15.9
ACC	1-1	38-38.0	9-14	.643	1-1	1.000	2-3	.667	4-9	13-13.0	0-0	2	1	1	0	21-21.0
2011-12	5-5	158-31.6	24-48	.500	1-3	.333	25-32	.781	14-36	50-10.0	9-0	8	10	1	4	74-14.8
ACC												-	-	-	-	
CAREER	103-79	2616-25.4	394-788	.500	11-27	.407	238-314	.758	278-451	729-7.1	216-4	95	154	37	68	1037-10.1
ACC	49-37	1196-24.4	171-362	.472	7-13	.538	86-118	.729	112-171	283-5.8	106-2	37	73	15	33	435-8.9



Sophomore • Guard • 6-4 • 202 • Montgomery, Ala. • Brewbaker Tech Magnet

#### 2011-12 SEASON:

• Had nine points vs. TCU

**2011-12 GAME-BY-GAME:** 

FG-FGA

5-11

3-9

2-8

0-4

0-0

GP-GS

1-1

2-2

3-3

4-4

5-5

Opponent

SC State

vs. TCU

vs. Drexel

vs. Drake

Winthrop

• Had eight points and a career-high four assists vs. Winthrop

3FG-3FGA

3-6

0-3

0-2

0-2

0-0

FT-FTA

0-0

2-2

5-6

2-2

0-0

Off-Def

0-4

0-2

0-2

0-0

0-0

Total

4

2

2

0

0

• Had 13 points, four rebounds, tied a career high with three 3-pointers and had a career-high two steals vs. South Carolina State

#### **SINGLE GAME BESTS**

**POINTS** 

Season: 13 vs. vs. SC State (11/13/11) Career: 20 vs. Oregon (12/17/10) 17 vs. Georgia Tech (1/22/11) ACC:

**REBOUNDS** 

**Season:** 4 vs. SC State (11/13/11) 8 vs. Washington (11/22/10) Career: 5 vs. North Carolina (1/8/11)

FG MADE

5 vs. SC State (11/13/11) Season: 8 vs. Oregon (12/17/10) 6 vs. North Carolina (1/8/11) Career: ACC:

**FG ATTEMPTS** 

11 vs. SC State (11/13/11) 14 vs. North Carolina (1/8/11) 14 vs. North Carolina (1/8/11) Season: Career: ACC:

**3 PT FG MADE** Season: 3 vs. 3 vs. SC State (11/13/11) Career:

3 on four occasions 3 at BC (1/19/11), vs. GT (1/22/11) ACC:

3 PT FG ATTEMPTS Season: 6 vs. SC St 6 vs. SC State (11/13/11) 6 vs. SC State (11/13/11) Career:

ACC: 4 at BC (1/19/11), vs. GT (1/22/11)

**FT MADE** 

Pts

2

0

Min

31 13

30 8

32 9

33

0

3

0

0

0 0 0

3

0 0 0

5 vs. TCU (11/18/11) Season: 8 vs. Washington (11/22/10) Career: ACC: 4 vs. Georgia Tech (1/22/11)

**FT ATTEMPTS** 

Season: Career:

6 vs. TCU (11/18/11) 13 vs. Washington (11/22/10) 6 vs. Georgia Tech (1/22/11) ACC:

**ASSISTS** 

4 vs. Winthrop (11/15/11) 4 vs. Winthrop (11/15/11) 3 vs. Georgia Tech (1/22/11) Season: Career: ACC:

**TURNOVERS** 

3 on three occasions Career: 3 on four occasions ACC: 2 on three occasions

**BLOCKS** 

Season: 1 vs. TCU (11/18/11), Drake (11/21/11)

Career: 1 on five occasions

1 vs. UNC (1/8/11), at Miami (2/5/11) ACC:

STEALS Season:

2 vs. SC State (11/13/11) Career: 2 vs. SC State (11/13/11) ACC: 1 on six occasions

**MINUTES** 

Season: Career: 33 vs. Drexel (11/19/11) 35 vs. Oregon (12/17/10) 34 vs. North Carolina (1/8/11) ACC:

CAREE	R STAT	ISTICS														
Year	G-GS	Min-Avg.	FG-FGA	Pct.	3FG-3FGA	Pct.	FT-FTA	Pct.	Off-Def.	Reb-Avg.	PF-DQ	Ast	TO	Blk	Stl	Pts-Avg
2010-11	31-15	689-22.2	91-215	.423	24-57	.421	43-67	.642	20-44	64-2.1	48-0	26	27	3	8	249-8.0
ACC	16-6	328-20.5	35-99	.354	11-25	.440	11-19	.579	4-21	25-1.6	18-0	14	12	2	6	92-5.8
2011-12	5-5	139-27.8	10-32	.313	3-13	.231	9-10	.900	0-8	8-1.6	6-0	9	9	2	3	32-6.4
ACC												-	-	-	-	
CAREER	36-20	828-23.0	101-247	.409	27-70	.386	52-77	.675	20-52	72-2.0	54-0	35	36	5	11	281-7.8
ACC	16-6	328-20.5	35-99	.354	11-25	.440	11-19	.579	4-21	25-1.6	18-0	14	12	2	6	92-5.8



Sophomore • Forward • 6-8 • 234 • Charlotte, N.C. • Charlotte Christian School

#### 2011-12 SEASON:

**2011-12 GAME-BY-GAME:** 

FG-FGA

3-4

1-1

0-1

0-0

3-4

3FG-3FGA

0-0

0-0

0-0

0-0

0-0

FT-FTA

2-4

0-0

0-1

0-0

0-0

Off-Def

1-1

2-5

0-2

0-0

1-2

Total

2

0

0

3

2

0

0

0

0 0

0

2

4

GP-GS

1-0

2-0

3-0

4-0

5-0

Opponent

SC State

vs. TCU

vs. Drexel

vs. Drake

Winthrop

- Had six points and three rebounds vs. Drake
- Had two points, seven rebounds and tied a career high with three assists vs. Winthrop
- Had eight points and two rebounds vs. South Carolina State

## **SINGLE GAME BESTS**

**POINTS** 

8 vs. SC State (11/13/11) 9 vs. LSU (1/2/11) Season:

Career:

6 at BC (1/19/11), vs. BC (2/26/11) ACC:

**REBOUNDS** 

**Season:** 7 vs. Winthrop (11/15/11) Career: 8 vs. Miami (3/10/11) ACC: 7 vs. Virginia Tech (2/19/11)

FG MADE Season: 3 vs. SC State (11/13/11), Drake (11/21/11)

4 vs. LSU (1/2/11) Career: ACC: 2 on three occasions

**FG ATTEMPTS** 

4 vs. SC State (11/13/11), Drake (11/21/11) 6 vs. LSU (1/2/11), at Duke (1/15/11) 6 at Duke (1/15/11) Season:

Career: ACC:

3 PT FG MADE Season: --

1 vs. North Carolina (1/8/11) 1 vs. North Carolina (1/8/11) Career: ACC:

3 PT FG ATTEMPTS Season: --

Career: 1 on eight occasions ACC: 1 on five occasions

**FT MADE** 

Min Pts

22 8

20

26 0

10 0

14 6

2

2 vs. SC State (11/13/11) Season: 3 vs. Georgia Tech (1/22/11) Career: ACC: 3 vs. Georgia Tech (1/22/11)

**FT ATTEMPTS** 

4 vs. SC State (11/13/11) 4 vs. GT (1/22/11), SC State (11/13/11) Season: Career: ACC:

4 vs. Georgia Tech (1/22/11)

ASSISTS Season: Career: 3 vs. Winthrop (11/15/11)

3 on four occasions 3 at Miami (2/5/11), at GT (2/23/11) ACC:

**TURNOVERS** 

Season: 2 vs. SC State (11/13/11)

Career: 2 on four occasions

2 at VT (12/5/10), vs. Clem (2/2/11) ACC:

**BLOCKS** 

Season: 1 vs. Winthrop (11/15/11) 2 vs. NC State (3/1/11) 2 vs. NC State (3/1/11) Career: ACC:

STEALS Season:

2 vs. TCU (11/18/11) Career: 3 on three occasions

ACC: 3 at FSU (2/12/11), vs. Duke (2/16/11)

**MINUTES** 

Season: Career: 26 vs. TCU (11/18/11) 28 vs. Virginia Tech (2/19/11) 28 vs. Virginia Tech (2/19/11)

ACC:

CAREE	R STAT	ISTICS														
Year	G-GS	Min-Avg.	FG-FGA	Pct.	3FG-3FGA	Pct.	FT-FTA	Pct.	Off-Def.	Reb-Avg.	PF-DQ	Ast	TO	Blk	Stl	Pts-Avg
2010-11	29-1	438-15.1	27-80	.338	1-8	.125	15-29	.517	22-64	86-3.0	51-1	24	17	6	18	70-2.4
ACC	16-0	254-15.9	15-43	.349	1-5	.200	12-18	.667	11-25	36-2.3	30-1	12	9	4	11	43-2.7
2011-12	5-0	92-18.4	7-10	.700	0-0	.000	2-5	.400	4-10	14-2.8	15-0	6	5	1	3	16-3.2
ACC												-	-	-	-	
CAREER	34-1	530-15.6	34-90	.378	1-8	.125	17-34	.500	26-74	100-2.9	66-1	30	22	7	21	86-2.5
ACC	16-0	254-15.9	15-43	.349	1-5	.200	12-18	.667	11-25	36-2.3	30-1	12	9	4	11	43-2.7



Sophomore • Guard • 6-6 • 209 • Farmville, Va. • Fork Union Military Academy

#### 2011-12 SEASON:

**2011-12 GAME-BY-GAME:** 

FG-FGA 3FG-3FGA

0-1

0-1

FT-FTA

0-0

Off-Def

0-0

Total

0

TO Blk Stl PF

> 0 0

Min

4 1

GP-GS

1-0

DNP

DNP

DNP

DNP

Opponent

SC State

vs. TCU

vs. Drexel

vs. Drake

Winthrop

- Had his first career assist vs. South Carolina State
- In his second season as a walk-on member of the team

**SINGLE GAME BESTS** 

**POINTS** Season: Career: ACC:

REBOUNDS Season: --Career: ACC:

FG MADE

Season: Career: ACC:

FG ATTEMPTS
Season: 1 vs. SC State (11/13/11)
Career: 2 vs. Howard (1/4/11)

ACC:

3 PT FG MADE Season: --Career: ACC:

**3 PT FG ATTEMPTS Season:** 1 vs. SC State (11/13/11) **Career:** 2 vs. Howard (1/4/11)

FT MADE Season: Career: ACC:

**FT ATTEMPTS** 

Season: Career: ACC:

**ASSISTS** 

Season: 1 vs. SC State (11/13/11) Career: 1 vs. SC State (11/13/11) ACC:

**TURNOVERS** 

Season: 1 vs. SC State (11/13/11)
Career: 1 vs. SC State (11/13/11)

ACC:

**BLOCKS** 

Season: Career: ACC:

STEALS Season: Career:

**MINUTES** 

Season: Career:

4 vs. SC State (11/13/11) 4 vs. Howard (1/4/11), SC State (11/13/11) 1 at Duke (1/15/11), vs. Md. (1/27/11) ACC:

**CAREER STATISTICS** Pct. Pct. Off-Def. PF-DQ Year G-GS Min-Avg. FG-FGA 3FG-3FGA Pct. FT-FTA Reb-Avg. Ast TO Blk Stl Pts-Avg 0-0 2010-11 6-0 8-1.3 0-2 .000 0-2 .000 0-0 .000 0-0 0-0.0 0 0 0 0 0-0.0 2-0 2-1.0 0-0 .000 0-0 .000 0-0 0-0 0-0.0 0-0 Ō 0 0-0.0 ACC .000 0 2011-12 1-0 4-4.0 0-1 .000 0-1 .000 0-0 .000 0-0 0-0.0 1-0 1 0 0 0-0.0 1 ACC CAREER 7-0 12-1.7 .000 .000 0-0 .000 0-0 0-0.0 0-0.0 0-3 0-3 1-0 0 0 ACC 2-0 0-0 .000 0-0 .000 0-0 .000 0-0 0-0.0 0-0 0 0 0 0 0-0.0 2-1.0

# DARION ATKINS

#**32** 



Freshman • Forward • 6-8 • 222 • Clinton, Md. • Landon School

#### **2011-12 SEASON:**

 $\bullet$  Was suspended for the first three games of the season (SC State, Winthrop, TCU) for a violation of team rules

### **SINGLE GAME BESTS**

POINTS	
	<del></del>
Season:	
Career:	
ACC:	
REBOUND	ne .
	73
Season:	
Career:	
ACC:	
<b>FG MADE</b>	
Season:	
Career:	
ACC:	
<b>FG ATTEN</b>	IDTC
Season:	
Career:	
ACC:	
3 PT FG M	IADE
	IAUE
Season:	
Career:	
ACC:	
3 PT FG A	TTFMPTS
Season:	
Career:	
ACC:	
ACC.	
FT MADE	
Season:	
Cason.	
Career:	
ACC:	
	ID=4
FT ATTEN	IPTS
FT ATTEN	
FT ATTEN Season:	
FT ATTEM Season: Career:	
FT ATTEM Season: Career:	
FT ATTEN Season:	
FT ATTEM Season: Career: ACC:	
FT ATTEM Season: Career: ACC: ASSISTS	
FT ATTEM Season: Career: ACC: ASSISTS	
FT ATTEM Season: Career: ACC: ASSISTS Season:	
FT ATTEM Season: Career: ACC: ASSISTS Season: Career:	 
FT ATTEM Season: Career: ACC: ASSISTS Season:	
FT ATTEM Season: Career: ACC: ASSISTS Season: Career:	 
FT ATTEM Season: Career: ACC: ASSISTS Season: Career: ACC:	  
FT ATTEN Season: Career: ACC: ASSISTS Season: Career: ACC: TURNOVI	    ERS
FT ATTEN Season: Career: ACC: ASSISTS Season: Career: ACC: TURNOVI Season:	  
FT ATTEN Season: Career: ACC: ASSISTS Season: Career: ACC: TURNOVI	    ERS
FT ATTEN Season: Career: ACC: ASSISTS Season: Career: ACC: TURNOVI Season: Career:	     ERS
FT ATTEN Season: Career: ACC: ASSISTS Season: Career: ACC: TURNOVI Season:	       
FT ATTEM Season: Career: ACC: ASSISTS Season: Career: ACC: TURNOVI Season: Career: ACC:	       
FT ATTEN Season: Career: ACC: ASSISTS Season: Career: ACC: TURNOVI Season: Career:	       
FT ATTEM Season: Career: ACC: ASSISTS Season: Career: ACC: TURNOVI Season: Career: ACC: BLOCKS	       
FT ATTEM Season: Career: ACC:  ASSISTS Season: Career: ACC:  TURNOVI Season: Career: ACC: BLOCKS Season:	=   ERS
FT ATTEM Season: Career: ACC: ASSISTS Season: Career: ACC: TURNOVI Season: Career: ACC: BLOCKS Season: Career:	=-       
FT ATTEM Season: Career: ACC:  ASSISTS Season: Career: ACC:  TURNOVI Season: Career: ACC: BLOCKS Season:	=   ERS
FT ATTEN Season: Career: ACC:  ASSISTS Season: Career: ACC:  TURNOVI Season: Career: ACC: BLOCKS Season: Career: ACC:	=-       
FT ATTEN Season: Career: ACC:  ASSISTS Season: Career: ACC:  TURNOVI Season: Career: ACC: BLOCKS Season: Career: ACC:	=-       
FT ATTEM Season: Career: ACC:  ASSISTS Season: Career: ACC:  TURNOVI Season: Career: ACC:  BLOCKS Season: Career: ACC: STEALS	=       
FT ATTEN Season: Career: ACC: ASSISTS Season: Career: ACC: TURNOVI Season: Career: ACC: BLOCKS Season: Career: ACC: STEALS Season:	
FT ATTEM Season: Career: ACC:  ASSISTS Season: Career: ACC:  TURNOVI Season: Career: ACC:  BLOCKS Season: Career: ACC: STEALS	=       
FT ATTEM Season: Career: ACC: ASSISTS Season: Career: ACC: TURNOVI Season: Career: ACC: BLOCKS Season: Career: ACC: STEALS Season: Career:	
FT ATTEN Season: Career: ACC: ASSISTS Season: Career: ACC: TURNOVI Season: Career: ACC: BLOCKS Season: Career: ACC: STEALS Season:	
FT ATTEM Season: Career: ACC: ASSISTS Season: Career: ACC: TURNOVI Season: Career: ACC: BLOCKS Season: Career: ACC: STEALS Season: Career:	
FT ATTEM Season: Career: ACC:  ASSISTS Season: Career: ACC:  TURNOVI Season: Career: ACC:  BLOCKS Season: Career: ACC: STEALS Season: Career: ACC:	=        
FT ATTEM Season: Career: ACC:  ASSISTS Season: Career: ACC:  TURNOVI Season: Career: ACC:  BLOCKS Season: Career: ACC:  STEALS Season: Career: ACC:  MINUTES	=
FT ATTEM Season: Career: ACC: ASSISTS Season: Career: ACC: TURNOVI Season: Career: ACC: SEASON: Career: ACC: STEALS Season: Career: ACC: MINUTES Season:	=        
FT ATTEM Season: Career: ACC: ASSISTS Season: Career: ACC: TURNOVI Season: Career: ACC: SEASON: Career: ACC: STEALS Season: Career: ACC: MINUTES Season:	=
FT ATTEM Season: Career: ACC:  ASSISTS Season: Career: ACC:  TURNOVI Season: Career: ACC:  BLOCKS Season: Career: ACC:  STEALS Season: Career: ACC:  MINUTES Season: Career:	
FT ATTEM Season: Career: ACC: ASSISTS Season: Career: ACC: TURNOVI Season: Career: ACC: SEASON: Career: ACC: STEALS Season: Career: ACC: MINUTES Season:	
FT ATTEM Season: Career: ACC:  ASSISTS Season: Career: ACC:  TURNOVI Season: Career: ACC:  BLOCKS Season: Career: ACC:  STEALS Season: Career: ACC:  MINUTES Season: Career:	

#### **2011-12 GAME-BY-GAME:**

Opponent	GP-GS	FG-FGA	3FG-3FGA	FT-FTA	Off-Def	Total	Α	TO	Blk	Stl	PF	Min	Pts
SC State	DNP												
Winthrop	DNP												
vs. TCU	DNP												
vs. Drexel	DNP												
vs. Drake	DNP												

**CAREER STATISTICS** 

Year	G-GS	Min-Avg.	FG-FGA	Pct.	3FG-3FGA	Pct.	FT-FTA	Pct.	Off-Def.	Reb-Avg.	PF-DQ	Ast	TO	Blk	Stl	Pts-Avg
2011-12	0-0	0-0.0										-	-	-	-	
ACC												-	-	-	-	
CAREER	0-0	0-0.0										-	-	-	-	
ACC												-	-	-	-	





Redshirt Freshman • Forward • 6-9 • 238 • Wildomar, Calif. • Elsinore

#### 2011-12 SEASON:

• Had two points vs. Drake

**2011-12 GAME-BY-GAME:** 

FG-FGA

0-0

0-1

0-0

0-0

3FG-3FGA

0-0

0-0

0-0

0-0

FT-FTA

6-8

0-0

0-0

2-2

Off-Def

0-3

0-1

0-0

0-0

Total

3

0

0

0 0 0

0

0 0

0 0 0

GP-GS

1-0

2-0

DNP 3-0

4-0

**Opponent** 

SC State

vs. TCU

vs. Drexel

vs. Drake

Winthrop

• Had six points and three rebounds vs. South Carolina State in collegiate debut

POINTS Season: 6 vs. SC State (11/13/11)

**SINGLE GAME BESTS** 

Career: 6 vs. SC State (11/13/11)

ACC:

 REBOUNDS

 Season:
 3 vs. SC State (11/13/11)

 Career:
 3 vs. SC State (11/13/11)

FG MADE Season:

Career: ACC:

FG ATTEMPTS
Season: 1 vs. Winthrop (11/15/11)
Career: 1 vs. Winthrop (11/15/11)

ACC:

3 PT FG MADE Season: --

Career: ACC:

3 PT FG ATTEMPTS
Season: -Career: --ACC:

Min Pts

13

5

0

6

FT MADE
Season: 6 vs. SC State (11/13/11)
Career: 6 vs. SC State (11/13/11)

ACC:

FT ATTEMPTS
Season: 8 vs. SC State (11/13/11)
Career: 8 vs. SC State (11/13/11)

ACC:

ASSISTS
Season: 1 vs. SC State (11/13/11)
Career: 1 vs. SC State (11/13/11)

ACC:

**TURNOVERS** 

Season: 1 vs. SC State (11/13/11) Career: 1 vs. SC State (11/13/11)

ACC:

BLOCKS Season: Career: ACC:

STEALS Season: Career:

ACC:

**MINUTES** 

13 vs. SC State (11/13/11) 13 vs. SC State (11/13/11) Season: Career:

ACC:

CARFFR STATISTICS

CANEL	NJINI	131163														
Year	G-GS	Min-Avg.	FG-FGA	Pct.	3FG-3FGA	Pct.	FT-FTA	Pct.	Off-Def.	Reb-Avg.	PF-DQ	Ast	TO	Blk	Stl	Pts-Avg
2011-12		_				Red	dshirt Sea	son		-						-
ACC <b>2011-12</b>	4-0	24-6.0	0-1	.000	0-0	.000	8-10	.800	0-4	4-1.0	6-0	1	1	0	0	8-2.0
ACC												-	-	-	-	
CAREER	4-0	24-6.0	0-1	.000	0-0	.000	8-10	.800	0-4	4-1.0	6-0	1	1	0	0	8-2.0
ACC												-	-	-	-	



TCU VIRGINIA 57 55

28

32

29 23 Officials:

Technicals: none Attendance: n/a

Bryan Kersey, Clarence Armstrong, Donnie Eppler

# 2011-12 MEN'S BASKETBALL GAME NOTES

/IRGINIA S.C. STATE		75 38				13, 201 ones Ar		• Ch	arlotte	esville, Va.	VIRGINIA WINTHROP		69 48		loven ohn P					• Ch	arlott	esville,
OUTH CAROL	.INA S	TATE (	1-1)								WINTHROP (	0-2)										
Player	FG	3FG	FT	O-D R		PF Pts			Blk Stl		Player	FG	3FG	FT	0-D		PF P	ts		<u>TO</u>		l Min
anders (F)	5-10	2-4	1-4		3	3 13	0	4	1 1	33	Morgan (F)	0-2	0-0	1-2	0-1	1	5	1	0	1	1 0	15
oint (F)	0-4	0-3	0-0		4	5 0	2	1	0 1	18	Jerome (F)	2-4	0-0	0-3	1-5	6	2	4	4		0 1	31
artin (F)	0-10	0-5	2-4	1-5	6	3 2	0	0	0 0	34	Valentine (C)	2-5	0-0	0-0	0-4	4	4	4	0	2	1 1	27
II (C)	4-8	0-1	2-5	2-0	2	3 10	0	2	0 1	18	Middleton (G)	5-10	1-3	5-8	0-2	2	1	16	1	1	0 0	31
ombs (G)	3-8	0-1	4-7	2-1	3	1 10	3	3	0 2	39	Jones (G)	4-8	2-3	2-2	0-3	3	0	12	0	2	0 1	35
oon	0-0	0-0	0-0	0-0	0	1 0	0	0	0 1	4	Henry	0-0	0-0	0-2	0-0	0	0	0	0	0	0 0	1
rber	1-7	1-2	0-0	0-2	2	1 3	1	1	0 0	23	Gamble	0-1	0-1	0-0	0-0	0	0	0	0	0	0 0	3
ooten	0-3	0-0	0-0		1	2 0	0	3	2 1	12	Smith	3-6	2-5	0-0	0-1	1	2	8	0		0 0	15
dovic	0-1	0-0	0-0		3	2 0	0	1	0 0	19	King	0-0	0-0	0-0	0-0	0	0	0	0		0 0	2
	- '			1-4	5						Bourne	1-4	0-0	0-0	1-0	1	1	2	0	2	0 0	25
TALS	13-51 . <i>255</i>	3-16 . <i>188</i>	9-20 . <i>450</i>	9-20 2	29	21 38	6	15	3 7	200	Diop Brown	0-0 0-2	0-0 0-1	1-2 0-0	0-0 0-0 0-2	0 0 2	1 2	0	0		0 0	10 5
IRGINIA (1-0)											TOTALS	17-42		9-19	2-18		18 4	48	5	10	2 3	200
ayer ott (F)	<b>FG</b> 3-9	<b>3FG</b> 0-0	<b>FT</b> 2-4	<b>O-D R</b>	<b>1</b> 5	<b>PF Pts</b> 2 8	<b>A</b>		<b>Blk Stl</b> 0 1	<b>Min</b> 24		.405	.385	.474								
ne (C)	3-6	0-0	1-1		5	2 7	0	1	0 1	19	VIRGINIA (2-0	0)										
ans (G)	4-5	0-0	0-0		3	2 8	3	1	1 0	29	Player	∫ FG	3FG	FT	0-D	Reh	PF P	ts	Α	TΩ	Blk St	I∣Min
irris (G)	4-10	3-8	2-2		6	0 13	4	1	0 1	26	Scott (F)	6-9	0-0	6-6	1-7	8		18	0	2	1 0	30
irrell (G)	5-11	3-6	0-0		4	0 13	3	3	0 2	31	Sene (C)	3-4	0-0	4-4	0-3	3		10	0	1	1 0	26
1 /	1-2	3-0 1-2	0-0		1	2 3	0	0	0 2	6	Evans (G)	5-6	2-2	4-4 5-5	1-1	2		17	1	2	0 1	23
owman		0-0	0-0		0		0	-		3		2-10	2-2	0-0	0-2	2	2	6	2		0 0	35
zenilek Mitchell	0-0							0	0 0	1	Harris (G)	3-9	2-8 0-3		0-2	2	1	8	4		0 0	30
ı. Mitchell	0-0	0-0	0-0		0	0 0	0	0	1 0		Harrell (G)			2-2								
ogdon	2-3	1-2	4-4		2	0 9	4	2	0 1	22	Browman	0-0	0-0	0-0	0-0	0	0	0	0		0 0	1
. Mitchell	3-4	0-0	2-4		2	4 8	0	2	0 1	22	Brogdon	2-6	2-5	2-2	2-1	3	3	8	3		0 1	30
gers	0-1	0-1	0-0		0	1 0	1	1	0 0	4	Ak. Mitchell	1-1	0-0	0-0	2-5	7	2	2	3		1 0	20
nnson	0-0	0-0	6-8		3	4 6	1	1	0 0	13	Johnson	0-1	0-0	0-0	0-1 0-5	1 5	1	0	0	0	0 0	5
TALS	25-51 .490	8-19 .421	17-23 .739	10-34 4		17 75	18	14	2 9	200	TOTALS	22-46 .478	6-18 .333	19-19 1.000			16 (	69	13	9	3 2	200
C. STATE	18	20 42	38 75	Officials Technic		James Lu none	ıckie,	Berna	rd Clintor	, Earl Robinson	WINTHROP VIRGINIA	22 25	26 44	48 69	Officia Techn	icals:	none		r, Jer	ry Hea	ater, Will	liam Hum
RUINIA	33	42	/3	Attenda		8,954									Atten	uance:	7,983	5				
CU (IRGINIA		57 55	N	Attenda Novem	ber	18, 201		r • S1	t. Thon	nas, USVI	VIRGINIA DREXEL		49 35		lovem	nber	19, 20	011		• St.	.Thon	nas, US
CU IRGINIA		57	N	Attenda Novem	ber	18, 201		r • S1	t. Thon	nas, USVI	DREXEL				lovem	nber	19, 20	011		• St.	. Thon	mas, US
CU /IRGINIA CU (3-0)		57 55	N S	Attenda Novem	ber & Fit	18, 201 ness Ce	nte				DREXEL (1-2)		35	S	lovem ports	nber & Fit	19, 20 ness	011 Cer	nter			
CU 'IRGINIA CU (3-0) ayer	FG	<b>57 55</b> 3FG	N S	Attenda Novem Sports &	ber & Fit	18, 201 ness Ce	nte	TO	Blk Stl	Min	DREXEL (1-2) Player	FG	<b>35</b> 3FG	S FT	lovem ports 0-D	nber & Fit	19, 20 ness	011 Cer	nter A	T0	Blk Stl	Min
CU (3-0) ayer Kinney (F)	<b>FG</b> 1-3	57 55 3FG 0-0	FT 0-0	November 1-2	ber & Fit	18, 201 ness Ce PF Pts 4 2	A 0	<b>T0</b>	<b>Blk Stl</b> 0 0	<b>Min</b>   24	DREXEL (1-2) Player McCoy (F)	<b>FG</b> 1-5	35 3FG 0-0	<b>FT</b> 2-2	lovem ports 0-D 1-5	nber & Fit	19, 20 ness PF P	011 Cer	A 0	<b>T0</b>	Blk Stl	Min 27
CU (3-0) ayer cikinney (F) een (F)	<b>FG</b> 1-3 3-8	57 55 3FG 0-0 2-4	FT 0-0 2-2	November 1-2	ber & Fit	18, 201 ness Ce PF Pts 4 2 4 10	<b>A</b> 0 0	<b>T0</b> 5 1	<b>Blk Stl</b> 0 0 0 0	<b>Min</b>	DREXEL (1-2) Player McCoy (F) Givens (F)	<b>FG</b> 1-5 5-10	3FG 0-0 0-0	<b>FT</b> 2-2 0-1	lovem ports 0-D 1-5 4-6	hber & Fit	19, 20 ness PF P	011 Cer	<b>A</b> 0 1	<b>T0</b> 1 0	Blk Stl 0 0 1 0	Min 27 36
CU (3-0) ayer een (F) corns (G)	<b>FG</b> 1-3 3-8 6-10	57 55 3FG 0-0 2-4 2-5	FT 0-0 2-2 2-4	Attenda   Novem   Sports &   O-D   R   1-2   0-0   0-1	ber & Fit	18, 201 ness Ce PF Pts 4 2 4 10 2 16	<b>A</b> 0 0 4	<b>T0</b> 5 1 4	Blk Stl 0 0 0 0 0 0	Min 24 20 30	DREXEL (1-2) Player McCoy (F) Givens (F) Massenat (G)	<b>FG</b> 1-5 5-10 4-12	3FG 0-0 0-0 2-6	FT 2-2 0-1 2-2	0-D 1-5 4-6 2-2	<b>Reb</b> 10 4	19, 20 ness	011 Cer ts   4   10	<b>A</b> 0 1 2	<b>TO</b> 1 0 4	Blk Stl 0 0 1 0 0 0	27 36 36
CU (3-0) ayer cen (F) orns (G) tler (G)	FG 1-3 3-8 6-10 0-2	57 55 3FG 0-0 2-4 2-5 0-0	FT 0-0 2-2 2-4 0-0	O-D R   1-2   0-0   0-1   1-7	ber & Fit	18, 201 ness Ce PF Pts 4 2 4 10 2 16 3 0	<b>A</b>   0   0   4   1	<b>T0</b> 5 1 4 1	Blk Stl 0 0 0 0 0 0 0 1	24 20 30 30	DREXEL (1-2) Player McCoy (F) Givens (F) Massenat (G) Lee (G)	FG 1-5 5-10 4-12 2-11	3FG 0-0 0-0 2-6 1-9	FT 2-2 0-1 2-2 0-1	0-D 1-5 4-6 2-2 2-3	<b>Reb</b>   6   10   4   5	19, 20 ness PF P	011 Cer ts   4   10   12   5	<b>A</b> 0 1 2 2	<b>T0</b> 1 0 4 3	Blk Stl 0 0 1 0 0 0 0 0 0 0	Min 27 36 36 35
CU (3-0) ayer  Kinney (F) een (F) orns (G) tler (G) dot (G)	FG 1-3 3-8 6-10 0-2 4-4	<b>3FG</b> 0-0 2-4 2-5 0-0 0-0	FT 0-0 2-2 2-4 0-0 4-4	November 1-2 0-0 0-1 1-7 2-3	ber & Fit	PF Pts 4 2 4 10 2 16 3 0 3 12	<b>A</b> 0 0 4 1 0	<b>T0</b> 5 1 4 1 1	Blk Stl 0 0 0 0 0 0 0 1 0 1	Min 24 20 30	DREXEL  DREXEL (1-2) Player  McCoy (F) Givens (F) Massenat (G) Lee (G) Thomas (G)	FG 1-5 5-10 4-12 2-11 1-9	3FG 0-0 0-0 2-6 1-9 0-5	FT 2-2 0-1 2-2 0-1 0-0	0-D 1-5 4-6 2-2 2-3 1-3	Reb   6   10   4   5   4	19, 20 ness	0111 Cer ts   4   10   12   5   2	<b>A</b> 0 1 2	<b>TO</b> 1 0 4 3 3	Blk Stl 0 0 1 0 0 0 0 0 0 0 0 0 1	27 36 36 35 27
CU (3-0) layer cKinney (F) een (F) orns (G) titler (G) dot (G) y	FG 1-3 3-8 6-10 0-2 4-4 0-0	<b>3FG</b> 0-0 2-4 2-5 0-0 0-0 0-0 0-0	FT 0-0 2-2 2-4 0-0 4-4 0-0	Attenda  Novem  Sports 8  1-2 0-0 0-1 1-7 2-3 0-0	ber & Fit 3 0 1 8 5 0	PF Pts 4 2 4 10 2 16 3 0 3 12 0 0	<b>A</b> 0 0 4 1 0 0 0	5 1 4 1 1 0	Blk Stl 0 0 0 0 0 0 0 1 0 1 0 0	<b>Min</b>   24   20   30   30   29   1	DREXEL (1-2) Player McCoy (F) Givens (F) Massenat (G) Lee (G) Thomas (G) Younger	1-5 5-10 4-12 2-11 1-9 0-3	3FG 0-0 0-0 2-6 1-9 0-5 0-1	FT 2-2 0-1 2-2 0-1 0-0 0-0	0-D 1-5 4-6 2-2 2-3 1-3 0-0	Reb   6   10   4   5   4   0	19, 20 ness PF P	0111 Cer ts   4   10   12   5   2   0	0 1 2 2 0	<b>T0</b> 1 0 4 3 3 2	Blk Sti 0 0 1 0 0 0 0 0 0 0 0 1 0 3	27 36 36 35 27 21
CU (3-0) layer (6) cen (F) corns (G) titler (G) dot (G) by sossland	FG 1-3 3-8 6-10 0-2 4-4 0-0 1-1	<b>3FG</b> 0-0 2-4 2-5 0-0 0-0 0-0 1-1	FT 0-0 2-2 2-4 0-0 4-4 0-0 0-0	Attenda  Novem  Sports 8  1-2 0-0 0-1 1-7 2-3 0-0 0-2	ber & Fit:  Reb   3	PF Pts 4 2 4 10 2 16 3 0 3 12 0 0 1 3	0 0 4 1 0 0	5 1 4 1 1 0 2	Blk Stl 0 0 0 0 0 0 0 1 0 1 0 0 0 0	<b>Min</b>	DREXEL  DREXEL (1-2) Player  McCoy (F) Givens (F) Massenat (G) Lee (G) Thomas (G)	FG 1-5 5-10 4-12 2-11 1-9	3FG 0-0 0-0 2-6 1-9 0-5	FT 2-2 0-1 2-2 0-1 0-0	0-D 1-5 4-6 2-2 2-3 1-3 0-0 2-3	Reb   6   10   4   5   4	19, 20 ness PF P	0111 Cer ts   4   10   12   5   2	<b>A</b> 0 1 2 2	<b>T0</b> 1 0 4 3 3 2	Blk Stl 0 0 1 0 0 0 0 0 0 0 0 0 1	27 36 36 35 27
CU (3-0) ayer ctkinney (F) eeen (F) orns (G) ttler (G) dot (G) y sssland elds	FG 1-3 3-8 6-10 0-2 4-4 0-0 1-1 1-5	<b>3FG</b> 0-0 2-4 2-5 0-0 0-0 0-0 1-1 0-1	FT 0-0 2-2 2-4 0-0 4-4 0-0 0-0 2-2	Novem   0-D R   1-2   0-0   0-1   1-7   2-3   0-0   0-2   1-3	ber 1	PF Pts 4 2 4 10 2 16 3 0 0 1 3 12 0 0 1 3 1 4	0 0 0 4 1 0 0 0	5 1 4 1 0 2 2	Bik Sti 0 0 0 0 0 0 0 1 0 1 0 0 0 0 0 0 0 0	Min 24 20 30 30 30 29 1 12 19	DREXEL (1-2) Player McCoy (F) Givens (F) Massenat (G) Lee (G) Thomas (G) Younger Ruffin	<b>FG</b>   1-5   5-10   4-12   2-11   1-9   0-3   1-4	3FG 0-0 0-0 2-6 1-9 0-5 0-1 0-0	FT 2-2 0-1 2-2 0-1 0-0 0-0 0-0	0-D 1-5 4-6 2-2 2-3 1-3 0-0 2-3 3-0	Reb   6   10   4   5   4   0   5   3	19, 20 ness	011 Cer ts   4 10 12 5 2 0 2	0 1 2 2 0 1	1 0 4 3 3 2 0 1	Bik Sti 0 0 0 1 0 0 0 0 0 0 0 1 0 3 1 0	27 36 36 35 27 21 18
CU (3-0) ayer Kinney (F) even (F) orns (G) toler (G) dot (G) / sssland lds derson	FG 1-3 3-8 6-10 0-2 4-4 0-0 1-1	<b>3FG</b> 0-0 2-4 2-5 0-0 0-0 0-0 1-1	FT 0-0 2-2 2-4 0-0 4-4 0-0 0-0	Attenda Sports & 1-2 0-0 0-1 1-7 2-3 0-0 0-2 1-3 0-3	ber & Fit:  Reb   3	PF Pts 4 2 4 10 2 16 3 0 3 12 0 0 1 3	0 0 4 1 0 0	5 1 4 1 1 0 2	Blk Stl 0 0 0 0 0 0 0 1 0 1 0 0 0 0	<b>Min</b>	DREXEL (1-2) Player McCoy (F) Givens (F) Massenat (G) Lee (G) Thomas (G) Younger	1-5 5-10 4-12 2-11 1-9 0-3	3FG 0-0 0-0 2-6 1-9 0-5 0-1 0-0	FT 2-2 0-1 2-2 0-1 0-0 0-0	0-D 1-5 4-6 2-2 2-3 1-3 0-0 2-3	Reb   6   10   4   5   4   0   5   3	19, 20 ness PF P	011 Cer ts   4 10 12 5 2 0 2	0 1 2 2 0 1	<b>T0</b> 1 0 4 3 3 2	Bik Sti 0 0 0 1 0 0 0 0 0 0 0 1 0 3 1 0	27 36 36 35 27 21
CU (3-0) ayer  Deen (F) Dorns (G) tler (G) dot (G) y Dossland lds derson lliams	FG 1-3 3-8 6-10 0-2 4-4 0-0 1-1 1-5 2-5 1-5	<b>3FG</b> 0-0 2-4 2-5 0-0 0-0 0-0 1-1 0-1 0-1 0-1	FT 0-0 2-2 2-4 0-0 4-4 0-0 0-0 2-2 2-3 2-2	November 1-2 0-0 0-1 1-7 2-3 0-0 0-2 1-3 0-3 0-1 1-2	ber : ber : see   ber :	PF Pts 4 2 4 10 2 16 3 0 0 1 3 12 0 0 0 1 3 1 4 1 6 4 4	A   0   0   4   1   0   0   0   1   1   1	5 1 4 1 1 0 2 2 2 2 1 2	Blk Stl 0 0 0 0 0 0 0 1 0 1 0 0 0 0 0 0 0 1 0 1	24 20 30 30 30 29 1 12 19 19	DREXEL  DREXEL (1-2) Player  McCoy (F) Givens (F) Massenat (G) Lee (G) Thomas (G) Younger Ruffin  TOTALS	1-5 5-10 4-12 2-11 1-9 0-3 1-4 14-54	3FG 0-0 0-0 2-6 1-9 0-5 0-1 0-0	FT 2-2 0-1 2-2 0-1 0-0 0-0 0-0 0-0	0-D 1-5 4-6 2-2 2-3 1-3 0-0 2-3 3-0	Reb   6   10   4   5   4   0   5   3	19, 20 ness	011 Cer ts   4 10 12 5 2 0 2	0 1 2 2 0 1	1 0 4 3 3 2 0 1	Bik Sti 0 0 0 1 0 0 0 0 0 0 0 1 0 3 1 0	27 36 36 35 27 21 18
CU (3-0) ayer  Seen (F) borns (G) tler (G) dot (G) y sssland lds derson lliams	FG 1-3 3-8 6-10 0-2 4-4 0-0 1-1 1-5 2-5	<b>3FG</b> 0-0 2-4 2-5 0-0 0-0 0-0 1-1 0-1 0-1 0-1	FT 0-0 2-2 2-4 0-0 4-4 0-0 0-0 2-2 2-3	November 1-2 0-0 0-1 1-7 2-3 0-0 0-2 1-3 0-3 0-1 1-2	ber : ber : see   ber :	PF Pts 4 2 4 10 2 16 3 0 3 12 0 0 0 1 3 1 4 1 6	0 0 0 4 1 0 0 0 1	5 1 4 1 0 2 2 2 2 1 2	Blk Stl 0 0 0 0 0 0 0 1 0 1 0 0 0 0 0 0 0 1 0 1	Min 24 20 30 30 29 1 12 19 19	DREXEL  DREXEL (1-2) Player McCoy (F) Givens (F) Massenat (G) Lee (G) Thomas (G) Younger Ruffin  TOTALS  VIRGINIA (3-1) Player	FG   1-5   5-10   4-12   2-11   1-9   0-3   1-4   14-54   .259   1)   FG	3FG 0-0 0-0 2-6 1-9 0-5 0-1 0-0 3-21 .143	FT 2-2 0-1 2-2 0-1 0-0 0-0 0-0 4-6 .667	0-D 1-5 4-6 2-2 2-3 1-3 0-0 2-3 3-0 15-22	Nber & Fit	19, 20 ness  PF P  1 3 3 4 4 1 4 1 4 20 3 3	0111 Cer ts   4 10 112 5 2 0 2 85	A 0 1 2 2 0 1 0 6	T0 1 0 4 3 3 2 0 1 14	Blk Stl 0 0 0 1 0 0 0 0 0 0 1 0 3 1 0 2 4	Min   27   36   36   35   27   21   18   200
CU (3-0) ayer Kinney (F) even (F) orns (G) dot (G) / sssland lds derson lliams	FG 1-3 3-8 6-10 0-2 4-4 0-0 1-1 1-5 2-5 1-5	3FG 0-0 2-4 2-5 0-0 0-0 1-1 0-1 0-1 0-1 5-13	FT 0-0 2-2 2-4 0-0 4-4 0-0 0-0 2-2 2-3 2-2	November 1-2 0-0 0-1 1-7 2-3 0-0 0-2 1-3 0-3 0-1 1-2	ber : ber : see   ber :	PF Pts 4 2 4 10 2 16 3 0 0 1 3 12 0 0 0 1 3 1 4 1 6 4 4	A   0   0   4   1   0   0   0   1   1   1	5 1 4 1 1 0 2 2 2 2 1 2	Blk Stl 0 0 0 0 0 0 0 1 0 1 0 0 0 0 0 0 0 1 0 1	24 20 30 30 30 29 1 12 19 19	DREXEL  DREXEL (1-2) Player  McCoy (F) Givens (F) Massenat (G) Lee (G) Thomas (G) Younger Ruffin  TOTALS  VIRGINIA (3-1) Player Scott (F)	FG   1-5   5-10   4-12   2-11   1-9   0-3   1-4   14-54   .259	3FG 0-0 0-0 2-6 1-9 0-5 0-1 0-0	FT 2-2 0-1 2-2 0-1 0-0 0-0 0-0 4-6 .667	0-D   1-5   4-6   2-2   2-3   3-0   15-22     0-D   1-9   1-9	Reb   6   10   4   5   4   0   5   3   37	19, 20 ness  PF P 1 3 3 4 4 1 4 4 20 3 3	ts   4   110   112   5   2   0   2   2   355	<b>A</b> 0 1 2 2 0 1 0 <b>6</b>	<b>TO</b> 1 0 4 3 3 2 0 1 14	Blk Stl 0 0 0 1 0 0 0 0 0 0 0 1 0 3 1 0	27 36 36 35 27 21 18
CU IRGINIA  CU (3-0) ayer ayer  cen (F) cen (F) corns (G) tler (G) dot (G) y sssland lds derson lliams  TTALS	FG 1-3 3-8 6-10 0-2 4-4 0-0 1-1 1-5 2-5 1-5 19-43	3FG 0-0 2-4 2-5 0-0 0-0 0-0 1-1 0-1 0-1 0-1 0-1 0-1	FT 0-0 2-2 2-4 0-0 4-4 4-4 0-0 2-2 2-3 2-2 14-17 .824	November 1-2 0-0 0-1 1-7 2-3 0-0 0-2 1-3 0-3 0-1 1-2	ber : ber : \$\frac{1}{2}\$ & Fit:	PF Pts 4 2 4 10 2 16 3 0 3 12 0 0 0 1 3 1 4 1 6 4 4 23 57	A   0   0   4   1   0   0   0   1   1   1   1   8	5 1 4 1 1 0 2 2 2 2 1 2 2	Blk Stl 0 0 0 0 0 0 0 1 0 1 0 0 0 0 0 0 0 1 0 1	Min 24 20 30 30 30 29 1 12 19 19 200	DREXEL  DREXEL (1-2) Player  McCoy (F) Givens (F) Massenat (G) Lee (G) Thomas (G) Younger Ruffin  TOTALS  VIRGINIA (3-1) Player Scott (F) Sene (C)	FG	3FG 0-0 0-0 2-6 1-9 0-5 0-1 0-0 3-21 .143	FT 2-2 0-1 2-2 0-1 0-0 0-0 0-0 0-0 FT 8-10	0-D 1-5 4-6 2-2 2-3 1-3 0-0 15-22	Reb   6   10   4   5   4   0   5   3   37   Reb   10   5	19, 20 ness  PF P 1 3 3 4 4 1 4 4 20 3 3	0111 Cer ts   4 10 112 5 2 0 2 2 85	A 0 1 2 2 0 1 0 6 A 2	<b>T0</b> 1 0 4 3 3 2 0 1 <b>14</b>	Blk Stl 0 0 0 1 0 0 0 0 0 0 1 0 0 3 1 0 2 4  Blk Stl 0 0	Min   27   36   36   35   27   21   18   200
CU (3-0) ayer cen (F) corns (G) ttler (G) dot (G) y) cossland elds iderson illiams  DTALS  CIRGINIA (2-1) ayer	FG 1-3 3-8 6-10 0-2 4-4 0-0 1-1 1-5 2-5 1-5 19-43 .442	<b>3FG</b> 3FG 0-0 2-4 2-5 0-0 0-0 1-1 0-1 0-1 5-13 .385	FT 0-0 0 2-2 2-4 0-0 0-0 2-2 2-3 2-2 14-17 .824	November 5	ber 5	PF Pts 4 2 2 16 3 0 2 16 3 12 0 0 0 1 3 1 4 4 1 6 4 4  23 57	A   0   0   4   1   0   0   0   1   1   1   1   8	5 1 4 1 1 0 2 2 2 2 1 2 2	Bik Sti 0 0 0 0 0 0 0 1 0 1 0 0 0 0 0 0 0 0 0 0	Min  24  20  30  30  30  29  1  12  19  19  16  200	DREXEL  DREXEL (1-2) Player McCoy (F) Givens (F) Massenat (G) Lee (G) Thomas (G) Younger Ruffin  TOTALS  VIRGINIA (3-1) Player Scott (F) Sene (C) Evans (G)	1-5 5-10 4-12 2-11 1-9 0-3 1-4 14-54 .259	3FG 0-0 0-0 2-6 1-9 0-5 0-1 0-0 3-21 .143 3FG 1-2 0-0 0-0	FT 2-2 0-1 2-2 0-1 0-0 0-0 0-0 FT 8-10 0-0 0-0 0-0 0-0	0-D 1-5 4-6 2-2 2-3 1-3 0-0 2-3 3-0 15-22	Reb   6   10   4   5   4   0   5   3   37     Reb   10	19, 20 ness  PF P 1 3 4 4 1 4 20 3	0111 Cer 4 100 122 5 2 0 2 2 35 <b>ts</b>	A 0 1 2 2 0 1 0 6 A 2 1	T0 1 0 4 3 3 2 0 1 14  T0 0 1 2	Blk Stl 0 0 0 1 0 0 0 0 0 0 1 0 0 3 1 0 2 4  Blk Stl 0 0 4 0	Min   27   36   36   35   27   21   18   200     Min   34   33   18
CU (3-0) ayer ckinney (F) een (F) orns (G) ttler (G) dot (G) yy sossland elds iderson illiams  DTALS  IRGINIA (2-1) ayer ott (F)	FG 1-3 3-8 6-10 0-2 4-4 0-0 1-1 1-5 2-5 1-5 19-43 .442  FG 5-10	3FG 0-0 0-0 2-4 2-5 0-0 0-0 0-0 1-1 0-1 0-1 5-13 .385	FT 0-0 -0 2-2 2-4 0-0 0-0 2-2 2-3 2-2 14-17 .824 FT 3-6	November 1-2 0-0 R 1-2 0-0 0-1 1-7 2-3 0-0 0-2 1-3 0-3 0-1 1-2 6-24 3	ber :	PF Pts 4 2 4 10 2 16 3 0 2 1 1 4 1 6 4 4 2 4 4 1 6 7 7 7 7 7 7 7 7 7 7 7 7 7 7 7 7 7 7 7	A   0   0   4   1   0   0   0   1   1   1   8     A   2	<b>T0</b> 5 1 4 1 1 0 2 2 1 2 <b>T0</b> 3	Bik Sti 0 0 0 0 0 0 0 1 0 1 0 0 0 0 0 0 0 0 0 0	Min   24   20   30   30   30   29   1   12   19   16   200     Min   35	DREXEL  DREXEL (1-2) Player McCoy (F) Givens (F) Massenat (G) Lee (G) Thomas (G) Younger Ruffin  TOTALS  VIRGINIA (3-1) Player Scott (F) Sene (C) Evans (G) Harris (G)	1-5 5-10 4-12 2-11 1-9 0-3 1-4 14-54 .259 1) FG 6-14 2-5 0-0 3-6	3FG 0-0 0-0 2-6 1-9 0-5 0-1 0-0 3-21 .143 3FG 1-2 0-0 0-0 1-3	FT 2-2 0-1 2-2 0-1 0-0 0-0 0-0 FT 8-10 0-0 0-0 5-5	0-D 1-5 4-6 2-2 2-3 1-3 0-0 2-3 3-0 15-22 0-D 1-9 2-3 0-2 0-1	**Neb   **Neb	PF PF P 1 4 4 4 2 2	0111 Cer ts   4 10 112 5 2 0 2 2 85	A 0 1 2 2 0 1 0 6 A 2 1	T0 1 0 4 3 3 2 0 1 14  T0 0 1 2 1	Bik Sti	27 36 36 35 27 21 18 200
CU (3-0) layer cKinney (F) een (F) lorns (G) utler (G) dot (G) ly ly ly liliams  DTALS  (IRGINIA (2-1) layer out (F) ene (C)	FG 1-3 3-8 6-10 0-2 4-4 0-0 1-1 1-5 2-5 1-5  19-43 .442 ) FG 5-10 1-2	3FG 0-0 2-4 2-5 0-0 0-0 0-0 1-1 0-1 0-1 0-1 0-1 385	FT 0-0 2-2 2-4 0-0 4-4 0-0 0-0 2-2 2-3 2-2 14-17 .824	November 5 Ports 8 Ports 9 Por	ber 1	PF Pts 4 2 4 10 2 16 3 0 3 12 0 0 0 1 3 3 1 4 1 6 4 4  23 57  PF Pts 2 13 4 5	A   0   0   4   1   0   0   0   1   1   1     8     A   2   0	<b>T0</b> 5 1 4 1 1 0 2 2 1 2 <b>T0</b> 3 2	Bik Sti 0 0 0 0 0 0 0 0 1 0 1 0 0 0 0 0 0 0 0 0	Min   24   20   30   30   30   29   1   12   19   16   200     Min   35   19	DREXEL  DREXEL (1-2) Player  McCoy (F) Givens (F) Massenat (G) Lee (G) Thomas (G) Younger Ruffin  TOTALS  VIRGINIA (3-1) Player Scott (F) Sene (C) Evans (G) Harris (G) Harris (G) Harrill (G)	1-5 5-10 4-12 2-11 1-9 0-3 1-4 14-54 .259 1) FG 6-14 2-5 0-3 3-6 0-4	3FG 0-0 0-0 2-6 1-9 0-5 0-1 0-0 3-21 .143 3FG 1-2 0-0 0-0 1-3 0-2	FT 2-2 0-1 2-2 0-1 0-0 0-0 0-0 FT 8-10 0-0 0-0 5-5 2-2	O-D   1-5   4-6   2-2   2-3   1-3   0-0   15-22     O-D   1-9   2-3   0-2   0-1   0-0   0-0   0-0   0-0   0-0   0-0   0-0	Reb   6   10   4   0   5   3   37   Reb   10   5   2   1   0	19, 20 ness  PF P 1 3 3 4 4 4 1 4 4 4 4 4 4 4 2 3 3	0111 Cer ts   4 10 112 5 2 0 2 2 2 35 5 12 4 0 112 12 12 13 14 15 16 17 18 18 18 18 18 18 18 18 18 18	A 0 1 2 2 0 1 0 0 6 A 2 1 2 1 1 1	T0 1 0 4 3 3 2 0 1 14  T0 0 1 2 1 0	Bik St  0	Min   27   36   36   35   27   21   18   200   200     Min   34   33   18   30   33   33
CU IRGINIA  CU (3-0) ayer een (F) een (F) orns (G) ttler (G) dot (G) y osssland elds idderson illiams  OTALS  IRGINIA (2-1) ayer ott (F) ee (C) ans (G)	FG 1-3 3-8 6-10 0-2 4-4 0-0 1-1 1-5 2-5 1-5  19-43 .442 ) FG 5-10 1-2 1-4	3FG 0-0 0-0 1-2 3FG 0-0 0-0 1-2	FT 0-0 0-0 2-2 2-4 4-4 0-0 0-0 0-0 2-2 2-3 2-2 2-2 4-4 8-2 4 FT 3-6 3-4 0-1	November 1-2 0-0 0-1 1-7 2-3 0-0 0-2 1-3 0-3 0-1 1-2 6-24 3-5 2-2 1-1	ber **  **Beb   **	PF Pts 4 2 4 10 2 16 3 0 3 12 0 0 0 1 3 1 4 1 6 4 4 23 57  PF Pts 2 1 3 4 5 2 3	A   0   0   0   1   1   1   1   8     A   2   0   3   3	5 1 4 1 1 0 2 2 2 2 1 2 2 2 2 1 2	Bik   Sti	Min   24   20   30   30   30   29   1   12   19   16     200     Min   35   19   25	DREXEL  DREXEL (1-2) Player  McCoy (F) Givens (F) Massenat (G) Lee (G) Thomas (G) Younger Ruffin  TOTALS  VIRGINIA (3-1) Player Scott (F) Sene (C) Evans (G) Harris (G) Harris (G) Jeglinski	FG   1-5   5-10   4-12   2-11   1-9   0-3   1-4   14-54   .259     FG   6-14   2-5   0-0   3-6   0-4   2-7	3FG 0-0 0-0 0-0 2-6 1-9 0-5 0-1 0-0 3-21 .143 3FG 1-2 0-0 1-3 0-2 1-4	FT 2-2 0-1 2-2 0-1 0-0 0-0 0-0 0-0 FT 8-10 0-0 0-0 5-5 2-2 3-4	0-D 1-5 4-6 2-2 2-3 1-3 0-0 15-22  0-D 1-9 2-3 0-2 0-1 0-0 0-5	Reb   6   10   4   5   4   0   5   3   37     Reb   10   5   2   1   0   5   5   1   0   5   5   1   0   5   5   1   0   5   5   1   0   5   5   1   0   5   5   5   1   0   5   5   5   1   0   5   5   1   0   5   5   1   0   5   5   1   0   5   1   0   5   1   0   5   1   0   0   5   1   0   0   5   1   0   0   5   0   0   0   0   0   0   0	19, 20 nness  PF P 1 3 4 4 1 4 1 4 20 3 3	0111 Cer ts   4   10   12   5   2   0   2   8   ts   4   0   12   5   2   0   2   12   4   0   12   14   16   17   18   18	A 0 1 2 2 0 1 0 0 6 A 2 1 2 1 1 0 0	T0 1 0 4 3 3 2 0 1 14  T0 0 1 2 1 0 2	Bik Sti 0 0 0 1 0 0 0 0 1 0 3 1 0 2 4  Bik Sti 0 0 0 4 0 0 1 0 1 0 0 0 2	Min   27   36   36   35   27   21   18   200     Min   34   33   18   30   33   22
CU IRGINIA  CU (3-0) ayer  peen (F) porns (G) tler (G) dot (G) y possland llds derson lliams  ITALS  IRGINIA (2-1) ayer ott (F) ne (C) pris (G)	FG 1-3 3-8 6-10 0-2 4-4 0-0 1-1 1-5 2-5 1-5 19-43 .442 ) FG 5-10 1-2 1-4 3-9	3FG 0-0 0-1-1 0-1 0-1 0-1 0-1 0-1 0-1 0-1 0	FT 0-0 0 0-0 2-2 2-4 0-0 0-0 2-2 2-3 2-2 14-17 3-6 3-4 0-1 5-6	November 5	ber	PF Pts 4 2 4 10 2 16 3 0 3 12 0 0 1 3 1 4 1 6 4 4 2 3 57  PF Pts 2 13 4 5 2 13 4 5 2 13 2 13	A   0   0   4   1   0   0   0   1   1   1     8     A   2   0   3   3   3   3	70 5 1 4 1 1 0 2 2 2 2 1 2 2 2 2 2 1 2 5 0 0 0 0 0 0 0 0 0 0 0 0 0 0 0 0 0 0	Blk Stl 0 3 0 3	Min   24   20   30   30   30   29   1   12   19   16     200     Min   35   19   25   26	DREXEL  DREXEL (1-2) Player McCoy (F) Givens (F) Massenat (G) Lee (G) Thomas (G) Younger Ruffin  TOTALS  VIRGINIA (3-1) Player Scott (F) Sene (C) Evans (G) Harris (G) Harris (G) Harris (G) Zeglinski Brogdon	1-5 5-10 4-12 2-11 1-9 0-3 1-4 14-54 .259 1) FG 6-14 2-5 0-0 3-6 0-4 2-7 1-3	3FG 0-0 0-0 2-6 1-9 0-5 0-1 0-0 3-21 .143 3FG 1-2 0-0 0-0 1-3 0-2 1-4 0-1	FT 2-2 0-1 2-2 0-1 0-0 0-0 0-0 4-6 .667 FT 8-10 0-0 0-0 5-5 2-2 3-4 0-0	O-D   1-5   4-6   2-2   2-3   1-3   3-0   15-22     O-D   1-9   2-3   0-2   0-1   0-0   0-5   1-2   1-2	Reb   6   10   5   3   37   Reb   10   5   2   1   0   5   3	19, 20 ness  PF P 1 3 3 4 4 4 1 4 4 4 4 4 2 3 0 0 0 0	011 Cer ts   4   10   12   5   2   0   2   ts   4   0   12   5   2   0   2   12   4   0   12   12   14   16   17   18   18	A 0 1 2 2 0 1 0 6 A 2 1 1 0 0 0	<b>T0</b> 1 0 4 3 3 2 0 1 <b>14 T0</b> 0 1 2 1 0 2 1	Bik St	Min   27   36   36   35   27   21   18   200     Min   34   33   18   30   33   22   18
CU (3-0) ayer  Kinney (F) borns (G) ttler (G) dot (G) // sssland lds derson lliams  TALS  IRGINIA (2-1) ayer  ott (F) en (C) rris (G) rris (G) rris (G) rris (G) rris (G)	FG 1-3 3-8 6-10 0-2 4-4 0-0 1-1 1-5 2-5 1-5  19-43 .442  ) FG 5-10 1-2 1-4 3-9 2-8	3FG 0-0 0-0 1-1 0-1 0-1 5-13 .385 3FG 0-0 0-0 0-0 1-2 2-6 0-2	FT 0-0-0 2-2 2-4 0-0 0-0 2-2 2-3 2-2 2-3 2-2 FT 3-6 3-4 0-1 5-6 5-6 5-6	November 1-2 0-0 0-1 1-7 2-3 0-0 0-2 1-3 0-3 0-1 1-2 6-24 3-5 2-2 1-1 0-6 0-2	ber :	PF Pts 4 2 4 10 2 16 3 0 3 12 0 0 0 1 3 1 4 1 6 4 4 4 4 2 2 3 57 PF Pts 2 13 4 5 2 3 2 13 2 9	A   0   0   0   4   1   0   0   0   1   1   1   8     A   2   0   3   3   1   1   1   1   1   1   1   1	70 5 1 4 1 1 0 2 2 2 2 1 2 2 2 2 2 1 2 5 0 0 3 3 2 5 0 0 3 3 2 5 0 0 3 2 5 0 0 3 2 5 0 3 3 2 5 0 3 3 2 5 0 3 3 2 5 0 3 3 3 3 3 3 3 3 3 3 3 3 3 3 3 3 3 3	Blk   Stl	Min   24   20   30   30   30   29   1   12   19   16     200     Min   35   19   25   26   32	DREXEL  DREXEL (1-2) Player McCoy (F) Givens (F) Massenat (G) Lee (G) Thomas (G) Younger Ruffin  TOTALS  VIRGINIA (3-1) Player Scott (F) Sene (C) Evans (G) Harris (G) Harris (G) Harris (G) Harris (G) Harris (G) Harris (G) Ak. Mitchell	1-5 5-10 4-12 2-11 1-9 0-3 1-4 14-54 .259 1) FG 6-14 2-5 0-0 3-6 0-4 2-7 1-3 0-0	3FG 0-0 0-0 2-6 1-9 0-5 0-1 0-0 3-21 .143 3FG 1-2 0-0 1-3 0-2 1-4 0-1 0-0	FT 2-2 0-1 2-2 0-1 0-0 0-0 0-0 FT 8-10 0-0 0-0 5-5 2-2 3-4 0-0 0-0 0-0 0-0 0-0 0-0 0-0 0-0 0-0 0	0-D 1-5 4-6 2-2 2-3 1-3 0-0 2-3 3-0 15-22  0-D 1-9 0-D 0-5 1-2 0-0 0-5 1-2 0-0	Reb   6   10   4   5   4   0   5   3   37     Reb   1   0   5   2   1   0   5   5   3   0	19, 20 ness  PF P 1 3 3 4 4 4 4 4 4 4 4 4 4 4 4 4 4 4 4 4 4	D111 Cer  ts   4	A 0 1 2 2 0 1 0 6 A 2 1 1 0 0 0 2	<b>T0</b> 1 0 4 3 3 2 0 1 14 <b>T0</b> 0 1 2 1 1 1	Bik St	200 Min 34 33 18 30 33 22 18 10
CU (3-0) ayer  Kinney (F) een (F) oms (G) tler (G) dot (G) // sssland lds derson lliams  TALS  IRGINIA (2-1) ayer  ttt (F) ne (C) nrs (G) rrell (G) glinski	FG 1-3 3-8 6-10 0-2 4-4 0-0 1-1 1-5 2-5 1-5  19-43 .442  ) FG 5-10 1-2 1-4 3-9 2-8 2-2	3FG 0-0 0-0 1-1 0-1 0-1 0-0 0-0 1-2 2-6 0-0 2-2 2-2	FT 0-0 0-0 2-2 2-4 0-0 0-0 0-0 2-2 2-3 2-2 14-17 .824 FT 3-6 3-4 0-1 5-6 5-6 0-1	November 1-2	ber   ber   skeb   3   3   0   1   1   8   5   5   0   2   2   4   4   3   3   3   3   3   3   4   2   2   6   6   2   2   0   0     6   6   6   6   6   6   6	PF Pts 4 2 4 10 3 12 0 0 1 1 3 3 1 4 1 6 4 4  23 57  PF Pts 2 13 4 5 2 3 2 13 2 13 2 9 0 6	A   0   0   0   4   1   0   0   0   1   1   1     8     A   2   0   3   3   1   1   1	5 1 4 1 1 0 2 2 2 2 1 2 2 1 2 2 1 5 0 0 3 1 1 1 1 1 1 1 1 1 1 1 1 1 1 1 1 1	Bik   Sti	Min   24   20   30   30   30   29   1   12   19   16     200     Min   35   19   25   26   32   21	DREXEL  DREXEL (1-2) Player McCoy (F) Givens (F) Massenat (G) Lee (G) Thomas (G) Younger Ruffin  TOTALS  VIRGINIA (3-1) Player Scott (F) Sene (C) Evans (G) Harris (G) Harris (G) Harris (G) Zeglinski Brogdon	1-5 5-10 4-12 2-11 1-9 0-3 1-4 14-54 .259 1) FG 6-14 2-5 0-0 3-6 0-4 2-7 1-3	3FG 0-0 0-0 2-6 1-9 0-5 0-1 0-0 3-21 .143 3FG 1-2 0-0 0-0 1-3 0-2 1-4 0-1	FT 2-2 0-1 2-2 0-1 0-0 0-0 0-0 4-6 .667 FT 8-10 0-0 0-0 5-5 2-2 3-4 0-0	0-D 1-5 4-6 2-2 2-3 1-3 0-0 2-3 3-0 15-22  0-D 1-9 2-3 0-1 0-0 0-5 1-2 0-0 0-0 0-0	Reb   6   10   4   5   4   0   5   5   3   37     Reb   10   5   2   1   0   5   5   3   0   0   0	19, 20 ness  PF P 1 3 3 4 4 4 1 4 4 4 4 4 2 3 0 0 0 0	011 Cer ts   4 10 12 5 2 0 2 2 ts   4 0 12 5 2 0 2 2 1 4 0 1 1 2 1 4 1 0 1 1 1 2 1 2 1 4 1 1 2 1 2 1 2 1 2 1 2 1 2 1 2 2 2 2 3 4 4 4 4 4 4 4 4 4 4 4 4 4	A 0 1 2 2 0 1 0 6 A 2 1 1 0 0 0	<b>T0</b> 1 0 4 3 3 2 0 1 <b>14 T0</b> 0 1 2 1 0 2 1 1	Bik St	Min   27   36   36   35   27   21   18   200     Min   34   33   18   30   33   22   18
CU IRGINIA  CU (3-0) Ayer  Kinney (F) een (F) orns (G) eller (G) dot (G) // sssland dds derson liliams  TALS  IRGINIA (2-1) Ayer  tit (F) ee (C) ons (G) rris (G) rrell (G) lijinski gdon	FG 1-3 3-8 6-10 0-2 4-4 0-0 1-1 1-5 2-5 1-5  19-43 .442 ) FG 5-10 1-2 1-4 3-9 2-8 2-2 1-4	3FG 0-0 0-0 1-1 0-1 0-1 0-1 1-2 2-6 0-2 2-2 1-3	FT 0-0 0-0 2-2 2-4 0-0 0-0 2-2 2-3 2-2 2-2 FT 824 FT 3-6 5-6 5-6 0-1 3-4	November 1-2	ber :	PF Pts 4 2 4 10 2 16 3 0 3 12 0 0 0 1 3 3 1 4 1 6 4 4  23 57  PF Pts 2 3 2 13 2 9 0 6 2 6	A   0   0   4   1   0   0   0   1   1   1   1     8       A   2   0   3   3   3   1   1   0   0   0   0   0   0   0   0	TO 5 1 4 1 1 0 2 2 2 1 2 TO 3 2 5 0 3 1 4	Bik   Sti	Min   24   20   30   30   30   29   1   12   19   16     200     Min   35   19   25   26   32   21   16	DREXEL  DREXEL (1-2) Player  McCoy (F) Givens (F) Massenat (G) Lee (G) Thomas (G) Younger Ruffin  TOTALS  VIRGINIA (3-1) Player Scott (F) Sene (C) Evans (G) Harris (G) Harris (G) Harrell (G) Zeglinski Brogdon Ak. Mitchell Johnson	1-5 5-10 4-12 2-11 1-9 0-3 1-4 14-54 .259 1) FG 6-14 2-5 0-0 3-6 0-4 2-7 1-3 0-0 0-0	3FG 0-0 0-0 2-6 1-9 0-5 0-1 0-0 3-21 .143 3FG 1-2 0-0 0-3 0-2 1-4 0-1 0-0 0-0	FT 2-2 0-1 2-2 0-1 0-0 0-0 0-0    FT 8-10 0-0 0-0 0-0    FT 8-10 0-0 0-0 0-0 0-0 0-0 0-0 0-0 0-0 0-0	0-D 1-5 4-6 2-2 2-3 1-3 0-0 15-22  0-D 1-9 2-3 0-2 0-1 0-0 0-5 1-2 0-0 0-0 1-4	Reb   6   10   4   5   4   0   5   3   37   10   5   2   1   0   5   3   0   0   5   5   3   0   0   5   5   1   0   5   5   3   0   0   5   5   1   0   0   5   5   3   0   0   5   5   1   0   0   5   5   3   0   0   5   5   5   3   0   0   0   5   5   3   0   0   0   5   5   5   3   0   0   0   5   5   5   3   0   0   0   5   5   5   3   0   0   0   5   5   5   3   0   0   0   5   5   5   3   0   0   0   5   5   5   3   0   0   0   5   5   5   3   0   0   0   5   5   5   3   0   0   0   5   5   5   5   3   0   0   0   5   5   5   5   5   5   5	PF PF P 1 3 3 4 4 4 1 4 4 4 4 4 4 2 3 3 0 0 0 1 1 1	D111 Cer  ts   4   10   12   5   2   0   2   2   8   2   0   0   0   0   0   0   0   0   0	A 0 1 2 2 0 1 1 0 0 2 1 1 0 0 2 0 0	<b>TO</b> 1 0 4 3 3 2 0 0 1 <b>114 TO</b> 0 1 2 1 0 0 2 1 1 0 0 0 0 0 0 0 0 0 0 0	Bik St  0   0   0   0   0   0   0   0   0   0	Min   27   36   36   35   27   21   18   200
RGINIA  TU (3-0) yer  Ginney (F) en (F) ms (G) er (G) ot (G) ssland ds lerson liams  TALS  RGINIA (2-1) yer tt (F) e (C) ns (G) ris (G)	FG 1-3 3-8 6-10 0-2 4-4 0-0 1-1 1-5 2-5 1-5  19-43 .442  ) FG 5-10 1-2 1-4 3-9 2-8 2-2	3FG 0-0 0-0 1-1 0-1 0-1 0-0 0-0 1-2 2-6 0-0 2-2 2-2	FT 0-0 0-0 2-2 2-4 0-0 0-0 0-0 2-2 2-3 2-2 14-17 .824 FT 3-6 3-4 0-1 5-6 5-6 0-1	November 1-2	ber   ber   skeb   3   3   0   1   1   8   5   5   0   2   2   4   4   3   3   3   3   3   3   4   2   2   6   6   2   2   0   0     6   6   6   6   6   6   6	PF Pts 4 2 4 10 3 12 0 0 1 1 3 3 1 4 1 6 4 4  23 57  PF Pts 2 13 4 5 2 3 2 13 2 13 2 9 0 6	A   0   0   0   4   1   0   0   0   1   1   1     8     A   2   0   3   3   1   1   1	5 1 4 1 1 0 2 2 2 2 1 2 2 1 2 2 1 5 0 0 3 1 1 1 1 1 1 1 1 1 1 1 1 1 1 1 1 1	Bik   Sti	Min   24   20   30   30   30   29   1   12   19   16     200     Min   35   19   25   26   32   21	DREXEL  DREXEL (1-2) Player McCoy (F) Givens (F) Massenat (G) Lee (G) Thomas (G) Younger Ruffin  TOTALS  VIRGINIA (3-1) Player Scott (F) Sene (C) Evans (G) Harris (G) Harris (G) Harris (G) Harris (G) Harris (G) Harris (G) Ak. Mitchell	1-5 5-10 4-12 2-11 1-9 0-3 1-4 14-54 .259 1) FG 6-14 2-5 0-0 3-6 0-4 2-7 1-3 0-0	3FG 0-0 0-0 2-6 1-9 0-5 0-1 0-0 3-21 .143 3FG 1-2 0-0 0-3 0-2 1-4 0-1 0-0 0-0	FT 2-2 0-1 2-2 0-1 0-0 0-0 0-0 FT 8-10 0-0 0-0 5-5 2-2 3-4 0-0 0-0 0-0 0-0 0-0 0-0 0-0 0-0 0-0 0	0-D 1-5 4-6 2-2 2-3 1-3 0-0 2-3 3-0 15-22  0-D 1-9 2-3 0-1 0-0 0-5 1-2 0-0 0-0 0-0	Reb   6   10   4   5   4   0   5   3   37   10   5   2   1   0   5   3   0   0   5   5   3   0   0   5   5   3   0   0   5   5   1   0   0   5   5   3   0   0   5   5   3   0   0   5   5   3   0   0   5   5   5   6   6   6   6   6   6   6	19, 20 ness  PF P 1 3 3 4 4 4 4 4 4 4 4 4 4 4 4 4 4 4 4 4 4	D111 Cer  ts   4   10   12   5   2   0   2   2   8   2   0   0   0   0   0   0   0   0   0	A 0 1 2 2 0 1 0 6 A 2 1 1 0 0 0 2	<b>TO</b> 1 0 4 3 3 2 0 0 1 <b>114 TO</b> 0 1 2 1 0 0 2 1 1 0 0 0 0 0 0 0 0 0 0 0	Bik St	200 Min 34 33 18 30 33 22 18 10

DREXEL VIRGINIA 14 28 21 21 35 49

Technicals:

Attendance: n/a

none

Joe Lindsay, Bernard Clinton, Bob Testa



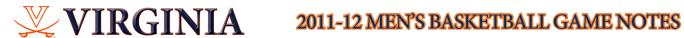
VIRGINIA (4-1)		FT. LOD Date LOT Dec LA TO Dile Cel LAtin
DRAKE	52	Sports & Fitness Center • St. Thomas, USVI
VIRGINIA	60	November 21, 2011

VIRGINIA (4	I-1)											
Player	Í FG	3FG	FT	0-D	Reb	PF	Pts	Α	TO	BII	k Stl	Min
Scott (F)	4-6	0-1	6-6	2-7	9	3	14	2	4	0	0	35
Sene (C)	3-5	0-0	1-2	1-0	1	3	7	0	1	0	3	18
Evans (G)	0-2	0-1	1-2	0-0	0	3	1	1	3	0	1	33
Harris (G)	6-11	0-2	6-6	0-1	1	2	18	2	3	0	1	35
Harrell (G)	0-0	0-0	0-0	0-0	0	0	0	0	3	1	1	13
Zeglinski	1-3	0-1	2-3	0-3	3	4	4	1	1	0	3	19
Brogdon	3-7	0-0	2-2	0-5	5	2	8	2	1	0	1	29
Ak. Mitchell	3-4	0-0	0-0	1-2	3	4	6	0	0	0	0	14
Johnson	0-0	0-0	2-2	0-0	0	0	2	0	0	0	0	4
				1-0	1							
TOTALS	20-38	0-5	20-23	5-18	23	21	60	8	16	1	10	200

TOTALS	20-38	0-5	20-23	5-18 23	21 60	8	16 1	10	200
	.526	.000	.870						

FG	3FG	FT	0-D	Reb	PF	Pts	Α	TO	Blk	Stl	Min
0-2	0-0	0-0	2-1	3	3	0	1	3	0	3	26
0-3	0-0	2-2	1-2	3	4	2	0	2	1	0	20
4-12	0-4	6-6	0-3	3	1	14	2	0	0	0	38
2-5	0-0	5-6	2-3	5	2	9	1	1	0	1	26
4-8	1-4	3-4	0-2	2	5	12	0	3	0	3	23
2-3	1-2	0-0	0-2	2	0	5	0	2	0	0	17
1-3	0-0	0-0	0-1	1	2	2	1	1	0	1	21
2-2	0-0	2-4	0-0	0	1	6	1	1	0	0	14
1-3	0-0	0-1	0-1	1	2	2	0	2	0	1	15
			4-0	4				1			
16-41	2-10	18-23	9-15	24	20	52	6	16	1	9	200
.390	.200	.783									
	0-2 0-3 4-12 2-5 4-8 2-3 1-3 2-2 1-3	0-2 0-0 0-3 0-0 4-12 0-4 2-5 0-0 4-8 1-4 2-3 1-2 1-3 0-0 2-2 0-0 1-3 0-0	0-2 0-0 0-0 0-3 0-0 2-2 4-12 0-4 6-6 2-5 0-0 5-6 4-8 1-4 3-4 2-3 1-2 0-0 1-3 0-0 0-0 2-2 0-0 2-4 1-3 0-0 0-1 16-41 2-10 18-23	0-2 0-0 0-0 2-1 0-3 0-0 2-2 1-2 4-12 0-4 6-6 0-3 2-5 0-0 5-6 2-3 4-8 1-4 3-4 0-2 2-3 1-2 0-0 0-2 1-3 0-0 0-0 0-1 2-2 0-0 2-4 0-0 1-3 0-0 0-1 0-1 4-0  16-41 2-10 18-23 9-15	0-2 0-0 0-0 2-1 3 0-3 0-0 2-2 1-2 3 4-12 0-4 6-6 0-3 3 2-5 0-0 5-6 2-3 5 4-8 1-4 3-4 0-2 2 2-3 1-2 0-0 0-2 2 1-3 0-0 0-0 0-1 1 2-2 0-0 2-4 0-0 0 1-3 0-0 0-1 0-1 1 4-0 4	0-2 0-0 0-0 2-1 3 3 3 0-3 0-0 2-2 1-2 3 4 4-12 0-4 6-6 0-3 3 1 2-5 0-0 5-6 2-3 5 2 2-3 1-2 0-0 0-2 2 0 1-3 0-0 0-0 0-1 1 2 2-2 0-0 2-4 0-0 0 1 1-3 0-0 0-1 1 1 2 1-3 0-0 0-1 1 1 2 1-3 0-0 0-1 1 1 2 1-3 0-0 0-1 1 1 2 1-4 0-1 1 1 2 1-4 1-5 0-0 1 1 1 1 1 1 1 1 1 1 1 1 1 1 1 1 1 1	0-2         0-0         0-0         2-1         3         3         0           0-3         0-0         2-2         1-2         3         4         2           4-12         0-4         6-6         0-3         3         1         14           2-5         0-0         5-6         2-3         5         2         9           4-8         1-4         3-4         0-2         2         5         12           2-3         1-2         0-0         0-2         2         0         5           1-3         0-0         0-0         0-1         1         2         2           2-2         0-0         2-4         0-0         0         1         6           1-3         0-0         0-1         0-1         1         2         2           2-2         0-0         2-4         0-0         0         1         6           1-3         0-0         0-1         0-1         1         2         2           4-0         4         4-0         4         4-0         4         4-0         4           1-6         41         2-1         18-23	0-2 0-0 0-0 2-1 3 3 0 1 0-3 0-0 2-2 1-2 3 4 2 0 4-12 0-4 6-6 0-3 3 1 14 2 2-5 0-0 5-6 2-3 5 2 9 1 4-8 1-4 3-4 0-2 2 5 512 0 2-3 1-2 0-0 0-2 2 0 5 0 1-3 0-0 0-0 0-1 1 2 2 1 2-2 0-0 2-4 0-0 0 1 6 1 1-3 0-0 0-1 0-1 1 2 2 0 1-3 1-3 0-0 1 0-1 1 2 2 0 1-3 1-3 0-0 1 0-1 1 2 2 0 1-4 0-4 0-4 0-4 0-1 1 1 2 2 0 1-6-41 2-10 18-23 9-15 24 20 52 6	0-2         0-0         0-0         2-1         3         3         0         1         3           0-3         0-0         2-2         1-2         3         4         2         0         2           4-12         0-4         6-6         0-3         3         1         14         2         0         2           2-5         0-0         5-6         2-3         5         2         9         1         1         4         8         1-4         3-4         0-2         2         5         12         0         3           2-3         1-2         0-0         0-2         2         0         5         0         2           1-3         0-0         0-0         0-1         1         2         2         1         1           2-2         0-0         2-4         0-0         0         1         6         1         1           2-2         0-0         2-4         0-0         0         1         6         1         1           1-3         0-0         0-1         0-1         1         2         2         0         2           4-0         4<	0-2         0-0         0-0         2-1         3         3         0         1         3         0           0-3         0-0         2-2         1-2         3         4         2         0         2         1           4-12         0-4         6-6         0-3         3         1         14         2         0         0           2-5         0-0         5-6         2-3         5         2         9         1         1         0	0-2 0-0 0-0 2-1 3 3 0 1 3 0 3 0-3 0-0 2-2 1-2 3 4 2 0 2 1 0 4-12 0-4 6-6 0-3 3 1 14 2 0 0 0 0 2-5 0-0 5-6 2-3 5 2 9 1 1 0 1 4-8 1-4 3-4 0-2 2 5 12 0 3 0 3 2-3 1-2 0-0 0-2 2 0 5 0 2 0 0 1-3 0-0 0-0 0-1 1 2 2 2 1 1 0 1 2-2 0-0 2-4 0-0 0 1 6 1 1 0 0 1-3 0-0 0-1 0-1 1 2 2 2 0 2 0 1 1-3 0-0 0-1 0-1 1 2 2 2 0 2 0 1 1-3 0-0 1 0-1 1 2 2 2 0 2 0 1 1-3 0-0 1 0-1 1 2 2 2 0 2 0 1 1-3 0-0 1 0-1 1 2 2 2 0 2 0 1 1-3 0-0 0-1 0-1 1 2 2 2 0 2 0 1 1-3 0-0 0-1 0-1 1 2 2 2 0 2 0 1

VIRGINIA DRAKE	26 15	34 37	60 52	



# VIRGINIA TEAM AND INDIVIDUAL HIGHS FOR THE 2011-12 SEASON

Team Points:	75	vs. South Carolina State	Individual Points:	21	Mike Scott vs. Drexel
FG Att:	51	vs. South Carolina State (25-51)	FG Att:	14	Mike Scott vs. Drexel (6-14)
FG Made:	25	vs. South Carolina State (25-51)	FG Made:	6	on three occasions
FG %:	52.6	vs. Drake (20-38)	FG %:*	83.3	Jontel Evans vs. Winthrop (5-6)
3-FG Att:	19	vs. South Carolina State (8-19)	3-FG Att:	8	Joe Harris vs. South Carolina State (3-8)
					Joe Harris vs. Winthrop (2-8)
3-FG Made:	8	vs. South Carolina State (8-19)	3-FG Made:	3	Joe Harris vs. South Carolina State (3-8)
					KT Harrell (3-6) vs. South Carolina State
3-FG %:	42.1	vs. South Carolina State (8-19)	3-FG%: **	50.0	KT Harrell (3-6) vs. South Carolina State
FT Att:	29	vs.TCU (19-29)	FT Att:	10	Mike Scott (8-10) vs. Drexel
FT Made:	20	vs. Drake (20-23)	FT Made:	8	Mike Scott (8-10) vs. Drexel
FT %:	100.0	vs. Winthrop (19-19)	FT %:*	100.0	on three occasions (6-6)
Rebounds:	44	vs. South Carolina State	Rebounds:	15	Mike Scott vs. South Carolina State
Assists:	18	vs. South Carolina State	Assists:	4	on three occasions
Turnovers:	19	vs.TCU	Turnovers:	5	Jontel Evans vs. TCU
Blocks:	4	vs. Drexel	Blocks:	4	Assane Sene vs. Drexel
Steals:	10	vs. Drake	Steals:	3	on three occasions
Fouls:	21	vs. Drake			

# **OPPONENT TEAM AND INDIVIDUAL HIGHS FOR THE 2010-11 SEASON**

Team			Individual		
Points:	57	byTCU	Points:	16	Hank Thorns (TCU)
					Reggie Middleton (Winthrop)
FG Att:	54	by Drexel (14-54)	FG Att:	12	Ben Simons (4-12, Drake)
					Frantz Massenat (4-12, Drexel)
FG Made:	19	by TCU (19-43)	FG Made:	6	Hank Thorns (6-10, TCU)
FG%:	44.2	byTCU (19-43)	FG%:*	60.0	Hank Thorns (6-10, TCU)
3-FG Att:	21	by Drexel (3-21)	3-FG Att:	9	Damion Lee (1-9, Drexel)
3-FG Made:	5	by TCU (5-13)	3-FG Made:	2	on six occasions
		by Winthrop (5-13)			
3-FG %:	38.5	by TCU (5-13)	3-FG%:**	66.7	Andre Jones (2-3, Winthrop)
		by Winthrop (5-13)			
FT Att:	23	by Drake (18-23)	FT Att:	8	Reggie Middleton (5-8, Winthrop)
FT Made:	18	by Drake (18-23)	FT Made:	6	Ben Simons (6-6, Drake)
FT %:	82.4	by TCU (14-17)	FT %:*	100.0	Ben Simons (6-6, Drake)
Rebounds:	37	by Drexel	Rebounds:	10	Samme Givens (Drexel)
Assists:	8	byTCU	Assists:	4	Hank Thorns (TCU), Joab Jerome (Winthrop)
Turnovers:	21	byTCU	Turnovers:	5	Adrick McKinney (TCU)
Blocks:	3	by South Carolina State	Blocks:	2	Dante Wooten (South Carolina State)
Steals:	9	by Drake	Steals:	3	on three occasions
Fouls:	23	byTCU			

# **VIRGINIA AND OPPONENT TEAM LOWS FOR THE 2010-11 SEASON**

Virginia			Opponent		
Points:	49	vs. Drexel	Points:	35	by Drexel
FG Att:	38	vs. Drake (20-38)	FG Att:	41	by Drake (16-41)
FG Made:	14	vs. Drexel (14-39)	FG Made:	13	by South Carolina State (13-51)
FG %:	35.9	vs. Drexel (14-39)	FG %:	25.5	by South Carolina State (13-51)
3-FG Att:	5	vs. Drake (0-5)	3-FG Att:	10	by Drake (2-10)
3-FG Made:	0	vs. Drake (0-5)	3-FG Made:	2	by Drake (2-10)
3-FG %:	0.0	vs. Drake (0-5)	3-FG %:	14.3	by Drexel (3-21)
FT Att:	19	vs. Winthrop (19-19)	FT Att:	6	by Drexel (4-6)
FT Made:	17	vs. South Carolina State (17-23)	FT Made:	4	by Drexel (4-6)
FT %:	65.5	vs.TCU (19-29)	FT %:	45.0	by South Carolina State (9-20)
Rebounds:	23	vs. Drake	Rebounds:	20	by Winthrop
Assists:	8	vs. Drake	Assists:	5	by Winthrop
Turnovers:	8	vs. Drexel	Turnovers:	10	by Winthrop
Blocks:	1	vs. TCU, Drake	Blocks:	0	byTCU
Steals:	2	vs. Winthrop	Steals:	3	by Winthrop, TCU
Fouls:	16	vs. Winthrop, Drexel	Fouls:	18	by Winthrop

<sup>\*-</sup>min 5 made \*\*-min 3 attempts



# THE CAVALIERS' RECORD IN 2011-12 WHEN UVa:

leads at halftime	4-0
trails at halftime	
tied at halftime	
goes into overtime	
leads by 10 or more points	4-0
trails by 10 or more points	
shoots 50% or better	
shoots less than 50%	
shoots less than 45%	
shoots less than 40%	
opponent shoots 50% or better	0-0
opponent shoots less than 50%	
opponent shoots less than 45%	
opponent shoots less than 40%	
has higher FG% than opponent	
has lower FG% than opponent	
has same FG% as opponent	
outrebounds its opponent	.o o ე_∩
is outrebounded by opponent	.∠ 0 2 <sub>-</sub> 1
has same rebounds as opponent	Λ <u>-</u> Λ
has more offensive rebounds than opponent	.0 0 2 <sub>-</sub> 1
has fewer offensive rebounds than opponenthas	
has same offensive rebounds as opponenthas same offensive rebounds as opponent	
has fewer turnovers than opponent	
has more turnovers than opponenthas more turnovers than opponent	
has same turnovers as opponent	
has fewer than 10 turnovers	
opponent has fewer than 10 turnovers	
shoots more FTs than opponent	2-1
shoots fewer FTs than opponent	
shoots the same FTs as opponent	
has game decided by 10 points or less	
has game decided by 5 points or lesshas	
scores <60 points	
scores 60-69 points	
scores 70-79 points	
scores 80-89 points	
scores 90+ points	
allows <60 points	
allows 60-69 points	
allows 70-79 points	
allows 80-89 points	
allows 90+ points	
wins the tip	
loses the tip	
,	

#### **VIRGINIA IN ITS 4 WINS:**

46.6 (81-174)
86.0 (74-86)
31.5 (17-54)
6.5 (26)
32.8 (131)
+5.3 (32.8-27.5)
12.0 (48)
11.8 (47)
63.3 (253)
31.9 (60-188)
43.3 (173)
13.8 (55)
17.0 (68)

#### **VIRGINIA IN ITS 1 LOSS:**

UVa's FG percentage	37.5 (15-40)
UVa's FT percentage	65.5 (19-29)
UVa's 3FG percentage	40.0 (6-15)
UVa's offensive rebounds /game	9.0 (9)
UVa's rebounds/game	28.0 (28)
UVa's rebound margin/game	-2.0 (28.0-30.0)
UVa's assists/game	11.0 (11)
UVa's turnovers/game	19.0 (19)
UVa's points/game	55.0 (55)
Opponent's FG percentage	44.2 (19-43)
Opponent's 3FG percentage	38.5 (5-13)
Opponent's points./game	57.0 (57)
Opponent's turnovers/game	21.0 (21)
Opponent's FT attempts/game	17.0 (17)

# **ADDITIONAL TEAM INFORMATION ...** Largest halftime lead:

Largest halftime deficit:

Largest halftime deficit overcome in a victory: Largest halftime lead surrendered in a loss: Largest deficit overcome in a victory:

Largest lead surrendered in a loss:

Largest deficit at any time:

Largest lead at any time:

Most consecutive points scored:

Most consecutive points allowed:

15 vs. South Carolina State (33-18) 6 vs. TCU (23-29)

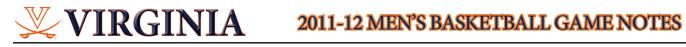
3 vs. Winthrop (trailed 41-44 @10:30, 2nd Half) 5 vs. TCU (led 12-7 @ 12:03, 1st Half)

11 vs. TCU (trailed 17-28 @ 1:56, 1st Half)

40 vs. South Carolina State (led 75-35 @ 0:47, 2nd Half)

24 vs. South Carolina State

14 vs. TCU



# **VIRGINIA'S LEADING PERFORMERS IN 2011-12...**

OPPONENT	SCORE	POINTS	REBOUNDS	ASSISTS
South Carolina State	W 75-38	KT Harrell (13)	Mike Scott (15)	Malcolm Brogdon (4)
		Joe Harris (13)		Joe Harris (4)
Winthrop	W 69-48	Mike Scott (18)	Mike Scott (8)	KT Harrell (4)
vs. TCU	L 55-57	Joe Harris (13)	Mike Scott (8)	Jontel Evans (3)
		Mike Scott (13)		Joe Harris (3)
vs. Drexel	W 49-35	Mike Scott (21)	Mike Scott (10)	Three tied (2)
vs. Drake	W 60-52	Joe Harris (18)	Mike Scott (9)	Three tied (2)

# **LED VIRGINIA IN...**

SCORING						
	'12	'11	'10	<b>'09</b>	<b>'08</b>	Career
Scott	3	4	9	2	-	18
Harris	3	6				9
Harrell	1	5				6
Zeglinski	-	2	1	1	-	4
Sene	-	2	-	-		2

REBOUNDIN	REBOUNDING													
	'12	'11	'10	<b>'09</b>	<b>'08</b>	Career								
Scott	5	9	20	13	8	55								
Sene	-	12	3	5		20								
Zeglinski	-	-	6	1	-	7								
Harris	-	6				6								
Akil Mitchell	-	2				2								
Harrell	-	1				1								
Evans	-	-	1			1								

ASSISTS						
	'12	'11	'10	<b>'09</b>	<b>'08</b>	Career
Zeglinski	-	11	11	13	-	35
Evans	2	19	7			28
Scott	2	-	2	3	-	7
Harris	3	2				5
Brogdon	2					2
Harrell	1	1				2
Akil Mitchell	1	1				2

# 2011-12 Virginia Basketball Virginia Season Schedule/Results & Leaders (as of Nov 23, 2011) All games

RECORD:	OVERALL	HOME	AWAY	NEUTRAL
ALL GAMES	4-1	2-0	0-0	2-1
CONFERENCE	0-0	0-0	0-0	0-0
NON-CONFERENCE	4-1	2-0	0-0	2-1

Date	Opponent		Score		Att.	High Points	High Rebounds
11/13/11	SOUTH CAROLINA STATE	W	75-38		8954	(13)Joe Harris	(15)Mike Scott
						(13)KT Harrell	
11/15/11	WINTHROP	W	69-48		7983	(18)Mike Scott	(8)Mike Scott
11/18/11	vs TCU		55-57	L		(13)Mike Scott	(8)Mike Scott
						(13)Joe Harris	
11/19/11	vs Drexel	W	49-35			(21)Mike Scott	(10)Mike Scott
11/21/11	vs Drake	W	60-52		2322	(18)Joe Harris	(9)Mike Scott

### \* - Conference game

Attendance Summary	Games	Attend	Avg/Game
Home	2	16937	8468
Away	0	0	0
Neutral	3	2322	774
Total	5	19259	3852

# 2011-12 Virginia Basketball Virginia Points-Rebounds-Assists (as of Nov 23, 2011) All games

				00	01	05	11	12	13	21
Opponent	Date	Score		BROWMAN,DO	EVANS,JONT	SENE, ASSAN	VOZENILEK,	HARRIS,JOE	ZEGLINSKI,	MITCHELL,A
SOUTH CAROLINA STATE	11/13/11	75-38	W	3-1-0	8-3-3	7-5-0	0-0-0	13-6-4	DNP	0-0-0
WINTHROP	11/15/11	69-48	W	0-0-0	17-2-1	10-3-0	DNP	6-2-2	DNP	DNP
vs TCU	11/18/11	55-57	L	DNP	3-2-3	5-4-0	DNP	13-6-3	6-0-1	DNP
vs Drexel	11/19/11	49-35	W	DNP	0-2-2	4-5-1	DNP	12-1-1	8-5-0	DNP
vs Drake	11/21/11	60-52	W	DNP	1-0-1	7-1-0	DNP	18-1-2	4-3-1	DNP
				22	23	24	25	30	34	
Opponent	Date	Score		BROGDON,MA	SCOTT,MIKE	HARRELL,KT	MITCHELL,A	ROGERS,THO	JOHNSON,JA	
SOUTH CAROLINA STATE	11/13/11	75-38	W	9-2-4	8-15-2	13-4-3	8-2-0	0-0-1	6-3-1	
MINITUDOD										
WINTHROP	11/15/11	69-48	W	8-3-3	18-8-0	8-2-4	2-7-3	DNP	0-1-0	
vs TCU	11/15/11 11/18/11	69-48 55-57	W L	8-3-3 6-1-0	18-8-0 13-8-2	8-2-4 9-2-1	2-7-3 0-2-1	DNP DNP	0-1-0 DNP	
			W L W							

# 2011-12 Virginia Basketball Virginia Team Game-by-Game Comparison (as of Nov 23, 2011) All games

Opponent	1st	2nd	Score	Mar	Total FG	FG Pct	3-Pointers	3FG Pct	Free Throws	FT Pct	Rebo	unds	Assist	T/Over	Block	Steal	Fouls
SOUTH CAROLINA STATE	33/18	42/20	75-38	+37	25-51/13-51	.490/.255	8-19/3-16	.421/.188	17-23/9-20	.739/.450	44/29	+15	18/6	14/15	2/3	9/7	17/21
WINTHROP	25/22	44/26	69-48	+21	22-46/17-42	.478/.405	6-18/5-13	.333/.385	19-19/9-19	1000/.474	33/20	+13	13/5	9/10	3/2	2/3	16/18
TCU	23/29	32/28	55-57	(2)	15-40/19-43	.375/.442	6-15/5-13	.400/.385	19-29/14-17	.655/.824	28/30	(2)	11/8	19/21	1/0	7/3	18/23
Drexel	28/14	21/21	49-35	+14	14-39/14-54	.359/.259	3-12/3-21	.250/.143	18-21/4-6	.857/.667	31/37	(6)	9/6	8/14	4/2	5/4	16/20
Drake	26/15	34/37	60-52	+8	20-38/16-41	.526/.390	0-5/2-10	.000/.200	20-23/18-23	.870/.783	23/24	(1)	8/6	16/16	1/1	10/9	21/20

Note: Game totals are displayed in the format TEAM/OPPONENT for each category

# 2011-12 Virginia Basketball Virginia Game-by-Game Highs (as of Nov 23, 2011) All games

Opponent	Date	Score	Points	Rebounds	Assists	Steals	Blocked shots
SOUTH CAROLINA STATE	11/13/11	75-38	13-KT Harrell Joe Harris	15-Mike Scott	4-Joe Harris Malcolm Brogdon	2-Doug Browman KT Harrell	1-Angus Mitchell Jontel Evans
WINTHROP	11/15/11	69-48	18-Mike Scott	8-Mike Scott	4-KT Harrell	1-Jontel Evans Malcolm Brogdon	1-Mike Scott Assane Sene Akil Mitchell
vs TCU	11/18/11	55-57	13-Joe Harris Mike Scott	8-Mike Scott	3-Jontel Evans Joe Harris	3-Mike Scott	1-KT Harrell
vs Drexel	11/19/11	49-35	21-Mike Scott	10-Mike Scott	2-Jontel Evans Akil Mitchell Mike Scott	2-Sammy Zeglinski	4-Assane Sene
vs Drake	11/21/11	60-52	18-Joe Harris	9-Mike Scott	2-Malcolm Brogdon Mike Scott Joe Harris	3-Assane Sene Sammy Zeglinski	1-KT Harrell

# 2011-12 Virginia Basketball Virginia Team Game-by-Game (as of Nov 23, 2011) All games

### TEAM STATISTICS

				Tota	ı	3-Point	ers	Free th	rows		Rebou	ınds								
Opponent	Date	Score		fg-fga	pct	3fg-fga	pct	ft-fta	pct	off	def	tot	avg	pf	a	t/o	blk	stl	pts	avg
SOUTH CAROLINA STAT	11/13/11	75-38	W	25-51	.490	8-19	.421	17-23	.739	10	34	44	44.0	17	18	14	2	9	75	75.0
WINTHROP	11/15/11	69-48	W	22-46	.478	6-18	.333	19-19	1.000	6	27	33	38.5	16	13	9	3	2	69	72.0
vs TCU	11/18/11	55-57	L	15-40	.375	6-15	.400	19-29	.655	9	19	28	35.0	18	11	19	1	7	55	66.3
vs Drexel	11/19/11	49-35	W	14-39	.359	3-12	.250	18-21	.857	5	26	31	34.0	16	9	8	4	5	49	62.0
vs Drake	11/21/11	60-52	W	20-38	.526	0-5	.000	20-23	.870	5	18	23	31.8	21	8	16	1	10	60	61.6
Virginia		308		96-214	.449	23-69	.333	93-115	.809	35	124	159	31.8	88	59	66	11	33	308	61.6
Opponents		230		79-231	.342	18-73	.247	54-85	.635	41	99	140	28.0	102	31	76	8	26	230	46.0

Games played: 5 Points/game: 61.6 FG Pct: 44.9 3FG Pct: 33.3 FT Pct: 80.9 Rebounds/game: 31.8 Assists/game: 11.8 Turnovers/game: 13.2 Assist/turnover ratio: 0.9 Steals/game: 6.6

Blocks/game: 2.2

# 2011-12 Virginia Basketball Virginia Overall Team Statistics (as of Nov 23, 2011) All games

TEAM STATISTICS	VA	OPP
SCORING	308	230
Points per game	61.6	46.0
Scoring margin	+15.6	-
FIELD GOALS-ATT	96-214	79-231
Field goal pct	.449	.342
3 POINT FG-ATT	23-69	18-73
3-point FG pct	.333	.247
3-pt FG made per game	4.6	3.6
FREE THROWS-ATT	93-115	54-85
Free throw pct	.809	.635
F-Throws made per game	18.6	10.8
REBOUNDS	159	140
Rebounds per game	31.8	28.0
Rebounding margin	+3.8	-
ASSISTS	59	31
Assists per game	11.8	6.2
TURNOVERS	66	76
Turnovers per game	13.2	15.2
Turnover margin	+2.0	-
Assist/turnover ratio	0.9	0.4
STEALS	33	26
Steals per game	6.6	5.2
BLOCKS	11	8
Blocks per game	2.2	1.6
WINNING STREAK	2	-
Home win streak	2	-
ATTENDANCE	16937	2322
Home games-Avg/Game	2-8468	0-0
Neutral site-Avg/Game	-	3-774

Score by Periods	1st	2nd	Totals
Virginia	135	173	308
Opponents	98	132	230

# 2011-12 Virginia Basketball Virginia Season Box Score (as of Nov 23, 2011) All games

RECORD:	OVERALL	HOME	AWAY	NEUTRAL
ALL GAMES	4-1	2-0	0-0	2-1
CONFERENCE	0-0	0-0	0-0	0-0
NON-CONFERENCE	4-1	2-0	0-0	2-1

					Total		3-Poi	nt	F-Thro	w		Rebou	nds									
##	Player	gp-gs	min	avg	fg-fga	fg%	3fg-fga	3fg%	ft-fta	ft%	off	def	tot	avg	pf	dq	a	to	blk	stl	pts	avg
23	Mike Scott	5-5	158	31.6	24-48	.500	1-3	.333	25-32	.781	14	36	50	10.0	9	0	8	10	1	4	74	14.8
12	Joe Harris	5-5	152	30.4	18-46	.391	8-27	.296	18-19	.947	1	15	16	3.2	8	0	12	6	0	3	62	12.4
05	Assane Sene	5-5	115	23.0	12-22	.545	0-0	.000	9-11	.818	6	12	18	3.6	15	0	1	6	5	4	33	6.6
22	Malcolm Brogdon	5-0	115	23.0	9-23	.391	4-11	.364	11-12	.917	3	11	14	2.8	7	0	9	10	0	4	33	6.6
24	KT Harrell	5-5	139	27.8	10-32	.313	3-13	.231	9-10	.900	0	8	8	1.6	6	0	9	9	2	3	32	6.4
13	Sammy Zeglinski	3-0	62	20.7	5-12	.417	3-7	.429	5-8	.625	0	8	8	2.7	4	0	2	4	0	5	18	6.0
01	Jontel Evans	5-5	128	25.6	10-17	.588	3-5	.600	6-8	.750	2	7	9	1.8	15	0	10	13	1	5	29	5.8
25	Akil Mitchell	5-0	92	18.4	7-10	.700	0-0	.000	2-5	.400	4	10	14	2.8	15	0	6	5	1	3	16	3.2
34	James Johnson	4-0	24	6.0	0-1	.000	0-0	.000	8-10	.800	0	4	4	1.0	6	0	1	1	0	0	8	2.0
00	Doug Browman	2-0	7	3.5	1-2	.500	1-2	.500	0-0	.000	0	1	1	0.5	2	0	0	0	0	2	3	1.5
30	Thomas Rogers	1-0	4	4.0	0-1	.000	0-1	.000	0-0	.000	0	0	0	0.0	1	0	1	1	0	0	0	0.0
11	Rob Vozenilek	1-0	3	3.0	0-0	.000	0-0	.000	0-0	.000	0	0	0	0.0	0	0	0	0	0	0	0	0.0
21	Angus Mitchell	1-0	1	1.0	0-0	.000	0-0	.000	0-0	.000	0	0	0	0.0	0	0	0	0	1	0	0	0.0
	Team										5	12	17					1				
	Total	5	1000		96-214	.449	23-69	.333	93-115	.809	35	124	159	31.8	88	0	59	66	11	33	308	61.6
	Opponents	5	1000		79-231	.342	18-73	.247	54-85	.635	41	99	140	28.0	102	3	31	76	8	26	230	46.0

Score by Periods	1st	2nd	Totals
Virginia	135	173	308
Opponents	98	132	230