

2011-12 CAVALIER MEN'S BASKETBALL GAME NOTES

2011-12 Schedule/Results

11/13 11/15 11/18 11/19 11/21 11/25 11/29	SC STATE WINTHROP vs. TCU ¹ vs. Drexel ¹ vs. Drake ¹ GREEN BAY #14 MICHIGAN ²	[ESPN3] [RSN^] [ESPNU] [ESPN2^]	W 75-38 W 69-48 L 55-57 W 49-35 W 60-52 W 68-42 W 70-58
12/3	LONGWOOD	[RSN ^]	W 86-53
12/6	GEORGE MASON	[ESPN3]	W 68-48
12/18	at Oregon	[FSN]	W 67-54
12/21		T Sports NW]	W 83-77
12/27	MD-EASTERN SHO	re [accdn]	W 69-42
12/30	TOWSON	[ESPN3]	W 57-50
1/2	at LSU	[CSS^]	W 57-52
1/7	MIAMI *	[ESPNU ^]	W 52-51
1/12	at #8 Duke *	[ESPN^]	9:00 pm
1/19	at Georgia Tech *	[ACCN%^]	8:00 pm
1/22	VIRGINIA TECH *	[ESPNU]	6:00 pm
1/26	BOSTON COLLEGE	. []	9:00 pm
1/28	at NC State *	[ESPN2^]	8:00 pm
1/31	CLEMSON *	[ESPN2 ^]	7:00 pm
2/4	at Florida State *	[ACCN%^]	1:00 pm
2/8	WAKE FOREST *	[RSN]	7:30 pm
2/11	at North Carolina *	[ACCN%^]	1:00 pm
2/14	at Clemson *	[ESPNU]	7:00 pm
2/18	MARYLAND *	[ACCN% ^]	1:00 pm
2/21	at Virginia Tech *	[ESPNU]	9:00 pm
2/25	N. CAROLINA * [ES	_	4:00 pm
3/1	FLORIDA ST. * [ESI	_	7:00 pm
3/4	at Maryland *	[ACCN^]	2:00 pm
3/8-11	at ACC Tournament	t (Atlanta, Ga	.)

* ACC game 1 Paradise Jam; St. Thomas, U.S. Virgin Islands 2 Big Ten/ACC Challenge

[ACCDN] – ACC Digital Network [ACCN] – ACC Network (% denotes split broadcast) [RSN] – Regional Sports Networks

^ also available online on ESPN3

All Times Eastern Rankings are Associated Press

Game #16 • January 12, 2012

Cameron Indoor Stadium • Durham, N.C.



***16/17 Virginia Cavaliers** (14-1, 1-0 ACC)

***8/6 Duke Blue Devils** (13-2, 1-0 ACC)

ESPN	Mike Patrick, Dick Vitale	also available on: ESPN 3
	Dave Koehn, Ted Jeffries	

TONIGHT'S GAME

at

- Virginia begins a two-game road stretch with a visit to Duke
- The Cavaliers look to win their ACC road opener for the fourth consecutive year
- UVa seeks its first top-10 win since a 68-66 overtime win over No. 8 Duke on Feb. 1, 2007 at John Paul Jones Arena

SERIES HISTORY

- Duke leads 114-48 (Duke leads 49-8 at Cameron Indoor Stadium)
- Virginia has lost 14 consecutive games at Cameron Indoor Stadium, since a 91-88 20T win over the Blue Devils on Jan. 14, 1995
- Duke has won the last seven overall meetings (UVa's last win in the series was a 68-66 OT win in Charlottesville on Feb. 1, 2007)
- First meeting with both teams ranked since 2001-02
- Duke's two lowest-scoring games of the past three seasons have come against UVa

WINNING STREAKS

- The Cavaliers enter the game on a 12-game winning streak, their longest since a 15game win streak during the 1981-82 season
- Dating back to last season, Virginia has won five consecutive true road games, its longest road winning streak since winning five straight road games from the end of 1991-92 to the start of 1992-93
- The Cavaliers haven't had a six-game road win streak since 1981-82 (seven games)
- UVa has won its last 10 home games, the second-longest streak at JPJA

STRONG START TO THE SEASON

• The Cavaliers' 14-1 record is their best start to a season since going 27-1 to open the 1981-82 season

• Virginia won 13 non-conference regular-season games this season, its most since winning 14 non-conference regular-season games in 1990-91

Possible Starting Lineup

G ∙Car	1 reer-high	Jontel Evans 17 points vs. Winthrop	Jr.	6.0 ppg	1.8 rpg	3.5 apg
C ∙Rar	5 nks sevei	Assane Sene nth in UVa history with 107	Sr. career bl		3.7 rbg	0.9 blk
G ∙Sco	12 bred in de	Joe Harris ouble figures in 12 of 15 ga	So. mes this s		3.7 rbg	1.5 apg
-						
G Get∤	13 n in UVa	Sammy Zeglinski history with 172 career 3-p	Sr. ointers	9.9 ppg	2.6 rbg	2.7 apg

Virginia Athletics Media Relations •154 John Paul Jones Arena, PO Box 400853, Charlottesville, VA 22904 • Office: (434) 982-5500 • Fax: (434) 982-5525

Office: (434) 982-5530 Office: (434) 982-5535

982-5530Cell: (434) 981-4942982-5535Cell: (434) 825-5241



National Rankings

_				
ASS	SOCIATED PRESS			
1.	Syracuse	17-0		
2.	Kentucky	15-1		
3.	North Carolina	14-2		
4.		15-0		
5.		15-2		
6.		14-2		
7.	Indiana	15-1		
8.	Duke	13-2		
	Missouri	14-1		
10.	Kansas	12-3		
11.	Georgetown	13-2		
	UNLV	16-2		
	Michigan	13-3		
	Louisville	13-3		
15.	Murray State	16-0		
1 6 .	VIRGINIA	14-1		
17.	Connecticut	12-3		
	Kansas State	12-2		
	Florida	12-4		
20.		13-3		
21.		13-2		
22.	San Diego State	13-2		
23.	Creighton	13-2		
24.	Seton Hall	14-2		
25.	Marquette	12-4		

Receiving Votes: Wisconsin, Alabama, Vanderbilt, West Virginia, New Mexico, Saint Mary's, Harvard, Illinois, Arkansas, Stanford, Saint Louis, Dayton, Iowa State, Wagner.

ESPN/USA TODAY COACHES

LJI	N/OSATODAT COACHES	
1.	Syracuse	17-0
2.	Kentucky	15-1
3.	North Carolina	14-2
4.	Baylor	15-0
5.	Ohio State	15-2
6.		13-2
7.	Michigan State	14-2
8.	Indiana	15-1
9.	Missouri	14-1
10.	Kansas	12-3
11.	Georgetown	13-2
12.	UNLV	16-2
13.	Michigan	13-3
14.	Murray State	16-0
15.	Louisville	13-3
16.	Connecticut	12-3
17.	VIRGINIA	14-1
18.	Kansas State	12-2
19.	Florida	12-4
20.	Mississippi State	13-3
21.	Creighton	13-2
22.		13-2
23.	Gonzaga	13-2
24.		12-4
25.	Harvard	13-2

Receiving Votes: Wisconsin, Saint Mary's, Seton Hall, Vanderbilt, New Mexico, Middle Tennessee, Alabama, West Virginia, Southern Miss, Stanford, Wichita State, Dayton, Illinois, Iowa State, Nevada.

2011-12 Opponents in Bold

2011-12 MEN'S BASKETBALL GAME NOTES

LAST TIME OUT

- Virginia opened ACC play with a 52-51 win over Miami on Jan. 7 at JPJA
- It is the fourth consecutive year the Cavaliers won their ACC opener (only Duke has a longer active streak five)
- Mike Scott led Virginia with 23 points and eight rebounds

<u>'HOOS RANKED</u>

• Virginia is ranked No. 16 in The Associated Press Top 25, its highest AP ranking since February 11, 2002 (No. 15)

• It marks the first time Virginia has been in the AP poll in four consecutive weeks since December 2004

• UVa is ranked No. 17 in the ESPN/USA Today Coaches poll, its highest coaches poll ranking since February 18, 2002 (No. 15)

RANKED MATCHUP

Virginia is playing a game in which both teams are ranked in the AP poll for the first time since Jan. 2, 2005 (No. 25 Virginia lost 89-70 to No. 5 Wake Forest at U-Hall)
UVa is playing a game in which both teams are ranked in the AP top-20 for the first

- time since Feb. 17, 2002 (No. 15 Virginia lost 92-70 at No. 19 Wake Forest)
- Virginia and Duke are playing with both teams ranked for the first time since Jan.
- 27, 2002 (No. 1 Duke defeated No. 7 Virginia 94-81 at Cameron Indoor Stadium)

AGAINST RANKED OPPONENTS

- Virginia is playing its second ranked opponent of the season
- The Cavaliers defeated No. 14 Michigan 70-58 on Nov. 29 in Charlottesville
- UVa is 5-6 against teams ranked in the AP poll in the Tony Bennett era
- Virginia last won at a ranked opponent on Nov. 29, 2010, defeating No. 15 Minnesota 87-79

• UVa seeks its first top-10 win since a 68-66 overtime win over No. 8 Duke on Feb. 1, 2007 at John Paul Jones Arena

• The Cavaliers' last road win at a top-10 opponent was on Feb. 6, 2003, an 86-78 win at No. 8 Maryland

CAVALIERS GET DEFENSIVE

- Virginia is second in the nation in scoring defense at 50.5 ppg (as of 1/10)
- UVa ranks second nationally in points allowed per possession (0.82) and 18th nationally in field goal percentage defense (38.0%)

• Virginia leads the nation in fewest assists/game allowed (6.7) and ranks second nationally in opponents' assist-to-turnover ratio (0.48)

• The Cavaliers held each of their first 10 opponents under 60 points, their longest streak since 17 straight games from the end of the 1947-48 season (last eight games) to the start of the 1948-49 season (first nine games)

- It is the third-longest streak in ACC history (longest in the shot clock era)
- UVa has held six opponents to under 50 points, a feat it has done 13 times in the Tony Bennett era
- Virginia held Drexel to 35 points, the second lowest scoring total by a UVa opponent in the shot clock era

South Carolina State's 25.5% shooting (13-51) was the lowest percentage allowed by UVa since Liberty shot 22.6% (12-53) against UVa in the 2005-06 season opener
Virginia has held three opponents under 30% shooting this season (only accom-

plished the feat twice in the previous three seasons combined)

• It is the first time UVa has held multiple opponents under 30% shooting in the same season since 2005-06 (three times)

70 IS A MAGIC NUMBER

- Under Tony Bennett, Virginia is 22-2 when scoring at least 70 points
- The Cavaliers are 23-30 over the past three seasons when scoring under 70 points

ROAD WARRIORS

• Dating back to last season, Virginia has won five consecutive true road games • It is the Cavaliers' longest road winning streak since winning five straight road games from the end of 1991-92 to the start of 1992-93

• The Cavaliers haven't had a six-game road win streak since 1981-82 (seven games) • Virginia won three non-conference road games in a season for the first time since 2000-01

ONE AND DONE...

• Virginia ranks fourth nationally in defensive rebounding percentage at 75.9% • The Cavaliers have allowed points on just 42.0 percent of their opponents' possessions this season (third nationally)

- Opponents are averaging 6.7 second chance points a game this season
- UVa has held 13 of 15 opponents to single digit second chance points

SCOTT NAMED ACC PLAYER OF THE WEEK THREE TIMES

VIRGINIA

 Mike Scott leads the league with three ACC Player of the Week awards this season • He joins Barry Parkhill (1971-72), Ralph Sampson (1982-83), Bryant Stith (1989-90) and Norman Nolan (1997-98) as the only Cavaliers to be named ACC Player of the Week three times in a season

Scott was named ACC Player of the Week on Dec. 19, Dec. 26 and Jan. 9

• With his awards on Dec. 19 and Dec. 26 he became the first Cavalier to be honored in consecutive weeks since Sean Singletary in January 2007

MIKE SCOTT DOMINATES IN SEATTLE

• Mike Scott had a career-high 33 points (12-14 FG), along with 14 rebounds, in Virginia's 83-77 win at Seattle University on Dec. 21

• Scott's 33 points were the most by a Cavalier since Sean Singletary scored 41 points at Miami on Mar. 1, 2008

Scott's 33 points are the most by an ACC player this season

• Scott is the first ACC player with at least 33 pts and at least 14 rebs in a game since Florida State's Al Thornton (37 pts, 15 rebs) at Duke on Feb. 4, 2006

• Scott's 19 points in the first half were the most in a half by a Cavalier since Sylven Landesberg had 26 second half points vs. Boston College (Feb. 4, 2009) and the most in a first half since Sean Singletary had 23 first half points vs. Virginia Tech (Jan. 26, 2008)

SCOTT NAMED PRESEASON ALL-ACC

• Senior forward Mike Scott was one of six players named to the preseason All-ACC team at ACC Operation Basketball

• He is the first Cavalier selected as preseason All-ACC since Sean Singletary in 2007-08

SCOTT DOUBLING IT UP

• Mike Scott enters the game with 29 career double-doubles (T-3rd in UVa history)

- He has five double-doubles this season
- His 29 career double-doubles lead all active ACC players
- Scott has two "20-10" games this season (six in his career)

SCOTT LEADS THE ACC

• Mike Scott is the ACC active leader in points (1,210), rebounds (813) and doubledoubles (29)

SCOTT JOINS 1,000 POINT CLUB

 Mike Scott became the 43rd Cavalier to score 1,000 career points, reaching the milestone against TCU in the Virgin Islands

• He enters the game with 1,210 career points, 32nd in Virginia history

UVa Career Record Book

POINTS

	NTS	
28.	Billy Langloh (1974-77)	1,240
29.	Roger Mason, Jr. (2000-02	1,231
30.	Kenny Turner (1988-91)	1,220
31.	Jim Miller (1982-85)	1,218
32.	Mike Scott (2008-pres.)	1,210
		.,
RFF	BOUNDS	
1.	Ralph Sampson (1980-83)	1,511
2.	Travis Watson (2000-03)	1,115
2. 3.	Junior Burrough (1992-95)	929
	J (
4.	Bryant Stith (1989-92)	859
5.	Mike Scott (2008-pres.)	813
6.	Steve Castellan (1976-79)	799
7.	Ted Jeffries (1990-93)	787
8.	Chris Williams (1999-02)	786
9.	Norman Nolan (1995-98)	765
10.	Scott McCandlish (1970-72)	761
DO	UBLE-DOUBLES	
1.	Ralph Sampson (1980-83)	84
2.	Travis Watson (2000-03)	54
3.	Mike Scott (2008-pres.)	29
	Scott McCandlish (1970-72)	29
5.	Norman Nolan (1995-98)	26
6.	Norm Carmichael (1967-69)	25
	Bill Gerry (1969-71)	25
	Junior Burrough (1992-95)	25
	······································	
3-P	OINTERS	
		413
1.	Curtis Staples (1995-98)	413 237
1. 2.	Curtis Staples (1995-98) Harold Deane (1994-97)	237
1. 2. 3.	Curtis Staples (1995-98) Harold Deane (1994-97) Sean Singletary (2005-08)	237 222
1. 2. 3. 4.	Curtis Staples (1995-98) Harold Deane (1994-97) Sean Singletary (2005-08) J.R. Reynolds (2004-07)	237 222 221
1. 2. 3. 4. 5.	Curtis Staples (1995-98) Harold Deane (1994-97) Sean Singletary (2005-08) J.R. Reynolds (2004-07) John Crotty (1988-91)	237 222 221 179
1. 2. 3. 4. 5. 6.	Curtis Staples (1995-98) Harold Deane (1994-97) Sean Singletary (2005-08) J.R. Reynolds (2004-07) John Crotty (1988-91) Sammy Zeglinski (2008-pres.)	237 222 221 179 172
1. 2. 3. 4. 5. 6. 7.	Curtis Staples (1995-98) Harold Deane (1994-97) Sean Singletary (2005-08) J.R. Reynolds (2004-07) John Crotty (1988-91) Sammy Zeglinski (2008-pres.) Devin Smith (2003-05)	237 222 221 179 172 161
1. 2. 3. 4. 5. 6. 7. 8.	Curtis Staples (1995-98) Harold Deane (1994-97) Sean Singletary (2005-08) J.R. Reynolds (2004-07) John Crotty (1988-91) Sammy Zeglinski (2008-pres.) Devin Smith (2003-05) Adrian Joseph (2005-08)	237 222 221 179 172 161 158
1. 2. 3. 4. 5. 6. 7.	Curtis Staples (1995-98) Harold Deane (1994-97) Sean Singletary (2005-08) J.R. Reynolds (2004-07) John Crotty (1988-91) Sammy Zeglinski (2008-pres.) Devin Smith (2003-05) Adrian Joseph (2005-08) Donald Hand (1998-01)	237 222 221 179 172 161 158 156
1. 2. 3. 4. 5. 6. 7. 8.	Curtis Staples (1995-98) Harold Deane (1994-97) Sean Singletary (2005-08) J.R. Reynolds (2004-07) John Crotty (1988-91) Sammy Zeglinski (2008-pres.) Devin Smith (2003-05) Adrian Joseph (2005-08)	237 222 221 179 172 161 158
1. 2. 3. 4. 5. 6. 7. 8. 9.	Curtis Staples (1995-98) Harold Deane (1994-97) Sean Singletary (2005-08) J.R. Reynolds (2004-07) John Crotty (1988-91) Sammy Zeglinski (2008-pres.) Devin Smith (2003-05) Adrian Joseph (2005-08) Donald Hand (1998-01) Todd Billet (2003-04)	237 222 221 179 172 161 158 156
1. 2. 3. 4. 5. 6. 7. 8. 9.	Curtis Staples (1995-98) Harold Deane (1994-97) Sean Singletary (2005-08) J.R. Reynolds (2004-07) John Crotty (1988-91) Sammy Zeglinski (2008-pres.) Devin Smith (2003-05) Adrian Joseph (2005-08) Donald Hand (1998-01) Todd Billet (2003-04)	237 222 221 179 172 161 158 156 156
1. 2. 3. 4. 5. 6. 7. 8. 9. BLC 1.	Curtis Staples (1995-98) Harold Deane (1994-97) Sean Singletary (2005-08) J.R. Reynolds (2004-07) John Crotty (1988-91) Sammy Zeglinski (2008-pres.) Devin Smith (2003-05) Adrian Joseph (2005-08) Donald Hand (1998-01) Todd Billet (2003-04)	237 222 221 179 172 161 158 156 156
1. 2. 3. 4. 5. 6. 7. 8. 9. BLC 1. 2.	Curtis Staples (1995-98) Harold Deane (1994-97) Sean Singletary (2005-08) J.R. Reynolds (2004-07) John Crotty (1988-91) Sammy Zeglinski (2008-pres.) Devin Smith (2003-05) Adrian Joseph (2005-08) Donald Hand (1998-01) Todd Billet (2003-04) OCKS Ralph Sampson (1980-83) Chris Alexander (1993-96)	237 222 221 179 172 161 158 156 156 156
1. 2. 3. 4. 5. 6. 7. 8. 9. BLC 1. 2. 3.	Curtis Staples (1995-98) Harold Deane (1994-97) Sean Singletary (2005-08) J.R. Reynolds (2004-07) John Crotty (1988-91) Sammy Zeglinski (2008-pres.) Devin Smith (2003-05) Adrian Joseph (2005-08) Donald Hand (1998-01) Todd Billet (2003-04) OCKS Ralph Sampson (1980-83) Chris Alexander (1993-96) Travis Watson (2000-03)	237 222 221 179 172 161 158 156 156 156 462 148 130
1. 2. 3. 4. 5. 6. 7. 8. 9. BLC 1. 2. 3. 4.	Curtis Staples (1995-98) Harold Deane (1994-97) Sean Singletary (2005-08) J.R. Reynolds (2004-07) John Crotty (1988-91) Sammy Zeglinski (2008-pres.) Devin Smith (2003-05) Adrian Joseph (2005-08) Donald Hand (1998-01) Todd Billet (2003-04) OCKS Ralph Sampson (1980-83) Chris Alexander (1993-96) Travis Watson (2000-03) Kris Hunter (1997-99)	237 222 221 179 172 161 158 156 156 156 462 148 130 126
1. 2. 3. 4. 5. 6. 7. 8. 9. BLC 1. 2. 3. 4. 5.	Curtis Staples (1995-98) Harold Deane (1994-97) Sean Singletary (2005-08) J.R. Reynolds (2004-07) John Crotty (1988-91) Sammy Zeglinski (2008-pres.) Devin Smith (2003-05) Adrian Joseph (2005-08) Donald Hand (1998-01) Todd Billet (2003-04) OCKS Ralph Sampson (1980-83) Chris Alexander (1993-96) Travis Watson (2000-03) Kris Hunter (1997-99) Jason Clark (2002-05)	237 222 221 179 172 161 158 156 156 156 462 148 130 126 112
1. 2. 3. 4. 5. 6. 7. 8. 9. BLC 1. 2. 3. 4. 5. 6.	Curtis Staples (1995-98) Harold Deane (1994-97) Sean Singletary (2005-08) J.R. Reynolds (2004-07) John Crotty (1988-91) Sammy Zeglinski (2008-pres.) Devin Smith (2003-05) Adrian Joseph (2005-08) Donald Hand (1998-01) Todd Billet (2003-04) OCKS Ralph Sampson (1980-83) Chris Alexander (1993-96) Travis Watson (2000-03) Kris Hunter (1997-99) Jason Clark (2002-05) Steve Castellan (1976-79)	237 222 221 179 172 161 158 156 156 156 462 148 130 126 112 108
1. 2. 3. 4. 5. 6. 7. 8. 9. BLC 1. 2. 3. 4. 5. 6. 7. 8. 9. 8. 9. 8. 9. 7. 8. 9. 7. 8. 9. 7. 8. 9. 7. 8. 9. 7. 9. 7. 9. 7. 9. 7. 9. 7. 9. 7. 9. 7. 9. 7. 9. 7. 9. 7. 9. 7. 9. 7. 9. 7. 9. 7. 9. 7. 9. 7. 9. 7. 9. 7. 9. 7. 9. 7. 9. 7. 9. 7. 9. 7. 9. 7. 9. 7. 9. 7. 9. 7. 9. 7. 9. 7. 9. 7. 9. 7. 9. 7. 9. 7. 9. 7. 9. 7. 9. 7. 9. 7. 9. 7. 7. 7. 7. 7. 7. 7. 7.	Curtis Staples (1995-98) Harold Deane (1994-97) Sean Singletary (2005-08) J.R. Reynolds (2004-07) John Crotty (1988-91) Sammy Zeglinski (2008-pres.) Devin Smith (2003-05) Adrian Joseph (2005-08) Donald Hand (1998-01) Todd Billet (2003-04) OCKS Ralph Sampson (1980-83) Chris Alexander (1993-96) Travis Watson (2000-03) Kris Hunter (1997-99) Jason Clark (2002-05) Steve Castellan (1976-79) Assane Sene (2009-pres.)	237 222 221 179 172 161 158 156 156 156 462 148 130 126 112 108 107
1. 2. 3. 4. 5. 6. 7. 8. 9. BLC 1. 2. 3. 4. 5. 6. 7. 8. 9.	Curtis Staples (1995-98) Harold Deane (1994-97) Sean Singletary (2005-08) J.R. Reynolds (2004-07) John Crotty (1988-91) Sammy Zeglinski (2008-pres.) Devin Smith (2003-05) Adrian Joseph (2005-08) Donald Hand (1998-01) Todd Billet (2003-04) OCKS Ralph Sampson (1980-83) Chris Alexander (1993-96) Travis Watson (2000-03) Kris Hunter (1997-99) Jason Clark (2002-05) Steve Castellan (1976-79) Assane Sene (2009-pres.) Chris Williams (1999-02)	237 222 221 179 172 161 158 156 156 156 462 148 130 126 112 108 107 97
1. 2. 3. 4. 5. 6. 7. 8. 9. BLC 1. 2. 3. 4. 5. 6. 7. 8. 9. 8. 9. 8. 9. 7. 8. 9. 7. 8. 9. 7. 8. 9. 7. 8. 9. 7. 9. 7. 9. 7. 9. 7. 9. 7. 9. 7. 9. 7. 9. 7. 9. 7. 9. 7. 9. 7. 9. 7. 9. 7. 9. 7. 9. 7. 9. 7. 9. 7. 9. 7. 9. 7. 9. 7. 9. 7. 9. 7. 9. 7. 9. 7. 9. 7. 9. 7. 9. 7. 9. 7. 9. 7. 9. 7. 9. 7. 9. 7. 9. 7. 9. 7. 9. 7. 9. 7. 9. 7. 9. 7. 7. 7. 7. 7. 7. 7. 7.	Curtis Staples (1995-98) Harold Deane (1994-97) Sean Singletary (2005-08) J.R. Reynolds (2004-07) John Crotty (1988-91) Sammy Zeglinski (2008-pres.) Devin Smith (2003-05) Adrian Joseph (2005-08) Donald Hand (1998-01) Todd Billet (2003-04) OCKS Ralph Sampson (1980-83) Chris Alexander (1993-96) Travis Watson (2000-03) Kris Hunter (1997-99) Jason Clark (2002-05) Steve Castellan (1976-79) Assane Sene (2009-pres.) Chris Williams (1999-02) Junior Burrough (1992-95)	237 222 221 179 172 161 158 156 156 156 156 462 148 130 126 112 108 107 97 96
1. 2. 3. 4. 5. 6. 7. 8. 9. BLC 1. 2. 3. 4. 5. 6. 7. 8. 9.	Curtis Staples (1995-98) Harold Deane (1994-97) Sean Singletary (2005-08) J.R. Reynolds (2004-07) John Crotty (1988-91) Sammy Zeglinski (2008-pres.) Devin Smith (2003-05) Adrian Joseph (2005-08) Donald Hand (1998-01) Todd Billet (2003-04) OCKS Ralph Sampson (1980-83) Chris Alexander (1993-96) Travis Watson (2000-03) Kris Hunter (1997-99) Jason Clark (2002-05) Steve Castellan (1976-79) Assane Sene (2009-pres.) Chris Williams (1999-02)	237 222 221 179 172 161 158 156 156 156 462 148 130 126 112 108 107 97



<u>Double Time</u>

DOUBLE-DOUBLES

	2011-12	Career
Mike Scott	5	29
Assane Sene	-	1

DOUBLE-FIGURE SCORING GAMES

	2011-12	Career
Mike Scott	13	64
Sammy Zeglinski	6	41
Joe Harris	12	28
Jontel Evans	3	8
Assane Sene	1	5
Malcolm Brogdon	2	2
Darion Atkins	1	1
Sammy Zeglinski Joe Harris Jontel Evans Assane Sene Malcolm Brogdon	6 12 3 1	41 28 8 5

20-POINT SCORING GAMES

	2011-12	Career
Mike Scott	4	10
Sammy Zeglinski	1	4
Joe Harris	-	1

30-POINT SCORING GAMES

	2011-12	Career
Mike Scott	1	1

DOUBLE-FIGURE REBOUNDING GAMES

	2011-12	Career
Mike Scott	6	34
Assane Sene	-	9
Joe Harris	-	1

DOUBLE-FIGURE ASSIST GAMES

_____ 2011-12 Career Jontel Evans - 1

On The Line

CONSECUTIVE MADE FREE THROWS

		Season	Career
	Current	High	<u>High</u>
Brogdon	12	12	12
Scott	3	12	20
Sene	1	7	9
Harris		17	17
Zeglinski		13	16
Evans		5	6
Akil Mitchell		2	4
Atkins		2	2
Vozenilek		1	1

AND ONES*

	2011-12	Career
Scott	9	22
Harris	5 (1)	7 (1)
Evans	2	5
Sene	1	4
Zeglinski	-	4(1)

(#) - number of four-point plays

* Times making a basket when fouled and making the ensuing free throw too

2011-12 MEN'S BASKETBALL GAME NOTES

RETURN TO SENE-DER

- Assane Sene ranks seventh in school history with 107 career blocks
- He led the Cavaliers last season with 39 blocks

ZEGLINSKI FROM LONG RANGE

- Sammy Zeglinski enters the game with 172 career 3-pointers, which ranks sixth in school history
- He has made at least three 3-pointers in seven of 13 games this season, including four games with four 3-pointers
- Zeglinski is third in the ACC in 3-point percentage at 41.9%

EVANS SHINES AGAINST WINTHROP

- Jontel Evans scored a career-high 17 points against Winthrop
- He was 5-6 from the field, made a career-high two 3-pointers, and went 5-5 from the free throw line
- His previous career high was 11 points

ACC LEADERS

- Mike Scott leads the ACC in field goal percentage (.596)
- Scott ranks fifth in rebounding (8.9) and fifth in scoring (16.5)
- Scott is the only player to rank in the top five in the ACC in both scoring and rebounding
- Joe Harris ranks seventh in free throw percentage (.824) and 20th in scoring (12.3)
- Sammy Zeglinski ranks third in 3-point percentage (.419) and sixth in steals (1.7)
- Jontel Evans ranks T-5th in assists (3.5) and T-3rd in steals (1.7)

THEY CALL THEM FREE THROWS FOR A REASON

- UVa set a school record by going 19-for-19 from the free throw line against Winthrop
- The previous school record was 16-for-16 against South Carolina on Jan. 8, 1965
- It was the best free throw performance by an ACC team since Wake Forest shot
- an ACC-record 32-for-32 against North Carolina in 2005

CONSISTENT LINEUP

- Virginia has had the same starting lineup (Scott, Sene, Evans, Harris, Zeglinski) the past 10 games and has used just two different starting lineups this season
- If the Cavaliers use the same lineup tonight, it will mark the first time since 1993-94 that they have used just two lineups through the first 16 games of a season

COMEBACK CAVS

- Virginia rallied from halftime deficits to win at both Oregon and Seattle
- It marked the first time the Cavaliers won consecutive games when trailing at the half since 2009-10 (at NC State, vs. Georgia Tech)

• It marked the first time Virginia won consecutive games (both on the road) when trailing at the half since 1990-91 (at Minnesota, at Marquette)

AT JOHN PAUL JONES ARENA

- Virginia is 69-28 all-time at John Paul Jones Arena
- The Cavaliers went 11-6 at home last season
- Virginia is 9-0 at home this season
- UVa has won its last 10 home games, the second-longest streak at JPJA
- This season the Cavaliers went undefeated at home in non-conference regularseason games (8-0) for the first time since the 2004-05 season

CAVALIERS TOP MICHIGAN

- UVa's 70-58 win over No. 14 Michigan was its highest ranked win of the Bennett era
- It was the Cavaliers' first double-digit win over a top-15 opponent since a 72-58
- win over No. 11 Boston College on Feb. 21, 2006 at University Hall



VIRGINIA PICKED FOURTH IN ACC

• Virginia was selected fourth in the preseason poll at ACC Operation Basketball • It was the highest the Cavaliers were picked in the poll since 2001-02, when they were picked to finish third

• UVa has finished higher than its place in the preseason poll in each of the last three seasons

 North Carolina was the preseason favorite, followed by Duke, Florida State, Virginia, Miami, Virginia Tech, Clemson, NC State, Maryland, Georgia Tech, Wake Forest and Boston College

HARRELL AND JOHNSON DECIDE TO TRANSFER

 Sophomore guard KT Harrell (Dec. 23) and redshirt freshman forward James Johnson (Dec. 24) announced they were transferring

• Harrell appeared in 11 games (starting five) and averaged 4.7 ppg this season

• Johnson appeared in six games and averaged 1.5 ppg this season

FOUR SIGN WITH VIRGINIA

• UVa signed four players to National Letters of Intent for the 2012 recruiting class • The four players are 6-6 wing Justin Anderson of Spotsylvania, Va.; 6-0 guard Teven Jones of Kannapolis, N.C.; 6-8 forward Evan Nolte of Alpharetta, Ga.; and 6-11 post player Mike Tobey of Monroe, N.Y.

UP NEXT

 Virginia has a week off before visiting Georgia Tech on Feb. 19 • Game time at Philips Arena is 8 p.m., and the game will be broadcast on the ACC Network (split telecast)

> 3 seasons 3 seasons 6 seasons

Specialty Stats

VIRGINIA

VIRGINIA					
Points in	<u>the Paint</u>				
	High	Low	Average		
All:	40 (Longwood)	8 (Towson)	24.8		
ACC:	16 (Miami)	16 (Miami)	16.0		
Points Of	f Turnovers				
FUILSUI		Law	A		
	High	Low	Average		
All:	27 (SC State)	8 (twice)`	14.5		
ACC:	8 (Miami)	8 (Miami)	8.0		
2nd Char	nce Points				
	High	Low	Average		
All:	17 (Longwood)	4 (G.Mason)	11.0		
ACC:	12 (Miami)	12 (Miami)	12.0		
ACC.		12 (111111)	12.0		
Es et Dus el	l. D. linte				
Fast Brea					
	High	Low	Average		
All:	14 (twice)	0 (3 times)	5.5		
ACC:	0 (Miami)	0 (Miami)	0.0		
Bench Po	ints				
	High	Low	Average		
All:	33 (UMES)	6 (LSU)	16.3		
ACC:	11 (Miami)	11 (Miami)	11.0		
OPPONE	NT .				
Points in t	<u>the Paint</u>				
	High	Low	Average		
All:	36 (Seattle)	14 (UMES)	21.9		
	18 (Miami)	18 (Miami)	18.0		
Acc.	ro (marn)	TO (IVIIdITII)	10.0		
	б.Т				
Points Of	<u>fTurnovers</u>				
	High	Low	Average		
All:	21 (TCU)	2 (Miami)	9.5		
ACC:	2 (Miami)	2 (Miami)	2.0		
2nd Char	nce Points				
	High	Low	Average		
All:	16 (Drexel)	0 (Longwood)	6.7		
ACC:	7 (Miami)	7 (Miami)	7.0		
Fast Brea	<u>k Points</u>				
	High	Low	Average		
All:	9 (G.Mason)	0 (4 times)	2.7		
ACC:	2 (Miami)	2 (Miami)	2.0		
Bench Po	ints				
Deneniro		Low	Averago		
A II.	High		Average		
All:	29 (Oregon)	2 (twice)	12.1		
ACC:	10 (Miami)	10 (Miami)	10.0		

Head Coach Tony Bennett

THIRD SEASON AT VIRGINIA Alma Mater: Green Bay'92 Hometown: Green Bay, Wisc.

CAREER RECORD

at Virginia	45-32
at Washington State	69-33
CAREER	114-65

AT VIRGINIA

• First coach in UVa history to win his first three ACC games Recorded his 100th career win at Maryland in the 2010-11 regular season finale

AT WASHINGTON STATE

- 2007 National Coach of the Year • Led the Cougars to the 2007 and 2008 NCAA Tournaments
- 2008 NCAA Šweet Sixteen
- Led WSU to the highest ranking in school history (No. 4)

PLAYING CAREER

- Played for his father, Dick Bennett, at Green Bay
- Two-time Mid-Continent Conference Player of the Year • Finished career as the all-time leading scorer in conference history with 2,285 points
- Still the NCAA career 3-point percentage leader at 49.7 percent
- 1992 Frances Pomeroy Naismith Award (best senior player under six-feet tall)
- 1992 GTE Academic All-American of the Year
- Played three seasons in the NBA with Charlotte Hornets (1992-95)
- One of 19 active Division I head coaches who played in the NBA

		P	2
	1	H	1
		1	



No.	Player	Pos.	Yr.	Ht.	Hometown	PPG	RBG	Other	Minutes
0 • Scol	Doug Browman (Brow-man) red first career points (3) vs. South Carolina State	G	Jr.	5-11	Midlothian, Va.	1.6	0.2	0.6 stl	3.6
1	Jontel Evans eer-high 17 points vs. Winthrop	G	Jr.	5-11	Hampton, Va.	6.0	1.8	3.5 apg	28.6
2 • 201	Paul Jesperson 0-11 Wisconsin State Player of the Year	G	Fr.	6-6	Merrill, Wis.	1.8	0.0		5.8
4 • Wal	Ryan Wright k-on transfer from Hamilton College, must sit out of ge	G ames du	So. le to NC/	5-10 AA trans	Upper Marlboro, Md.				-
5 • Seve	Assane Sene (Uh-Sahn Sen) enth in Virginia history with 107 career blocks	C	Sr.	7-0	Saint-Louis, Senegal	5.1	3.7	0.9 blk	21.3
11 • Join	Rob Vozenilek (Voze-en-ah-leck) ed the program as a walk-on prior to the season	G	Fr.	6-2	Richmond, Va.	0.3	0.0		2.3
12 • Scol	Joe Harris red in double figures in 12 games this season	G	So.	6-6	Chelan, Wash.	12.3	3.7	1.5 apg	30.5
13 ∙6th	Sammy Zeglinski (Zuh-glin-ski) in UVa history with 172 career 3-pointers	G	Sr.	6-1	Philadelphia, Pa.	9.9	2.6	2.7 apg	29.2
21 ∙Join	Angus Mitchell ed the program as a walk-on prior to the season	F	Jr.	6-6	Houston, Texas	0.0	0.0	0.5 blk	1.0
22 •201	Malcolm Brogdon 0-11 Georgia Mr. Basketball	G	Fr.	6-5	Norcross, Ga.	6.8	3.2	1.7 apg	20.9
23 • ACC	Mike Scott Cactive leader in career points, rebounds and double-a	F loubles	Sr.	6-8	Chesapeake, Va.	16.5	8.9	1.7 apg	29.3
25 • Tiec	Akil Mitchell (Ah-keel) <i>career highs with nine pts and nine rebs vs. UMES</i>	F	So.	6-8	Charlotte, N.C.	3.3	3.8	0.7 apg	17.8
30 • Join	Thomas Rogers ed the program as a walk-on	G	So.	6-6	Farmville, Va.	0.0	0.3	0.3 apg	2.8
32 • Post	Darion Atkins (Derry-on) ted career-highs of 13 pts and seven rebs. vs. UMES	F	Fr.	6-8	Clinton, Md.	3.0	2.6	0.6 blk	8.7

Head Coach: Associate Head Coach: **Assistant Coaches:**

Director of Basketball Operations: Asst. Dir. of Operations/Video Coordinator: Strength and Conditioning Coach: Athletic Trainer:

Tony Bennett (Green Bay '92 / third season at Virginia) Ritchie McKay (Seattle Pacific '87 / third season at Virginia) Ron Sanchez (SUNY-Oneonta '97 / third season at Virginia) Jason Williford (Virginia '95 / third season at Virginia) Brad Soucie (Christian Heritage '91 / third season at Virginia) Ronnie Wideman (Washington State '06 / third season at Virginia) Mike Curtis (Virginia '98 / third season at Virginia) Ethan Saliba (Kansas '79 / 29th year at Virginia)

Bios of Players Not in the Factbook

#21 ANGUS MITCHELL

Jr • F • 6-6 • 205 • Houston, Texas (St. John's School)

WORTH NOTING

 Joined the team as a walk-on prior to the start of the 2011-12 season • Earned All-Conference honors in basketball at St.

John's School

HIGH SCHOOL

 Lettered three times in basketball at St. John's School for head coach Harold Baber

- Team captain and earned All-Conference honors Lettered twice in football and once in baseball
- Tight end in football and earned honorable mention All-Conference honors
- Outfielder in baseball

PERSONAL

- Angus Parker Mitchell
- Parents are Michele Follen and Rod Mitchell One younger brother (Calum), two older brothers
- (Clay and Brad) and an older sister (Larkin)
- His father played football at Harvard
- National Merit semifinalist and an AP Scholar with Distinction
 On the Dean's List every semester at UVa
- Math and computer science major

#4 RYAN WRIGHT

So • G • 5-10 • 150 • Upper Marlboro, Md. (Bullis School)

WORTH NOTING

· Joined the team as a walk-on prior to the start of the 2011-12 season

 Transferred to Virginia from Hamilton College (Clinton, N.Y.) where he played basketball last season Can practice with the team, but can not play in games for Virginia this season because of NCAA transfer rules

HAMILTON COLLEGE (2010-11)

· Lettered for head coach Tobin Anderson as a starting guard Named to the Liberty League All-Tournament Team and the Liberty League All-Rookie Team

HIGH SCHOOL

 Lettered three times in basketball for head coach Bruce Kelley at the Bullis School

 Earned All-Interstate Athletic Conference honors and was a member of the Montgomery County All-Gazette Team • Received the Bullis School Coach's Award

PERSONAL Ryan Jordan Wright

- Parents are Rhonda and Marcellus Wright
 - One older sister (Shatice) and one younger sister (Sydni)
 - Bullis Upper School President as a senior

#11 ROB VOZENILEK

Fr • G • 6-2 • 185 • Richmond, Va. (St., Christopher's)

WORTH NOTING

 Joined the team as a walk-on prior to the start of the 2011-12 season

HIGH SCHOOL

· Lettered three times in basketball at St. Christopher's School for head coach Hamill Jones

- Earned All-Conference honors, was the team's Most
- Valuable Player and was a team captain Lettered three times in football and lacrosse

 Scholar Athlete of the Year finalist by the Richmond Times-Dispatch

PERSONAL

- William Robert Vozenilek
- Parents are Betty Baugh and Tom Vozenilek
 Two older brothers (Harrison and Alec), one younger
- brother (Charlie) and one younger sister (B.B.) His brother Alec is a member of the Virginia football
- team, his mother played tennis at North Carolina and his father played tennis at Pacific Lutheran
- Earned high honors academically as a junior and se-nior at St. Christopher's School where he was a Student Council Representative and a Class Vice-President



<u>The Last Time</u>

VIRGINIA INDIVIDUALS

- Scored 30 points: Mike Scott (33) at Seattle (12/21/11)
- Scored 40 points: Sean Singletary (41) at Miami (3/1/08)
- Two players with 20 points: Joe Harris (24) and Mustapha Farrakhan (23) at Minnesota (11/29/10)
- Three players with 20 points: Chris Williams (27), Roger Mason, Jr. (22) and Donald Hand (20) vs. Duke (1/5/00)
- Four players with 20 points: Chris Williams (23), Donald Hand (22), Adam Hall (21), and Travis Watson (20) vs. Georgetown (3/15/00)
- A player with back-to-back 25-point games: Sylven
- Landesberg, 26 at Georgia Tech (12/28/08), 25 vs. Xavier (1/3/09)
 One player scored in double figures: Mike Scott (23) vs. Miami (1/7/12)
- No players scored in double figures: vs. Maryland (1/27/11)
- Five players scored in double figures: Assane Sene (15), Joe Harris (14), Mustapha Farrakhan (13), Sammy Zeglinski (11), Jontel Evans (10), at Wake Forest (1/29/11)
- Six players scored in double figures: Sean Singletary (27), Adrian Joseph (13), Jamil Tucker (13), Mamadi Diane (12), Calvin Baker (11), Laurynas Mikalauskas (11), vs. Maryland (3/9/08)
- Seven players scored in double figures: Cornel Parker (20), Junior Burrough (15), Ted Jeffries (14), Cory Alexander (13), Jason Williford (12), Yuri Barnes (11) and Doug Smith (11) vs. Clemson (1/13/93)
- Had 15 rebounds: Mike Scott (15) vs. SC State (11/13/11)
- Had 20 rebounds: Travis Watson (20) vs. Wofford (1/2/03)
- Had 25 rebounds: Bob Mortell (25) vs. Washington & Lee (2/27/60)
- Two players with 10 rebounds: Sylven Landesberg (11) and Mike Scott (10) at Maryland (1/20/09)
- Three players with 10 rebounds: Yuri Barnes (13), Jason Willford (12) and Junior Burrough (11) vs. Rice (12/4/93)
- **Double-Double:** Mike Scott (33 pts, 14 rebs) at Seattle (12/21/11)
- Two players had a double-double: Adrian Joseph (23 pts, 11 rebs) and Mike Scott (10 pts, 13 rebs) at Penn (11/23/07)
- Three players had a double-double: Jason Williford (10 pts, 15 rebs), Ted Jeffries (23 pts, 10 rebs), and Cornel Parker (11 pts, 11 rebs) at William & Mary (1/25/93)
- Double-Double with points and assists: Sean Singletary (22 pts, 10 assts) vs. Old Dominion (3/24/08)
- Triple-Double: Ralph Sampson (15 pts, 22 rebs, 10 blks) vs. Old Dominion (12/29/79)
- Four Double-Doubles in a row: Mike Scott [5 in a row] (27 pts, 15 rebs) vs. Oklahoma (11/23/10), (16 pts, 10 rebs) vs. Wichita State (11/24/10), (17 pts, 12 rebs) at Minnesota (11/29/10), (21 pts, 13 rebs) at Virginia Tech (12/5/10), (10 pts, 13 rebs) vs. Radford (12/7/10)
- 20 points and 20 rebounds: Travis Watson (21 pts, 20 rebs) vs. Wofford (1/2/03)
- **10 assists:** Jontel Evans (10) vs. Howard (1/4/11)
- 5 Blocked Shots: Assane Sene (5) at Boston College (1/19/11)
- 5 Steals: Sammy Zeglinski (5) vs. Florida State (1/24/09)
- Led UVa in Points, Rebounds and Assists: Mike Scott (21 pts, 10 rebs, 2 assts) vs. Drexel (11/19/11)
- Hit a last second shot to win a game: Sean Singletary vs. Duke (2/1/07) [jumper with one second in OT]; J.R. Reynolds vs. Loyola Marymount (12/23/04) [layup with 1.5 seconds in regulation]
- Played every minute: Sylven Landesberg (45) vs. Clemson (2/15/09)
- Played 40 or more minutes: Joe Harris (41) at Miami (2/5/11)

VIRGINIA TEAM

- Won in Overtime: vs. Clemson, 85-81 (2/15/09)
- Lost in Overtime: vs. Miami, 62-69 (3/10/11)
- Played Two Overtimes: vs. Maryland, L 89-92 (2/19/05)
- Played Three Overtimes: vs. Georgetown, L 111-115 (3/15/00) • Shot 70 percent for a Half: 73.3% (11-15) at Seattle
- 2nd Half (12/21/11) • Shot 60 percent in a Game: 60.5% (26-43) vs. George Mason
- (12/6/11) • Shot less than 30 percent in a Game: 28.6% (16-56)
- vs. Duke (2/16/11)
- Shot 90 percent from the free throw line: 100.0 % (19-19) vs. Winthrop (11/15/11)
- Shot 50 percent from 3-point line: 60.0% (6-10) at LSU (1/2/12)
- Shot less than 30 percent in a half: 28.6% (8-28) in 1st Half vs. Towson (12/30/11)
- Shot less than 20 percent in a half: 16.7% (4-24) in 2nd Half vs. Radford (12/7/10)
- Shot 55 percent or better and lost: 56.9% (29-51) vs. Duke (3/14/03)
- Attempted 50 FTs: 52 (made 34) vs. Howard (12/12/94)
- Made 30 FTs: 31 (36 att.) vs. Tennessee (3/18/07)
- Made 10 3-pt FGs: 10 vs. NC State (3/1/11)
- Failed to make a 3-pt FG: vs. Drake (11/21/11)
- Had 50 rebounds: 50 vs. North Carolina (1/15/09)
- Had 25 assists: 27 vs. Howard (11/21/01)
- Had 15 steals: 16 vs. NC State (2/24/08)
- Had 10 blocks: 10 at Virginia Tech (1/10/09)
- Scored 50 pts in a half: 58 at Minnesota, 2nd half (11/29/10)
- Scored 60 pts in a half: 60 vs. Gonzaga, 1st half (1/3/07)
- Scored 70 pts in a half: 70 vs. Coastal Carolina, 2nd half (11/20/00)
- Scored 100 pts (ACC): 103 vs. Maryland (1/16/07)
- Scored 100 pts (non-conf): 107 vs. VMI (11/16/08)
- Scored under 20 pts in 1st half: 15 vs. lowa St (12/30/10)
- Scored under 20 pts in 2nd half: 16 vs. BC (2/26/11)
- Scored under 50 pts in a game: 49 vs. Drexel (11/19/11)

OPPONENT INDIVIDUALS

- Scored 30 points: Greivis Vasquez (30), Maryland (2/15/10)
- Scored 35 points: J.J. Redick (40), Duke (1/28/06)
- Scored 40 points: J.J. Redick (40), Duke (1/28/06)
- Scored 50 points: Len Chappell (50), Wake (2/12/62) • Two players with 20 points: Kyle Singler (21) and Jon
- Scheyer (20), Duke (2/28/10) • Three players with 20 points: Seth Curry (26), Kyle Ohman (26), Anthony Smith (21), Liberty (11/25/08)
- Two players with 30 points: Trevor Powell (31) and Tony Smith (31), Marquette (2/3/90)
- No players scored in double figures: George Mason (12/6/11)
- Five players scored in double figures: Isaiah Thomas (18), C.J. Wilcox (17), Abdul Gaddy (12), Terrence Ross (12), Justin Holiday (11), Washington (11/22/10)
- Six players scored in double figures: C.J. Harris (15), Ari Stewart (12), Travis McKie (12), J.T. Terrell (11), Ty Walker (11), Gary Clark (10), at Wake Forest (1/29/11)
- Seven players scored in double figures: Stanley Burrell (15), Drew Lavender (13), C.J. Anderson (12), B.J. Raymond (12), Josh Duncan (11), Charles Bronson (11), and Jason Love (10), at Xavier (1/3/08)
- Double-Double: Kenny Kadji (14 pts, 10 rebs), Miami (1/7/12)

- Double-Double with points and assists: Eric Hayes (10 pts, 11 assts), at Maryland (1/20/09)
- Two players had a double-double: Donte Green (20 pts, 10 rebs) and Paul Harris (10 pts, 14 rebs), Syracuse (12/5/07)
- Had 15 rebounds: Jeff Allen (15), Virginia Tech (2/19/11)
- Had 20 rebounds: Tim Duncan (23), Wake (2/22/97)
- Had 10 assists: Eric Hayes (11), at Maryland (1/20/09)
 5 Blocked Shots: Robert Nwankwo (5), Towson
- (12/30/11) • **5 Steals:** Allen Tate (5), at Seattle (12/21/11)
- Hit a last second shot to win a game: Deron Washington of Virginia Tech (1/16/08) [0.0 seconds in overtime]

OPPONENT TEAM

- Shot less than 30 percent in a Game: 27.8% (15-54) Maryland-Eastern Shore (12/27/11)
- Shot less than 30 percent in a Game (ACC): 29.0% (20-69), Wake Forest (2/24/96)
- Shot 60 percent in a Game: 63.8% (37-58), at Xavier (1/3/08)
- Shot 55 percent or better and lost: 55.3% (26-47), Cleveland State (11/25/09)
- Scored 100 pts: 106, Washington (11/22/10)
- Scored 60 pts in a half: 60, at Miami, 2nd half (3/1/08)
- Scored under 20 pts in 1st half: 17, Miami (1/7/12)
- Scored under 20 pts in 1st half: 19, Green Bay (11/25/11)
- Scored under 50 pts in a game: 42, Maryland-Eastern Shore (12/27/11)
- Had 25 assists: 27, at Xavier (1/3/08)
- Had 15 steals: 15, VMI (11/16/08)
- Had 10 blocks: 10 at Maryland (3/5/11)
- Failed to make a 3-pt FG: vs. Arizona State (11/27/99)

Junior • Guard • 5-11 • 176 • Midlothian, Va. • Montrose Christian

2011-12 SEASON:

- Had three points vs. Maryland-Eastern Shore
- Had two points, an assist and a steal vs. Longwood
- Had three points (first career points), two steals and a rebound vs. South Carolina State
- . In his third season as a walk-on member of the team



SINGLE GAME BESTS

POINTS

3 vs. SCSU (11/13/11), UMES (12/27/11) 3 vs. SCSU (11/13/11), UMES (12/27/11) Season: Career: ACC:

REBOUNDS Season: 1 vs. SC State (11/13/11) Career: 1 vs. NJIT (12/21/09), SC State (11/13/11) ACC:

FG MADE Season:

1 on three occasions Career: 1 on three occasions ACC:

 FG ATTEMPTS

 Season:
 2 vs. SCSU (11/13/11), Longwood (12/3/11)

 Career:
 2 vs. SCSU (11/13/11), Longwood (12/3/11)
 ACC:

3 PT FG MADE Season: 1 vs. 3

1 vs. SCSU (11/13/11), UMES (12/27/11) Career: 1 vs. SCSU (11/13/11), UMES (12/27/11) ACC:

 B PT FG ATTEMPTS

 Season:
 2 vs. SC State (11/13/11)

 Career:
 2 vs. SC State (11/13/11)
 ACC:

FT MADE

Season: --Career: ---

ACC: ---

FT ATTEMPTS

Season: Career: ---

ACC:

ASSISTS Season: Career: 1 vs. Longwood (12/3/11) 1 vs. Longwood (12/3/11) ACC:

TURNOVERS

Season: 1 vs. Hampton (12/23/09) Career: ACC:

BLOCKS

Season: ---Career: ---ACC: ---

Season:

2 vs. SC State (11/13/11) Career: 2 vs. SC State (11/13/11) ACC:

MINUTES

Season: Career: 6 vs. SCSU (11/13/11), Longwood (12/3/11) 6 vs. SCSU (11/13/11), Longwood (12/3/11) 1 at North Carolina (1/31/10) ACC:

CAREE	R STAT	ISTICS														
Year	G-GS	Min-Avg.	FG-FGA	Pct.	3FG-3FGA	Pct.	FT-FTA	Pct.	Off-Def.	Reb-Avg.	PF-DQ	Ast	то	Blk	Stl	Pts-Avg
2009-10	4-0	7-1.8	0-0	.000	0-0	.000	0-0	.000	0-1	1-0.3	2-0	0	1	0	0	0-0.0
ACC	1-0	1-1.0	0-0	.000	0-0	.000	0-0	.000	0-0	0-0.0	0-0	0	0	0	0	0-0.0
2010-11	0-0	0-0.0										-	-	-	-	
ACC	0-0	0-0.0										-	-	-	-	
2011-12	5-0	18-3.6	3-5	.600	2-4	.500	0-0	.000	0-1	1-0.2	6-0	1	0	0	3	8-1.6
ACC												-	-	-	-	
CAREER	9-0	25-2.8	3-5	.600	2-4	.500	0-0	.000	0-2	2-0.2	8-0	1	1	0	3	8-0.9
ACC	1-0	1-1.0	0-0	.000	0-0	.000	0-0	.000	0-0	0-0.0	0-0	0	0	0	0	0-0.0

2011-12	GAM	E-BY-G/	AME:										
Opponent	GP-GS	FG-FGA	3FG-3FGA	FT-FTA	Off-Def	Total	Α	T0	Blk	Stl	PF	Min	Pts
SC State	1-0	1-2	1-2	0-0	0-1	1	0	0	0	2	2	6	3
Winthrop	2-0	0-0	0-0	0-0	0-0	0	0	0	0	0	0	1	0
vs. TCU	DNP												
vs. Drexel	DNP												
vs. Drake	DNP												
Green Bay	3-0	0-0	0-0	0-0	0-0	0	0	0	0	0	2	2	0
Michigan	DNP												
Longwood	4-0	1-2	0-1	0-0	0-0	0	1	0	0	1	2	6	2
George Mason	DNP												
at Oregon	DNP												
at Seattle	DNP												
UMES	5-0	1-1	1-1	0-0	0-0	0	0	0	0	0	0	3	3
Towson	DNP												
at LSU	DNP												
Miami	DNP												

****∎∎⊐

Junior • Guard • 5-11 • 188 • Hampton, Va. • Bethel

2011-12 SEASON:

- Had six points and four assists vs. Miami
- Had four points, five assists and three steals at LSU
- Had five assists vs. Towson
- Had four assists and a career-high four steals vs. Maryland-Eastern Shore
- · Had eight points at Seattle
- Had 12 points, five assists and four rebounds at Oregon
- Had 11 points, four assists, three steals and three rebounds vs. George Mason
- Had four points, four assists and three steals vs. Longwood
- Had seven points and four assists vs. #14 Michigan
- Had seven points and five assists vs. Green Bay
- Scored a career-high 17 points (5-6 FG, 2-2 3FG, 5-5 FT) vs. Winthrop
- Had eight points (4-5 FG), three assists and three rebounds vs. South Carolina State

2011-12	GAM	E-BY-G/	AME:										
Opponent	GP-GS	FG-FGA	3FG-3FGA	FT-FTA	Off-Def	Total	А	T0	Blk	Stl	PF	Min	Pts
SC State	1-1	4-5	0-0	0-0	0-3	3	3	1	1	0	2	29	8
Winthrop	2-2	5-6	2-2	5-5	1-1	2	1	2	0	1	4	23	17
vs. TCU	3-3	1-4	1-2	0-1	1-1	2	3	5	0	2	2	25	3
vs. Drexel	4-4	0-0	0-0	0-0	0-2	2	2	2	0	1	4	18	0
vs. Drake	5-5	0-2	0-1	1-2	0-0	0	1	3	0	1	3	33	1
Green Bay	6-6	2-4	0-0	3-3	0-0	0	5	3	1	1	0	26	7
Michigan	7-7	3-7	0-0	1-2	0-2	2	4	1	0	1	2	29	7
Longwood	8-8	2-5	0-0	0-0	0-1	1	4	1	1	3	1	22	4
George Mason	9-9	5-7	0-0	1-3	0-3	3	4	4	0	3	2	36	11
at Oregon	10-10	5-9	0-0	2-3	0-4	4	5	3	0	1	3	33	12
at Seattle	11-11	4-7	0-0	0-0	0-2	2	2	3	0	2	3	29	8
UMES	12-12	1-2	0-0	0-0	0-2	2	4	1	0	4	0	24	2
Towson	13-13	0-3	0-0	0-1	0-0	0	5	1	0	1	2	35	0
at LSU	14-14	0-4	0-0	4-5	1-1	2	5	2	0	3	1	37	4
Miami	15-15	3-7	0-1	0-0	1-1	2	4	2	0	2	3	30	6

SINGLE GAME BESTS

POINTS	
Season:	17 vs. Winthrop (11/15/11)
Career:	17 vs. Winthrop (11/15/11)
ACC:	11 vs. North Carolina (1/8/11)

REBOUNDS

Season:	4 at Oregon (12/18/11)
Career:	7 vs. Miami (1/16/10)
ACC:	7 vs. Miami (1/16/10)

FG MADE

Season:	5 on three occasions
Career:	5 on five occasions
ACC:	5 vs. UNC (1/8/11), at Wake (1/29/11)

FG ATTE	MPTS
Season:	9 at Oregon (12/18/11)
Career:	14 at Boston College (1/19/11)
ACC:	14 at Boston College (1/19/11)

3 PT FG MADE

Season:	2 vs. Winthrop (11/15/11)
Career:	2 vs. Winthrop (11/15/11)
ACC:	1 on four occasions

 Beason:
 2 vs. Winthrop (11/15/11), TCU (11/18/11)

 Career:
 3 vs. Virginia Tech (2/19/11)
 ACC: 3 vs. Virginia Tech (2/19/11)

FT MADE

ŀ

(1

Season:	5 vs. Winthrop (11/15/11
Career:	5 vs. Winthrop (11/15/11
ACC:	3 on three occasions

ASSISTS

Season:	5 on four occasions
Career:	10 vs. Howard (1/4/11)
ACC:	7 at Georgia Tech (2/23/11)

TURNOVERS Season: 5 vs

5 vs. TCU (11/18/11) 6 vs. Washington (11/22/10) 5 at Florida State (2/12/11) Career: ACC:

BLOCKS

Season: Career: 1 on three occasions 1 on six occasions 1 vs. Duke (2/28/10) ACC:

STEALS	
Season:	4 vs. Md-Eastern Shore (12/27/11)
Career:	4 vs. Md-Eastern Shore (12/27/11)
ACC:	3 on three occasions

MINUTES	5
Season: Career: ACC:	37 at LSU (1/2/12) 37 at Stanford (11/18/10), at LSU (1/2/12) 35 vs. Clemson (2/2/11)

CAREER STATISTICS																
Year	G-GS	Min-Avg.	FG-FGA	Pct.	3FG-3FGA	Pct.	FT-FTA	Pct.	Off-Def.	Reb-Avg.	PF-DQ	Ast	то	Blk	Stl	Pts-Avg
2009-10	31-11	512-16.5	31-84	.369	2-12	.167	9-16	.563	6-40	46-1.5	55-1	60	27	1	34	73-2.4
ACC	16-10	287-17.9	14-53	.264	0-7	.000	6-12	.500	5-18	23-1.4	34-1	31	13	1	19	34-2.1
2010-11	31-27	846-27.3	71-182	.390	5-14	.357	31-52	.596	13-60	73-2.4	72-0	109	58	2	40	178-5.7
ACC	16-14	432-27.0	39-108	.361	4-9	.444	11-18	.611	6-31	37-2.3	39-0	52	25	0	18	93-5.8
2011-12	15-15	429-28.6	35-72	.486	3-6	.500	17-25	.680	4-23	27-1.8	32-0	52	34	3	26	90-6.0
ACC	1-1	30-30.0	3-7	.429	0-1	.000	0-0	.000	1-1	2-2.0	3-0	4	2	0	2	6-6.0
CAREER	77-53	1787-23.2	137-338	.405	10-32	.313	57-93	.613	23-123	146-1.9	159-1	221	119	6	100	341-4.4
ACC	33-25	749-22.7	56-168	.333	4-17	.235	17-30	.567	12-50	62-1.9	76-1	87	40	1	39	133-4.0

Freshman • Guard • 6-6 • 197 • Merrill, Wis. • Merrill 2011-12 SEASON:

• Had two points vs. Miami

2011-12 GAME-BY-GAME:

GP-GS

DNP

DNP

DNP DNP

DNP

DNP

DNP

DNP

DNP

DNP

DNP

1-0

2-0

3-0

4-0

2-6

0-0

0-0

1-2

1-4

0-0

0-0

0-1

<u>Opponent</u>

SC State

vs. TCU

Winthrop

vs. Drexel

vs. Drake

Green Bay

Michigan

Longwood

at Oregon

at Seattle

UMES


Towson

at LSU

Miami

George Mason

• Made collegiate debut vs. Maryland-Eastern Shore, scoring five points



SINGLE GAME BESTS

5 vs. Md-Eastern Shore (12/27/11)

POINTS Season:

CAREER STATISTICS																
Year	G-GS	Min-Avg.	FG-FGA	Pct.	3FG-3FGA	Pct.	FT-FTA	Pct.	Off-Def.	Reb-Avg.	PF-DQ	Ast	то	Blk	Stl	Pts-Avg
2011-12	4-0	23-5.8	3-8	.375	1-5	.200	0-0	.000	0-0	0-0.0	2-0	0	2	0	0	7-1.8
ACC	1-0	4-4.0	1-2	.500	0-1	.000	0-0	.000	0-0	0-0.0	0-0	0	0	0	0	2-2.0
CAREER	4-0	23-5.8	3-8	.375	1-5	.200	0-0	.000	0-0	0-0.0	2-0	0	2	0	0	7-1.8
ACC	1-0	4-4.0	1-2	.500	0-1	.000	0-0	.000	0-0	0-0.0	0-0	0	0	0	0	2-2.0

Senior • Center • 7-0 • 239 • Saint-Louis, Senegal • South Kent Prep

2011-12 SEASON:

- Enters the game ranked seventh in Virginia history with 107 career blocks
- Had five points, five rebounds and four blocks vs. George Mason
- Had nine points and five rebounds vs. Longwood
- Had eight points and four rebounds vs. Green Bay
- Had four points, five rebounds and four blocks vs. Drexel
- Had 10 points (3-4 FG, 4-4 FT) and three rebounds vs, Winthrop
- Had seven points and five rebounds vs. South Carolina State



SINGLE GAME BESTS

POINTS

Season:	10 vs. Winthrop (11/15/11)
Career: ACC:	15 at Wake (1/29/11), at Md. (3/5/11) 15 at Wake (1/29/11), at Md. (3/5/11)

REBOUNDS								
Season:	5 on six occasions							
Career:	15 vs. Maryland (1/27/11)							
ACC:	15 vs. Maryland (1/27/11)							

FG MADE							
Season:	3 on four occasions						
Career:	7 at Maryland (3/5/11)						
ACC:	7 at Maryland (3/5/11)						

FG ATTEMPTS

Season:	6 vs. SC State (11/13/11)
Career:	10 at Wake Forest (1/29/11)
ACC:	10 at Wake Forest (1/29/11)

3 PT FG MADE Season: --

Career: ---ACC:

3 PT FG ATTEMPTS

Season:	
Career:	

ACC:	
------	--

FT MADE

Season:	5 vs. Longwood (12/3/11)
Career:	7 at Minnesota (11/29/10)
ACC:	3 on three occasions

FT ATTEMPTS

6 vs. Longwood (12/3/11), at Seattle (12/21/11) 8 at Minn (11/29/10), at Wake (1/29/11) Season: Career: ACC: 8 at Wake Forest (1/29/11)

ASSISTS	
Season:	1 on six occasions
Career:	2 vs. Auburn (12/20/08)
ACC:	1 on four occasions

TURNOV	ERS
Season:	3 at LSU (1/2/12)
Career:	6 vs. Maryland (1/27/11)
ACC:	6 vs. Maryland (1/27/11)

BLOCKS

4 vs. Drexel (11/19/11), GMU (12/6/11) 5 vs. Hampton (12/23/09), at BC (1/19/11) 5 at Boston College (1/19/11) Season: Career: ACC:

STEALS

Season:	3 vs. Drake (11/21/11)
Career:	3 vs. Drake (11/21/11)
ACC:	2 at FSU (2/12/11), at GT (2/23/11)

MINUTES

Season:	33 vs. Drexel (11/19/11)
Career:	34 at Maryland (3/5/11)
ACC:	34 at Maryland (3/5/11)

CAREE	R STAT	ISTICS														
Year	G-GS	Min-Avg.	FG-FGA	Pct.	3FG-3FGA	Pct.	FT-FTA	Pct.	Off-Def.	Reb-Avg.	PF-DQ	Ast	то	Blk	Stl	Pts-Avg
2008-09	22-16	381-17.3	25-65	.385	0-0	.000	6-21	.286	36-65	101-4.6	61-2	6	18	35	0	56-2.5
ACC	14-12	245-17.5	15-42	.357	0-0	.000	1-8	.125	24-36	60-4.3	35-1	0	12	20	0	31-2.2
2009-10	25-5	316-12.6	14-42	.333	0-0	.000	11-18	.611	27-63	90-3.6	50-1	4	13	19	4	39-1.6
ACC	14-2	176-12.6	4-15	.267	0-0	.000	4-5	.800	13-33	46-3.3	32-0	2	9	5	2	12-0.9
2010-11	31-27	697-22.5	59-112	.527	0-0	.000	39-70	.557	62-109	171-5.5	91-1	3	35	39	10	157-5.1
ACC	16-16	437-27.3	45-75	.600	0-0	.000	22-46	.478	38-71	109-6.8	51-1	2	25	27	7	112-7.0
2011-12	15-15	319-21.3	27-56	.482	0-0	.000	22-33	.667	20-36	56-3.7	45-0	6	16	14	6	76-5.1
ACC	1-1	24-24.0	1-3	.333	0-0	.000	1-2	.500	1-1	2-2.0	3-0	0	0	0	0	3-3.0
CAREER	93-63	1713-18.4	125-275	.455	0-0	.000	78-142	.549	145-273	418-4.5	247-4	19	82	107	20	328-3.5
ACC	45-31	882-19.6	65-135	.481	0-0	.000	28-61	.459	76-141	217-4.8	121-2	4	46	52	9	158-3.5

2011-12	GAM	E-BY-G/	AME:										
Opponent	GP-GS	FG-FGA	3FG-3FGA	FT-FTA	Off-Def	Total	Α	T0	Blk	Stl	PF	Min	Pts
SC State	1-1	3-6	0-0	1-1	1-4	5	0	1	0	1	2	19	7
Winthrop	2-2	3-4	0-0	4-4	0-3	3	0	1	1	0	2	26	10
vs. TCU	3-3	1-2	0-0	3-4	2-2	4	0	2	0	0	4	19	5
vs. Drexel	4-4	2-5	0-0	0-0	2-3	5	1	1	4	0	4	33	4
vs. Drake	5-5	3-5	0-0	1-2	1-0	1	0	1	0	3	3	18	7
Green Bay	6-6	3-4	0-0	2-2	0-4	4	0	0	1	0	4	14	8
Michigan	7-7	0-1	0-0	0-0	2-2	4	1	0	1	0	3	19	0
Longwood	8-8	2-3	0-0	5-6	1-4	5	0	1	0	1	2	20	9
George Mason	9-9	2-4	0-0	1-2	3-2	5	1	1	4	1	4	31	5
at Oregon	10-10	2-5	0-0	0-0	2-3	5	1	0	0	0	4	20	4
at Seattle	11-11	1-2	0-0	1-6	0-3	3	0	1	1	0	2	18	3
UMES	12-12	2-4	0-0	0-0	1-2	3	1	2	1	0	2	20	4
Towson	13-13	0-3	0-0	3-4	4-1	5	0	2	1	0	3	18	3
at LSU	14-14	2-5	0-0	0-0	0-2	2	1	3	0	0	3	20	4
Miami	15-15	1-3	0-0	1-2	1-1	2	0	0	0	0	3	24	3

2014 42 CAME DV CAME



Sophomore • Guard • 6-6 • 211 • Chelan, Wash. • Chelan

2011-12 SEASON:

- Has scored in double figures in 12 games this season
- Had 14 points and five rebounds at LSU
- Had 17 points and seven rebounds vs. Towson
- Had 10 points, three assists and two blocks vs. Maryland-Eastern Shore
- Had 14 points at Seattle
- Had 15 points and five rebounds at Oregon
- Had 11 points and four rebounds vs. George Mason
- Had 13 points vs. Longwood
- Had 18 points, seven rebounds and tied a career high with four steals vs. #14 Michigan
- Had 18 points vs. Drake
- Had 12 points vs. Drexel
- Had 13 points, six rebounds and three assists vs. TCU
- Had 13 points, six rebounds and tied a career high with four assists vs. South Carolina State

2011-12 Opponent	GP-GS	FG-FGA	3FG-3FGA	FT-FTA	Off-Def	Total	А	TO	Blk	Stl	PF	Min	Pts
SC State	1-1	4-10	3-8	2-2	1-5	6	4	1	0	1	0	26	13
Winthrop	2-2	2-10	2-8	0-0	0-2	2	2	1	0	0	2	35	6
vs. TCU	3-3	3-9	2-6	5-6	0-6	6	3	0	0	0	2	26	13
vs. Drexel	4-4	3-6	1-3	5-5	0-1	1	1	1	0	1	2	30	12
vs. Drake	5-5	6-11	0-2	6-6	0-1	1	2	3	0	1	2	35	18
Green Bay	6-6	2-3	1-1	3-4	2-4	6	1	0	0	1	1	29	8
Michigan	7-7	5-12	3-7	5-5	1-6	7	0	1	1	4	2	36	18
Longwood	8-8	5-10	0-4	3-3	0-1	1	1	1	0	0	1	24	13
George Mason	9-9	5-6	1-2	0-1	0-4	4	2	3	0	0	3	22	11
at Oregon	10-10	6-13	2-4	1-1	1-4	5	0	1	0	1	1	35	15
at Seattle	11-11	4-8	1-4	5-6	0-1	1	2	2	0	2	4	33	14
UMES	12-12	4-9	2-5	0-0	0-2	2	3	0	2	0	0	27	10
Towson	13-13	5-11	2-5	5-9	3-4	7	0	0	0	1	2	35	17
at LSU	14-14	5-9	2-3	2-2	1-4	5	2	3	0	2	1	35	14
Miami	15-15	1-5	1-2	0-1	0-2	2	0	3	0	1	3	29	3

SINGLE GAME BESTS

POINTS Season:

18 vs. Drake (11/21/11), Michigan (11/29/11) Career: 24 at Minnesota (11/29/10) ACC: 19 vs. NC State (3/1/11)

REBOUNDS

Season:	7 vs. Mich (11/29/11), Towson (12/30/11)
Career:	10 vs. Boston College (2/26/11)
ACC:	10 vs. Boston College (2/26/11)

(

FG MAD	E
Season:	6 vs. Drake (11/21/11), at Oregon (12/18/11)
Career:	8 vs. Wash (11/22/10), at Minn (11/29/10)
ACC:	6 at Miami (2/5/11), at FSU (2/12/11)

FG ATTEMPTS

13 at Oregon (12/18/11) 14 vs. Radford (12/7/10), at FSU (2/12/11) 14 at Florida State (2/12/11) Season: Career: ACC:

3 PT FG MADE Season: 3 vs. 3 vs. SCSU (11/13/11), Michigan (11/29/11) 5 vs. Howard (1/4/11) Career: ACC: 4 on four occasions

<u>3 PT FG ATTEMPTS</u> Season: 8 vs. SC Sta Career: 10 vs. Rad 8 vs. SC State (11/13/11), Winthrop (11/15/11) 10 vs. Radford (12/7/10) 9 at FSU (2/12/11), at GT (2/23/11) ACC:

FT MADE

Season:	6 vs. Drake (11/21/11)
Career:	7 vs. NC State (3/1/11)
ACC:	7 vs. NC State (3/1/11)

FT ATTEMPTS

Season:	9 vs. Towson (12/30/11)
Career:	9 vs. Towson (12/30/11)
ACC:	7 vs. NC State (3/1/11)

ASSISTS Season: Career: 4 vs. SC State (11/13/11) 4 vs. lowa St (12/30/10), SC State (11/13/11) 3 vs. NC State (3/1/11) ACC:

TURNOV	ERS
Season:	3 on four occasions
Career:	3 on 11 occasions
ACC:	3 on four occasions

BLOCKS

Season: 2 vs. Md-Eastern Shore (12/27/11) 2 vs. LSU (1/2/11), UMES (12/27/11) Career: ACC: 1 on seven occasions

STEALS

Season:	4 vs. Michigan (11/29/11)
Career:	4 vs. Miami (3/10/11), Michigan (11/29/11)
ACC:	3 at Miami (2/5/11), vs. VT (2/19/11)

MINUTES

Season:	36 vs. Michigan (11/29/11)
Career:	41 at Miami (2/5/11)
ACC:	41 at Miami (2/5/11)

CAREE	R STAT	ISTICS														
Year	G-GS	Min-Avg.	FG-FGA	Pct.	3FG-3FGA	Pct.	FT-FTA	Pct.	Off-Def.	Reb-Avg.	PF-DQ	Ast	то	Blk	Stl	Pts-Avg
2010-11	31-25	910-29.4	107-256	.418	65-156	.417	44-58	.759	35-100	135-4.4	69-2	39	49	11	27	323-10.4
ACC	16-13	512-32.0	55-140	.393	39-93	.419	30-39	.769	18-63	81-5.1	35-2	22	25	6	13	179-11.2
2011-12	15-15	457-30.5	60-132	.455	23-64	.359	42-51	.824	9-47	56-3.7	26-0	23	20	3	15	185-12.3
ACC	1-1	29-29.0	1-5	.200	1-2	.500	0-1	.000	0-2	2-2.0	3-0	0	3	0	1	3-3.0
CAREER	46-40	1367-29.7	167-388	.430	88-220	.400	86-109	.789	44-147	191-4.2	95-2	62	69	14	42	508-11.0
ACC	17-14	541-31.8	56-145	.386	40-95	.421	30-40	.750	18-65	83-4.9	38-2	22	28	6	14	182-10.7

Senior • Guard • 6-1 • 184 • Philadelphia, Pa. • The William Penn Charter School

2011-12 SEASON:

- · Missed the first two games this season due to injury
- One of two fifth-year seniors on the team (Mike Scott)
- Enters the game 6th in school history with 172 career 3-pointers
- · Has made at least one 3-pointer in each of the last nine games
- Has scored in double figures in six games this season
- Had 17 points and three steals at LSU
- Had 20 points and five rebounds vs. Towson
- Had six assists vs. Maryland-Eastern Shore
- Had 11 points at Seattle
- Had nine points and four assists at Oregon
- Had 18 points (6-11 FG, 4-6 3FG) and four steals vs. George Mason
- Had 14 points, seven assists, five rebounds and three steals vs. Longwood
- Had 11 points and six assists vs. #14 Michigan
- · Had eight points and five rebounds vs. Drexel

2011-12	GAME	E-BY-G/	AME:										
Opponent	GP-GS	FG-FGA	3FG-3FGA	FT-FTA	Off-Def	Total	А	T0	Blk	Stl	PF	Min	Pts
SC State	DNP												
Winthrop	DNP												
vs. TCU	1-0	2-2	2-2	0-1	0-0	0	1	1	0	0	0	21	6
vs. Drexel	2-0	2-7	1-4	3-4	0-5	5	0	2	0	2	0	22	8
vs. Drake	3-0	1-3	0-1	2-3	0-3	3	1	1	0	3	4	19	4
Green Bay	4-1	1-4	0-2	0-0	0-1	1	1	1	0	2	2	21	2
Michigan	5-2	3-10	3-10	2-2	0-1	1	6	1	0	1	1	34	11
Longwood	6-3	5-10	4-9	0-0	1-4	5	7	2	0	3	3	28	14
George Mason	7-4	6-11	4-6	2-2	0-2	2	1	1	1	4	0	32	18
at Oregon	8-5	3-10	3-8	0-0	0-3	3	4	1	0	0	2	34	9
at Seattle	9-6	3-5	3-5	2-2	0-3	3	3	3	0	1	3	37	11
UMES	10-7	1-5	1-5	0-0	0-2	2	6	0	0	1	1	27	3
Towson	11-8	6-12	4-8	4-4	2-3	5	2	3	0	2	0	35	20
at LSU	12-9	6-12	4-7	1-2	0-2	2	1	2	0	3	2	34	17
Miami	13-10	2-8	2-7	0-0	0-2	2	2	0	0	0	1	35	6



POINTS

Season:	20 vs. Towson (12/30/11)
Career:	25 at Maryland (3/5/11)
ACC:	25 at Maryland (3/5/11)

REBOUNDS

Season:	5 on three occasions
Career:	8 on three occasions
ACC:	8 at NCSU (1/9/10), at Clemson (2/20/10)

FG MADE

Season:	6 on three occasions
Career: ACC:	8 vs. Liberty (11/25/08), vs. BC (3/11/10) 7 at FSU (2/12/11), at Md. (3/5/11)

FG ATTEMPTS

12 vs. Towson (12/30/11), at LSU (1/2/12) 16 at Florida State (2/12/11) Season: Career: ACC: 16 at Florida State (2/12/11)

3 PT FG MADE Season: 4 on

4 on four occasions 6 vs. Liberty (11/25/08), at Md. (3/5/11) Career: ACC: 6 at Maryland (3/5/11)

3 PT FG ATTEMPTS Season: 10 vs. Mic

10 vs. Mich (11/29/11), at Oregon (12/18/11) Career: 11 at Florida State (2/12/11) ACC: 11 at Florida State (2/12/11)

FT MADE

4 vs. Towson (12/30/11) Season: Career: 5 at Maryland (3/5/11) ACC: 5 at Maryland (3/5/11)

FT ATTEMPTS

4 vs. Drexel (11/19/11), Towson (12/30/11) 8 vs. Florida State (1/24/09) Season: Career: 8 vs. Florida State (1/24/09) ACC:

ASSISTS

Season: Career: 7 vs. Longwood (12/3/11) 8 at Virginia Tech (1/10/09) 8 at Virginia Tech (1/10/09) ACC:

TURNOVERS

Season: 3 at Seattle (12/21/11), vs. Towson (12/30/11) Career: 6 vs. Clemson (2/15/09) 6 vs. Clemson (2/15/09) ACC:

BLOCKS

1 vs. George Mason (12/6/11) Season: Career: 3 at Miami (2/5/11) ACC: 3 at Miami (2/5/11)

STEALS	
Season:	4 vs. George Mason (12/6/11)
Career:	5 vs. Florida State (1/24/09)
ACC:	5 vs. Florida State (1/24/09)

MINIITES

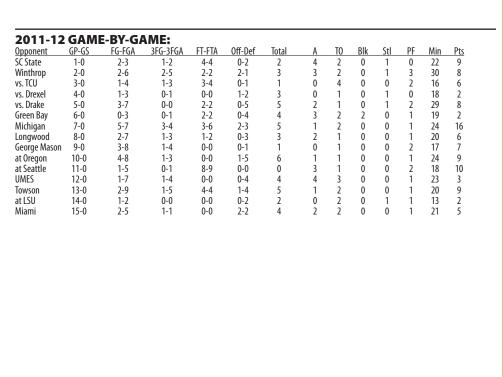
37 at Seattle (12/21/11)
40 vs. Virginia Tech (1/28/10)
40 vs. Virginia Tech (1/28/10)

CAREE	R STAT	ISTICS														
Year	G-GS	Min-Avg.	FG-FGA	Pct.	3FG-3FGA	Pct.	FT-FTA	Pct.	Off-Def.	Reb-Avg.	PF-DQ	Ast	ТО	Blk	Stl	Pts-Avg
2007-08	8-0	62-7.8	3-12	.250	1-7	.143	0-2	.000	3-6	9-1.1	8-0	15	9	1	3	7-0.9
ACC																
2008-09	28-15	669-23.9	82-213	.385	33-105	.314	20-35	.571	9-57	66-2.4	68-2	84	70	2	36	217-7.8
ACC	16-7	362-22.6	32-101	.317	12-56	.214	6-16	.375	6-27	33-2.1	33-0	44	37	0	18	82-5.1
2009-10	31-29	899-29.0	94-252	.373	61-162	.377	27-34	.794	12-107	119-3.8	63-0	80	57	8	38	276-8.9
ACC	16-14	461-28.8	38-128	.297	24-83	.289	15-18	.833	6-61	67-4.2	30-0	41	23	3	14	115-7.2
2010-11	24-11	614-25.6	63-177	.356	46-119	.387	16-28	.571	10-64	74-3.1	44-1	54	29	4	32	188-7.8
ACC	16-9	444-27.8	45-123	.366	34-78	.436	13-19	.684	8-44	52-3.3	33-1	42	18	3	22	137-8.6
2011-12	13-10	379-29.2	41-99	.414	31-74	.419	16-20	.800	3-31	34-2.6	19-0	35	18	1	22	129-9.9
ACC	1-1	35-35.0	2-8	.250	2-7	.286	0-0	.000	0-2	2-2.0	1-0	2	0	0	0	6-6.0
CAREER	104-65	2623-25.2	283-753	.376	172-467	.368	79-119	.664	37-265	302-2.9	202-3	268	183	16	131	817-7.9
ACC	49-31	1302-26.6	117-360	.325	72-224	.321	34-53	.642	20-134	154-3.1	97-1	129	78	6	54	340-6.9

Freshman • Guard • 6-5 • 215 • Norcross, Ga. • Greater Atlanta Christian School

2011-12 SEASON:

- Had five points, four rebounds and two assists in ACC debut vs. Miami
- Had nine points and five rebounds vs. Towson
- Had 10 points (8-9 FTs, including 6-6 in final 2:04) and three assists at Seattle
- · Had nine points and six rebounds at Oregon
- Had seven points vs. George Mason
- Had six points and three rebounds vs. Longwood
- Had 16 points (5-7 FG, 3-4 3FG) and five rebounds vs. #14 Michigan
- Had two points, four rebounds, three assists and two blocks vs. Green Bay
- Had eight points and five rebounds vs. Drake
- Had eight points, three assists and three rebounds vs. Winthrop
- Had nine points, four assists and two rebounds vs. South Carolina State in collegiate debut



SINGLE GAME BESTS

POINTS

Season: 16 vs. Michigan (11/29/11) Career: 16 vs. Michigan (11/29/11) ACC: 5 vs. Miami (1/7/12)

REBOUNDS

Season: 6 at Oregon (12/18/11) 6 at Oregon (12/18/11) Career: ACC: 4 vs. Miami (1/7/12)

FG MADE					
Season:	5 vs. Michigan (11/29/11)				
Career:	5 vs. Michigan (11/29/11)				
ACC:	2 vs. Miami (1/7/12)				

FG ATTEMPTS

9 vs. Towson (12/30/11) Season: 9 vs. Towson (12/30/11) 5 vs. Miami (1/7/12) Career: ACC:

3 PT FG MADE Season: 3 vs.

3 vs. Michigan (11/29/11) 3 vs. Michigan (11/29/11) Career: ACC: 1 vs. Miami (1/7/12)

3 PT FG ATTEMPTS Season: 5 vs. Winth

5 vs. Winthrop (11/15/11), Towson (12/30/11) 5 vs. Winthrop (11/15/11), Towson (12/30/11) 1 vs. Miami (1/7/12) Career: ACC:

FT MADE

8 at Seattle (12/21/11) Season: Career: 8 at Seattle (12/21/11) ACC:

FT ATTEMPTS

9 at Seattle (12/21/11) Season: Career: 9 at Seattle (12/21/11) ACC:

ASSISTS

Season: Career: 4 vs. SCSU (11/13/11), UMES (12/27/11) 4 vs. SCSU (11/13/11), UMES (12/27/11) 2 vs. Miami (1/7/12) ACC:

TURNOVERS

Season: 4 vs. TCU (11/18/11) Career: 4 vs. TCU (11/18/11) ACC: 2 vs. Miami (1/7/12)

BLOCKS

Season: 2 vs. Green Bay (11/25/11) Career: 2 vs. Green Bay (11/25/11) ACC:

STEALS

1 on five occasions Career: 1 on five occasions ACC:

MINUTES

30 vs. Winthrop (11/15/11) Season: Career: 30 vs. Winthrop (11/15/11) 21 vs. Miami (1/7/12) ACC:

CAREE	R STAT	ISTICS														
Year	G-GS	Min-Avg.	FG-FGA	Pct.	3FG-3FGA	Pct.	FT-FTA	Pct.	Off-Def.	Reb-Avg.	PF-DQ	Ast	то	Blk	Stl	Pts-Avg
2011-12	15-0	314-20.9	30-84	.357	13-37	.351	29-35	.829	9-39	48-3.2	19-0	26	27	2	5	102-6.8
ACC	1-0	21-21.0	2-5	.400	1-1	1.000	0-0	.000	2-2	4-4.0	1-0	2	2	0	0	5-5.0
CAREER	15-0	314-20.9	30-84	.357	13-37	.351	29-35	.829	9-39	48-3.2	19-0	26	27	2	5	102-6.8
ACC	1-0	21-21.0	2-5	.400	1-1	1.000	0-0	.000	2-2	4-4.0	1-0	2	2	0	0	5-5.0

Senior • Forward • 6-8 • 237 • Chesapeake, Va. • Hargrave Military Academy

2011-12 SEASON:

- 2nd-Team Sporting News midseason All-American
- Preseason All-ACC
- ACC's leading active scorer (1,210 pts) and rebounder (813 rebs)
- Ranks 5th in Virginia history in career rebounding and 32nd in career scoring
- His 29 career double-doubles leads active ACC players and ranks T-3rd in UVa history
- Named to Paradise Jam All-Tournament Team
- Three-time ACC Player of the Week (Dec. 19, Dec. 26, Jan. 9)
- Had an ACC career-high 23 points, along with eight rebounds vs. Miami
- Had 12 points and nine rebounds at LSU
- Had 17 points, six rebounds and two assists vs. Maryland-Eastern Shore
- Had a career-high 33 points (most by an ACC player this season) and 14 rebounds at Seattle
- Had 17 points and 13 rebounds at Oregon
- Had 11 points vs. George Mason
- Had 20 points, nine rebounds and tied a career high with four assists vs. Longwood
- Had 18 points, 11 rebounds and three assists vs. #14 Michigan
- Had 15 points and 10 rebounds vs. Green Bay
- Had 14 points and nine rebounds vs. Drake
- Had 21 points and 10 rebounds vs. Drexel for first double-double of the season
- Scored his 1,000th career point vs. TCU (43rd Cavalier with 1,000 career points)
- Had 18 points and eight rebounds vs. Winthrop in his 100th career game
- Had eight points and 15 rebounds vs. South Carolina State

2011-12 GAME-BY-GAME:

Opponent	GP-GS	FG-FGA	3FG-3FGA	FT-FTA	Off-Def	Total	Α	T0	Blk	Stl	PF	Min	Pts
SC State	1-1	3-9	0-0	2-4	7-8	15	2	1	0	1	2	24	8
Winthrop	2-2	6-9	0-0	6-6	1-7	8	0	2	1	0	1	30	18
vs. TCU	3-3	5-10	0-0	3-6	3-5	8	2	3	0	3	2	35	13
vs. Drexel	4-4	6-14	1-2	8-10	1-9	10	2	0	0	0	1	34	21
vs. Drake	5-5	4-6	0-1	6-6	2-7	9	2	4	0	0	3	35	14
Green Bay	6-6	6-9	0-0	3-5	3-7	10	0	2	1	1	0	27	15
Michigan	7-7	6-11	0-1	6-7	3-8	11	3	2	1	1	0	30	18
Longwood	8-8	6-6	1-1	7-8	5-4	9	4	2	0	0	0	24	20
George Mason	9-9	3-3	1-1	4-6	1-1	2	1	3	0	1	4	27	11
at Oregon	10-10	5-7	0-0	7-7	5-8	13	1	1	0	0	3	28	17
at Seattle	11-11	12-14	0-0	9-11	6-8	14	2	3	1	0	2	37	33
UMES	12-12	8-12	0-0	1-1	2-4	6	2	2	0	0	2	15	17
Towson	13-13	3-7	0-1	1-2	1-1	2	1	2	0	1	4	26	7
at LSU	14-14	5-9	0-0	2-2	1-8	9	2	2	0	2	2	35	12
Miami	15-15	9-20	0-1	5-7	3-5	8	1	0	0	1	2	33	23



SINGLE GAME BESTS

POINTS

1

A

Season:	33 at Seattle (12/21/11)
Career: ACC:	33 at Seattle (12/21/11) 23 vs. Miami (1/7/12)

REBOUNDS

Season:	15 vs. SC State (11/13/11)
Career:	18 vs. VMI (11/16/08)
ACC:	13 at VT (2/13/10), at VT (12/5/10)

FG MADE

I G MIAD	
Season:	12 at Seattle (12/21/11)
Career:	12 at Seattle (12/21/11)
ACC:	9 at VT (12/5/10), vs. Miami (1/7/12)

FG ATTEMPTS

Season:	20 vs. Miami (1/7/12)
Career:	20 vs. Miami (1/7/12)
ACC:	20 vs. Miami (1/7/12)

3 PT FG MADE Season: 1 on

Season:	1 on three occasions
Career:	2 vs. Georgia Tech (3/13/08)
ACC:	2 vs. Georgia Tech (3/13/08)

3 PT FG ATTEMPTS

Season:	2 vs. Drexel (11/19/11)
Career:	2 on four occasions
ACC:	2 on three occasions

FT MADE Season:

Season:	9 at Seattle (12/21/11)
Career:	13 vs. Oklahoma (11/23/10)
ACC:	10 at Maryland (1/20/09)

FT ATTEMPTS

Season:	11 at Seattle (12/21/11)
Career:	15 vs. Oklahoma (11/23/10)
ACC:	10 at Maryland (1/20/09)

ASSISTS

Season:	4 vs. Longwood (12/3/11)
Career: ACC:	4 at Syr (11/28/08), vs. Longwood (12/3/11) 3 on three occasions
ACC:	5 ON UNREE OCCASIONS

TURNOVERS Se

Season:	4 vs. Drake (11/21/11)
Career:	6 vs. Radford (12/7/10)
ACC:	4 vs. Maryland (3/7/09)

BLOCKS

Season: 1 on four occasions 3 vs. Duke (3/5/08), vs. Richmond (3/18/08) Career: ACC:

3 vs. Duke (3/5/08)

STEALS	
Season:	3 vs. TCU (11/18/11)
Career:	3 on five occasions
ACC:	3 vs. FSU (1/24/09), vs. Clemson (2/15/09)

MINIITES

111110165	
Season:	37 at Seattle (12/21/11)
Career: ACC:	40 vs. Clemson (2/15/09), vs. VT (1/28/10) 40 vs. Clemson (2/15/09), vs. VT (1/28/10)

CAREE	R STAT	ISTICS														
Year	G-GS	Min-Avg.	FG-FGA	Pct.	3FG-3FGA	Pct.	FT-FTA	Pct.	Off-Def.	Reb-Avg.	PF-DQ	Ast	то	Blk	Stl	Pts-Avg
2007-08	32-21	579-18.1	63-143	.441	4-10	.400	52-74	.703	67-101	168-5.3	69-1	15	25	12	20	182-5.7
ACC	16-14	310-19.4	30-77	.390	1-4	.250	20-33	.606	30-50	80-5.0	39-1	6	15	5	8	81-5.1
2008-09	28-19	774-27.6	111-204	.544	2-6	.333	63-85	.741	95-113	208-7.4	68-2	21	49	9	24	287-10.3
ACC	16-7	431-26.9	59-110	.536	2-2	1.000	39-52	.750	45-50	95-5.9	41-1	11	30	5	14	159-9.9
2009-10	28-25	768-27.4	143-283	.505	3-7	.429	46-64	.719	64-137	201-7.2	54-1	35	46	8	17	335-12.0
ACC	16-15	417-26.1	73-161	.453	3-6	.500	25-30	.833	33-62	95-5.9	26-0	18	27	4	11	174-10.9
2010-11	10-9	337-33.7	53-110	.482	1-1	1.000	52-59	.881	38-64	102-10.2	16-0	16	24	7	3	159-15.9
ACC	1-1	38-38.0	9-14	.643	1-1	1.000	2-3	.667	4-9	13-13.0	0-0	2	1	1	0	21-21.0
2011-12	15-15	440-29.3	87-146	.596	3-8	.375	70-88	.795	44-90	134-8.9	28-0	25	29	4	11	247-16.5
ACC	1-1	33-33.0	9-20	.450	0-1	.000	5-7	.714	3-5	8-8.0	2-0	1	0	0	1	23-23.0
CAREER	113-89	2898-25.6	457-886	.516	13-32	.406	283-370	.765	308-505	813-7.2	235-4	112	173	40	75	1210-10.7
ACC	50-38	1229-24.6	180-382	.471	7-14	.500	91-125	.728	115-176	291-5.8	108-2	38	73	15	34	458-9.2

Sophomore • Forward • 6-8 • 234 • Charlotte, N.C. • Charlotte Christian School

2011-12 SEASON:

- Had seven rebounds vs. Miami, tying his ACC career high
- Had four points and two rebounds at LSU
- Tied career highs with nine points and nine rebounds vs. Maryland-Eastern Shore
- Had four points and five rebounds vs. George Mason
- Had five points and a career-high nine rebounds vs. Longwood
- Had eight points and five rebounds vs. Green Bay
- Had six points and three rebounds vs. Drake
- Had two points, seven rebounds and tied a career high with three assists vs. Winthrop
- Had eight points and two rebounds vs. South Carolina State



SINGLE GAME BESTS

POINTS

Season:	9 vs. Md-Eastern Shore (12/2//11)
Career:	9 vs. LSU (1/2/11), UMES (12/27/11)
ACC:	6 at BC (1/19/11), vs. BC (2/26/11)

REBOUNDS 5

9 vs. Longwood (12/3/11), UMES (12/27/11)
9 vs. Longwood (12/3/11), UMES (12/27/11)
7 vs. VT (2/19/11), Miami (1/7/12)

FG MADE

Season:	4 vs. Md-Eastern Shore (12/27/11)
Career:	4 vs. LSU (1/2/11), UMES (12/27/11)
ACC:	2 on three occasions

 FG ATTEMPTS

 Season:
 6 vs. UMES (12/27/11), at LSU (1/2/12)

 Career:
 6 on four occasions

 ACC:
 6 at Duke (1/15/11)
 Season: Career: ACC:

3 PT FG MADE

season:	
Career:	1 vs. North Carolina (1/8/11)
ACC:	1 vs. North Carolina (1/8/11)

3 PT FG /	TTEMPTS
Season: Career: ACC:	 1 on eight occasions 1 on five occasions

FT MADE Season: Career: 2 vs. SCSU (11/13/11), Green Bay (11/25/11) 3 vs. Georgia Tech (1/22/11) ACC: 3 vs. Georgia Tech (1/22/11)

FT ATTEMPTS

Season:	4 vs. SC State (11/13/11)
Career:	4 vs. GT (1/22/11), SC State (11/13/11)
ACC:	4 vs. Georgia Tech (1/22/11)

<u>ASSI</u>STS

(

Season:	3 vs. Winthrop (11/15/11)
Career:	3 on four occasions
ACC:	3 at Miami (2/5/11), at GT (2/23/11)

TURNOVERS

Season:	2 vs. SCSU (11/13/11), Green Bay (11/25/11)
Career:	2 on five occasions
ACC:	2 at VT (12/5/10), vs. Clem (2/2/11)

BLOCKS

Season:	1 on five occasions
Career:	2 vs. NC State (3/1/11)
ACC:	2 vs. NC State (3/1/11)

STEALS

Season:	2 vs. TCU (11/18/11)
Career:	3 on three occasions
ACC:	3 at FSU (2/12/11), vs. Duke (2/16/11)

MINUTES

26 vs. TCU (11/18/11)
28 vs. Virginia Tech (2/19/11)
28 vs. Virginia Tech (2/19/11)

CAREE	CAREER STATISTICS															
Year	G-GS	Min-Avg.	FG-FGA	Pct.	3FG-3FGA	Pct.	FT-FTA	Pct.	Off-Def.	Reb-Avg.	PF-DQ	Ast	то	Blk	Stl	Pts-Avg
2010-11	29-1	438-15.1	27-80	.338	1-8	.125	15-29	.517	22-64	86-3.0	51-1	24	17	6	18	70-2.4
ACC	16-0	254-15.9	15-43	.349	1-5	.200	12-18	.667	11-25	36-2.3	30-1	12	9	4	11	43-2.7
2011-12	15-0	267-17.8	20-40	.500	0-0	.000	9-22	.409	13-44	57-3.8	29-0	10	9	5	6	49-3.3
ACC	1-0	15-15.0	0-3	.000	0-0	.000	0-0	.000	2-5	7-7.0	1-0	1	0	0	1	0-0.0
CAREER	44-1	705-16.0	47-120	.392	1-8	.125	24-51	.471	35-108	143-3.3	80-1	34	26	11	24	119-2.7
ACC	17-0	269-15.8	15-46	.326	1-5	.200	12-18	.667	13-30	43-2.5	31-1	13	9	4	12	43-2.5

Opponent	GP-GS	FG-FGA	3FG-3FGA	FT-FTA	Off-Def	Total	А	TO	Blk	Stl	PF	Min	Pts
SC State	1-0	3-4	0-0	2-4	1-1	2	0	2	0	1	4	22	8
Winthrop	2-0	1-1	0-0	0-0	2-5	7	3	1	1	0	2	20	2
vs. TCU	3-0	0-1	0-0	0-1	0-2	2	1	1	0	2	4	26	0
vs. Drexel	4-0	0-0	0-0	0-0	0-0	0	2	1	0	0	1	10	0
vs. Drake	5-0	3-4	0-0	0-0	1-2	3	0	0	0	0	4	14	6
Green Bay	6-0	3-5	0-0	2-3	0-5	5	0	2	1	0	1	19	8
Michigan	7-0	0-1	0-0	0-0	0-2	2	1	0	0	0	1	15	0
Longwood	8-0	2-4	0-0	1-3	2-7	9	0	0	1	0	0	16	5
George Mason	9-0	2-3	0-0	0-1	1-4	5	1	0	1	0	2	21	4
at Oregon	10-0	0-2	0-0	1-2	0-1	1	0	1	0	0	4	15	1
at Seattle	11-0	0-0	0-0	1-2	0-0	0	0	0	0	0	1	13	1
UMES	12-0	4-6	0-0	1-2	2-7	9	1	1	0	0	1	21	9
Towson	13-0	0-0	0-0	1-2	1-2	3	0	0	1	1	0	22	1
at LSU	14-0	2-6	0-0	0-2	1-1	2	0	0	0	1	3	18	4
Miami	15-0	0-3	0-0	0-0	2-5	7	1	0	0	1	1	15	0

0)d1

Sophomore • Guard • 6-6 • 209 • Farmville, Va. • Fork Union Military Academy

2011-12 SEASON:

2011-12 GAME-BY-GAME:

FG-FGA 3FG-3FGA

0-1

0-2

0-0

0-1

0-1

0-2

0-0

0-1

FT-FTA

0-0

0-0

0-0

0-0

Off-Def

0-0

0-1

0-0

0-0

Total

0

1

0

0

T0 Blk Stl

0 0 0 0

0 0

А

1 1

0 0 0 0 1 2 0

0

0 0 0 0 0 3 0

PF Min

1

4 0

2

Pts

0

GP-GS

1-0

DNP

DNP

DNP

DNP

2-0

DNP

3-0

DNP DNP

DNP

4-0

DNP

DNP

DNP

Opponent

SC State

vs. TCU

Winthrop

vs. Drexel

vs. Drake

Green Bay

Michigan

Longwood

at Oregon

at Seattle

UMES

Towson

at LSU

Miami

George Mason

- Had his first career assist vs. South Carolina State
- In his second season as a walk-on member of the team



SINGLE GAME BESTS

POINTS
Season:

Career: ---ACC: ---

 REBOUNDS

 Season:
 1 vs. Green Bay (11/25/11)

 Career:
 1 vs. Green Bay (11/25/11)
 ACC:

FG MADE

Season:	
Career:	
ACC:	

FG ATTEMPTS

Season: 2 vs. Green Bay (11/25/11) Career: 2 vs. Howard (1/4/11), Green Bay (11/25/11) ACC:

3 PT FG MADE Season: --

--Career:

ACC: ---

 B PT FG ATTEMPTS

 Season:
 2 vs. Green Bay (11/25/11)

 Career:
 2 vs. Howard (1/4/11), Green Bay (11/25/11)
 ACC:

FT MADE

Season: --Career: ---

ACC:

FT ATTEMPTS

Season: Career:

---ACC:

 ASSISTS

 Season:
 1 vs. SC State (11/13/11)

 Career:
 1 vs. SC State (11/13/11)
 ACC: ---

TURNOVERS

Season: 1 vs. SC State (11/13/11) Career: 1 vs. SC State (11/13/11) Career: ACC:

BLOCKS

Season: ---Career: ---ACC: ---

STEALS ---

Career: ---

ACC: ---

MINUTES

Season: Career: 4 vs. SC State (11/13/11) 4 vs. Howard (1/4/11), SC State (11/13/11) 1 at Duke (1/15/11), vs. Md. (1/27/11) ACC:

CAREE	CAREER STATISTICS															
Year	G-GS	Min-Avg.	FG-FGA	Pct.	3FG-3FGA	Pct.	FT-FTA	Pct.	Off-Def.	Reb-Avg.	PF-DQ	Ast	то	Blk	Stl	Pts-Avg
2010-11	6-0	8-1.3	0-2	.000	0-2	.000	0-0	.000	0-0	0-0.0	0-0	0	0	0	0	0-0.0
ACC	2-0	2-1.0	0-0	.000	0-0	.000	0-0	.000	0-0	0-0.0	0-0	0	0	0	0	0-0.0
2011-12	4-0	11-2.8	0-4	.000	0-4	.000	0-0	.000	0-1	1-0.3	2-0	1	1	0	0	0-0.0
ACC												-	-	-	-	
CAREER	10-0	19-1.9	0-6	.000	0-6	.000	0-0	.000	0-1	1-0.1	2-0	1	1	0	0	0-0.0
ACC	2-0	2-1.0	0-0	.000	0-0	.000	0-0	.000	0-0	0-0.0	0-0	0	0	0	0	0-0.0

Freshman • Forward • 6-8 • 222 • Clinton, Md. • Landon School

2011-12 SEASON:

- Had four points and three rebounds vs. Miami in his ACC debut
- Had 13 points, seven rebounds and two blocks vs. Maryland-Eastern Shore
- Had three points and three rebounds at Seattle
- Had eight points, five rebounds, three blocks and two steals vs. Longwood
- Made collegiate debut vs. Green Bay and had two points and three rebounds

• Was suspended for the first three games of the season (SC State, Winthrop, TCU) for a violation of team rules

	GP-GS	E-BY-G/ FG-FGA	3FG-3FGA	FT-FTA	Off-Def	Total	٨	TO	Blk	Stl	PF	Min	Dte
<u>Dpponent</u>		ru-rua	SEG-SEGA	FI-FIA	UII-Dei	Total	A	10	DIK	30	۲r	IVIIII	Pts
SC State	DNP												
Winthrop	DNP												
/s. TCU	DNP												
/s. Drexel	DNP												
/s. Drake	DNP												
Green Bay	1-0	1-1	0-0	0-0	2-1	3	0	1	0	1	4	13	2
Michigan	2-0	0-0	0-0	0-0	0-1	1	0	0	0	0	0	3	0
Longwood	3-0	2-3	0-0	4-6	1-4	5	0	0	3	2	1	13	8
George Mason	4-0	0-0	0-0	0-0	0-0	0	0	0	0	0	0	1	0
at Oregon	5-0	0-0	0-0	0-0	0-1	1	0	0	0	0	1	7	0
at Seattle	6-0	1-3	0-0	1-2	2-1	3	0	0	0	0	0	8	3
JMES	7-0	6-7	0-0	1-3	3-4	7	1	0	2	0	2	20	13
Towson	8-0	0-1	0-0	0-0	1-1	2	0	Ō	0	1	0	6	0
it LSU	9-0	0-0	0-0	0-0	0-1	1	Ő	ŏ	Ő	Ó	1	7	ŏ
Miami	10-0	2-2	0-0	0-0	1-2	3	Ő	ŏ	1	Ő	1	9	4

SINGLE GAME BESTS

POINTS

Season: 13 vs. Md-Eastern Shore (12/27/11) Career: 13 vs. Md-Eastern Shore (12/27/11) ACC: 4 vs. Miami (1/7/12)

REBOUNDS Season: 7 vs. Md-Eastern Shore (12/27/11) Career: 7 vs. Md-Eastern Shore (12/27/11) ACC: 3 vs. Miami (1/7/12)

FG MADE

(1

Season:	6 vs. Md-Eastern Shore (12/27/11)
Career:	6 vs. Md-Eastern Shore (12/27/11)
ACC:	2 vs. Miami (1/7/12)

FG ATTEMPTS

7 vs. Md-Eastern Shore (12/27/11) 7 vs. Md-Eastern Shore (12/27/11) 2 vs. Miami (1/7/12) Season: Career: ACC:

3 PT FG MADE Season: --

Career: ---ACC:

3 PT FG ATTEMPTS Season: --

Career: ___ ACC:

FT MADE

Season: 4 vs. Longwood (12/3/11) Career: 4 vs. Longwood (12/3/11) ACC:

FT ATTEMPTS

6 vs. Longwood (12/3/11) 6 vs. Longwood (12/3/11) Season: Career: ACC:

ASSISTS Season: Career: 1 vs. Md-Eastern Shore (12/27/11) 1 vs. Md-Eastern Shore (12/27/11) ACC:

TURNOVERS

Season: 1 vs. Green Bay (11/25/11) Career: 1 vs. Green Bay (11/25/11) ACC:

BLOCKS

Season: 3 vs. Longwood (12/3/11) Career: 3 vs. Longwood (12/3/11) ACC: 1 vs. Miami (1/7/12)

STEALS

2 vs. Longwood (12/3/11) Career: 2 vs. Longwood (12/3/11) ACC:

MINUTES

Season: Career: 20 vs. Md-Eastern Shore (12/27/11) 20 vs. Md-Eastern Shore (12/27/11) 9 vs. Miami (1/7/12) ACC:

CAREE	CAREER STATISTICS															
Year	G-GS	Min-Avg.	FG-FGA	Pct.	3FG-3FGA	Pct.	FT-FTA	Pct.	Off-Def.	Reb-Avg.	PF-DQ	Ast	то	Blk	Stl	Pts-Avg
2011-12	10-0	87-8.7	12-17	.706	0-0	.000	6-11	.545	10-16	26-2.6	10-0	1	1	6	4	30-3.0
ACC	1-0	9-9.0	2-2	1.000	0-0	.000	0-0	.000	1-2	3-3.0	1-0	0	0	1	0	4-4.0
CAREER	10-0	87-8.7	12-17	.706	0-0	.000	6-11	.545	10-16	26-2.6	10-0	1	1	6	4	30-3.0
ACC	1-0	9-9.0	2-2	1.000	0-0	.000	0-0	.000	1-2	3-3.0	1-0	0	0	1	0	4-4.0

VIRGINIA 2011-12 MEN'S BASKETBALL GAME NOTES

VIRGINIA S.C. STATE		75 38		lovember ohn Paul J			Charlotte	esville, Va.	VIRGINIA WINTHROP		69 48		November Iohn Paul .	-		۰Cł	narlotte	esville,
SOUTH CARC Player Sanders (F) Joint (F) Martin (F) Bell (C) Toombs (G) Opon Barber Wooten Radovic TOTALS	FG 5-10 0-4 0-10 4-8 3-8 0-0 1-7 0-3 0-1 13-51	3FG 2-4 0-3 0-5 0-1 0-1 0-0 1-2 0-0 0-0 3-16	FT 1-4 0-0 2-4 2-5 4-7 0-0 0-0 0-0 0-0 0-0 9-20	O-D Reb 1-2 3 2-2 4 1-5 6 2-0 2 2-1 3 0-0 0 0-2 2 0-1 1 0-3 3 1-4 5 9-20 29	PF Pts 3 13 5 0 3 2 3 10 1 10 1 3 2 0 2 0 2 0 2 0 2 0	0 4 2 1 0 0 2 3 3 0 0 1 1 1 0 3 0 1	Bik Sti 1 1 0 1 0 1 0 0 1 1 0 0 1 1 0 0 1 0 2 1 0 0 2 1 0 0 5 3	Min 33 18 34 18 39 4 23 12 19 200	WINTHROP (O Player Morgan (F) Jerome (F) Valentine (C) Middleton (G) Jones (G) Henry Gamble Smith King Bourne Diop Prove	P-2) FG 0-2 2-4 2-5 5-10 4-8 0-0 0-1 3-6 0-0 1-4 0-0 0-2	3FG 0-0 0-0 1-3 2-3 0-0 0-1 2-5 0-0 0-0 0-0 0-0 0-1	FT 1-2 0-3 0-0 5-8 2-2 0-2 0-0 0-0 0-0 0-0 0-0 1-2 0-0	O-D Reb 0-1 1 1-5 6 0-4 4 0-2 2 0-3 3 0-0 0 0-1 1 0-0 0 0-1 1 0-0 0 0-1 1 0-0 0 1-0 0 1-0 0 0-0 0	PF Pts 5 1 2 4 4 4 1 16 0 12 0 0 2 8 0 0 1 2 1 1 1 1	0 4 0 1 0 0 0 0 0 0 0 0	TO 1 2 1 2 0 0 0 0 0 0 0 0 0 0 0 0 0	Blk Still 1 0 0 1 1 1 0 0 0 1 0 0 0 0 0 0 0 0 0 0 0 0 0 0 0 0 0 0 0 0 0 0	Min 15 31 27 31 35 1 35 1 3 5 2 25 10 5
	.255	.188	.450						Brown	17-42	-	9-19	0-0 0 0-2 2 2-18 20	18 48			2 3	200
VIRGINIA (1- Player	FG	3FG	FT	O-D Reb	PF Pts	A TO) Blk Stl	Min	IUIALS	.405	.385	.474	2-18 20	18 48	2	10	2 3	200
Scott (F) Sene (C) Evans (G) Harris (G) Harrell (G) Browman Vozenilek An. Mitchell Brogdon Ak. Mitchell Rogers Johnson	3-9 3-6 4-5 4-10 5-11 1-2 0-0 0-0 2-3 3-4 0-1 0-0	0-0 0-0 3-8 3-6 1-2 0-0 0-0 1-2 0-0 0-1 0-1 0-0	2-4 1-1 0-0 2-2 0-0 0-0 0-0 0-0 4-4 2-4 0-0 6-8	$\begin{array}{ccccccc} 7-8 & 15 \\ 1-4 & 5 \\ 0-3 & 3 \\ 1-5 & 6 \\ 0-4 & 4 \\ 0-1 & 1 \\ 0-0 & 0 \\ 0-0 & 0 \\ 0-2 & 2 \\ 1-1 & 2 \\ 0-0 & 0 \\ 0-3 & 3 \\ 0-$	$\begin{array}{cccccccccccccccccccccccccccccccccccc$	$\begin{array}{cccccccccccccccccccccccccccccccccccc$	$\begin{array}{cccc} 0 & 1 \\ 0 & 1 \\ 1 & 0 \\ 0 & 1 \\ 0 & 2 \\ 0 & 2 \\ 0 & 0 \\ 1 & 0 \\ 0 & 1 \\ 0 & 1 \\ 0 & 1 \\ 0 & 0 \\ 0 & 0 \end{array}$	24 19 29 26 31 6 3 1 22 22 22 4 13	VIRGINIA (2-0 Player Scott (F) Sene (C) Evans (G) Harris (G) Harrell (G) Browman Brogdon Ak. Mitchell Johnson	FG 6-9 3-4 5-6 2-10 3-9 0-0 2-6 1-1 0-1	3FG 0-0 2-2 2-8 0-3 0-0 2-5 0-0 0-0	FT 6-6 4-4 5-5 0-0 2-2 0-0 2-2 0-0 0-0 0-0	O-D Reb 1-7 8 0-3 3 1-1 2 0-2 2 0-2 2 0-0 0 2-1 3 2-5 7 0-1 1	PF Pts 1 18 2 10 4 17 2 6 1 8 0 0 3 8 2 2 1 0	0 0 1 2 4 0 3 3	T0 2 1 2 1 0 0 2 1 0 0 0 0 0 0 0 0 0 0 0 0	Bik Sti 1 0 0 1 0 0 0 0 0 0 0 0 0 1 1 0 0 0 0 0 0 0 0 0 0 0 0 0	Min 30 26 23 35 30 1 30 20 5
TOTALS	25-51 .490	8-19 .421	17-23 .739	0-3 3 10-34 44	17 75	18 14	129	200	TOTALS	22-46 .478	6-18 .333	19-19 1.000		16 69	13	9	32	200
TCU VIRGINIA		57 55		Attendance: Jovember ports & Fit	18, 201		St. Thom	nas, USVI	VIRGINIA DREXEL		49 35		Attendance November Sports & Fi	19, 201		r•St	t. Thon	nas, US
TCU (3-0) Player McKinney (F) Green (F) Thorns (G) Butler (G) Cadot (G) Ray Crossland Fields	FG 1-3 3-8 6-10 0-2 4-4 0-0 1-1 1-5	3FG 0-0 2-4 2-5 0-0 0-0 0-0 1-1 0-1	FT 0-0 2-2 2-4 0-0 4-4 0-0 0-0 2-2	O-D Reb 1-2 3 0-0 0 0-1 1 1-7 8 2-3 5 0-0 0 0-0 0 0-1 1 1-7 8 2-3 5 0-0 0 0-2 2 1-3 4	PF Pts 4 2 4 10 2 16 3 0 3 12 0 0 1 3 1 4	A TC 0 5 0 1 4 4 1 1 0 1 0 0 0 2 1 2		Min 24 20 30 30 29 1 12 19	DREXEL (1-2) Player McCoy (F) Givens (F) Massenat (G) Lee (G) Thomas (G) Younger Ruffin	FG 1-5 5-10 4-12 2-11 1-9 0-3 1-4	3FG 0-0 2-6 1-9 0-5 0-1 0-0	FT 2-2 0-1 2-2 0-1 0-0 0-0 0-0 0-0	O-D Reb 1-5 6 4-6 10 2-2 4 2-3 5 1-3 4 0-0 0 2-3 5 3-0 3	PF Pts 1 4 3 10 3 12 4 5 4 2 1 0 4 2	A 0 1 2 2 0 1 0	TO 1 0 4 3 2 0 1	Bik Sti 0 0 1 0 0 0 0 0 0 1 0 3 1 0	Min 27 36 36 35 27 21 18
Anderson Williams	2-5 1-5	0-1 0-1	2-3 2-2	0-3 3	1 6 4 4	1 2	0 1 0 0	19 16	TOTALS	14-54 .259	3-21 . <i>143</i>	4-6 .667	15-22 37	20 35	6	14	24	200
TOTALS	19-43 .442	5-13 . <i>385</i>	14-17 .824	1-2 3 6-24 30	23 57	2 8 21	103	200	VIRGINIA (3-1 Player	FG	3FG	FT	0-D Reb	PF Pts			Bik Sti	
VIRGINIA (2- Player Scott (F) Sene (C) Evans (G) Harris (G) Harrell (G) Zeglinski Brogdon	1) FG 5-10 1-2 1-4 3-9 2-8 2-2 1-4 0-1	3FG 0-0 1-2 2-6 0-2 2-2 1-3 0-0	FT 3-6 3-4 0-1 5-6 5-6 0-1 3-4 0-1	O-D Reb 3-5 8 2-2 4 1-1 2 0-6 6 0-2 2 0-0 0 0-1 1 0-2 2	PF Pts 2 13 4 5 2 3 2 13 2 9 0 6 2 6 4 0	A TC 2 3 0 2 3 5 3 0 1 3 1 1 0 4 1 1	Bik Sti 0 3 0 0 0 2 0 0 1 0 0 0 0 0 0 0 0 0 0 0 0 0 0 0 0 2	Min 35 19 25 26 32 21 16 26	Scott (F) Sene (C) Evans (G) Harris (G) Harrell (G) Zeglinski Brogdon Ak. Mitchell Johnson TOTALS	6-14 2-5 0-0 3-6 0-4 2-7 1-3 0-0 0-0 14-39		8-10 0-0 5-5 2-2 3-4 0-0 0-0 0-0 18-21	1-9 10 2-3 5 0-2 2 0-1 1 0-0 0 0-5 5 1-2 3 0-0 0 0-0 0 1-2 3 0-0 0 1-4 5 5-26 31	1 21 4 4 4 0 2 12 3 2 0 8 0 2 1 0 1 0 1 0 16 49	2 1 2 1 1 0 0 2 0 9	0 1 2 1 0 2 1 1 0 8	0 0 4 0 0 1 0 1 0 0 0 2 0 1 0 0 0 0 0 0 4 5	34 33 18 30 33 22 18 10 2 200
Ak. Mitchell						1		1	1	.359	.250	.857	1	1	1			1
Ak. Mitchell TOTALS		6-15 .400	19-29 .655	3-0 3 9-19 28	18 55	11 19	917	200						1	I			I

VIRGINIA 2011-12 MEN'S BASKETBALL GAME NOTES

Virginia Drake		60 52		lover					r•St	t. Th	om	as, USVI	VIRGINIA GREEN BAY		68 42		loven ohn P					• Ch	arlot	tesville
/IRGINIA (4-1	1)												GREEN BAY (2											
cott (F)	FG 4-6	3FG 0-1	FT 6-6	0-D 2-7	Reb 9	PF	Pts 14	A 2	TO 4	Blk 0	Stl 0	Min 35	Player Turner (F)	FG 0-2	3FG 0-0	FT 2-2	0-D 1-1	2	PF 4	2	A		<u>Bik St</u> 0 1	11
ene (C)	3-5	0-0	1-2	1-0	1	3	7	0	1		3	18	Brown (C) Armstead (G)	3-10 0-3	0-1 0-1	3-3 0-1	1-2 0-1	3	4 2	9 0	0	2 2	1 3 0 0	25
vans (G) arris (G)	0-2 6-11	0-1 0-2	1-2 6-6	0-0	0 1	3	1 18	1	3	0 0	1 1	33 35	Baker (G)	3-8	1-1	0-0	2-1	3	0	7	0		0 0	27
arrell (G)	0-0	0-0	0-0	0-0	0	0	0	0	3	1	1	13	Sykes (G)	3-6	0-1	5-6	1-1	2	2 2	11	0		0 0	26
eglinski	1-3	0-1	2-3	0-3	3	4	4	1	1		3	19	Johnson Humphrey	4-6 0-0	1-2 0-0	0-0 0-0	0-1 0-1	1	0	9	0 0		0 1 0	19
Brogdon Ik. Mitchell	3-7 3-4	0-0 0-0	2-2 0-0	0-5	5 3	2	8 6	2	0	-	1 0	29 14	Williams	2-6	0-1	0-0	1-3	4	1	4	0		0 2	22
ohnson	0-0	0-0	2-2	0-0	0	0	2	0	0		0	4	Cerroni Mays	0-2 0-2	0-1 0-0	0-0 0-0	0-0 1-1	02	2 2	0	0 0		0 1 0	10
TOTALS	20-38	0-5	20-23	1-0 5-18	1 23	21	60	8	16	1	10	200	Cougill Heuer	0-3 0-2	0-1 0-2	0-0 0-0	0-3 0-0	3	2	0	2 0	1	0 0 0 1	26
	.526	.000	.870										TOTALS	15-50	2-11	10-12	<u>2-2</u> 9-17	4 26	22	42	3	15	19	200
DRAKE (3-2) Player	FG	3FG	FT	0-D	Reb	PF	Pts	A	T0	Blk	Stl	Min		.300	.182	.833								
larke (F)	0-2	0-0	0-0	2-1	3	3	0	1	3	0	3	26	VIRGINIA (5-1) Player) FG	3FG	FT	0-D	Poh	PF I	Dtc	Α	TO	Blk St	tl Min
Noods (F) Simons (F)	0-3 4-12	0-0 0-4	2-2 6-6	1-2 0-3	3 3	4	2 14	0	2 0		0 0	20 38	Scott (F)	6-9	0-0	3-5	3-7	10	0	15	0	2	1 1	27
Madison (G)	2-5	0-0	5-6	2-3	5	2	9	1	1	0	1	26	Sene (C)	3-4	0-0	2-2	0-4	4	4	8		0	1 0	14
Rice (G)	4-8	1-4	3-4	0-2	2	5	12	0	3		3	23	Evans (G) Harris (G)	2-4 2-3	0-0 1-1	3-3 3-4	0-0 2-4	0	0 1	7 8	5 1	3 0	0 1	26
Hawley Alexander	2-3	1-2 0-0	0-0 0-0	0-2	2 1	02	5 2	0	2		0 1	17 21	Zeglinski (G)	1-4	0-2	0-0	0-1	1	2	2	1	1	0 2	21
leffers	2-2	0-0	2-4	0-0	0	1	6	1	1		0	14	Browman Vozenilek	0-0 0-1	0-0 0-0	0-0 1-2	0-0 0-0	0	2 0	0	0 0		0 0 0	2
Smith	1-3	0-0	0-1	0-1	1	2	2	0	2	0	1	15	Brogdon	0-3	0-1	2-2	0-4	4	1	2	3		2 0	19
TOTALS	16-41	2-10	18-23	4-0 9-15	4 24	20	52	6	16	1	9	200	Harrell Ak. Mitchell	5-8 3-5	1-2 0-0	3-4 2-3	0-0 0-5	0 5	1 1	14 8	1 0	1 2	1 1 1 0	19
	.390	.200	.783							•			Rogers	0-2	0-2	0-0	0-1	1	1	0	0	-	0 0	2
													Atkins Johnson	1-1 0-1	0-0 0-0	0-0 1-4	2-1 2-1	3	4 1	2	0 0		0 1 0	13
/IRGINIA	26	34	60	0ffici				l, Lou	ie And	draka	kos, D	onnie Eppley	TOTALS	23-45	2-8	20-29	0-0 9-28	0		68			77	200
DRAKE	15	37	52		nicals: ndance:	noi : 2,3							IUIALS	.511	.250	.690	720	57	10	00		15	, ,	200
													GREEN BAY VIRGINIA	23 33	19 35	42 68	Officia Techni		Tim non		ır, Ber	mard (Clinton	, Sean Hı
																	Attend	dance:	9,11	3				
	iAN	70 58		lover ohn f					۰Cł	narlo	otte	sville, Va.	VIRGINIA LONGWOOD		86 53		Decem	nber	3, 20	011	ena	• Ch	arlot	tesvill
#14 MICHIG	5-2)	58	J	ohn f	Paul	Jone	es Ar	ena					LONGWOOD		53	J	Decem ohn P	nber 'aul J	3, 20 one:	011 s Are				
VIRGINIA #14 MICHIG MICHIGAN (5 Player Smotrycz (F)	5- 2) FG	58 3FG	J FT	ohn f	Paul . Reb	Jone PF	es Ar Pts	ena A		narlo <u>Blk</u>		Min	LONGWOOD	3-6) FG 3-8			Decem	nber 'aul J	3, 20 one:	011	ena A	TO	arlot Bik Si	
#14 MICHIG MICHIGAN (5 Player Smotrycz (F) Morgan (F)	FG 4-4 2-3	58 3FG 2-2 0-0	FT 0-0 1-2	ohn F 0-D 0-5 1-4	Paul . <u>Reb</u> 5 5	PF 5 2	Pts 10 5	ena A 0 0		Blk		Min 22 21	LONGWOOD (LONGWOOD (Player van der Kooij (F) Carter (C)	FG 3-8 7-14	53 3FG 1-4 1-3	J FT 0-0 2-3	Decem ohn P 0-D 1-0 0-5	hber aul J <u>Reb</u>	3, 20 one: PF 2 4)11 s Are <u>Pts</u> 7 17	A 0 1	TO 0 3	Bik S	tl Min 21 34
#14 MICHIG MICHIGAN (5 Player Smotrycz (F) Morgan (F) Novak (G)	5-2) FG 4-4 2-3 5-8	58 3FG 2-2 0-0 2-3	FT 0-0 1-2 0-0	ohn F 0-5 1-4 0-3	Reb	PF 5 2 3	Pts 10 5 12	A	TO 1 3 0	Bik 0 2 0		Min 22 21 36	LONGWOOD LONGWOOD (Player van der Kooij (F) Carter (C) Bowman (G)	FG 3-8 7-14 2-4	3FG 1-4 1-3 0-1	J FT 0-0 2-3 2-3	Decem ohn P 0-D 1-0 0-5 0-2	hber Paul J Paul J Paul J	3, 20 one: PF 2 4 3	Pts 7 17 6	A 0 1 3	TO 0 3 4	Bik S 0 0 0 1 0 2	tl Min 21 34 32
#14 MICHIG MICHIGAN (5 Player Smotrycz (F) Morgan (F) Novak (G) Burke (G)	FG FG 4-4 2-3 5-8 4-10	58 3FG 2-2 0-0 2-3 1-4	FT 0-0 1-2 0-0 2-2	Ohn F 0-5 1-4 0-3 0-4	Reb 5 5 3 4	PF 5 2 3 1	Pts 10 5 12 11	A	TO 1 3 0 3	Bik 0 2 0 0	Stl 1 1 2 1	Min 22 21 36 33	LONGWOOD LONGWOOD (A Player van der Kooij (F) Carter (C) Bowman (G) Washington (G) Carey (G)	FG 3-8 7-14 2-4 2-7 2-7	3FG 1-4 1-3 0-1 1-5 0-2	FT 0-0 2-3 2-3 0-0 2-2	0-D 0-D 1-0 0-5 0-2 1-4 0-1	Reb 1 5 2 1	3, 20 one: PF 2 4	Pts 7 17 6 5 6	A 0 1 3 1 1	TO 0 3 4 3 1	Bik State 0 0 0 1 0 2 0 1 0 1	tl Min 21 34
#14 MICHIG MICHIGAN (5 Player Smotrycz (F) Morgan (F) Vovak (G) Burke (G) Hardaway (G) Douglass	FG 4-4 2-3 5-8 4-10 2-9 3-9	3FG 2-2 0-0 2-3 1-4 1-3 2-6	FT 0-0 1-2 0-0 2-2 0-0 1-1	ohn f 0- D 0-5 1-4 0-3 0-4 0-0 1-4	Reb 5 5 3 4 0 5	PF 5 2 3 1 3 2	Pts 10 5 12 11 5 9	A	TO 1 3 0 3 2 0	Bik 0 2 0 0 0 0	Stl 1 1	Min 22 21 36	LONGWOOD (Player van der Kooij (F) Carter (C) Bowman (G) Washington (G) Carey (G) Taylor	FG 3-8 7-14 2-4 2-7 2-7 2-7 2-4	3FG 1-4 1-3 0-1 1-5 0-2 0-0	FT 0-0 2-3 2-3 0-0 2-2 1-1	0-D 1-0 0-5 0-2 1-4 0-1 0-0	hber Paul J Paul J Paul J	3, 20 one: 2 4 3 1 1 1	Pts 7 17 6 5 6 5	A 0 1 3 1 1 0	TO 0 3 4 3 1 2	Bik Si 0 0 0 1 0 2 0 1 0 1 0 1 0 1	tl Min 21 34 32 22 28 7
#14 MICHIG MICHIGAN (5 Player Smotrycz (F) Worgan (F) Novak (G) Burke (G) Hardaway (G) Douglass Brundidge	FG FG 4-4 2-3 5-8 4-10 2-9 3-9 0-0	3FG 2-2 0-0 2-3 1-4 1-3 2-6 0-0	FT 0-0 1-2 0-0 2-2 0-0 1-1 0-0	ohn f 0- D 0-5 1-4 0-3 0-4 0-0 1-4 0-0	Reb 5 5 3 4 0	PF 5 2 3 1 3 2 0	Pts 10 5 12 11 5 9 0	ena A 0 0 0 4 2 1 0	TO 1 3 0 3 2 0 0	Bik 0 2 0 0 0 0 0	Stl 1 2 1 0 0 0	Min 22 21 36 33 25 28 1	LONGWOOD LONGWOOD (A Player van der Kooij (F) Carter (C) Bowman (G) Washington (G) Carey (G)	FG 3-8 7-14 2-4 2-7 2-7	3FG 1-4 1-3 0-1 1-5 0-2	FT 0-0 2-3 2-3 0-0 2-2	0-D 0-D 1-0 0-5 0-2 1-4 0-1	Reb 1 5 1 0 1 3	3, 20 one: PF 2 4 3 1	Pts 7 17 6 5 6	A 0 1 3 1 1	TO 0 3 4 3 1 2 1	Bik State 0 0 0 1 0 2 0 1 0 1	tl Min 21 34 32 22
# 1 4 MICHIG MICHIGAN (5 Player Simotrycz (F) Morgan (F) Morgan (F) Movak (G) Burke (G) Hardaway (G) Douglass Sundidge Akunne	FG FG 4-4 2-3 5-8 4-10 2-9 3-9 0-0 1-1	3FG 2-2 0-0 2-3 1-4 1-3 2-6 0-0 1-1	FT 0-0 1-2 0-0 2-2 0-0 1-1 0-0 0-0	ohn F 0- D 0-5 1-4 0-3 0-4 0-0 1-4 0-0 0-1	Reb 5 5 3 4 0 5 0 1	PF 5 2 3 1 3 2 0 1	Pts 10 5 12 11 5 9 0 3	ena 0 0 4 2 1	TO 1 3 0 3 2 0 0 0 0	Bik 0 2 0 0 0 0 0 0 0	Stl 1 2 1 0 0 0 0	Min 22 21 36 33 25 28 1 3	LONGWOOD (Player van der Kooij (F) Carter (C) Bowman (G) Washington (G) Carey (G) Taylor Shockley Robinson Parker	FG 3-8 7-14 2-4 2-7 2-7 2-7 2-4 0-0 1-5 0-1	3FG 1-4 1-3 0-1 1-5 0-2 0-0 0-0 0-0 0-3 0-1	FT 0-0 2-3 2-3 0-0 2-2 1-1 0-0 2-2 0-0	0-D 0-D 1-0 0-5 0-2 1-4 0-1 0-0 0-1 0-3 0-0	Reb 1 5 2 5 1 0 1 3 0	3, 20 one: PF 2 4 3 1 1 1 0 5 0	Pts 7 17 6 5 6 5 0 4 0	A 0 1 3 1 1 0 0 1 0	TO 0 3 4 3 1 2 1 0 0	Blk Si 0 0 0 1 0 2 0 1 0 1 0 1 0 0 0 0 0 0 0 0 0 0	tl Min 21 34 32 22 28 7 2 28 7 2 14 15
#14 MICHIG MICHIGAN (5 Player motrycz (F) Morgan (F) Jovak (G) Surke (G) Hardaway (G) Jouglass Brundidge Akunne Jogrich Horford	FG FG 4-4 2-3 5-8 4-10 2-9 3-9 0-0 1-1 0-2 0-2	3FG 2-2 0-0 2-3 1-4 1-3 2-6 0-0 1-1 0-2 0-0	FT 0-0 1-2 0-0 2-2 0-0 1-1 0-0 0-0 0-0 0-0 0-0	ohn F 0- D 0-5 1-4 0-3 0-4 0-0 1-4 0-0 0-1 0-0 0-0 0-0	Reb 5 5 3 4 0 5 0 1 0 0	PF 5 2 3 1 3 2 0 1 1 1 0	Pts 10 5 12 11 5 9 0 3 0 0	A 0 0 0 4 2 1 0 0 0 1 0	TO 1 3 0 3 2 0 0 0 0 0 1	Bik 0 2 0 0 0 0 0 0 0 0 0 0	Stl 1 1 2 1 0 0 0 0 0 0 0 0 0 0 0	Min 22 21 36 33 25 28 1 3 14 6	LONGWOOD (Player van der Kooij (F) Carter (C) Bowman (G) Washington (G) Carey (G) Taylor Shockley Robinson	FG 3-8 7-14 2-4 2-7 2-7 2-7 2-4 0-0 1-5	3FG 1-4 1-3 0-1 1-5 0-2 0-0 0-0 0-0 0-0 0-3	FT 0-0 2-3 2-3 0-0 2-2 1-1 0-0 2-2	0-D 0-D 1-0 0-5 0-2 1-4 0-1 0-0 0-1 0-3	Reb 1 5 1 0 1 3	3, 20 one: 2 4 3 1 1 1 0 5	Pts 7 17 6 5 6 5 0 4	A 0 1 3 1 1 0 0 1	TO 0 3 4 3 1 2 1 0 0	Blk S 0 0 0 1 0 2 0 1 0 1 0 1 0 0 0 0 0 0	tl Min 21 34 32 22 28 7 2 28 7 2 14
#14 MICHIG MICHIGAN (5 Player motrycz (F) Aorgan (F) Iovak (G) Iovak (G) Iovak (G) Iouglass rrundidge Ikunne Yogrich Iorford AcLimans	FG FG 4-4 2-3 5-8 4-10 2-9 3-9 0-0 1-1 0-2 0-2 1-1	3FG 2-2 0-0 2-3 1-4 1-3 2-6 0-0 1-1 0-2 0-0 1-1	FT 0-0 1-2 0-0 2-2 0-0 1-1 0-0 0-0 0-0 0-0 0-0 0-0	Ohn F 0-5 1-4 0-3 0-4 0-0 1-4 0-0 1-4 0-0 0-1 0-0 0-0 0-1	Reb 5 5 3 4 0 5 0 1 0 0 1	Jone 5 2 3 1 3 2 0 1 1 0 1 1 0 0	Pts 10 5 12 11 5 9 0 3 0 0 3 0 0 3	ena A 0 0 0 4 2 1 0 0 1 0 0 1 0 0	TO 1 3 0 3 2 0 0 0 0	Bik 0 2 0 0 0 0 0 0 0 0 0 1	Stl 1 1 2 1 0 0 0 0 0 0 0 0 0 0 0 0 0	Min 22 21 36 33 25 28 1 3 14 6 6	LONGWOOD (Player van der Kooij (F) Carter (C) Bowman (G) Washington (G) Carey (G) Taylor Shockley Robinson Parker Dublin Havenstein	FG 3-8 7-14 2-7 2-7 2-4 0-0 1-5 0-1 0-1 1-2	3FG 1-4 1-3 0-1 1-5 0-2 0-0 0-0 0-0 0-3 0-1 0-0 0-0 0-0	FT 0-0 2-3 2-3 0-0 2-2 1-1 0-0 2-2 0-0 1-2 0-0 1-2 0-0	Decem ohn P 1-0 0-5 0-2 1-4 0-1 0-1 0-3 0-0 0-1 0-1 1-2	hber aul J 1 5 2 5 1 0 1 3 0 1 3 0 1 3 0 1 3 3	3, 20 one: 2 4 3 1 1 1 1 0 5 0 2 2	Pts 7 17 6 5 6 5 0 4 0 1 2	A 0 1 3 1 1 0 0 1 0 0 0	TO 0 3 4 3 1 2 1 0 0 0 0 0 1	Blk Si 0 0 1 0 2 1 0 1 1 0 1 0 0 0 0 0 0 0 0 0 0 0 0 0 0 0 0 0 0 0 0 1 1	tl Min 21 34 32 22 28 7 2 24 14 15 6 19
# 1 4 MICHIG MICHIGAN (5 Player Simotrycz (F) Morgan (F) Morgan (F) Movak (G) Burke (G) Hardaway (G) Douglass Brundidge Hardaway (G) Douglass Brundidge Hardaway (G) Douglass Brundidge Hardaway (G) Chiristian	F-2) FG 4-4 2-3 5-8 4-10 2-9 3-9 0-0 1-1 0-2 0-2 1-1 0-1	3FG 2-2 0-0 2-3 1-4 1-3 2-6 0-0 1-1 0-2 0-0 1-1 0-2 0-0 1-1 0-0	FT 0-0 1-2 0-0 2-2 0-0 1-1 0-0 0-0 0-0 0-0 0-0 0-0 0-2	ohn F 0-5 1-4 0-3 0-4 0-0 1-4 0-0 0-1 0-0 0-1 0-0 0-1 0-0 1-1	Reb 5 5 3 4 0 5 0 1 0 1 0 1 0 2	PF 5 2 3 1 3 2 0 1 1 0 0 1 1 0 0 2	Pts 10 5 12 11 5 9 0 3 0 0 3 0 0 3 0	ena 0 0 0 4 2 1 0 0 0 1 0 0 0 0 0 0 0 0 0 0 0 0 0	TO 1 3 0 0 0 0 0 1 0 1	Bik 0 2 0 0 0 0 0 0 0 0 0 0 1 0	Stl 1 1 2 1 0 0 0 0 0 0 0 0 0 0 0 0 0	Min 22 21 36 33 25 28 1 3 14 6 5	LONGWOOD (Player van der Kooij (F) Carter (C) Bowman (G) Washington (G) Carey (G) Taylor Shockley Robinson Parker Dublin	FG 3-8 7-14 2-4 2-7 2-7 2-4 0-0 1-5 0-1 0-1	3FG 1-4 1-3 0-1 1-5 0-2 0-0 0-0 0-0 0-3 0-1 0-0	FT 0-0 2-3 2-3 0-0 2-2 1-1 0-0 2-2 0-0 1-2	Decem ohn P 1-0 0-5 0-2 1-4 0-1 0-1 0-3 0-0 0-1 0-1 1-2	hber aul J 1 5 2 5 1 0 1 3 0 1 3 0 1 3 0 1 3 3	3, 20 one: 2 4 3 1 1 1 0 5 0 2	Pts 7 17 6 5 6 5 0 4 0 1 2	A 0 1 3 1 1 0 0 1 0 0	TO 0 3 4 3 1 2 1 0 0 0 0	Blk Si 0 0 1 0 2 1 0 1 1 0 1 0 0 0 0 0 0 0 0 0 0 0 0 0 0 0 0 0 0 0 0 1 1	tl Min 21 34 32 22 28 7 2 28 7 2 14 15 6
#14 MICHIG MICHIGAN (5 Player motrycz (F) Aorgan (F) lovak (G) turke (G) lardaway (G) brouglass trundidge kunne borford AcLimans hristian	FG FG 4-4 2-3 5-8 4-10 2-9 3-9 0-0 1-1 0-2 0-2 1-1	3FG 2-2 0-0 2-3 1-4 1-3 2-6 0-0 1-1 0-2 0-0 1-1 0-2 0-0 1-1 0-0	FT 0-0 1-2 0-0 2-2 0-0 1-1 0-0 0-0 0-0 0-0 0-0 0-2 2 4-7	ohn F 0-5 1-4 0-3 0-4 0-0 1-4 0-0 1-4 0-0 0-1 0-0 0-1 0-0 0-1 0-0	Reb 5 5 3 4 0 5 0 1 0 1 0 1 0 2	PF 5 2 3 1 3 2 0 1 1 0 0 1 1 0 0 2	Pts 10 5 12 11 5 9 0 3 0 0 3 0 0 3	ena A 0 0 0 4 2 1 0 0 1 0 0 1 0 0	TO 1 3 0 3 2 0 0 0 0 0 1 0	Bik 0 2 0 0 0 0 0 0 0 0 0 0 1 0	Stl 1 1 2 1 0 0 0 0 0 0 0 0 0 0 0 0 0	Min 22 21 36 33 25 28 1 3 14 6 6	LONGWOOD (Player van der Kooij (F) Carter (C) Bowman (G) Washington (G) Carey (G) Taylor Shockley Robinson Parker Dublin Havenstein TOTALS VIRGINIA (7-1)	FG 3-8 7-14 2-4 2-7 2-7 2-4 0-0 1-5 0-1 0-1 1-2 20-53 .377)	3FG 1-4 1-3 0-1 1-5 0-2 0-0 0-0 0-0 0-0 0-1 0-0 0-0 3-19 .158	FT 0-0 2-3 2-3 0-0 2-2 1-1 0-0 2-2 0-0 1-2 0-0 1-2 0-0 10-13 .769	Oecent 0-D 1-0 0-5 0-2 1-4 0-1 0-3 0-1 0-1 0-1 1-2 3-20	nber aul J aul J 1 5 2 5 1 0 1 3 0 1 3 23	3, 20 one: 2 4 3 1 1 0 5 0 2 2 2 21	Pts 7 17 6 5 6 5 0 4 0 1 2 53	A 0 1 3 1 1 0 0 0 0 0 7	T0 0 3 4 3 1 2 1 0 0 0 0 1 15	Bik Si 0 0 0 1 0 1 0 1 0 0 0 0 0 0 0 0 0 0 0 0 1 1	tl Min 21 34 32 22 28 7 2 28 7 2 28 7 2 28 7 2 28 7 2 28 7 2 28 7 2 28 7 2 28 7 2 28 7 2 28 7 2 28 7 2 28 7 29 20 20 20 20 20 20 20 20 20 20 20 20 20
#14 MICHIG MICHIGAN (5 Player motrycz (F) Aorgan (F) lovak (G) turke (G) lardaway (G) bouglass rundidge kunne torgrich lorford AcLimans hristian TOTALS //RGINIA (6-1)	5-2) FG 4-4 2-3 5-8 4-10 2-9 3-9 0-0 1-1 0-2 0-2 1-1 0-1 22-50 .440 1)	3FG 2-2 0-0 2-3 1-4 1-3 2-6 0-0 1-1 0-2 0-0 1-1 0-0 10-22 .455	J FT 0-0 2-2 0-0 2-2 0-0 1-1 0-0 0-0 0-0 0-0 0-0 0-2 2 4-7 .571	ohn F 0-5 1-4 0-3 0-4 0-0 1-4 0-0 0-1 0-0 0-1 0-0 0-1 0-1 0-1 0-1 0-1 0-1 0-1 0-1 0-1 0-1	Reb 5 5 3 4 0 5 0 1 0 1 0 2 26	PF 5 2 3 1 3 2 0 1 1 0 0 2 20 20	Pts Pts 10 5 12 11 5 9 0 3 0 0 3 0 5 5 8	ena A 0 0 0 4 2 1 0 0 1 0 0 0 1 0 0 0 8	T0 1 3 0 3 2 0 0 0 0 1 0 1 1 11	Bik 0 2 0 0 0 0 0 0 0 0 0 1 0 3	Sti 1 1 2 1 0 0 0 0 0 0 0 0 0 0 5	Min 22 21 36 33 25 28 1 3 14 6 5 200	LONGWOOD (Player van der Kooij (F) Carter (C) Bowman (G) Washington (G) Carey (G) Taylor Shockley Robinson Parker Dublin Havenstein TOTALS VIRGINIA (7-1) Player Scott (F)	FG 3-8 7-14 2-7 2-7 2-7 2-7 2-7 0-0 1-5 0-1 1-2 20-53 .377 FG 6-6	3FG 1-4 1-5 0-2 0-0 0-3 0-1 0-0 0-3 0-1 0-0 0-0 3-19 .158 3FG 1-1	J FT 0-0 2-3 2-3 0-0 2-2 1-1 0-0 2-2 0-0 1-2 0-0 1-2 0-0 1-2 0-0 FT 7-8	Decem ohn P 1-0 0-5 0-2 1-4 0-1 0-3 0-0 0-1 0-1 1-2 3-20 0-D 5-4	Reb 1 5 2 5 1 0 1 3 0 1 1 3 2 3 23 Reb 9	3, 20 ones 2 4 3 1 1 1 0 5 0 2 2 2 21 PF	Pts 17 6 5 6 5 0 4 0 1 2 53	A 0 1 3 1 1 0 0 0 1 0 0 0 7 7	TO 0 3 4 3 1 2 1 0 0 0 0 0 1 15 TO 2	Bik Si 0 0 1 0 1 2 0 1 0 0 1 0 0 0 0 0 0 0 0 0 0 0 0 0 0 0 0 0 0 0 0 0 0 0 0 0 0 0 0 0 0 0 0 0 0	tl Min 21 34 32 22 28 7 2 24 14 15 6 19 200 tl Min 24
#14 MICHIG MICHIGAN (5 Player motrycz (F) Aorgan (F) lovak (G) tardaway (G) bouglass trundidge kunne togrich lorford AcLimans hristian TOTALS Player (F) Marchigania (6-7) Player	5-2) FG 4-4 2-3 5-8 4-10 2-9 3-9 0-0 1-1 0-2 0-2 1-1 0-1 22-50 .440 1) FG	3FG 2-2 0-0 2-3 1-4 1-3 2-6 0-0 1-1 1-2 0-0 1-1 0-2 .455 3FG	J FT 0-0 1-2 0-0 2-2 0-0 1-1 0-0 0-0 0-0 0-0 0-0 0-2 2 4-7 .571 FT	ohn F 0-5 1-4 0-3 0-4 0-0 0-1 0-0 0-1 0-0 0-1 0-0 1-1 3-23 0-4 0-5 1-4 0-5 1-4 0-5 1-4 0-5 1-4 0-5 1-4 0-5 1-4 0-5 1-4 0-5 1-4 0-5 1-4 0-5 1-4 0-5 1-4 0-6 1-4 0-6 1-4 0-6 1-4 0-6 1-4 0-6 1-4 0-6 1-4 0-6 1-4 0-6 1-4 0-6 1-4 0-6 1-4 0-6 1-4 0-6 1-4 0-6 1-4 0-6 0-6 1-4 0-6 1-4 0-6 0-7 1-4 0-6 0-7 1-4 0-6 0-7 1-4 0-6 0-1 0-7 1-1 0-0 0-1 0-7 1-1 0-0 0-1 0-1 0-0 0-1 0-1 0-0 0-1 0-2 0-1 0-0 0-0	Reb 5 5 3 4 0 5 0 1 0 1 0 2 26	PF 5 2 3 2 0 1 0 2 20	Pts Pts 10 5 12 11 5 9 0 3 0 0 3 0 0 58 Pts	ena A 0 0 0 4 2 1 0 0 1 0 0 0 1 0 0 0 8 A	T0 1 3 0 3 2 0 0 0 0 1 0 1 1 11	Bik 0 2 0 0 0 0 0 0 0 0 0 1 0 3	Stl 1 1 2 1 0 0 0 0 0 0 0 0 0 0 0 0 0	Min 22 21 36 33 25 28 1 3 14 6 5 200	LONGWOOD (Player van der Kooij (F) Carter (C) Bowman (G) Washington (G) Carey (G) Taylor Shockley Robinson Parker Dublin Havenstein TOTALS VIRGINIA (7-1) Player Scott (F) Sene (C) Evans (G)	FG 3-8 7-14 2-7 2-7 2-7 2-7 2-7 0-0 1-5 0-1 0-1 1-2 20-53 .377 FG 6-6 2-3 2-5	3 <i>FG</i> 1-4 1-3 0-1 1-5 0-2 0-0 0-0 0-0 0-0 0-0 3 <i>-</i> 19 <i>.</i> 158 3 <i>FG</i> 1-1 0-0 0-0 0-0	J FT 0-0 2-3 2-3 0-0 2-2 0-0 0-0 2-2 0-0 10-13 .769 FT 7-8 5-6 0-0	Decem ohn P 1-0 0-5 0-2 1-4 0-1 0-1 0-1 0-1 0-1 0-1 0-1 1-2 3-20 0-D 5-4 1-4 1-4 0-1	nber Paul J Reb 1 5 1 0 1 3 0 1 3 0 1 3 2 2 5 1 3 2 2 3 2 2 3 2 3 2 3 2 3 3 2 3 2 3 3 3 3 3 3 3 3 3 3 3 3 3 3 3 3 3 <td< td=""><td>3, 20 one: 2 4 3 1 1 1 1 0 5 0 2 2 2 21 PF 0 2 1</td><td>D11 s Are Pts 7 17 6 5 0 1 2 53 9 4</td><td>A 0 1 3 1 1 0 0 0 0 0 7 7</td><td>TO 0 3 4 3 1 2 1 0 0 0 0 1 15 TO 2 1 1</td><td>Bik Si 0 0 1 0 1 2 0 1 1 0 1 0 0 0 0 0 0 0 0 0 0 0 0 0 1 1 1 Bik Si 0 0 1 1</td><td>tl Min 34 32 22 28 7 2 28 7 2 28 14 15 6 19 200 200 tl Min 24 20 22</td></td<>	3, 20 one: 2 4 3 1 1 1 1 0 5 0 2 2 2 21 PF 0 2 1	D11 s Are Pts 7 17 6 5 0 1 2 53 9 4	A 0 1 3 1 1 0 0 0 0 0 7 7	TO 0 3 4 3 1 2 1 0 0 0 0 1 15 TO 2 1 1	Bik Si 0 0 1 0 1 2 0 1 1 0 1 0 0 0 0 0 0 0 0 0 0 0 0 0 1 1 1 Bik Si 0 0 1 1	tl Min 34 32 22 28 7 2 28 7 2 28 14 15 6 19 200 200 tl Min 24 20 22
14 MICHIG MICHIGAN (5 //ayer motrycz (F) forgan (F) iovak (G) urke (G) urke (G) urke (G) urka (G) iouglass rundidge kunne ogrich iorford k(Limans hristian OTALS //IRGINIA (6-1) //ayer cott (F) ene (C)	5-2) FG 4-4 2-3 5-8 4-10 2-9 3-9 0-0 1-1 0-2 0-2 1-1 0-1 22-50 .440 1) FG 6-11 0-1	3FG 2-2 0-0 2-3 1-4 1-3 2-6 0-0 1-1 0-2 0-0 1-1 0-0 10-22 .455	J FT 0-0 2-2 0-0 2-2 0-0 1-1 0-0 0-0 0-0 0-0 0-2 2 4-7 .571 FT 6-7 0-0	ohn F 0-D 0-5 1-4 0-0 0-1 0-0 0-1 0-0 0-1 0-0 0-1 1-1 3-23 0-4 0-0 0-1 0-0 0-1 0-0 0-1 0-5 0-1 0-5 0-4 0-5 0-5 0-4 0-5 0-4 0-5 0-4 0-5 0-4 0-5 0-5 0-4 0-5 0-4 0-5 0-5 0-5 0-4 0-5 0-5 0-5 0-4 0-6 0-5 0-5 0-6 0-7 0-7 0-7 0-7 0-7 0-7 0-7 0-7	Reb 5 5 3 4 0 5 0 1 0 1 0 2 26	PFF 5 2 3 1 3 2 0 1 1 0 0 2 2 0 1 1 0 0 2 2 0 1 1 0 0 2 2 4 0 0 2 2 0 0 2 0 0 2 0 0 2 0 0 0 2 0 0 0 2 0 0 0 2 0	Pts 10 5 12 11 5 9 0 3 0 0 3 0 0 5 8 Pts 18 0	ena A 0 0 0 4 2 1 0 0 1 0 0 0 1 0 0 0 8	T0 1 3 0 0 0 0 0 1 0 1 11 T0	Bik 0 2 0 0 0 0 0 0 0 0 0 0 0 0 0 0 0 3 Bik 1	Sti 1 1 2 1 0 0 0 0 0 0 0 0 0 0 5	Min 22 21 36 33 25 28 1 3 14 6 5 200 Min 30 19	LONGWOOD (Player van der Kooij (F) Carter (C) Bowman (G) Washington (G) Carter (C) Bowman (G) Washington (G) Carter (C) Shockley Robinson Parker Dublin Havenstein TOTALS VIRGINIA (7-1) Player Scott (F) Sene (C) Evans (G) Harris (G)	FG 3-8 7-14 2-7 2-7 2-7 2-7 0-0 1-5 0-1 1-2 20-53 .377 FG 6-6 2-3 2-5 5-10	376 1-4 1-3 0-1 1-5 0-2 0-0 0-0 0-0 0-0 0-0 0-0 3-19 .158 3FG 1-1 0-0 0-0 0-0 0-0 0-0 0-0 0-0	J FT 0-0 2-3 2-3 0-0 2-2 1-1 0-0 2-2 0-0 10-13 .769 FT 7-8 5-6 0-0 3-3	Decem ohn P 1-0 0-5 0-2 1-4 0-1 0-3 0-0 0-1 0-1 0-1 1-2 3-20 0-D 5-4 1-4 0-1 0-1 0-1	nber aul J 1 5 2 5 1 0 1 3 0 1 3 23 8 9 1 1 1 3 1 1 3 9 1 1	3, 20 one: 2 4 3 1 1 0 5 0 2 2 2 21 PF 0 2 2 21	Pts 7 7 17 6 5 0 4 0 1 2 5 5 3 1 1 2 5 3 1 2 2 3 3 1 1	A 0 1 3 1 1 0 0 0 0 7 A 4 0	T0 0 3 4 3 1 2 1 0 0 0 0 0 1 T5 T0 2 1 1 1	Bik Sr 0 0 0 0 1 0 1 0 1 1 0 1 0 0 1 0 0 0 0 0 0 0 0 0 0 0 0 0 0 0 1 1 1 7 7 7 7 7 Bik S: 0 0 1 1 1 3 3 0 0 1	tl Min 34 32 22 28 7 7 2 14 15 6 19 200 tl Min 24 24 22 24
14 MICHIG MICHIGAN (5 NICHIGAN (5 Nayer motrycz (F) dorgan (F) ovak (G) urke (G) urke (G) urke (G) urke (G) urka (G) urka (G) urka (G) urka (G) urka (G) urka (G) vak (G)	5-2) FG 4-4 2-3 5-8 4-10 2-9 3-9 0-0 1-1 0-2 0-2 1-1 0-1 22-50 .440 1) FG 6-1 3-7	3FG 2-2 0-0 2-3 1-4 1-3 2-6 0-0 1-1 0-2 0-0 1-1 0-2 .455 3FG 0-1 0-0 0-0	J FT 0-0 2-2 0-0 2-2 0-0 1-1 0-0 0-0 0-0 0-0 0-2 2 4-7 .571 FT 6-7 0-0 1-2	Ohn F 0-5 1-4 0-3 0-4 0-0 1-4 0-0 0-1 0-0 0-1 0-0 1-1 3-8 2-2 0-2	Reb 5 5 3 4 0 5 0 1 0 1 0 1 0 2 26 Reb 1 4 2	PF 5 2 3 2 0 1 0 2 0 1 0 2 0 1 0 2 0 2 0 2 0 2 0 2 0 2 0 2 0 2 0 2 0 2 0 3 2 0 3 2	Pts 10 5 12 11 5 9 0 3 0 0 3 0 0 3 0 5 8 Pts 12 12 13 5 9 0 3 0 0 3 0 0 3 0 0 5 12 12 13 5 9 0 0 5 12 12 13 5 9 0 0 5 12 12 13 5 9 0 0 5 12 12 12 12 13 5 9 0 0 3 0 0 5 12 12 13 5 9 0 0 3 0 0 0 12 12 13 5 9 0 0 3 0 0 0 12 12 13 15 12 12 12 12 12 12 12 12 12 12	ena A 0 0 0 4 2 1 0 0 0 1 0 0 0 1 0 0 0 8 8 1 4	TO 1 3 0 0 0 0 0 1 0 1 11 TO 2	Bik 0 2 0 0 0 0 0 0 0 0 0 0 0 0 0 0 0 3 Bik 1	Stl 1 1 2 1 0 0 0 0 0 0 0 0 0 0 5 Stl 1 0 1 0 0 0 0 0 0 0 0 0 0 0 0 0	Min 22 36 33 25 28 1 3 14 6 5 200 Min 30 19 29	LONGWOOD (Player van der Kooij (F) Carter (C) Bowman (G) Washington (G) Carey (G) Taylor Shockley Robinson Parker Dublin Havenstein TOTALS VIRGINIA (7-1) Player Scott (F) Sene (C) Evans (G) Harris (G) Zeglinski (G)	FG 3-8 7-14 2-7 2-7 2-4 0-0 1-5 0-1 1-2 20-53 .377 FG 6-6 2-3 2-5 5-10 5-10	3 <i>FG</i> 1-4 1-3 0-1 1-5 0-2 0-0 0-0 0-0 0-0 0-0 3 <i>-</i> 19 <i>.</i> 158 3 <i>FG</i> 1-1 0-0 0-0 0-0	J 	Decem ohn P 1-0 0-5 0-2 1-4 0-1 0-1 0-1 0-1 0-1 0-1 0-1 1-2 3-20 0-D 5-4 1-4 1-4 0-1	Reb 1 5 1 5 1 0 1 3 0 1 3 23 Reb 5	3, 20 one: PF 2 4 3 1 1 1 0 5 0 2 2 2 21 PF 0 2 2 21 PF 1 3	D11 s Are Pts 7 17 6 5 0 1 2 53 Pts 20 9 4	A 0 1 3 1 1 0 0 0 0 7 A 4 0	TO 0 3 4 3 1 2 1 0 0 0 0 0 1 TO 2 1 1 2 1 1 2 2 1 1 2 2 1 2 2 1 2 2 1 2 2 1 2 2 1 2 2 1 2 2 1 2 2 1 2 2 1 2 2 1 2 2 1 2 2 1 2 2 2 1 2 2 2 1 2 2 1 2 2 1 2 2 2 2 2 2 2 2 2 2 2 2 2	Bik Si 0 0 1 0 1 2 0 1 1 0 1 0 0 0 0 0 0 0 0 0 0 0 0 0 1 1 1 Bik Si 0 0 1 1	tl Min 34 32 22 28 7 2 28 7 2 24 14 15 6 6 19 200 tl Min 200 tl Min 22 24 22 24 22 24 22
#14 MICHIG MICHIGAN (5 Player motrycz (F) Morgan (F) lovak (G) iurke (G) lardaway (G) bouglass iurundidge ikunne fogrich lorford AcLimans hristian TALS //IRGINIA (6-1) Player cott (F) ene (C) vans (G) larris (G)	5-2) FG 4-4 2-3 5-8 4-10 2-9 3-9 0-0 1-1 0-2 0-2 1-1 0-1 22-50 .440 1) FG 6-11 0-1 3-7 5-12	3FG 2-2 0-0 2-3 1-4 1-3 2-6 0-0 1-1 0-2 0-0 1-1 0-2 .455 3FG 0-1 0-0 0-0 3-7	J FT 0-0 1-2 0-0 2-2 0-0 1-1 0-0 0-0 0-0 0-0 0-2 2 4-7 .571 FT 6-7 0-0 1-2 5-5	Ohn F 0-D 0-5 1-4 0-3 0-4 0-0 1-4 0-0 0-1 0-0 0-1 0-0 0-1 0-0 0-1 3-8 2-2 1-6	Reb 5 5 3 4 0 5 0 1 0 2 26 Reb 11 4 2 7	PFF 0 1 0 1 0 2 200	Pts 10 5 12 11 5 9 0 3 0 0 3 0 5 5 8 Pts 7 18	ena A 0 0 0 4 2 1 0 0 1 0 0 1 0 0 0 8 8 1 4 0 0 0 1 	TO 1 3 0 0 0 0 0 1 0 1 11 TO 2	Bik 0 2 0 0 0 0 0 0 0 0 0 0 0 0 0 0 0 0 0	Sti 1 2 1 0 0 0 0 0 0 0 0 0 0 5 Sti 1	Min 22 21 36 33 25 28 1 3 14 6 5 200 Min 30 19 29 36	LONGWOOD (Player van der Kooij (F) Carter (C) Bowman (G) Washington (G) Carey (G) Taylor Shockley Robinson Parker Dublin Havenstein TOTALS VIRGINIA (7-1) Player Scott (F) Sene (C) Evans (G) Harris (G) Zeglinski (G) Browman Vozenilek	FG 3-8 7-14 2-7 2-7 2-7 2-4 0-0 1-5 0-1 0-1 1-2 20-53 .377 FG 6-6 2-3 2-5 5-10 5-10 5-10 0-0 0-0 1-2 2-5 5-10	53 3FG 1-4 1-3 0-1 1-5 0-2 0-0 0-0 0-0 0-0 0-0 0-0 3-19 .158 3FG 1-1 0-0 0-0 0-4 4-9 0-1	J FT 0-0 2-3 2-3 0-0 2-2 1-1 0-0 0-0 1-2 0-0 1-2 0-0 1-2 0-0 1-2 0-0 1-2 0-0 1-2 0-0 2-3 -2 2-3 1-1 0-0 2-2 1-2 0-0 1-2 0-0 0-0 1-3 3 0-0 0-0 0-0 1-3 3 0-0 0-0 0-0 1-3 3 0-0 0-0 0-0 1-3 1-3 1-3 1-3 1-3 1-3 1-3 1-3	Decem ohn P 1-0 0-5 0-2 1-4 0-1 0-1 0-1 0-1 0-1 0-1 1-2 3-20 0-D 5-4 1-4 0-1 0-1 1-4 1-4 0-1 0-1 1-4 0-1 0-1 0-1 0-1 0-1 0-1 0-1 0-1 0-1 0-1	Aber aul J 1 2 5 1 3 0 1 3 0 1 3 9 5 1 3 0 1 3 0 1 3 9 5 1 5 0 0	3, 20 one: 2 4 3 1 1 1 0 5 0 2 2 2 21 PF 0 2 2 1 1 3 2 0	D11 s Are Pts 7 17 6 5 0 1 2 53 Pts 20 9 4 13 14 2 0	A 0 1 3 1 1 0 0 0 0 7 A 4 0 4 1 7 1 0 0 0 0 0 0 0 0 0 0 0 0 0	TO 0 3 4 3 1 2 1 0 0 0 0 1 TO 2 1 1 2 0 0 0 0 0 0 0 0 0 0 0 0 0	Bik S: 0 0 1 0 1 0 1 0 1 1 0 0 0 0 0 0 0 0 0 0 0 0 0 0 0 1	tl Min 34 32 22 28 7 7 2 14 15 6 19 200 tl Min 24 24 22 24
14 MICHIG MICHIGAN (5 'layer motrycz (F) Morgan (F) lovak (G) urke (G) lardaway (G) ouglass rundidge kunne ogrich lorford AcLimans hristian OTALS //RGINIA (6-: 'layer cott (F) ene (C) vans (G) larris (G) edlinski (G)	5-2) FG 4-4 2-3 5-8 4-10 2-9 3-9 0-0 1-1 0-2 0-2 1-1 0-1 22-50 .440 1) FG 6-1 3-7	3FG 2-2 0-0 2-3 1-4 1-3 2-6 0-0 1-1 0-2 0-0 1-1 0-2 .455 3FG 0-1 0-0 0-0	J FT 0-0 2-2 0-0 2-2 0-0 1-1 0-0 0-0 0-0 0-0 0-2 2 4-7 .571 FT 6-7 0-0 1-2	Ohn F 0-5 1-4 0-3 0-4 0-0 1-4 0-0 0-1 0-0 0-1 0-0 1-1 3-8 2-2 0-2	Reb 5 5 3 4 0 5 0 1 0 1 0 1 0 2 26 Reb 1 4 2	PF 5 2 3 2 0 1 0 2 0 1 0 2 0 1 0 2 0 2 0 2 0 2 0 2 0 2 0 2 0 2 0 2 0 2 0 3 2 0 3 2	Pts 10 5 12 11 5 9 0 3 0 0 3 0 0 3 0 5 8 Pts 12 12 13 5 9 0 3 0 0 3 0 0 3 0 0 5 12 12 13 5 9 0 0 5 12 12 13 5 9 0 0 5 12 12 13 5 9 0 0 5 12 12 12 12 13 5 9 0 0 3 0 0 5 12 12 13 5 9 0 0 3 0 0 0 12 12 13 5 9 0 0 3 0 0 0 12 12 13 15 12 12 12 12 12 12 12 12 12 12	ena A 0 0 0 4 2 1 0 0 0 1 0 0 0 1 0 0 0 8 8 1 4	TO 1 3 0 0 0 0 0 1 0 1 11 TO 2	Bik 0 2 0 0 0 0 0 0 0 0 0 0 0 0 0 0 0 0 0	Stl 1 1 2 1 0 0 0 0 0 0 0 0 0 0 5 Stl 1 0 1 0 0 0 0 0 0 0 0 0 0 0 0 0	Min 22 36 33 25 28 1 3 14 6 5 200 Min 30 19 29	LONGWOOD (Player van der Kooij (F) Carter (C) Bowman (G) Washington (G) Carter (C) Bowman (G) Washington (G) Carter (C) Shockley Robinson Parker Dublin Havenstein TOTALS VIRGINIA (7-1) Player Scott (F) Sene (C) Evans (G) Harris (G) Zeglinski (G) Browman Vozenilek An. Mitchell	FG 3-8 7-14 2-7 2-7 2-4 0-0 1-5 0-1 1-2 20-53 .377 FG 6-6 2-3 2-5 5-10 5-10 5-10 1-2 0-0 0-0 0-0 0-0 0-0 0-0 0-1 1-2 1-2 1-2 1-2 1-2 1-2 1-2 1	376 1-4 1-3 0-1 1-5 0-2 0-0 0-0 0-0 0-0 0-0 0-0 3-19 .158 3F6 1-1 0-0 0-0 0-4 4-9 0-1 0-0 0-0 0-4 4-9 0-0 0-0 0-0 0-0 0-4 0-4 1-3 1-3 1-5 1-5 1-5 1-5 1-5 1-5 1-5 1-5	J PT 0-0 2-3 2-3 0-0 2-2 1-1 0-0 2-2 0-0 1-2 0-0 10-13 .769 PT 7-8 5-6 0-0 3-3 0-0 0-0 0-0 0-0 0-0 0-0	Decem ohn P 1-0 0-5 0-2 1-4 0-1 0-3 0-0 0-1 0-1 0-1 1-2 3-20 0-0 5-4 1-4 0-1 1-4 0-1 1-4 0-1 1-4 0-0 0-1 0-1 0-5 5-4 1-4	Reb 1 5 1 5 1 3 0 1 3 23 Reb 9 1 5 1 3 0 1 3 0 1 3 0 1 3 0 0 0	3, 20 one: 2 4 3 1 1 0 5 0 2 2 2 21 21 21 21 21 21 3 2 2 21 3 2 1 1 3 2 0 0 0	Pts 7 7 7 7 7 6 5 6 5 0 4 0 1 2 53 9 4 3 1 2 53	A 0 1 3 1 1 0 0 0 0 7 7 4 0 4 0 4 1 7 1 0 0 0 0 0 0 0 0 0 0 0 0 0	TO 0 3 4 3 1 2 1 0 0 0 0 0 1 1 15 TO 2 1 1 2 1 1 2 0 0 0 0	Bik S: 0 0 1 0 1 0 1 0 1 0 1 0 0 0 0 0 0 0 0 0 0 0 0 0 0 0 1 1 1 1 1 1 3 0 0 0 0 1 3 0 0 0 3 0 1 1 0 0 0 0 0 0 1 0 0 0 0 0 0 0 0	tl Min 34 32 22 28 7 7 2 28 7 7 2 24 14 15 6 6 19 200 200 200 200 200 200 200 200 200 200 200 200 200 200 200 200 200 200 200 200 200 200 200 200 200 200 200 200 200 200 200 200 200 200 200 200 200 200 200 200 200 200 200 200 200 200 200 200 200 200 200 200 200 200 200 200 200 200 200 200 200 200 200 200 200 200 200 200 200 200 200 200 200 200 200 200 200 200 200 200 200 200 200 200 200 200 200 200 200 200 200 200 200 200 200 200 200 200 200 200 200 200 200 200 200 200 200 200 200 200 200 200 200 200 200 200 200 200 200 200 200 200 200 200 200 200 200 200 200 200 200 200 200 200 200 200 200 200 200 200 200 200 200 200 200 200 200 200 200 200 200 200 200 200 200 200 200 200 200 200 200 200200
#14 MICHIG MICHIGAN (5 Player motrycz (F) Aorgan (F) lovak (G) iurke (G) lardaway (G) louglass irundidge .kunne ogrich torford AcLimans hristian OTALS //RGINIA (6-1 Player cott (F) ene (C) vans (G) larris (G) eglinski (G) irogdon larrell	F-2) FG 4.4 2-3 5-8 4-10 2-9 3-9 0-0 1-1 0-2 0-2 1-1 0-1 22-50 .440 1) FG 6-11 0-1 3-7 5-12 3-10 5-7 0-4 5-7	3FG 2-2 0-0 2-3 1-4 1-3 2-6 0-0 1-1 0-2 0-0 1-1 0-0 10-22 .455 3FG 0-1 0-0 0-0 3-7 0-3-70 3-4 0-3	J FT 0-0 1-2 0-0 2-2 0-0 1-1 0-0 0-0 0-0 0-0 0-2 2 4-7 .571 FT 6-7 0-0 1-2 5-5 2-2 3-6 0-0	ohn F 0-D 0-5 1-4 0-3 0-4 0-0 1-4 0-0 0-1 0-0 0-1 0-0 0-1 0-0 0-1 0-0 1-1 3-23 3-8 2-2 0-2 1-6 0-1 2-3 0-0	Reb 5 5 3 4 0 1 0 1 0 1 0 2 26 11 4 2 7 1 5 0 1 2 7 1 5 0	Jone PF 5 2 3 1 3 2 0 1 1 0 0 2 2 20 PF 0 3 2 1 1 2 1 1 2	Pts 10 5 12 11 5 9 0 3 0 0 3 0 5 8 Pts 7 8 0 7 18 0 7 18 0 7 18 0 7 18 10 10 10 12 11 15 12 11 15 12 12 11 15 12 12 11 15 12 12 11 15 12 12 11 15 12 12 11 15 12 12 11 15 12 12 11 15 12 12 11 15 12 12 11 15 12 12 11 15 15 12 12 11 15 15 10 10 10 10 10 10 10 10 10 10	ena A 0 0 0 4 2 1 0 0 0 1 0 0 0 1 0 0 0 8 8 A 1 4 0 0 0 0 1 0 0 0 0 0 0 0 0 0 0 0 0 0	T0 1 3 0 3 2 0 0 0 0 1 0 1 11 11 2 1 1 2 1	Bik 0 2 0 0 0 0 0 0 0 0 0 0 0 0 0 0 3 Bik 1 1 0 0 0 0 0	Sti 1 1 2 1 0 0 0 0 0 0 0 0 0 0 0 0 0	Min 22 21 36 33 25 28 1 3 14 6 6 5 200 Min 30 19 29 36 34 24 10	LONGWOOD (Player van der Kooij (F) Carter (C) Bowman (G) Washington (G) Carey (G) Taylor Shockley Robinson Parker Dublin Havenstein TOTALS VIRGINIA (7-1) Player Scott (F) Sene (C) Evans (G) Harris (G) Zeglinski (G) Browman Vozenilek	FG 3-8 7-14 2-7 2-7 2-7 2-4 0-0 1-5 0-1 0-1 1-2 20-53 .377 FG 6-6 2-3 2-5 5-10 5-10 5-10 0-0 0-0 1-2 2-5 5-10	53 3FG 1-4 1-3 0-1 1-5 0-2 0-0 0-0 0-0 0-0 0-0 0-0 3-19 .158 3FG 1-1 0-0 0-0 0-4 4-9 0-1	J FT 0-0 2-3 2-3 0-0 2-2 1-1 0-0 0-0 1-2 0-0 1-2 0-0 1-2 0-0 1-2 0-0 1-2 0-0 1-2 0-0 2-3 -2 2-3 1-1 0-0 2-2 1-2 0-0 1-2 0-0 0-0 1-3 3 0-0 0-0 0-0 1-3 3 0-0 0-0 0-0 1-3 3 0-0 0-0 0-0 1-3 1-3 1-3 1-3 1-3 1-3 1-3 1-3	Decem ohn P 1-0 0-5 0-2 1-4 0-1 0-1 0-1 0-1 0-1 0-1 1-2 3-20 0-D 5-4 1-4 0-1 0-1 1-4 1-4 0-1 0-1 1-4 0-1 0-1 0-1 0-1 0-1 0-1 0-1 0-1 0-1 0-1	Aber aul J 1 2 5 1 3 0 1 3 0 1 3 9 5 1 3 0 1 3 0 1 3 9 5 1 5 0 0	3, 20 one: 2 4 3 1 1 1 0 5 0 2 2 2 21 PF 0 2 2 1 1 3 2 0	D11 s Are Pts 7 17 6 5 0 1 2 53 Pts 20 9 4 13 14 2 0	A 0 1 3 1 1 0 0 0 0 7 A 4 0 4 1 7 1 0 0 0 0 0 0 0 0 0 0 0 0 0	T0 0 3 4 3 1 2 1 0 0 0 0 1 15 T0 0 0 1 1 2 1 0 0 0 0 1 1 2 1 0 0 0 0 1 1 1 1 0 0 0 0 0 1 1 1 1 1 1 1 1 1 1 1 1 1	Bik S: 0 0 1 0 1 0 1 0 1 1 0 0 0 0 0 0 0 0 0 0 0 0 0 0 0 1	tl Min 34 32 22 28 7 7 2 28 6 19 200 200 200 200 200 200 200 200 200 20
#14 MICHIG MICHIGAN (5 Player motrycz (F) Aorgan (F) lovak (G) turke (G) lardaway (G) bouglass rundidge kunne torford AcLimans hristian OTALS //RGINIA (6-1 Player cott (F) ene (C) vans (G) larris (G) eglinski (G) trogdon larrell k.k. Mitchell	5-2) FG 4-4 2-3 5-8 4-10 2-9 3-9 0-0 1-1 0-2 0-2 1-1 0-1 22-50 .440 1) FG 6-11 3-7 5-12 3-10 5-7 4-0 0-4 0-4 0-4 0-4 0-4 0-1	3FG 2-2 0-0 2-3 1-4 1-3 2-6 0-0 1-1 0-2 0-0 1-1 0-0 0-0 10-22 .455 3FG 0-1 0-0 0-0 3-7 3-10 3-4 0-3 0-0	J FT 0-0 2-2 0-0 2-2 0-0 1-1 0-0 0-0 0-0 0-0 0-0 0-2 2 4-7 .571 FT 6-7 0-0 1-2 5-5 2-2 3-6 0-0 0-0 0-0 0-0 0-0 0-0 0-0 0	ohn f 0-D 0-5 1-4 0-3 0-4 0-0 0-1 0-0 0-1 0-0 0-1 0-0 0-1 0-0 0-1 3-8 2-2 0-2 1-6 0-1 2-3 0-0 0-1 2-2 0-2 1-6	Paul. Reb 5 5 3 4 0 5 0 1 0 0 1 0 2 26 Reb 11 4 2 7 1 5 0 2 2 6 2 2 0 2 2 6 2 2 2 6 2 2 2 2 2 2 2 2 2 2 2 2 2	Jone PF 5 2 3 1 3 2 0 1 1 0 0 2 2 20 20 20	Pts 10 5 12 11 5 9 0 0 3 0 0 5 8 Pts 12 11 5 9 0 0 3 0 0 5 5 8 Pts 12 11 15 9 0 0 3 0 0 7 12 11 15 9 0 0 3 0 0 12 11 15 9 0 0 0 12 11 15 9 0 0 0 0 0 0 0 0 0 0 0 0 0	ena A 0 0 0 4 2 1 0 0 0 1 0 0 0 0 8 A 1 4 0 6 1 0 1 1 0 0 0 1 0 0 0 1 0 0 0 0 0 0 0 0 0 0 0 0 0	T0 1 3 0 0 0 0 0 1 0 1 11 T0 2 0 1 1 1 2 1 0	Bik 0 2 0 0 0 0 0 0 0 0 0 0 0 0 0 3 Bik 1 1 0 1 0 0 0 0 0 0	Stl 1 1 2 1 0 0 0 0 0 0 0 0 0 0 0 0 0	Min 22 21 36 33 25 28 1 3 14 6 5 200 Min 30 19 29 36 34 24 10 15	LONGWOOD (Player van der Kooij (F) Carter (C) Bowman (G) Washington (G) Carey (G) Taylor Shockley Robinson Parker Dublin Havenstein TOTALS VIRGINIA (7-1) Player Scott (F) Sene (C) Evans (G) Harris (G) Zeglinski (G) Browman Vozenilek An. Mitchell Brogdon Harrell Ak. Mitchell	FG 3-8 7-14 2-4 2-7 2-7 2-4 0-0 1-5 0-1 1-2 20-53 .377 FG 6-6 2-3 2-5 5-10 5-10 1-2 0-0 0-0 2-5 2-4 2-4 2-4 2-7 2-4 2-4 2-7 2-4 2-7 2-4 2-7 2-4 2-7 2-4 2-7 2-4 2-7 2-4 2-7 2-4 2-7 2-4 2-7 2-4 2-7 2-4 2-7 2-4 2-7 2-4 2-7 2-4 2-7 2-4 2-7 2-4 2-7 2-7 2-4 2-7 2-4 2-7 2-7 2-4 0-1 0-1 1-2 2-5 3-77 2-5 2-5 2-5 2-5 2-5 2-5 2-5 2-5	53 3FG 1-4 1-3 0-1 1-5 0-2 0-0 0-0 0-0 0-0 0-0 3-19 .158 3FG 1-1 0-0 0-0 0-4 4-9 0-1 0-0 0-0 0-0 0-0 0-0 0-0 0-0	J FT 0-0 2-3 2-3 2-3 0-0 2-2 1-1 0-0 2-2 0-0 1-2 0-0 1-2 0-0 1-2 0-0 1-2 0-0 1-2 0-0 1-2 0-0 2-2 1-1 0-0 2-2 1-1 0-0 0-2 2-2 1-1 0-0 0-2 1-2 0-0 0-0 1-2 0-0 0-0 1-2 0-0 0-0 1-2 0-0 0-0 1-2 0-0 0-0 1-2 0-0 0-0 1-2 0-0 0-0 1-2 1-2 0-0 1-2 1-2 0-0 1-2 1-2 1-2 1-2 1-2 1-2 1-2 1-2	Decem ohn P 1-0 0-5 0-2 1-4 0-1 0-3 0-0 0-1 0-1 0-1 1-2 3-20 0-D 5-4 1-4 0-1 0-1 1-2 3-20 0-D 0-1 0-1 1-4 0-1 0-1 1-2 2-7	Reb 1 5 1 5 1 3 0 1 3 1 3 1 3 1 3 1 3 1 3 1 3 1 3 9 5 0 0 3 1 5 0 0 3 9	3, 20 one: PF 2 4 3 1 1 0 5 0 2 2 2 21 0 2 2 21 0 2 2 1 1 3 2 0 0 0 1 1 3 0 0 1 1 0	Pts 7 7 7 7 7 7 7 7 7 7 7 7 7 7 7 7 7 7 7	A 0 1 3 1 1 0 0 1 0 0 0 7 7 4 0 4 1 7 1 0 0 2 0 0 0	TO 0 3 4 3 1 2 1 0 0 0 0 1 TO 2 1 1 2 0 0 0 1 1 2 1 1 0 0 0 0 1 1 2 1 1 0 0 0 0 0 1 1 1 0 0 0 0 0 1 1 1 1 1 0 0 0 0 0 1 1 1 1 1 1 1 1 1 1 1 1 1	Bik Si 0 0 1 0 2 0 1 0 1 0 1 0 0 0 0 0 0 0 0 0 0 0 0 0 0 0 0 1 1 1 7 7 7 7 7 7 Bik Si 0 0 0 1 1 1 7 0 0 0 0 0 0 1 </td <td>tl Min 34 32 22 28 7 2 28 7 2 24 14 15 6 6 19 200 200 200 200 22 24 24 26 22 24 26 19 200 200 200 200 200 200 200 200 200 20</td>	tl Min 34 32 22 28 7 2 28 7 2 24 14 15 6 6 19 200 200 200 200 22 24 24 26 22 24 26 19 200 200 200 200 200 200 200 200 200 20
14 MICHIG MICHIGAN (5 Naver motrycz (F) Morgan (F) ovak (G) urke (G) ardaway (G) vouglass rundidge kunne ogrich orford AtcLimans hristian OTALS //RGINIA (6-: Tayer cott (F) ene (C) vans (G) larris (G) eglinski (G) rogdon larrell k. Mitchell	F-2) FG 4.4 2.3 5-8 4.10 2-9 3-9 0-0 1-1 0-2 0-2 1-1 0-1 22-50 .440 1) FG 6-11 0-1 3-7 5-12 3-10 5-7 0-4 5-7	3FG 2-2 0-0 2-3 1-4 1-3 2-6 0-0 1-1 0-2 0-0 1-1 0-0 10-22 .455 3FG 0-1 0-0 0-0 3-7 0-3-70 3-4 0-3	J FT 0-0 1-2 0-0 2-2 0-0 1-1 0-0 0-0 0-0 0-0 0-2 2 4-7 .571 FT 6-7 0-0 1-2 5-5 2-2 3-6 0-0	ohn F 0-D 0-5 1-4 0-3 0-4 0-0 1-4 0-0 0-1 0-0 0-1 0-0 0-1 0-0 0-1 0-0 1-1 3-23 3-8 2-2 0-2 1-6 0-1 2-3 0-0	Reb 5 5 3 4 0 1 0 1 0 1 0 2 26 11 4 2 7 1 5 0 1 2 7 1 5 0	Jone PF 5 2 3 1 3 2 0 1 1 0 0 2 2 20 PF 0 3 2 1 1 2 1 1 2	Pts 10 5 12 11 5 9 0 3 0 0 3 0 5 8 Pts 7 8 0 7 18 0 7 18 0 7 18 0 7 18 10 10 10 12 11 15 12 11 15 12 12 11 15 12 12 11 15 12 12 11 15 12 12 11 15 12 12 11 15 12 12 11 15 12 12 11 15 12 12 11 15 12 12 11 15 12 12 11 15 15 12 12 11 15 15 10 10 10 10 10 10 10 10 10 10	ena A 0 0 0 4 2 1 0 0 0 1 0 0 0 1 0 0 0 8 8 A 1 4 0 0 0 0 1 0 0 0 0 0 0 0 0 0 0 0 0 0	T0 1 3 0 3 2 0 0 0 0 1 0 1 11 11 2 1 1 2 1	Bik 0 2 0 0 0 0 0 0 0 0 0 0 0 0 0 3 Bik 1 1 0 0 0 0 0 0 0	Sti 1 1 2 1 0 0 0 0 0 0 0 0 0 0 0 0 0	Min 22 21 36 33 25 28 1 3 14 6 6 5 200 Min 30 19 29 36 34 24 10	LONGWOOD (Player van der Kooij (F) Carter (C) Bowman (G) Washington (G) Carey (G) Taylor Shockley Robinson Parker Dublin Havenstein TOTALS VIRGINIA (7-1) Player Scott (F) Sene (C) Evans (G) Harris (G) Zeglinski (G) Browman Vozenilek An. Mitchell Brogdon Harrell Ak. Mitchell Brogdon Harrell Ak. Mitchell Rogers	FG 3-8 7-14 2-7 2-7 2-4 0-0 1-5 0-1 1-2 20-53 .377 FG 6-6 2-3 2-5 5-10 5-10 1-2 0-0 2-7 2-7 2-4 0-0 1-5 2-4 0-0 1-5 2-4 0-0 1-5 2-4 0-0 1-5 2-4 0-0 1-5 1-2 1-2 1-2 1-2 1-2 1-2 1-2 1-2	376 1-4 1-3 0-1 1-5 0-2 0-0 0-0 0-0 0-0 0-0 0-0 3-19 .158 3F6 1-1 0-0 0-0 0-4 4-9 0-1 0-0 0-0 0-4 4-9 0-1 0-0 0-0 0-0 0-0 0-0 0-0 0-0	J PT 0-0 2-3 2-3 0-0 2-2 1-1 0-0 2-2 0-0 1-2 0-0 10-13 .769 PT 7-8 5-6 0-0 3-3 0-0 0-0 0-0 1-2 1-2 0-0 1-2 1-2 0-0 1-2 1-2 0-0 1-2 1-2 0-0 1-2 1-2 1-2 1-2 1-2 1-2 1-2 1-2	Decem ohn P 1-0 0-5 0-2 1-4 0-1 0-3 0-0 0-1 0-1 0-1 0-1 1-2 3-20 0-D 5 -4 1-4 0-1 1-2 3-20 0 -0 0-1 0-1 1-2 2-7 0-0	Reb 1 5 1 5 1 3 0 1 3 0 1 3 0 1 3 0 1 3 0 1 3 0 1 3 0 1 3 0 1 3 0 1 5 0 0 3 9 0	3, 20 ones PF 2 4 3 1 1 1 0 5 0 2 2 2 21 PF 0 2 2 21 0 0 2 1 1 3 2 0 0 1 1 1 3 2 0 0 0 0 1 1 1 0 0 0 2 2 1 1 1 1 0 0 0 0	Pts 7 7 7 7 7 7 7 6 5 6 6 5 0 4 0 1 2 53 53 53 53 53 53 53 53	A 0 1 3 1 0 0 1 0	TO 3 4 3 1 2 1 0 0 0 0 1 TO 2 1 1 2 0 0 0 0 0 1 1 2 1 1 0 0 0 0 0 0 0 1 1 2 1 1 2 1 1 2 1 1 2 1 1 2 1 1 0 0 0 0 0 0 0 0 0 0 0 0 0	Bik Si 0 0 1 0 1 0 1 0 1 0 1 0 0 0 0 0 0 1 1 7 1 1 7 7 1 1 1 3 0 0 0 0 0 0 0 0 0 0 0 0 0 0 0 0 0 0 0 0 0 0 0 0 0 0 0 0 0 0 0 0 0 0 0 0 0 0 0 0 0 0 0	tl Min 34 32 22 28 7 2 14 15 6 9 200 200 tl Min 24 200 22 24 4 20 22 24 4 20 22 24 24 20 22 24 20 20 20 20 20 20 20 20 20 20 20 20 20
14 MICHIG MICHIGAN (5 Player motrycz (F) Aorgan (F) lovak (G) iurke (G) lardaway (G) ouglass irundidge kunne fordatas hristian TOTALS //RGINIA (6-: Player cott (F) ene (C) vans (G) larris (G) erglinski (G) rogdon larrell k.k. Mitchell tkins	5-2) FG 4-4 2-3 5-8 4-10 2-9 3-9 0-0 1-1 0-2 0-2 1-1 0-1 22-50 .440 1) FG 6-11 0-1 3-7 5-12 3-70 0-4 0-1 0-5 7 0-4 0-1 0-2 22-53	3FG 2-2 0-0 2-3 1-4 1-3 2-6 0-0 1-1 0-2 0-0 1-1 0-0 10-22 .455 3FG 0-1 0-0 0-0 0-0 0-0 3-7 0-3 -10 0-0 3-4 0-0 0-0 1-3 -4 0-0 0-0 1-1 0-2 2-3 1-4 1-3 1-4 1-3 2-6 0-0 1-1 0-2 2-3 1-4 1-3 1-4 1-3 2-6 0-0 0-0 1-1 0-2 2-3 1-4 1-3 2-6 0-0 0-0 1-1 0-2 2-6 0-0 0-0 1-1 0-2 2-6 0-0 0-0 1-1 0-2 0-0 0-0 1-1 0-2 0-0 0-0 1-1 0-2 0-0 0-0 1-1 0-2 0-0 0-0 1-1 0-2 0-0 0-0 1-1 0-2 0-0 0-0 1-1 0-2 0-0 0-0 1-1 0-2 0-0 0-0 1-1 0-2 0-0 0-0 1-1 0-2 0-0 0-0 1-1 0-2 0-0 0-0 1-1 0-2 0-0 0-0 1-1 0-2 0-0 0-0 1-1 0-2 0-0 0-0 1-1 0-2 0-0 0-0 1-1 0-0 0-0 0-0 1-1 0-0 0-0 0-0	J FT 0-0 1-2 0-0 2-2 0-0 1-1 0-0 0-0 0-0 0-0 0-0 0-0 0-0 0-0 0-2 2 4-7 .571 FT 6-7 0-0 1-2 5-5 2-2 3-6 0-0 0-0 0-0 0-0 0-0 0-0 1-2 5-5 2-2 3-6 0-0 0-0 0-0 0-0	Ohn F 0-D 0-5 0-1 0-4 0-3 0-4 0-3 0-4 0-1 0-0 0-1 0-0 0-1 0-0 0-1 0-0 0-1 0-0 1-1 3-23 0-0 0-1 2-2 1-6 0-1 2-3 0-0 0-2 1-2-3 0-1 2-1 2-1	Reb 5 5 3 4 0 5 0 1 0 1 0 2 7 11 4 2 7 1 5 0 2 1 5 0 2 1 5 0 2 1 3	Jone PF 5 2 3 1 3 2 0 1 1 0 0 2 20 PF 0 3 2 2 0 1 1 0 0 2 2 1 1 0 0 2 2 1 1 3 2 0 0 1 1 1 0 0 2 2 0 0 1 1 1 0 0 2 2 0 0 1 1 1 0 0 2 2 0 0 1 1 1 0 0 2 2 0 0 1 1 1 0 0 2 2 0 0 1 1 1 0 0 2 2 0 0 1 1 1 0 0 2 2 0 0 1 1 1 0 0 2 2 0 0 2 0 0 2 0 0 2 0 0 2 0 0 2 0 0 2 0 0 2 0 0 2 0 0 2 0 0 2 0 0 2 0 0 2 0 0 2 0 0 0 2 2 0 0 0 2 2 0 0 0 2 2 0 0 0 2 2 1 1 1 0 0 2 2 1 1 1 0 0 2 2 1 1 1 0 0 2 2 1 1 1 0 0 2 2 1 1 1 0 0 2 2 1 1 1 0 0 2 2 1 1 1 0 0 0 2 2 1 1 1 0 0 0 0 0 2 2 1 1 1 0 0 0 0 0 0 0 0 0 0 0 0 0	Pts 10 5 12 11 5 9 0 0 3 0 0 5 8 Pts 12 11 5 9 0 0 3 0 0 5 5 8 Pts 12 11 15 9 0 0 3 0 0 7 12 11 15 9 0 0 3 0 0 12 11 15 9 0 0 0 12 11 15 9 0 0 0 0 0 0 0 0 0 0 0 0 0	A 0 0 0 4 2 1 0 0 0 4 2 1 0 0 0 8 A 3 1 4 0 6 1 0 0 0 0 0 0 0 0 0 0 0 0 0	TO 1 3 0 0 0 0 1 0 1 TO 2 0 1 1 2 0 1 1 2 0 1 1 0 0 0 0 0 0 0 0 0 0 0 0 0	Bik 0 2 0 0 0 0 0 0 0 0 0 0 0 0 0 3 Bik 1 1 0 1 0 0 0 0 0 0	<u>Stl</u> 1 1 2 1 0 0 0 0 0 0 0 0 0 0 0 0 0	Min 22 21 36 33 25 28 1 3 14 6 5 200 Min 30 19 29 36 34 24 10 15	LONGWOOD (Player van der Kooij (F) Carter (C) Bowman (G) Washington (G) Carey (G) Taylor Shockley Robinson Parker Dublin Havenstein TOTALS VIRGINIA (7-1) Player Scott (F) Sene (C) Evans (G) Harris (G) Zeglinski (G) Browman Vozenilek An. Mitchell Brogdon Harrell Ak. Mitchell	FG 3-8 7-14 2-4 2-7 2-7 2-4 0-0 1-5 0-1 1-2 20-53 .377 FG 6-6 2-3 2-5 5-10 5-10 1-2 0-0 0-0 2-5 2-4 2-4 2-4 2-7 2-4 2-4 2-7 2-4 2-7 2-4 2-7 2-4 2-7 2-4 2-7 2-4 2-7 2-4 2-7 2-4 2-7 2-4 2-7 2-4 2-7 2-4 2-7 2-4 2-7 2-4 2-7 2-4 2-7 2-4 2-7 2-4 2-7 2-7 2-4 2-7 2-4 2-7 2-7 2-4 0-1 0-1 1-2 2-5 3-77 2-5 2-5 2-5 2-5 2-5 2-5 2-5 2-5	53 3FG 1-4 1-3 0-1 1-5 0-2 0-0 0-0 0-0 0-0 0-0 3-19 .158 3FG 1-1 0-0 0-0 0-4 4-9 0-1 0-0 0-0 0-0 0-0 0-0 0-0 0-0	J FT 0-0 2-3 2-3 2-3 0-0 2-2 1-1 0-0 2-2 0-0 1-2 0-0 1-2 0-0 1-2 0-0 1-2 0-0 1-2 0-0 1-2 0-0 2-2 1-1 0-0 2-2 1-1 0-0 0-2 2-2 1-1 0-0 0-2 1-2 0-0 0-0 1-2 0-0 0-0 1-2 0-0 0-0 1-2 0-0 0-0 1-2 0-0 0-0 1-2 0-0 0-0 1-2 0-0 0-0 1-2 1-2 0-0 1-2 1-2 0-0 1-2 1-2 1-2 1-2 1-2 1-2 1-2 1-2	Decem ohn P 1-0 0-5 0-2 1-4 0-1 0-3 0-0 0-1 0-1 0-1 1-2 3-20 0-D 5-4 1-4 0-1 0-1 1-2 3-20 0-D 0-1 0-1 1-4 0-1 0-1 1-2 2-7	Reb 1 5 1 5 1 3 0 1 3 1 3 1 3 1 3 1 3 1 3 1 3 1 3 9 5 0 0 3 1 5 0 0 3 9	3, 20 one: PF 2 4 3 1 1 0 5 0 2 2 2 21 0 2 2 21 0 2 2 1 1 3 2 0 0 0 1 1 3 0 0 1 1 0	Pts 7 7 7 7 7 7 7 7 7 7 7 7 7 7 7 7 7 7 7	A 0 1 3 1 1 0 0 1 0 0 0 7 7 4 0 4 1 7 1 0 0 2 0 0 0	TO 0 3 4 3 1 2 1 0 0 0 0 1 15 TO 0 0 0 1 1 2 1 1 2 1 1 0 0 0 0 0 0 1 1 2 1 1 2 1 1 2 1 1 2 1 1 2 1 1 0 0 0 0 0 0 0 1 1 5 5 5 5 5 5 5 5	Bik Si 0 0 1 0 2 0 1 0 1 0 1 0 0 0 0 0 0 0 0 0 0 0 0 0 0 0 0 1 1 1 7 7 7 7 7 7 Bik Si 0 0 0 1 1 1 7 0 0 0 0 0 0 1 </td <td>tl Min 34 32 22 28 7 2 28 7 2 24 14 15 6 6 19 200 200 200 200 22 24 24 26 22 24 26 19 200 200 200 200 200 200 200 200 200 20</td>	tl Min 34 32 22 28 7 2 28 7 2 24 14 15 6 6 19 200 200 200 200 22 24 24 26 22 24 26 19 200 200 200 200 200 200 200 200 200 20
# 14 MICHIG MICHIGAN (5 Player imotrycz (F) Vorgan (F) Vorgan (F) Vorgan (F) Vorgan (F) Vorgan (G) Varke (G) Hardaway (G) Douglass Brundidge Varket (G) Varket (5-2) FG 4-4 2-3 5-8 4-10 2-9 3-9 0-0 1-1 0-2 1-1 0-2 1-1 0-1 22-50 .440 1) FG 6-11 0-1 3-7 5-12 3-10 5-7 0-4 0-1 0-2 1-1 0-1 3-7 0-1 1-1 0-1 1-1 0-1 1-1 0-2 1-1 0-1 1-7 1-7 1-7 1-7 1-7 1-7 1-7 1	3FG 2-2 0-0 2-3 1-4 1-3 2-6 0-0 1-1 0-2 0-0 1-1 0-0 10-22 .455 3FG 0-1 0-0 0-0 0-0 0-3-7 3-10 3-4 0-3 0-0 0-0	J FT 0-0 1-2 0-0 2-2 0-0 1-1 0-0 0-0 0-0 0-0 0-0 0-0 0-0 0-0 0-0 0-0 0-0 0-0 0-0 0-1 5-5 2-2 3-6 0-0 0-0 0-0	Ohn F 0-D 0-5 0-1 0-4 0-3 0-4 0-3 0-4 0-1 0-0 0-1 0-0 0-1 0-0 0-1 0-0 0-1 0-0 1-1 3-23 0 0-1 2-2 1-6 0-1 2-3 0-0 0-2 1-2-3 0-1 2-1 2-1	Reb 5 5 3 4 0 5 0 1 0 1 0 2 7 11 4 2 7 1 5 0 2 1 5 0 2 1 5 0 2 1 3	PF 5 2 3 2 0 1 0 2 20 20 20 20 20 20 20 20 20 20 20 20 20 20 20 20 20 20 20 21 1 2 1 2 1 2 1 0	Pts 10 5 12 11 5 9 0 3 0 5 8 Pts 18 0 7 18 11 16 0 0 0 0 0 0 0 0 0 0 0 0 0	A 0 0 0 4 2 1 0 0 0 4 2 1 0 0 0 8 A 3 1 4 0 6 1 0 0 0 0 0 0 0 0 0 0 0 0 0	TO 1 3 0 0 0 0 0 1 0 1 TO 2 0 1 1 2 0 1 1 2 0 1 1 0 0 0 0 0 0 0 0 0 0 0 0 0	Bik 0 2 0 0 0 0 0 0 0 0 1 0 0 3 Bik 1 1 0 1 0 0 0 0 0 0 0 0 0 0 0 0 0 0 0	<u>Stl</u> 1 1 2 1 0 0 0 0 0 0 0 0 0 0 0 0 0	Min 22 21 36 33 25 28 1 3 14 6 5 200 Min 30 19 29 36 34 24 10 15 3	LONGWOOD (Player van der Kooij (F) Carter (C) Bowman (G) Washington (G) Carey (G) Taylor Shockley Robinson Parker Dublin Havenstein TOTALS VIRGINIA (7-1) Player Scott (F) Sene (C) Evans (G) Harris (G) Zeglinski (G) Browman Vozenilek An. Mitchell Brogdon Harrell Ak. Mitchell Rogers Atkins	FG 3-8 7-14 2-7 2-7 2-4 0-0 1-5 0-1 1-2 20-53 .377 FG 6-6 2-3 2-5 5-10 1-2 0-0 0-0 2-7 2-5 2-4 0-0 0-1 1-2 0-1 1-2 0-0 1-2 0-1 0-1 1-2 0-1 0-1 1-2 0-1 0-1 0-1 1-2 0-1 0-1 1-2 0-1 0-1 1-2 0-1 0-1 0-1 1-2 0-5 0-1 0-1 0-1 0-1 0-1 0-1 0-1 0-1	376 1-4 1-3 0-1 1-5 0-2 0-0 0-0 0-0 0-0 0-0 0-0 3-19 .158 3FG 1-1 0-0 0-0 0-0 0-0 0-0 0-0 0-0	J FT 0-0 2-3 2-3 2-3 2-3 0-0 2-2 1-1 0-0 2-2 0-0 1-2 0-0 10-13 .769 FT FT 7-8 5-6 0-0 0-0 0-0 1-2 1-1 0-0 0-0 1-2 1-1 1-2 0-0 0-0 1-2 1-1 1-2 0-0 1-2 1-2 1-1 1-2 0-0 1-2 1-2 1-1 1-2 1-2 1-2 1-2 1-2	Decem ohn P 1-0 0-5 1-4 0-1 0-2 1-4 0-1 0-1 0-1 0-1 0-1 1-2 3-20 0 0 0 0 0 1 4 0-1 0-1 1-2 3-20 0 0 0 0 0 0 0 0 0 0 0 1 0-1 0 -1 0 -	Reb 1 5 1 5 1 3 0 1 3 1 3 1 3 0 1 3 0 1 3 0 1 3 0 1 3 0 1 3 0 1 5 0 0 1 5 0 0 3 9 5 1 9 5 1 9 5 1 9 5 1 4	3, 20 ones 2 4 3 1 1 0 5 0 2 2 2 21 PF 0 2 2 21 0 0 2 1 1 3 2 0 0 1 1 0 0 1	Pts 7 7 7 7 7 7 7 7 7 7 6 5 6 5 0 4 0 1 2 53 20 9 4 13 14 2 0 0 6 5 5 0 8 0 0 8 0 0 8 0 0 9 4	A 0 1 3 1 1 0 0 0 1 0 0 7 7 4 0 4 1 7 1 0 0 2 0 0 0 1 1	TO 0 3 4 3 1 2 1 0 0 0 0 1 15 TO 0 0 0 1 1 2 1 1 2 1 1 0 0 0 0 0 0 1 1 2 1 1 2 1 1 2 1 1 2 1 1 2 1 1 0 0 0 0 0 0 0 1 1 5 5 5 5 5 5 5 5	Bik S: 0 0 1 0 2 0 1 0 1 0 1 0 0 0 0 0 0 0 0 0 0 0 0 0 0 0 0 1 1 1 7	tl Min 34 32 22 28 7 7 2 14 15 6 19 200 200 200 200 200 200 200 200 200 200 200 200 200 200 200 200 200 200 200 200 200 200 200 200 200 200 200 200 200 200 200 200 200 200 200 200 200 200 200 200 200 200 200 200 200 200 200 200 200 200 200 200 200 200 200 200 200 200 200 200 200 200 200 200 200 200 200 200 200 200 200 200 200 200 200 200 200 200 200 200 200 200 200 200 200 200 200 200 200 200 200 200 200 200 200 200 200 200 200 200 200 200 200 200 200 200 200 200 200 200 200 200 200 200 200 200 200 200 200 200 200 200 200 200 200 200 200 200 200 200 200 200 200 200 200 200 200 200 200 200 200 200 200 200 200 200 200 200 200 200 200 200 200 200 200 200 200 200 200 200 200 200 200 200 200 200 200 200 200 200 200 200 200 200 200 200 200 200 200 200 200 200 200 200 200 200 200 200 200 200 200 200 200 200 200 200 200 200 200 200 200 200 200 200 200 200 200 200 200 200 200 200 200 200 200 200 200 200 200 200 200 200 200 200 200 200 200 200 200 200 200 200 200 200 200 200 200 200 200 200 200 200 200 200 200 200 200 200 200 20 2
#14 MICHIG MICHIGAN (5 Player Smotrycz (F) Morgan (F) Vovak (G) Burke (G) Hardaway (G) Douglass	5-2) FG 4-4 2-3 5-8 4-10 2-9 3-9 0-0 1-1 0-2 0-2 1-1 0-1 22-50 .440 1) FG 6-11 0-1 3-7 5-12 3-70 0-4 0-1 0-5 7 0-4 0-1 0-2 22-53	3FG 2-2 0-0 2-3 1-4 1-3 2-6 0-0 1-1 0-2 0-0 1-1 0-0 10-22 .455 3FG 0-1 0-0 0-0 0-0 0-0 3-7 0-3 -10 0-0 3-4 0-0 0-0 1-3 -4 0-0 0-0 1-1 0-2 2-3 1-4 1-3 1-4 1-3 2-6 0-0 1-1 0-2 2-3 1-4 1-3 1-4 1-3 2-6 0-0 0-0 1-1 0-2 2-3 1-4 1-3 2-6 0-0 0-0 1-1 0-2 2-6 0-0 0-0 1-1 0-2 2-6 0-0 0-0 1-1 0-2 0-0 0-0 1-1 0-2 0-0 0-0 1-1 0-2 0-0 0-0 1-1 0-2 0-0 0-0 1-1 0-2 0-0 0-0 1-1 0-2 0-0 0-0 1-1 0-2 0-0 0-0 1-1 0-2 0-0 0-0 1-1 0-2 0-0 0-0 1-1 0-2 0-0 0-0 1-1 0-2 0-0 0-0 1-1 0-2 0-0 0-0 1-1 0-2 0-0 0-0 1-1 0-2 0-0 0-0 1-1 0-2 0-0 0-0 1-1 0-0 0-0 0-0 1-1 0-0 0-0 0-0	J FT 0-0 1-2 0-0 2-2 0-0 1-1 0-0 0-0 0-0 0-0 0-0 0-0 0-0 0-0 0-2 2 4-7 .571 FT 6-7 0-0 1-2 5-5 2-2 3-6 0-0 0-0 0-0 0-0 0-0 0-0 1-2 5-5 2-2 3-6 0-0 0-0 0-0 0-0	ohn F 0-D 0-5 1-4 0-3 0-4 0-3 0-4 0-0 1-4 0-0 0-1 0-0 0-0 0-1 0-0 0-1 0-0 0-1 0-1 0-0 1-1 3-8 2-2 0-2 1-6 0-1 2-3 0-0 0-2 0-1 2-1 10-2c 0-ffici 2-1	Reb 5 5 3 4 0 5 0 1 0 1 0 2 6 36	PF 5 2 3 2 0 1 1 0 0 2 200 200	Pts 10 5 12 11 5 9 0 3 0 0 3 0 58 Pts 18 0 7 18 10 0 0 3 0 0 5 5 7 12 12 11 5 9 9 0 3 0 0 5 5 12 12 12 11 5 9 9 0 0 3 0 0 5 5 12 12 12 11 5 9 9 0 0 3 0 0 5 5 12 12 12 11 5 9 9 0 0 3 0 0 5 5 12 12 13 15 5 5 8 0 0 0 3 0 0 0 5 5 7 12 12 11 5 5 7 7 12 13 0 0 0 3 0 0 0 0 7 7 7 18 10 12 12 12 12 12 13 0 0 0 0 0 3 0 0 7 7 7 18 11 15 15 12 12 11 15 5 5 8 11 11 15 12 12 12 11 15 5 5 8 11 11 16 0 7 7 7 18 11 16 0 0 0 0 7 7 7 18 11 16 0 0 0 0 0 7 7 18 11 16 16 0 0 0 0 0 11 16 16 16 16 16 16 16 16 16	ena A 0 0 0 4 2 1 0 0 0 1 0 0 0 0 8 A 3 1 4 0 6 1 0 0 0 1 0 0 0 1 0 0 0 1 0 0 0 1 0 0 0 0 1 0 0 0 0 0 0 0 0 0 0 0 0 0	TO 1 3 0 0 0 0 0 0 1 1 11 TO 2 0 1 1 2 0 1 1 2 0 0 8	Bik 0 0 0 0 0 0 0 0 0 0 0 0 0 3 Bik 1 1 0 0 0 0 0 0 0 3 3	Sti 1 1 2 1 0 0 0 0 0 0 0 0 0 0 0 0 0	Min 22 21 36 33 25 28 1 3 14 6 6 5 200 Min 30 19 29 36 34 24 10 15 3 200	LONGWOOD (Player van der Kooij (F) Carter (C) Bowman (G) Washington (G) Carter (C) Bowman (G) Washington (G) Carey (G) Taylor Shockley Robinson Parker Dublin Havenstein TOTALS VIRGINIA (7-1) Player Scott (F) Sene (C) Evans (G) Harris (G) Zeglinski (G) Browman Vozenilek An. Mitchell Brogdon Harrell Ak. Mitchell Rogers Atkins Johnson	FG 3-8 7-14 2-4 2-7 2-4 0-0 1-5 0-1 1-2 20-53 .377 FG 6-6 2-3 2-7 2-4 0-0 2-7 2-7 2-7 2-7 2-7 2-7 2-7 2-7 2-7 2-7 2-7 2-7 2-7 2-7 2-7 2-7 2-7 2-7 2-7 2-4 0-0 2-3 0-1 29-56	3FG 3FG 1 -4 1 -3 0 -1 1 -5 0 -2 0 -0 0 -0 0 -0 0 -0 0 -0 0 -0 0 -0 3 - 19 .158 3FG 1 -1 0 -0 0 -0 0 -0 0 -0 0 -0 0 -0 1 -1 1 -5 1 -5 1 -1 1 -5 1 -5 1 -1 1 -5 1 -1 1 -5 1 -1 1 -5 1 -1 1 -5 1 -2 1 -1 1 -5 1 -1 1 -5 1 -1 1 -5 1 -1 1 -5 1 -1 1 -5 1 -1 1 -0 1 -1 1 -1 1 -1 1 -1 1 -0 1 -1 1 -1	J FT 0-0 2-3 2-3 0-0 2-2 1-1 0-0 2-2 0-0 1-2 0-0 10-13 .769 FT 7-8 5-6 0-0 0-0 10-13 .769 FT 1-3 0-0 0-0 1-2 1-3 0-0 0-0 1-2 2-2 1-4 1-2 0-0 1-2 1-2 0-0 1-2 1-2 0-0 1-2 1-2 0-0 1-2 1-2 0-0 1-2 1-2 0-0 1-2 1-2 0-0 1-2 1-2 0-0 1-2 1-2 0-0 1-2 1-2 0-0 1-2 1-2 0-0 1-2 1-2 0-0 1-2 1-2 0-0 1-2 1-2 0-0 1-2 1-2 0-0 1-2 1-2 0-0 1-2 1-2 0-0 1-2 1-2 0-0 1-2 1-2 0-0 1-2 1-2 1-2 0-0 1-2 1-2 1-2 1-2 1-2 1-2 1-2 1-2	Decem ohn P 1-0 0-5 1-4 0-1 0-2 1-4 0-1 0-1 0-1 0-1 0-1 1-2 3-20 0 0 0 0 0 1 4 0-1 0-1 1-2 3-20 0 0 0 0 0 0 0 0 0 0 0 1 0-1 0 -1 0 -	Reb 1 5 1 5 1 3 0 1 3 0 1 3 0 1 3 0 1 3 0 1 3 0 1 3 0 1 3 0 1 3 0 1 5 0 0 3 9 0 5 1 9 1 4	3, 20 one: 2 4 3 1 1 0 5 0 2 2 2 21 PF 0 2 2 21 0 0 2 2 2 21 0 0 2 1 1 3 2 0 0 0 1 1 1 3 2 0 0 1 1 1 1 1 1 1 1 1 1 1 1 1 1 1 1 1 1 1	Pts 7 7 7 7 7 6 5 0 4 1 2 53 9 4 13 14 2 0 6 5 5 0 8 0 886	A 0 1 1 0 0 1 1 0 0 7 7 A 4 0 4 1 7 1 0 0 0 0 0 1 0 2 0 0 0 1 1	TO 3 4 3 1 2 1 0 0 0 0 0 1 TO 2 1 1 2 0 0 0 1 1 2 1 1 2 1 TO 0 0 0 1 TO 1 2 1 TO 0 0 0 0 1 TO 1 2 1 TO 0 0 0 0 1 TO 1 TO 0 0 0 0 1 TO 1 TO 0 0 0 0 1 TO 1 TO 0 0 0 0 1 TO 1 TO 0 0 0 0 1 TO 1 TO 0 0 0 0 1 TO 1 TO 0 0 0 1 TO 1 TO 0 0 0 0 1 TO 1 TO 0 0 0 1 TO 0 0 0 0 1 1 1 1 1 1 1 1 1 1 1 1 1	Bik S: 0 0 1 0 2 0 1 0 1 0 1 0 0 0 0 0 0 0 0 0 0 0 0 0 0 1 1 7 Bik Si 0 0 0 0 1 3 3 0 0 0 0 0 0 0 0 0 0	tl Min 34 32 22 28 7 7 2 14 15 6 19 200 200 200 200 200 200 200 200 200 200 200 200 200 200 200 200 200 200 200 200 200 200 200 200 200 200 200 200 200 200 200 200 200 200 200 200 200 200 200 200 200 200 200 200 200 200 200 200 200 200 200 200 200 200 200 200 200 200 200 200 200 200 200 200 200 200 200 200 200 200 200 200 200 200 200 200 200 200 200 200 200 200 200 200 200 200 200 200 200 200 200 200 200 200 200 200 200 200 200 200 200 200 200 200 200 200 200 200 200 200 200 200 200 200 200 200 200 200 200 200 200 200 200 200 200 200 200 200 200 200 200 200 200 200 200 200 200 200 200 200 200 200 200 200 200 200 200 200 200 200 200 200 200 200 200 200 200 200 200 200 200 200 200 200 200 200 200 200 200 200 200 200 200 200 200 200 200 200 200 200 200 200 200 200 200 200 200 200 200 200 200 200 200 200 200 200 200 200 200 200 200 200 200 200 200 200 200 200 200 200 200 200 200 200 200 200 200 200 200 200 200 200 200 200 200 200 200 200 200 200 200 200 200 200 200 200 200 200 200 200 200 200 200 200 200 200 200 200 200 20 2

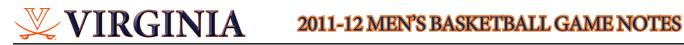
ORGE MAS	SON	68 48		Decem Iohn Pa				۰C	harl	otte	sville, Va.	VIRGINIA OREGON		67 54		Decer Matth					• Eug	jene,	Ore.
					D.L.	DF D4		-	DIL	64		VIRGINIA (9-1)		256									
ayer orrison (F) arson (F) len (G) right (G) ughns (G) nnett pes ledge	FG 4-4 4-10 0-2 3-8 3-5 0-0 3-3 2-7	3FG 0-0 0-2 0-1 1-2 1-2 0-0 0-0 0-0 0-0	FT 1-2 1-4 0-0 0-0 2-2 0-0 1-4 3-4	0-D 1 1-2 0-2 0-3 1-1 0-1 0-0 1-5 2-0	3 2 3 2 1 0 6 2	2 0 2 7 4 9 0 0	9 1 9 0 0 1 7 0 9 0 0 0 0 0 7 0	4 3 1 3 0 2 0	0 0 0 0 0	St 1 2 1 1 0 1 1	Min 25 29 29 29 27 1 21 21 17	Player Scott (F) Sene (C) Evans (G) Harris (G) Zeglinski (G) Brogdon Harrell Ak. Mitchell	FG 5-7 2-5 5-9 6-13 3-10 4-8 0-1 0-2	3FG 0-0 0-0 2-4 3-8 1-3 0-0 0-0	FT 7-7 0-0 2-3 1-1 0-0 0-0 0-0 1-2	5-8 2-3 0-4 1-4 0-3 1-5 0-0 0-1	Reb 13 5 4 5 3 6 0 1	PF 3 4 3 1 2 1 0 4	17 4 12 15 9 0 1	A 1 5 0 4 1 0 0	IO E 1 0 0 0 3 0 1 0 1 0 1 0 1 0 1 0 1 0 1 0 1 0 1 0 1 0	0 0 1 1 0 0 0	Min 28 20 33 35 34 24 4 15
y vards TALS	0-0 0-1 19-40	0-0 0-1 2-8	0-0 0-0 8-16	0-0 0-3 1-0 6-17	0 3 1 23	0 (2 (17 48) 4	0 4 20	0 0 1	0 1 8	3 19 200	Atkins TOTALS	0-0 25-55 .455	0-0 6-15 .400	0-0 11-13 .846	0-1 0-1 9-30	1 1 39	1 19	0 67	0 12	0 0 8 0		7 200
IALS	.475	.250	.500	017	25	17 40	, ,	20	•	0	200	OREGON (6-3)		.400	.040	I							I
IRGINIA (8-1 ayer ott (F) ne (C) ans (G) yrris (G) glinski (G) ogdon yrrell itchell kins	FG 3-3 2-4 5-7 5-6 6-11 3-8 0-1 2-3 0-0	3FG 1-1 0-0 1-2 4-6 1-4 0-1 0-0 0-0	FT 4-6 1-2 1-3 0-1 2-2 0-0 1-2 0-1 0-1 0-0		2 5 3 4 2 1 1 5	PF Pts 4 11 4 2 11 3 0 18 2 7 0 1 2 7 0 1 2 7 0 1 2 2 0 1	1 1 5 1 1 4 1 2 3 1 7 0 1 0 4 1	TO 3 1 4 3 1 1 1 0 0	Bik 0 4 0 1 0 1 1 1 0	Stl 1 1 3 0 4 0 1 0 0 0	Min 27 31 36 22 32 17 13 21 1	Player Ashaolu (F) Singler (F) Woods (C) Sim (G) Loyd (G) Kingma Jacob Emory Joseph	FG 1-3 2-11 3-4 4-10 0-1 1-3 4-6 1-4 7-12	3FG 0-0 0-3 0-0 1-4 0-1 0-1 0-0 0-1 2-5	FT 0-0 0-0 3-8 0-0 1-2 0-0 0-1 1-2 0-1	0-D 1-0 1-3 2-1 0-5 0-4 0-0 1-2 1-2 1-2 0-2 0-2 0-0	1 4 5 4 0 3 2 0	4 0 3 1 1 1 3 1 0	Pts 2 4 9 9 1 2 8 3 16	1 0 1 4 1 0 2 1	2 0 0 0 1 0 1 0 1 0 0 0 0 0 0 0 0 0	0 1 2 0 0 0 0	15 32 22 31 21 8 20 22 29
DTALS	26-43 .605	7-14	9-17 .529	1-0 6-18	_	17 68	3 10	14	7	10	200	TOTALS	23-54 .426	3-15 .200	5-14 . <i>357</i>	6-19	25	14	54	11	60	4	200
		26	40	0.00								VIRGINIA	28	39	67	Offici				illa, Cł	nris Ras	tatter, N	Aichael Ree
ORGE MASON Rginia	22 33	26 35	48 68	Officia Techni		Les Jon none	es, Jam	es Luc	:kie, Jo	ohn Ca	hill	OREGON	30	24	54		nicals: Idance:	no : 8,7					
EATTLE IRGINIA (10- ayer tht (F) ne (C) ans (G) ginski (G) ogdon rrell . Mitchell cins		3FG 0-0 0-0 1-4 3-5 0-1 0-1 0-0 0-0	FT 9-11 1-6 0-0 5-6 2-2 8-9 0-0 1-2 1-2	0-3 0-2 0-1 0-3 0-0 0-1 0-0 2-1	Reb 14 3 2 1 3 0 1 0 3	PF Pts 2 33 2 3 3 8 4 14 3 11 2 10 0 0 1 1 0 3	s A 3 2 3 0 3 2 4 2 1 3 0 3 0 0 1 0	TO 3	1	0	Min 37 18 29 33 37 18 7 13 8	UMES MARYLAND-EX Player Spencer (F) Hines (F) Pitt (G) Woods (G) Haley (G) Bell Womack Robertson Anderson Guillaume	ASTER FG 3-6 2-3 2-7 0-8 4-13 0-6 0-1 1-2 2-2 1-6	42 SN SHO 3FG 0-0 0-1 0-5 3-6 0-4 0-1 1-1 0-0 0-0 0-0		-10)	Reb 7 2 3 1 4 2 0 0 1 7		Pts 9 4 4 0 11 0 2 3 4 5	A		ik Sti 0 0 1 1 0 0 0 0 0	esville, V Min 32 13 28 26 26 9 4 26
TALS	26-47 .553	4-11 .364	27-38 .711		4 31	17 83	12	14	2	5	200	TOTALS	15-54 .278	4-18 .222	8-9 .889	0-2 9-20	2 29	11	42	4	12 1	3	200
EATTLE (2-8)				I	1		1				1	VIRGINIA (11-			.007	1		1					I
ayer bussard (F) int (F) allace (F) basi (G) rter (G) re rrell	FG 12-17 4-13 1-4 0-0 6-16 1-1 2-4 1-2 1-3	3FG 1-4 2-4 0-0 0-0 4-11 0-0 0-0 0-0 1-3 0-0	FT 4-8 2-2 2-2 0-0 1-1 0-0 2-2 0-0 0-0 0-0 0-0 0-0 0-0	1-3 0-1 1-5 0-1 1-1 1-0 1-1 0-1	8 3 4 1 6 1 2 1 2 1 0	PF Pts 2 29 3 12 5 4 3 0 4 17 5 2 1 6 0 2 2 2 4 0 2 2 4 0 2 2 4 0 2 2 4 0	$\begin{array}{c cccc} 0 & 0 \\ 2 & 0 \\ 4 & 0 \\ 0 & 1 \\ 7 & 1 \\ 2 & 0 \\ 5 & 6 \\ 2 & 0 \\ 3 & 1 \\ 2 & 2 \\ 0 & 0 \\ \end{array}$	TO 2 1 1 1 3 1 0 1 2 1 0 0 0	Bik 0 0 0 0 0 0 0 0 0 0 0 0 0 0 0	Stl 2 1 1 0 1 5 0 0 1 0 0 0 0 0 0 0	Min 31 28 16 18 26 9 18 11 3 2	Player Scott (F) Sene (C) Evans (G) Harris (G) Zeglinski (G) Browman Jesperson Vozenilek Brogdon Ak. Mitchell Rogers Atkins	FG 8-12 2-4 1-2 4-9 1-5 1-1 2-6 0-0 1-7 4-6 0-1 6-7	3FG 0-0 0-0 2-5 1-5 1-1 1-4 0-0 1-4 0-0 0-1 0-0	FT 1-1 0-0 0-0 0-0 0-0 0-0 0-0 0-0	0-D 2-4 1-2 0-2 0-2 0-0 0-0 0-0 0-0 0-0 0-4 2-7 0-0 3-4 3-3	Reb 6 3 2 2 0 0 0 4 9 0 7 6	PF 2 2 0 0 1 0 2 0 1 1 0 2 0 1 2	Pts 17 4 2 10 3 5 0 3 9 0 13	A 2 1 4 3 6 0 0 0 4 1 0 1	TO B 2 0 2 1 1 0 0 2 0 0 0 0 1 0 0 0 1 0 0 0 1 0 0 0 1 0 0 0 0 0 0 0 0 0	0 4 0 1 0 0 0 0 0 0	Min 15 20 24 27 27 3 15 2 23 21 3 20
een smussen op Imore ora	1-2 0-1 0-0	0-0 0-0	0-0	2-1	0	0 0		1				TOTALS	30-60	6-20	3-6	11-30	9 41	11	69	22	10 5	5	200
een smussen op Imore	0-1	0-0		2-1	3	29 77		1 14		11	200	TOTALS	30-60 .500	6-20 .300	3-6 .500) 41	11	69	22	10 5	5	200

VIRGINIA 2011-12 MEN'S BASKETBALL GAME NOTES

#23 VIRGINI/ TOWSON	-	57 50			nber Paul J				۰Cł	nar	lotte	sville
TOWSON (0-1												
Player	FG	3FG	FT	0-D	Reb		Pts	A	T0	BII	k Stl	Min
Damas (F)	5-9	2-4	1-2	1-5	6	4	13	1	2	1	0	35
Gumbs (F)	3-7	0-3	3-6	0-6	6	4	9	1	2	0	1	29
Jones (F)	2-8	0-2	0-0	4-1	5	1	4	1	1	0	0	35
Nwankwo (F)	3-3	0-0	1-2	1-4	5	1	7	0	2	5	0	34
Walden (G)	6-13	3-8	0-0	0-1	1	3	15	1	3	0	0	35
Adams	1-2	0-0	0-0	0-0	0	2	2	1	1	0	1	9
Giergen	0-1	0-1	0-0	0-1	1	1	0	0	1	0	Ó	10
Pressley	0-2	0-0	0-0	0-0	0	3	Ő	0	1	0	Õ	10
Flash	0-0	0-0	0-0	0-0	0	1	0	0	0	0	0	3
	00	0 0	00	1-4	5		0		0	0	0	
TOTALS	20-45	5-18	5-10	7-22	29	20	50	5	13	6	2	200
	.444	.278	.500					-		-	_	
VIRGINIA (12-	1)											
Player	FG	3FG	FT	0-D	Reb	DF	Pts	A	TO	RII	k Stl	Min
Scott (F)	3-7	0-1	1-2	1-1	2	4	7	1	2	0	1	26
Sene (C)	0-3	0-0	3-4	4-1	5	3	3	0	2	1	0	18
Evans (G)	0-3	0-0	0-1	0-0	0	2	0	5	1	0	1	35
Harris (G)	5-11	2-5	5-9	3-4	7	2	17	0	0	0	1	35
Zeglinski (G)	6-12	2-5 4-8	4-4	2-3	5	0	20	2	3	0	2	35
Jesperson	0-12	0-0	0-0	0-0	0	0	20	0	0	0	0	3
Brogdon	2-9	1-5	4-4	1-4	5	1	9	1	2	0	0	20
Ak. Mitchell	0-0	0-0	1-2	1-4	3	0	9	0	2	1	1	20
			0-0	1-2	2	0	0	0	0	0	1	
Atkins	0-1	0-0	0-0	0-3	3	U	0	0	0	0	I	6
	16-46	7-19	18-26	13-19		12	57	9	10	2	7	200
TOTALS	10 10											
TOTALS	.348	.368	.692									
TOTALS		.368	.692									
TOTALS TOWSON		.368 34	.692	Offic	ials:	Bria	in Dor	sey, B	ob Do	nato	, Ron Ty	/burski

#21 VIRGINIA LSU		57 52		lanuar Pete Ma				blyC	Cent	er•	Bato	n Rou
VIRGINIA (13-1) Player) FG	3FG	FT	0-D	Reb	PF	Pts	A	то	RII	c Stl	Min
Scott (F) Sene (C) Evans (G) Harris (G) Zeglinski (G) Jesperson Brogdon Ak. Mitchell	5-9 2-5 0-4 5-9 6-12 0-0 1-2 2-6 0-0	0-0 0-0 2-3 4-7 0-0 0-0 0-0 0-0 0-0	2-2 0-0 4-5 2-2 1-2 0-0 0-0 0-0 0-2 0-0	1-8 0-2 1-1 1-4 0-2 0-0 0-2 1-1 0-1 5-2	9 2 5 2 0 2 2 1 7	2 3 1 2 0 1 3 1	12 4 14 17 0 2 4 0	2 1 5 2 1 0 0 0 0	2 3 2 3 2 1 2 0 0	0 0 0 0 0 0 0 0 0	2 0 3 2 3 0 1 1 0	35 20 37 35 34 1 13 18 7
	21-47 .447	6-10 .600	9-13 .692	9-23	32	14	57	11	15	0	12	200
LSU (10-4) Player	FG	3FG	FT	0-D	Reb	DE	Pts	A	то	RII	c Stl	Min
O'Bryant III (F) Hamilton (C) Hickey (G) Stringer (G) Bass White Ludwig Courtney Warren Isaac	1-4 9-14 3-10 3-8 1-2 1-1 0-0 0-0 1-1 1-3 1-5	0-0 0-0 2-7 2-7 0-1 0-0 0-0 0-0 1-1 0-0 0-2	2-2 3-6 0-0 0-0 0-0 0-0 0-0 0-0 0-0 0-0 0-0	1-2 4-5 0-3 0-0 0-1 0-2 0-0 0-1 0-0 0-4 0-1 1-1	3 9 3 0 1 2 0 1 0 4 1 2	3 1 3 1 4 1 0 0 0 3 0	4 21 8 2 2 0 0 3 2 2 2	1 0 2 0 1 4 0 0 0 0 2	3 4 1 2 3 0 0 1 0 2 0	0 4 0 1 0 1 0 0 0 0	1 2 1 0 1 0 0 0 0 0	24 36 37 24 21 13 2 2 6 18 17
	21-48 . <i>438</i>	5-18 .278	5-8 .625	6-20	26	16	52	10	16	6	5	200
	26 26	31 26	57 52	Officia Techn		Mik nor 8,8	e	art, M	ike K	itts,	Mike E	ades

#21 VIRGINI MIAMI		52 51			ry 7, 2 Paul J			ena	۰Cł	narl	otte	sville
MIAMI (9-5, 0 - Player	- <i>1)</i> FG	3FG	FT	0-D	Reb	PF	Pts	A	то	Blk	Stl	Min
Kadji (F) Johnson (C) Scott (G) Grant (G) McKInney Jones (G) Larkin Jones	5-10 3-9 4-12 3-12 0-2 0-1 2-2	1-2 0-0 0-2 2-8 0-1 0-1 1-1	3-4 1-2 4-4 0-0 0-0 0-0 1-1	4-6 6-3 1-2 1-4 0-3 0-4 0-1	10 9 3 5 3 4 1	3 3 1 3 2 1 1	14 7 12 8 0 0 6	0 1 3 1 0 0 0	3 2 0 2 2 2 2 0	1 0 0 0 0 0 0 0	0 0 1 0 3 0 0	36 33 34 35 28 12 10
Brown	1-3	1-2	1-2	0-1 1-0	1 1	0	4	0	0 1	0	0	12
TOTALS	18-51 .353	5-17 .294	10-13 .769	13-24	37	14	51	5	12	1	4	200
VIRGINIA (14- Player	FG	3FG	FT	0-D	Reb		Pts	A	TO		Stl	Min
Scott (F) Sene (C) Evans (G) Harris (G)	9-20 1-3 3-7 1-5	0-1 0-0 0-1 1-2	5-7 1-2 0-0 0-1	3-5 1-1 1-1 0-2	8 2 2 2	2 3 3 3	23 3 6 3	1 0 4 0	0 0 2 3	0 0 0 0	1 0 2 1	33 24 30 29
Zeglinski (G) Jesperson Brogdon Ak. Mitchell	2-8 1-2 2-5 0-3	2-7 0-1 1-1 0-0	0-0 0-0 0-0 0-0	0-2 0-0 2-2 2-5	2 0 4 7	1 0 1 1	6 2 5 0	2 0 2 1	0 0 2 0	0 0 0	0 0 0 1	35 4 21 15
Atkins	2-2	0-0	0-0	1-2 1-2	3	1	4	0	0	1	0	9
TOTALS	21-55 .382	4-13 . <i>308</i>	6-10 .600	11-22		15	52	10	7	1	5	200
MIAMI VIRGINIA	17 26	34 26	51 52		als: nicals: ndance:	Kar nor 11,		Ray N	latili,	Sean	Hull	



VIRGINIA TEAM AND INDIVIDUAL HIGHS FOR THE 2011-12 SEASON

Team			Individual		
Points:	86	vs. Longwood	Points:	33	Mike Scott at Seattle
FG Att:	60	vs. Md-Eastern Shore (30-60)	FG Att:	20	Mike Scott vs. Miami (9-20)
FG Made:	30	vs. Md-Eastern Shore (30-60)	FG Made:	12	Mike Scott at Seattle (12-14)
FG %:	60.5	vs. George Mason (26-43)	FG %:*	100.0	Mike Scott vs. Longwood (6-6)
3-FG Att:	25	vs. Michigan (9-25)	3-FG Att:	10	Sammy Zeglinski vs. Michigan (3-10)
3-FG Made:	9	vs. Michigan (9-25)	3-FG Made:	4	Sammy Zeglinski on four occasions
3-FG %:	60.0	at LSU (6-10)	3-FG%:**	75.0	Malcolm Brogdon (3-4) vs. Michigan
FT Att:	38	at Seattle (27-38)	FT Att:	11	Mike Scott (9-11) at Seattle
FT Made:	27	at Seattle (27-38)	FT Made:	9	Mike Scott (9-11) at Seattle
FT %:	100.0	vs. Winthrop (19-19)	FT %:*	100.0	Mike Scott (7-7) at Oregon
Rebounds:	44	vs. South Carolina State	Rebounds:	15	Mike Scott vs. South Carolina State
		vs. Longwood			
Assists:	22	vs. Md-Eastern Shore	Assists:	7	Sammy Zeglinski vs. Longwood
Turnovers:	19	vs.TCU	Turnovers:	5	Jontel Evans vs. TCU
Blocks:	7	vs. Green Bay, George Mason	Blocks:	4	Assane Sene vs. Drexel
					Assane Sene vs. George Mason
Steals:	12	at LSU	Steals:	4	on three occasions
Fouls:	21	vs. Drake			

OPPONENT TEAM AND INDIVIDUAL HIGHS FOR THE 2011-12 SEASON

Points:77by SeattlePoints:29Aaron Broussard (Seattle)FG Att:63by Seattle (29-63)FG Att:17Aaron Broussard (12-17, Seattle)FG Made:29by Seattle (29-63)FG Made:12Aaron Broussard (12-17, Seattle)FG%:47.5by George Mason (19-40)FG%:*70.6Aaron Broussard (12-17, Seattle)J-FG Att:22by Michigan (10-22)J-FG Att:11Sterling Carter (4-11, Seattle)by Seattle (8-22)by Michigan (10-22)J-FG Made:4Sterling Carter (4-11, Seattle)J-FG %:45.5by Michigan (10-22)J-FG Made:4Sterling Carter (4-11, Seattle)J-FG %:10by Drake (18-23)FT Att:8on three occasionsFT Made:18by Drake (18-23)FT Made:6Ben Simons (6-6, Drake)FT %:88.9by Md-Eastern Shore (8-9)FT %:*100.0Ben Simons (6-6, Drake)FT %:81.9by Drexel, MiamiRebounds:10Samme Givens (Drexel) Kenny Kadji (Miami)Assists:11by Oregon, SeattleAssists: <td< th=""><th>Team</th><th></th><th></th><th>Individual</th><th></th><th></th></td<>	Team			Individual		
FG Made:29by Seattle (29-63)FG Made:12Aaron Broussard (12-17, Seattle)FG%:47.5by George Mason (19-40)FG%:*70.6Aaron Broussard (12-17, Seattle)3-FG Att:22by Michigan (10-22)3-FG Att:11Sterling Carter (4-11, Seattle)3-FG Made:10by Michigan (10-22)3-FG Made:4Sterling Carter (4-11, Seattle)3-FG %:45.5by Michigan (10-22)3-FG Made:4Sterling Carter (4-11, Seattle)3-FG Made:10by Michigan (10-22)3-FG Made:4Sterling Carter (4-11, Seattle)3-FG %:45.5by Michigan (10-22)3-FG Made:4Sterling Carter (4-11, Seattle)3-FG Made:18by Drake (18-23)FT Att:8on three occasionsFT Made:18by Drake (18-23)FT Made:6Ben Simons (6-6, Drake)FT %:88.9by Md-Eastern Shore (8-9)FT %:*100.0Ben Simons (6-6, Drake)Rebounds:37by Drexel, MiamiRebounds:10Samme Givens (Drexel) Kenny Kadji (Miami)Assists:11by Oregon, SeattleAssists:6Cervante Burrell (Seattle)Turnovers:21by TOUTurnovers:5Adrick McKinney (TCU)Blocks:6by Towson, LSUBlocks:5Robert Nwankwo (Towson)Steals:11by SeattleSteals:5Allen Tate (Seattle)	Points:	77	by Seattle	Points:	29	Aaron Broussard (Seattle)
FG%:47.5by George Mason (19-40) by Seattle (8-22)FG%:*70.6Aaron Broussard (12-17, Seattle)3-FG Att:22by Michigan (10-22) by Seattle (8-22)3-FG Att:11Sterling Carter (4-11, Seattle)3-FG Made:10by Michigan (10-22) by Michigan (10-22)3-FG Made: 3-FG Made:4Sterling Carter (4-11, Seattle)3-FG %:45.5by Michigan (10-22)3-FG Made: 3-FG%:**4Sterling Carter (4-11, Seattle)FT Att:23by Drake (18-23) by Drake (18-23)FT Att:8on three occasionsFT Made:18by Drake (18-23) by Md-Eastern Shore (8-9)FT Made:6Ben Simons (6-6, Drake)FT %:88.9by Me-Eastern Shore (8-9)FT %:*100.0Ben Simons (6-6, Drake)Rebounds:37by Drexel, MiamiRebounds:10Samme Givens (Drexel) Kenny Kadji (Miami)Assists:11by Oregon, SeattleAssists:6Cervante Burrell (Seattle)Turnovers:21by TCUTurnovers:5Adrick McKinney (TCU)Blocks:6by Towson, LSUBlocks:5Robert Nwankwo (Towson)Steals:11by SeattleSteals:5Allen Tate (Seattle)	FG Att:	63	by Seattle (29-63)	FG Att:	17	Aaron Broussard (12-17, Seattle)
3-FG Att:22by Michigan (10-22) by Seattle (8-22)3-FG Att:11Sterling Carter (4-11, Seattle)3-FG Made:10by Michigan (10-22) by Michigan (10-22)3-FG Made: 3-FG Made:4Sterling Carter (4-11, Seattle)3-FG %:45.5by Michigan (10-22)3-FG Made: 3-FG Made:4Sterling Carter (4-11, Seattle)3-FG %:45.5by Michigan (10-22)3-FG Made: 3-FG Made:4Sterling Carter (4-11, Seattle)FT Att:23by Drake (18-23)FT Att:8on three occasionsFT Made:18by Drake (18-23)FT Made:6Ben Simons (6-6, Drake)FT %:88.9by Md-Eastern Shore (8-9)FT %:*100.0Ben Simons (6-6, Drake)Rebounds:37by Drexel, MiamiRebounds:10Samme Givens (Drexel) Kenny Kadji (Miami)Assists:11by Oregon, SeattleAssists:6Cervante Burrell (Seattle)Turnovers:21by TCUTurnovers:5Adrick McKinney (TCU)Blocks:6by Towson, LSUBlocks:5Robert Nwankwo (Towson)Steals:11by SeattleSteals:5Allen Tate (Seattle)	FG Made:	29	by Seattle (29-63)	FG Made:	12	Aaron Broussard (12-17, Seattle)
by Seattle (8-22)3-FG Made:4Sterling Carter (4-11, Seattle)3-FG Made:45.5by Michigan (10-22)3-FG Made:4Sterling Carter (4-11, Seattle)3-FG %:45.5by Michigan (10-22)3-FG Made:4Andre Jones (2-3, Winthrop)TAtt:23by Drake (18-23)FT Att:8on three occasionsFT Made:18by Drake (18-23)FT Made:6Ben Simons (6-6, Drake)FT %:88.9by Md-Eastern Shore (8-9)FT %:*100.0Ben Simons (6-6, Drake)Rebounds:37by Drexel, MiamiRebounds:10Samme Givens (Drexel) Kenny Kadji (Miami)Assists:11by Oregon, SeattleAssists:6Cervante Burrell (Seattle)Turnovers:21by TCUTurnovers:5Adrick McKinney (TCU)Blocks:6by Towson, LSUBlocks:5Robert Nwankwo (Towson)Steals:11by SeattleSteals:5Allen Tate (Seattle)	FG%:	47.5	by George Mason (19-40)	FG%:*	70.6	Aaron Broussard (12-17, Seattle)
3-FG %:45.5by Michigan (10-22)3-FG %:**66.7Andre Jones (2-3, Winthrop) Zack Novak (2-3, Michigan)FT Att:23by Drake (18-23)FT Att:8on three occasionsFT Made:18by Drake (18-23)FT Made:6Ben Simons (6-6, Drake)FT %:88.9by Md-Eastern Shore (8-9)FT %:*100.0Ben Simons (6-6, Drake)Rebounds:37by Drexel, MiamiRebounds:10Samme Givens (Drexel) Kenny Kadji (Miami)Assists:11by Oregon, SeattleAssists:6Cervante Burrell (Seattle)Turnovers:21by TCUTurnovers:5Adrick McKinney (TCU)Blocks:6by Towson, LSUBlocks:5Robert Nwankwo (Towson)Steals:11by SeattleSteals:5Allen Tate (Seattle)	3-FG Att:	22		3-FG Att:	11	Sterling Carter (4-11, Seattle)
FT Att:23by Drake (18-23)FT Att:8on three occasionsFT Made:18by Drake (18-23)FT Made:6Ben Simons (6-6, Drake)FT %:88.9by Md-Eastern Shore (8-9)FT %:*100.0Ben Simons (6-6, Drake)Rebounds:37by Drexel, MiamiRebounds:10Samme Givens (Drexel)Assists:11by Oregon, SeattleAssists:6Cervante Burrell (Seattle)Turnovers:21by TCUTurnovers:5Adrick McKinney (TCU)Blocks:6by Towson, LSUBlocks:5Robert Nwankwo (Towson)Steals:11by SeattleSteals:5Allen Tate (Seattle)	3-FG Made:	10	by Michigan (10-22)	3-FG Made:	4	Sterling Carter (4-11, Seattle)
FT Att:23by Drake (18-23)FT Att:8on three occasionsFT Made:18by Drake (18-23)FT Made:6Ben Simons (6-6, Drake)FT %:88.9by Md-Eastern Shore (8-9)FT %:*100.0Ben Simons (6-6, Drake)Rebounds:37by Drexel, MiamiRebounds:10Samme Givens (Drexel)Assists:11by Oregon, SeattleAssists:6Cervante Burrell (Seattle)Turnovers:21by TCUTurnovers:5Adrick McKinney (TCU)Blocks:6by Towson, LSUBlocks:5Robert Nwankwo (Towson)Steals:11by SeattleSteals:5Allen Tate (Seattle)	3-FG %:	45.5	by Michigan (10-22)	3-FG%:**	66.7	Andre Jones (2-3, Winthrop)
FT Made:18by Drake (18-23)FT Made:6Ben Simons (6-6, Drake)FT %:88.9by Md-Eastern Shore (8-9)FT %:*100.0Ben Simons (6-6, Drake)Rebounds:37by Drexel, MiamiRebounds:10Samme Givens (Drexel) Kenny Kadji (Miami)Assists:11by Oregon, SeattleAssists:6Cervante Burrell (Seattle)Turnovers:21by TCUTurnovers:5Adrick McKinney (TCU)Blocks:6by Towson, LSUBlocks:5Robert Nwankwo (Towson)Steals:11by SeattleSteals:5Allen Tate (Seattle)						Zack Novak (2-3, Michigan)
FT %:88.9by Md-Eastern Shore (8-9)FT %:*100.0Ben Simons (6-6, Drake)Rebounds:37by Drexel, MiamiRebounds:10Samme Givens (Drexel) Kenny Kadji (Miami)Assists:11by Oregon, SeattleAssists:6Cervante Burrell (Seattle)Turnovers:21by TCUTurnovers:5Adrick McKinney (TCU)Blocks:6by Towson, LSUBlocks:5Robert Nwankwo (Towson)Steals:11by SeattleSteals:5Allen Tate (Seattle)	FT Att:	23	by Drake (18-23)	FT Att:	8	on three occasions
Rebounds:37by Drexel, MiamiRebounds:10Samme Givens (Drexel) Kenny Kadji (Miami)Assists:11by Oregon, SeattleAssists:6Cervante Burrell (Seattle)Turnovers:21by TCUTurnovers:5Adrick McKinney (TCU)Blocks:6by Towson, LSUBlocks:5Robert Nwankwo (Towson)Steals:11by SeattleSteals:5Allen Tate (Seattle)	FT Made:	18	by Drake (18-23)	FT Made:	6	Ben Simons (6-6, Drake)
Assists:11by Oregon, SeattleAssists:6Cervante Burrell (Seattle)Turnovers:21by TCUTurnovers:5Adrick McKinney (TCU)Blocks:6by Towson, LSUBlocks:5Robert Nwankwo (Towson)Steals:11by SeattleSteals:5Allen Tate (Seattle)	FT %:	88.9	by Md-Eastern Shore (8-9)	FT %:*	100.0	Ben Simons (6-6, Drake)
Assists:11by Oregon, SeattleAssists:6Cervante Burrell (Seattle)Turnovers:21by TCUTurnovers:5Adrick McKinney (TCU)Blocks:6by Towson, LSUBlocks:5Robert Nwankwo (Towson)Steals:11by SeattleSteals:5Allen Tate (Seattle)	Rebounds:	37	by Drexel, Miami	Rebounds:	10	Samme Givens (Drexel)
Turnovers:21by TCUTurnovers:5Adrick McKinney (TCU)Blocks:6by Towson, LSUBlocks:5Robert Nwankwo (Towson)Steals:11by SeattleSteals:5Allen Tate (Seattle)						Kenny Kadji (Miami)
Blocks: 6 by Towson, LSU Blocks: 5 Robert Nwankwo (Towson) Steals: 11 by Seattle Steals: 5 Allen Tate (Seattle)	Assists:	11	by Oregon, Seattle	Assists:	6	Cervante Burrell (Seattle)
Steals: 11 by Seattle Steals: 5 Allen Tate (Seattle)	Turnovers:	21	byTCU	Turnovers:	5	Adrick McKinney (TCU)
	Blocks:	6	by Towson, LSU	Blocks:	5	Robert Nwankwo (Towson)
Fouls:29by Seattle	Steals:	11	by Seattle	Steals:	5	Allen Tate (Seattle)
	Fouls:	29	by Seattle			

VIRGINIA AND OPPONENT TEAM LOWS FOR THE 2011-12 SEASON

Virginia			Opponent		
Points:	49	vs. Drexel	Points:	35	by Drexel
FG Att:	38	vs. Drake (20-38)	FG Att:	40	by George Mason (19-40)
FG Made:	14	vs. Drexel (14-39)	FG Made:	13	by South Carolina State (13-51)
FG %:	34.8	vs. Towson (16-46)	FG %:	25.5	by South Carolina State (13-51)
3-FG Att:	5	vs. Drake (0-5)	3-FG Att:	8	by George Mason (2-8)
3-FG Made:	0	vs. Drake (0-5)	3-FG Made:	2	on three occasions
3-FG %:	0.0	vs. Drake (0-5)	3-FG %:	14.3	by Drexel (3-21)
FT Att:	6	vs. Md-Eastern Shore (3-6)	FT Att:	6	by Drexel (4-6)
FT Made:	3	vs. Md-Eastern Shore (3-6)	FT Made:	4	by Drexel (4-6)
					by Michigan (4-7)
FT %:	50.0	vs. Md-Eastern Shore (3-6)	FT %:	35.7	by Oregon (5-14)
Rebounds:	23	vs. Drake	Rebounds:	20	by Winthrop
Assists:	8	vs. Drake	Assists:	3	by Green Bay
Turnovers:	7	vs. Miami	Turnovers:	6	by Oregon
Blocks:	0	at Oregon, at LSU	Blocks:	0	by TCU, Oregon
Steals:	2	vs. Winthrop, at Oregon	Steals:	2	by Towson
Fouls:	11	vs. Md-Eastern Shore	Fouls:	11	by Md-Eastern Shore

*-min 5 made **-min 3 attempts



THE CAVALIERS' RECORD IN 2011-12 WHEN UVa:

leads at halftime	11-0
trails at halftime	
tied at halftime	
goes into overtime	
leads by 10 or more points	
trails by 10 or more points	0-1
shoots 50% or better	6-0
shoots less than 50%	
shoots less than 45%	
shoots less than 40%	
opponent shoots 50% or better	
opponent shoots less than 50%	
opponent shoots less than 45%	
opponent shoots less than 40%	7-0
has higher FG% than opponent	
has lower FG% than opponent	
has same FG% as opponent	
outrebounds its opponent	
is outrebounded by opponent	
has same rebounds as opponent	0-0
has more offensive rebounds than opponent	
has fewer offensive rebounds than opponent	
has same offensive rebounds as opponent	
has fewer turnovers than opponent	11-1
has more turnovers than opponent	1-0
has same turnovers as opponent	
has fewer than 10 turnovers	
opponent has fewer than 10 turnovers	
shoots more FTs than opponent	
shoots fewer FTs than opponent	
shoots the same FTs as opponent	
has game decided by 10 points or less	
has game decided by 10 points or less has game decided by 5 points or less	
scores <60 points	
scores 60-69 points	
scores 70-79 points	
scores 80-89 points	
scores 90+ points	
allows <60 points	
allows 60-69 points	
allows 70-79 points	
allows 80-89 points	
allows 90+ points	
wins the tip	
loses the tip	

VIRGINIA IN ITS 14 WINS:

UVa's FG percentage	
UVa's FT percentage	
UVa's 3FG percentage	
UVa's offensive rebounds/game	9.1 (127)
UVa's rebounds/game	
UVa's rebound margin/game	+6.7 (34.3-27.6)
UVa's assists/game	
UVa's turnovers/game	11.1 (156)
UVa's points/game	
Opponent's FG percentage	
Opponent's points/game	
Opponent's turnovers/game	
Opponent's FT attempts/game	

VIRGINIA IN ITS 1 LOSS:

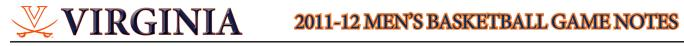
UVa's FG percentage	
UVa's FT percentage	65.5 (19-29)
UVa's 3FG percentage	40.0 (6-15)
UVa's offensive rebounds /game	9.0 (9)
UVa's rebounds/game	
UVa's rebound margin/game	2.0 (28.0-30.0)
UVa's assists/game	11.0 (11)
UVa's turnovers/game	
UVa's points/game	55.0 (55)
Opponent's FG percentage	
Opponent's 3FG percentage	
Opponent's points./game	
Opponent's turnovers/game	21.0 (21)
Opponent's FT attempts/game	

ADDITIONAL TEAM INFORMATION ... Largest halftime lead:

Largest halftime lead: Largest halftime deficit: Largest halftime deficit overcome in a victory: Largest halftime lead surrendered in a loss: Largest deficit overcome in a victory:

Largest lead surrendered in a loss: Largest deficit at any time: Largest lead at any time: Most consecutive points scored: Most consecutive points allowed: 19 vs. Longwood (43-24) 6 vs. TCU (23-29) 2 at Oregon (28-30), at Seattle (36-38)

8 at Seattle (trailed 24-32 @ 5:13, 1st Half) 8 vs. Towson (trailed 2-10 @ 14:36, 1st Half) 5 vs. TCU (led 12-7 @ 12:03, 1st Half) 11 vs. TCU (trailed 17-28 @ 1:56, 1st Half) 40 vs. South Carolina State (led 75-35 @ 0:47, 2nd Half) 24 vs. South Carolina State 14 vs. TCU



VIRGINIA'S LEADING PERFORMERS IN 2011-12 ...

OPPONENT	SCORE	POINTS	REBOUNDS	ASSISTS
South Carolina State	W 75-38	KT Harrell (13)	Mike Scott (15)	Malcolm Brogdon (4)
		Joe Harris (13)		Joe Harris (4)
Winthrop	W 69-48	Mike Scott (18)	Mike Scott (8)	KT Harrell (4)
vs. TCU	L 55-57	Joe Harris (13)	Mike Scott (8)	Jontel Evans (3)
		Mike Scott (13)		Joe Harris (3)
vs. Drexel	W 49-35	Mike Scott (21)	Mike Scott (10)	Three tied (2)
vs. Drake	W 60-52	Joe Harris (18)	Mike Scott (9)	Three tied (2)
Green Bay	W 68-42	Mike Scott (15)	Mike Scott (10)	Jontel Evans (5)
#14 Michigan	W 70-58	Mike Scott (18) Joe Harris (18)	Mike Scott (11)	Sammy Zeglinski (6)
Longwood	W 86-53	Mike Scott (20)	Mike Scott (9) Akil Mitchell (9)	Sammy Zeglinski (7)
George Mason	W 68-48	Sammy Zeglinski (18)	Assane Sene (5) Akil Mitchell (5)	Jontel Evans (4)
at Oregon	W 67-54	Mike Scott (17)	Mike Scott (13)	Jontel Evans (5)
at Seattle	W 83-77	Mike Scott (33)	Mike Scott (14)	Malcolm Brogdon (3) Sammy Zeglinski (3)
Md-Eastern Shore	W 69-42	Mike Scott (17)	Akil Mitchell (9)	Sammy Zeglinski (6)
Towson	W 57-50	Sammy Zeglinski (20)	Joe Harris (7)	Jontel Evans (5)
at LSU	W 57-52	Sammy Zeglinski (17)	Mike Scott (9)	Jontel Evans (5)
Miami	W 52-51	Mike Scott (23)	Mike Scott (8)	Jontel Evans (4)

LED VIRGINIA IN...

'12	'11	'10	'09	'08	Career
10	4	9	2	-	25
4	6				10
3	2	1	1	-	7
1	5				6
-	2	-	-		2
	10 4	10 4 4 6 3 2	10 4 9 4 6 3 2 1	10 4 9 2 4 6	4 6 3 2 1 1 -

REBOUNDING											
	'12	'11	'10	'09	'08	Career					
Scott	12	9	20	13	8	62					
Sene	1	12	3	5		21					
Harris	1	6				7					
Zeglinski	-	-	6	1	-	7					
Akil Mitchell	3	2				5					
Harrell	-	1				1					
Evans	-	-	1			1					

ASSISTS						
	'12	'11	'10	'09	'08	Career
Zeglinski	4	11	11	13	-	39
Evans	8	19	7			34
Scott	2	-	2	3	-	7
Harris	3	2				5
Brogdon	3					3
Harrell	1	1				2
Akil Mitchell	1	1				2



TEAM STAT BREAKDOWN ...

Stat	Overall	ACC	Non-Conf	Home	Road/Neut	Wins	Losses	Last 3	Last 5
Scoring	65.7	52.0	66.6	68.2	61.8	66.4	55.0	55.3	63.6
Орр	50.5	51.0	50.4	47.8	54.5	50.0	57.0	51.0	54.4
FG%	.465	.382	.471	.470	.455	.470	.375	.392	.447
Орр	.380	.353	.382	.365	.403	.376	.442	.410	.395
3FG%	.359	.308	.362	.355	.368	.356	.400	.405	.370
Орр	.270	.294	.268	.275	.263	.263	.385	.283	.290
3s/Game	5.3	4.0	5.4	6.1	4.2	5.3	6.0	5.7	5.4
Орр	4.3	5.0	4.3	4.3	4.3	4.3	5.0	5.0	5.4
FT%	.728	.600	.732	.704	.759	.735	.655	.673	.677
Орр	.644	.769	.635	.613	.687	.627	.824	.645	.709
FTs/Game	15.7	6.0	16.4	14.6	17.3	15.4	19.0	11.0	12.6
Орр	8.7	10.0	8.6	8.1	.9.5	8.3	14.0	6.7	7.8
FTA/Game	21.5	10.0	22.4	20.7	22.8	21.0	29.0	16.3	18.6
Орр	13.5	13.0	13.5	13.2	13.8	13.2	17.0	10.3	11.0
Rebs	33.9	33.0	33.9	36.0	30.7	34.3	28.0	32.3	33.8
Орр	27.7	37.0	27.1	26.9	29.0	27.6	30.0	30.7	30.6
Off Rebs	9.1	11.0	8.9	9.9	7.8	9.1	9.0	11.0	10.8
Орр	7.9	13.0	7.5	6.8	9.5	8.0	6.0	8.7	10.0
Asst/Game	12.8	10.0	13.0	14.3	10.5	12.9	11.0	10.0	12.8
Орр	6.7	5.0	6.9	5.4	8.7	6.6	8.0	6.7	7.0
TO/Game	11.7	7.0	12.0	10.6	13.3	11.1	19.0	10.7	11.2
Орр	14.0	12.0	14.1	13.7	14.5	13.5	21.0	13.7	13.4
Asst/TO	1.10	1.43	1.08	1.36	0.79	1.16	0.58	0.94	1.14
Орр	0.48	0.42	0.48	0.40	0.60	0.49	0.38	0.49	0.52
Blk/Game	2.9	1.0	3.0	3.9	1.3	3.0	1.0	1.0	2.0
Орр	1.9	1.0	2.0	2.1	1.7	2.1	0.0	4.3	3.0
Stl/Game	6.9	5.0	7.1	7.0	6.8	6.9	7.0	8.0	6.8
Орр	5.6	4.0	5.7	5.3	6.0	5.8	3.0	3.7	5.0

2011-12 Virginia Basketball Virginia Season Schedule/Results & Leaders (as of Jan 07, 2012) All games

RECORD:	OVERALL	HOME AWAY NEUTRAL		NEUTRAL		
ALL GAMES	14-1	9-0		3-0	2-1	
CONFERENCE		1-0		0-0	0-0	
NON-CONFER	RENCE 13-1	8-0		3-0	2-1	
Date	Opponent		Score	Att.	High Points	High Rebounds
11/13/11	SOUTH CAROLINA STATE	W	75-38	8954	(13)Joe Harris	(15)Mike Scott
					(13)KT Harrell	
11/15/11	WINTHROP	W	69-48	7983	(18)Mike Scott	(8)Mike Scott
11/18/11	#vs TCU		55-57	L	(13)Mike Scott	(8)Mike Scott
					(13)Joe Harris	
11/19/11	#vs Drexel	W	49-35		(21)Mike Scott	(10)Mike Scott
11/21/11	#vs Drake	W	60-52	2322	(18)Joe Harris	(9)Mike Scott
11/25/11	GREEN BAY	W	68-42	9113	(15)Mike Scott	(10)Mike Scott
11/29/11	MICHIGAN	W	70-58	10564	(18)Mike Scott	(11)Mike Scott
					(18)Joe Harris	
12/03/11	LONGWOOD	W	86-53	8352	(20)Mike Scott	(9)Mike Scott
						(9)Akil Mitchell
12/06/11	GEORGE MASON	W	68-48	8954	(18)Sammy Zeglinski	(5)Assane Sene
						(5)Akil Mitchell
12/18/11	at Oregon	W	67-54	8750	(17)Mike Scott	(13)Mike Scott
12/21/11	at Seattle University	W	83-77	3541	(33)Mike Scott	(14)Mike Scott
12/27/11	MD-EASTERN SHORE	W	69-42	8661	(17)Mike Scott	(9)Akil Mitchell
12/30/11	TOWSON	W	57-50	8751	(20)Sammy Zeglinski	(7)Joe Harris
01/02/12	at LSU	W	57-52	8810	(17)Sammy Zeglinski	(9)Mike Scott
01/07/12	*MIAMI	W	52-51	11283	(23)Mike Scott	(8)Mike Scott

* = Conference game# - Paradise Jam (St. Thomas, USVI)

Attendance Summary	Games	Attend	Avg/Game
Home	9	82615	9179
Away	3	21101	7034
Neutral	3	2322	774
Total	15	106038	7069

2011-12 Virginia Basketball Virginia Points-Rebounds-Assists (as of Jan 07, 2012) All games

				00	01	02	05	11	12	13
Opponent	Date	Score		BROWMAN,DO	EVANS, JONT	JESPERSON,	SENE,ASSAN	VOZENILEK,	HARRIS, JOE	ZEGLINSKI,
SOUTH CAROLINA STATE	11/13/11	75-38	W	3-1-0	8-3-3	DNP	7-5-0	0-0-0	13-6-4	DNP
WINTHROP	11/15/11	69-48	W	0-0-0	17-2-1	DNP	10-3-0	DNP	6-2-2	DNP
vs TCU	11/18/11	55-57	L	DNP	3-2-3	DNP	5-4-0	DNP	13-6-3	6-0-1
vs Drexel	11/19/11	49-35	W	DNP	0-2-2	DNP	4-5-1	DNP	12-1-1	8-5-0
vs Drake	11/21/11	60-52	W	DNP	1-0-1	DNP	7-1-0	DNP	18-1-2	4-3-1
GREEN BAY	11/25/11	68-42	W	0-0-0	7-0-5	DNP	8-4-0	1-0-0	8-6-1	2-1-1
MICHIGAN	11/29/11	70-58	W	DNP	7-2-4	DNP	0-4-1	DNP	18-7-0	11-1-6
LONGWOOD	12/03/11	86-53	W	2-0-1	4-1-4	DNP	9-5-0	0-0-0	13-1-1	14-5-7
GEORGE MASON	12/06/11	68-48	W	DNP	11-3-4	DNP	5-5-1	DNP	11-4-2	18-2-1
at Oregon	12/18/11	67-54	W	DNP	12-4-5	DNP	4-5-1	DNP	15-5-0	9-3-4
at Seattle University	12/21/11	83-77	W	DNP	8-2-2	DNP	3-3-0	DNP	14-1-2	11-3-3
MD-EASTERN SHORE	12/27/11	69-42	W	3-0-0	2-2-4	5-0-0	4-3-1	0-0-0	10-2-3	3-2-6
TOWSON	12/30/11	57-50	W	DNP	0-0-5	0-0-0	3-5-0	DNP	17-7-0	20-5-2
at LSU	01/02/12	57-52	W	DNP	4-2-5	0-0-0	4-2-1	DNP	14-5-2	17-2-1
MIAMI	01/07/12	52-51	W	DNP	6-2-4	2-0-0	3-2-0	DNP	3-2-0	6-2-2
				21	22	23	25	30	32	
Opponent	Date	Score		MITCHELL,A	BROGDON,MA	SCOTT,MIKE	MITCHELL,A	ROGERS,THO	ATKINS,DAR	
SOUTH CAROLINA STATE		75-38	W	0-0-0	9-2-4	8-15-2	8-2-0	0-0-1	DNP	
WINTHROP	11/15/11	69-48	W	DNP	8-3-3	18-8-0	2-7-3	DNP	DNP	
vs TCU	11/18/11	55-57	L	DNP	6-1-0	13-8-2	0-2-1	DNP	DNP	
vs Drexel	11/19/11	49-35	W	DNP	2-3-0	21-10-2	0-0-2	DNP	DNP	
vs Drake	11/21/11	60-52	W	DNP	8-5-2	14-9-2	6-3-0	DNP	DNP	
GREEN BAY	11/25/11	68-42	W	DNP	2-4-3	15-10-0	8-5-0	0-1-0	2-3-0	
MICHIGAN	11/29/11	70-58	W	DNP	16-5-1	18-11-3	0-2-1	DNP	0-1-0	
LONGWOOD	12/03/11	86-53	W	0-0-0	6-3-2	20-9-4	5-9-0	0-0-0	8-5-0	
GEORGE MASON	12/06/11	68-48	W	DNP	7-1-0	11-2-1	4-5-1	DNP	0-0-0	
at Oregon	12/18/11	67-54	W	DNP	9-6-1	17-13-1	1-1-0	DNP	0-1-0	
at Seattle University	12/21/11	83-77	W	DNP	10-0-3	33-14-2	1-0-0	DNP	3-3-0	
MD-EASTERN SHORE	12/27/11	69-42	W	DNP	3-4-4	17-6-2	9-9-1	0-0-0	13-7-1	

9-5-1

2-2-0

5-4-2

7-2-1

12-9-2

23-8-1

1-3-0

4-2-0

0-7-1

DNP

DNP

DNP

0-2-0

4-3-0

0-1-0

TOWSON

at LSU

MIAMI

12/30/11

01/02/12

01/07/12

57-50 w

57-52 w

52-51 w

DNP

DNP

DNP

2011-12 Virginia Basketball Virginia Team Game-by-Game Comparison (as of Jan 07, 2012) All games

Opponent	1st	2nd	Score	Mar	Total FG	FG Pct	3-Pointers	3FG Pct	Free Throws	FT Pct	Rebo	unds	Assist	T/Over	Block	Steal	Fouls
SOUTH CAROLINA STATE	33/18 4	12/20	75-38	+37	25-51/13-51	.490/.255	8-19/3-16	.421/.188	17-23/9-20	.739/.450	44/29	+15	18/6	14/15	2/3	9/7	17/21
WINTHROP	25/22 4	14/26	69-48	+21	22-46/17-42	.478/.405	6-18/5-13	.333/.385	19-19/9-19	1000/.474	33/20	+13	13/5	9/10	3/2	2/3	16/18
TCU	23/29 3	32/28	55-57	(2)	15-40/19-43	.375/.442	6-15/5-13	.400/.385	19-29/14-17	.655/.824	28/30	(2)	11/8	19/21	1/0	7/3	18/23
Drexel	28/14 2	21/21	49-35	+14	14-39/14-54	.359/.259	3-12/3-21	.250/.143	18-21/4-6	.857/.667	31/37	(6)	9/6	8/14	4/2	5/4	16/20
Drake	26/15 3	34/37	60-52	+8	20-38/16-41	.526/.390	0-5/2-10	.000/.200	20-23/18-23	.870/.783	23/24	(1)	8/6	16/16	1/1	10/9	21/20
GREEN BAY	33/23 3	35/19	68-42	+26	23-45/15-50	.511/.300	2-8/2-11	.250/.182	20-29/10-12	.690/.833	37/26	+11	11/3	13/15	7/1	7/9	18/22
MICHIGAN	24/23 4	16/35	70-58	+12	22-53/22-50	.415/.440	9-25/10-22	.360/.455	17-22/4-7	.773/.571	36/26	+10	16/8	8/11	3/3	7/5	12/20
LONGWOOD	43/24 4	13/29	86-53	+33	29-56/20-53	.518/.377	6-19/3-19	.316/.158	22-34/10-13	.647/.769	44/23	+21	20/7	10/15	5/1	11/7	13/21
GEORGE MASON	33/22 3	35/26	68-48	+20	26-43/19-40	.605/.475	7-14/2-8	.500/.250	9-17/8-16	.529/.500	24/23	+1	10/6	14/20	7/1	10/8	17/17
Oregon	28/30 3	39/24	67-54	+13	25-55/23-54	.455/.426	6-15/3-15	.400/.200	11-13/5-14	.846/.357	39/25	+14	12/11	8/6	0/0	2/4	19/14
Seattle University	36/38 4	17/39	83-77	+6	26-47/29-63	.553/.460	4-11/8-22	.364/.364	27-38/11-15	.711/.733	31/32	(1)	12/11	14/14	2/1	5/11	17/29
MD-EASTERN SHORE	30/20 3	39/22	69-42	+27	30-60/15-54	.500/.278	6-20/4-18	.300/.222	3-6/8-9	.500/.889	41/29	+12	22/4	10/12	5/1	5/3	11/11
TOWSON	24/16 3	33/34	57-50	+7	16-46/20-45	.348/.444	7-19/5-18	.368/.278	18-26/5-10	.692/.500	32/29	+3	9/5	10/13	2/6	7/2	12/20
LSU	26/26 3	31/26	57-52	+5	21-47/21-48	.447/.438	6-10/5-18	.600/.278	9-13/5-8	.692/.625	32/26	+6	11/10	15/16	0/6	12/5	14/16
MIAMI	26/17 2	26/34	52-51	+1	21-55/18-51	.382/.353	4-13/5-17	.308/.294	6-10/10-13	.600/.769	33/37	(4)	10/5	7/12	1/1	5/4	15/14

Note: Game totals are displayed in the format TEAM/OPPONENT for each category

2011-12 Virginia Basketball Virginia Game-by-Game Highs (as of Jan 07, 2012) All games

Opponent	Date	Score	Points	Rebounds	Assists	Steals	Blocked shots
SOUTH CAROLINA STATE	11/13/11	75-38	13-KT Harrell	15-Mike Scott	4-Joe Harris	2-Doug Browman	1-Angus Mitchell
			Joe Harris		Malcolm Brogdon	KT Harrell	Jontel Evans
WINTHROP	11/15/11	69-48	18-Mike Scott	8-Mike Scott	4-KT Harrell	1-Jontel Evans	1-Mike Scott
						Malcolm Brogdon	Assane Sene Akil Mitchell
vs TCU	11/18/11	55-57	13-Joe Harris Mike Scott	8-Mike Scott	3-Jontel Evans Joe Harris	3-Mike Scott	1-KT Harrell
vs Drexel	11/19/11	49-35	21-Mike Scott	10-Mike Scott	2-Jontel Evans Akil Mitchell Mike Scott	2-Sammy Zeglinski	4-Assane Sene
vs Drake	11/21/11	60-52	18-Joe Harris	9-Mike Scott	2-Malcolm Brogdon Mike Scott Joe Harris	3-Assane Sene Sammy Zeglinski	1-KT Harrell
GREEN BAY	11/25/11	68-42	15-Mike Scott	10-Mike Scott	5-Jontel Evans	2-Sammy Zeglinski	2-Malcolm Brogdon
MICHIGAN	11/29/11	70-58	18-Joe Harris Mike Scott	11-Mike Scott	6-Sammy Zeglinski	4-Joe Harris	1-Assane Sene Mike Scott Joe Harris
LONGWOOD	12/03/11	86-53	20-Mike Scott	9-Akil Mitchell Mike Scott	7-Sammy Zeglinski	3-Sammy Zeglinski Jontel Evans	3-Darion Atkins
GEORGE MASON	12/06/11	68-48	18-Sammy Zeglinski	5-Akil Mitchell Assane Sene	4-Jontel Evans	4-Sammy Zeglinski	4-Assane Sene
at Oregon	12/18/11	67-54	17-Mike Scott	13-Mike Scott	5-Jontel Evans	1-Joe Harris Jontel Evans	None
at Seattle University	12/21/11	83-77	33-Mike Scott	14-Mike Scott	3-Sammy Zeglinski Malcolm Brogdon	2-Jontel Evans Joe Harris	1-Mike Scott Assane Sene
MD-EASTERN SHORE	12/27/11	69-42	17-Mike Scott	9-Akil Mitchell	6-Sammy Zeglinski	4-Jontel Evans	2-Joe Harris Darion Atkins
TOWSON	12/30/11	57-50	20-Sammy Zeglinski	7-Joe Harris	5-Jontel Evans	2-Sammy Zeglinski	1-Assane Sene Akil Mitchell
at LSU	01/02/12	57-52	17-Sammy Zeglinski	9-Mike Scott	5-Jontel Evans	3-Sammy Zeglinski Jontel Evans	None
MIAMI	01/07/12	52-51	23-Mike Scott	8-Mike Scott	4-Jontel Evans	2-Jontel Evans	1-Darion Atkins

2011-12 Virginia Basketball Virginia Team Game-by-Game (as of Jan 07, 2012) All games

TEAM STATISTICS

				Total		3-Point	ers	Free th	rows		Rebou	nds								
Opponent	Date	Score		fg-fga	pct	3fg-fga	pct	ft-fta	pct	off	def	tot	avg	pf	а	t/o	blk	stl	pts	avg
SOUTH CAROLINA STAT	11/13/11	75-38	W	25-51	.490	8-19	.421	17-23	.739	10	34	44	44.0	17	18	14	2	9	75	75.0
WINTHROP	11/15/11	69-48	W	22-46	.478	6-18	.333	19-19	1.000	6	27	33	38.5	16	13	9	3	2	69	72.0
vs TCU	11/18/11	55-57	L	15-40	.375	6-15	.400	19-29	.655	9	19	28	35.0	18	11	19	1	7	55	66.3
vs Drexel	11/19/11	49-35	W	14-39	.359	3-12	.250	18-21	.857	5	26	31	34.0	16	9	8	4	5	49	62.0
vs Drake	11/21/11	60-52	W	20-38	.526	0-5	.000	20-23	.870	5	18	23	31.8	21	8	16	1	10	60	61.6
GREEN BAY	11/25/11	68-42	W	23-45	.511	2-8	.250	20-29	.690	9	28	37	32.7	18	11	13	7	7	68	62.7
MICHIGAN	11/29/11	70-58	W	22-53	.415	9-25	.360	17-22	.773	10	26	36	33.1	12	16	8	3	7	70	63.7
LONGWOOD	12/03/11	86-53	W	29-56	.518	6-19	.316	22-34	.647	13	31	44	34.5	13	20	10	5	11	86	66.5
GEORGE MASON	12/06/11	68-48	W	26-43	.605	7-14	.500	9-17	.529	6	18	24	33.3	17	10	14	7	10	68	66.7
at Oregon	12/18/11	67-54	W	25-55	.455	6-15	.400	11-13	.846	9	30	39	33.9	19	12	8	0	2	67	66.7
at Seattle University	12/21/11	83-77	W	26-47	.553	4-11	.364	27-38	.711	10	21	31	33.6	17	12	14	2	5	83	68.2
MD-EASTERN SHORE	12/27/11	69-42	W	30-60	.500	6-20	.300	3-6	.500	11	30	41	34.2	11	22	10	5	5	69	68.2
TOWSON	12/30/11	57-50	W	16-46	.348	7-19	.368	18-26	.692	13	19	32	34.1	12	9	10	2	7	57	67.4
at LSU	01/02/12	57-52	W	21-47	.447	6-10	.600	9-13	.692	9	23	32	33.9	14	11	15	0	12	57	66.6
MIAMI	01/07/12	52-51	W	21-55	.382	4-13	.308	6-10	.600	11	22	33	33.9	15	10	7	1	5	52	65.7
Virginia		985		335-721	.465	80-223	.359	235-323	.728	136	372	508	33.9	236	192	175	43	104	985	65.7
Opponents		757		281-739	.380	65-241	.270	130-202	.644	118	298	416	27.7	286	101	210	29	84	757	50.5

Games played: 15 Points/game: 65.7 FG Pct: 46.5 3FG Pct: 35.9 FT Pct: 72.8 Rebounds/game: 33.9 Assists/game: 12.8 Turnovers/game: 11.7 Assist/turnover ratio: 1.1 Steals/game: 6.9 Blocks/game: 2.9

2011-12 Virginia Basketball Virginia Overall Team Statistics (as of Jan 07, 2012) All games

TEAM STATISTICS	VA	OPP
SCORING	985	757
Points per game	65.7	50.5
Scoring margin	+15.2	-
FIELD GOALS-ATT	335-721	281-739
Field goal pct	.465	.380
3 POINT FG-ATT	80-223	65-241
3-point FG pct	.359	.270
3-pt FG made per game	5.3	4.3
FREE THROWS-ATT	235-323	130-202
Free throw pct	.728	.644
F-Throws made per game	15.7	8.7
REBOUNDS	508	416
Rebounds per game	33.9	27.7
Rebounding margin	+6.1	-
ASSISTS	192	101
Assists per game	12.8	6.7
TURNOVERS	175	210
Turnovers per game	11.7	14.0
Turnover margin	+2.3	-
Assist/turnover ratio	1.1	0.5
STEALS	104	84
Steals per game	6.9	5.6
BLOCKS	43	29
Blocks per game	2.9	1.9
WINNING STREAK	12	-
Home win streak	9	-
ATTENDANCE	82615	23423
Home games-Avg/Game	9-9179	3-7034
Neutral site-Avg/Game	-	3-774

Score by Periods	1st	2nd	Totals
Virginia	438	547	985
Opponents	337	420	757

2011-12 Virginia Basketball Virginia Season Box Score (as of Jan 07, 2012) Conference games

RECORD:	OVERALL	HOME	AWAY	NEUTRAL
ALL GAMES	1-0	1-0	0-0	0-0
CONFERENCE	1-0	1-0	0-0	0-0
NON-CONFERENCE	0-0	0-0	0-0	0-0

					Tota		3-Poi	nt	F-Thro	w	I	Rebou	nds									
##	Player	gp-gs	min	avg	fg-fga	fg%	3fg-fga	3fg%	ft-fta	ft%	off	def	tot	avg	pf	dq	а	to	blk	stl	pts	avg
23	Mike Scott	1-1	33	33.0	9-20	.450	0-1	.000	5-7	.714	3	5	8	8.0	2	0	1	0	0	1	23	23.0
13	Sammy Zeglinski	1-1	35	35.0	2-8	.250	2-7	.286	0-0	.000	0	2	2	2.0	1	0	2	0	0	0	6	6.0
01	Jontel Evans	1-1	30	30.0	3-7	.429	0-1	.000	0-0	.000	1	1	2	2.0	3	0	4	2	0	2	6	6.0
22	Malcolm Brogdon	1-0	21	21.0	2-5	.400	1-1	1.000	0-0	.000	2	2	4	4.0	1	0	2	2	0	0	5	5.0
32	Darion Atkins	1-0	9	9.0	2-2	1.000	0-0	.000	0-0	.000	1	2	3	3.0	1	0	0	0	1	0	4	4.0
05	Assane Sene	1-1	24	24.0	1-3	.333	0-0	.000	1-2	.500	1	1	2	2.0	3	0	0	0	0	0	3	3.0
12	Joe Harris	1-1	29	29.0	1-5	.200	1-2	.500	0-1	.000	0	2	2	2.0	3	0	0	3	0	1	3	3.0
02	Paul Jesperson	1-0	4	4.0	1-2	.500	0-1	.000	0-0	.000	0	0	0	0.0	0	0	0	0	0	0	2	2.0
25	Akil Mitchell	1-0	15	15.0	0-3	.000	0-0	.000	0-0	.000	2	5	7	7.0	1	0	1	0	0	1	0	0.0
	Team										1	2	3									
	Total	1	200		21-55	.382	4-13	.308	6-10	.600	11	22	33	33.0	15	0	10	7	1	5	52	52.0
	Opponents	1	200		18-51	.353	5-17	.294	10-13	.769	13	24	37	37.0	14	0	5	12	1	4	51	51.0

Score by Periods	1st	2nd	Totals
Virginia	26	26	52
Opponents	17	34	51

2011-12 Virginia Basketball Virginia Season Box Score (as of Jan 07, 2012) All games

RECORD:	OVERALL	HOME	AWAY	NEUTRAL
ALL GAMES	14-1	9-0	3-0	2-1
CONFERENCE	1-0	1-0	0-0	0-0
NON-CONFERENCE	13-1	8-0	3-0	2-1

					Total		3-Poi	nt	F-Thro	w		Rebou	inds									
##	Player	gp-gs	min	avg	fg-fga	fg%	3fg-fga	3fg%	ft-fta	ft%	off	def	tot	avg	pf	dq	а	to	blk	stl	pts	avg
23	Mike Scott	15-15	440	29.3	87-146	.596	3-8	.375	70-88	.795	44	90	134	8.9	28	0	25	29	4	11	247	16.5
12	Joe Harris	15-15	457	30.5	60-132	.455	23-64	.359	42-51	.824	9	47	56	3.7	26	0	23	20	3	15	185	12.3
13	Sammy Zeglinski	13-10	379	29.2	41-99	.414	31-74	.419	16-20	.800	3	31	34	2.6	19	0	35	18	1	22	129	9.9
22	Malcolm Brogdon	15-0	314	20.9	30-84	.357	13-37	.351	29-35	.829	9	39	48	3.2	19	0	26	27	2	5	102	6.8
01	Jontel Evans	15-15	429	28.6	35-72	.486	3-6	.500	17-25	.680	4	23	27	1.8	32	0	52	34	3	26	90	6.0
05	Assane Sene	15-15	319	21.3	27-56	.482	0-0	.000	22-33	.667	20	36	56	3.7	45	0	6	16	14	6	76	5.1
24	KT Harrell	11-5	208	18.9	17-54	.315	4-21	.190	14-20	.700	0	11	11	1.0	10	0	10	13	4	6	52	4.7
25	Akil Mitchell	15-0	267	17.8	20-40	.500	0-0	.000	9-22	.409	13	44	57	3.8	29	0	10	9	5	6	49	3.3
32	Darion Atkins	10-0	87	8.7	12-17	.706	0-0	.000	6-11	.545	10	16	26	2.6	10	0	1	1	6	4	30	3.0
02	Paul Jesperson	4-0	23	5.8	3-8	.375	1-5	.200	0-0	.000	0	0	0	0.0	2	0	0	2	0	0	7	1.8
00	Doug Browman	5-0	18	3.6	3-5	.600	2-4	.500	0-0	.000	0	1	1	0.2	6	0	1	0	0	3	8	1.6
34	James Johnson	6-0	37	6.2	0-3	.000	0-0	.000	9-16	.563	2	6	8	1.3	8	0	2	3	0	0	9	1.5
11	Rob Vozenilek	4-0	9	2.3	0-1	.000	0-0	.000	1-2	.500	0	0	0	0.0	0	0	0	0	0	0	1	0.3
21	Angus Mitchell	2-0	2	1.0	0-0	.000	0-0	.000	0-0	.000	0	0	0	0.0	0	0	0	0	1	0	0	0.0
30	Thomas Rogers	4-0	11	2.8	0-4	.000	0-4	.000	0-0	.000	0	1	1	0.3	2	0	1	1	0	0	0	0.0
	Team										22	27	49					2				
	Total	15	3000		335-721	.465	80-223	.359	235-323	.728	136	372	508	33.9	236	0	192	175	43	104	985	65.7
	Opponents	15	3000		281-739	.380	65-241	.270	130-202	.644	118	298	416	27.7	286	7	101	210	29	84	757	50.5

Score by Periods	1st	2nd	Totals
Virginia	438	547	985
Opponents	337	420	757