

2011-12 CAVALIER MEN'S BASKETBALL GAME NOTES

2011-12 Schedule/Results

11/13 11/15 11/18 11/19 11/21 11/25 11/29 12/3 12/6 12/18	SC STATE WINTHROP vs. TCU ¹ vs. Drexel ¹ vs. Drake ¹ GREEN BAY #14 MICHIGAN ² LONGWOOD GEORGE MASON	[ESPN3] [RSN^] [ESPNU] [ESPN2^] [RSN^] [ESPN3] [ESN]	W 75-38 W 69-48 L 55-57 W 49-35 W 60-52 W 68-42 W 70-58 W 86-53 W 68-48 W 67-54
12/18 12/21 12/27	at Oregon at Seattle [ROO MD-EASTERN SHO I	T Sports NW]	W 83-77 W 69-42
12/30 1/2 1/7 1/12 1/19 1/22 1/26 1/28	TOWSON at LSU MIAMI * at #8 Duke * at Georgia Tech * VIRGINIA TECH * BOSTON COLLEGE at NC State *	[ESPN2^]	W 57-50 W 57-52 W 52-51 L 58-61 W 70-38 L 45-47 W 66-49 W 61-60
1/31 2/4 2/8 2/11 2/14 2/18 2/21 2/25 3/1 3/4 3/8-11	CLEMSON * at #21 Florida State WAKE FOREST * at North Carolina * at Clemson * MARYLAND * at Virginia Tech * N. CAROLINA * [ESI FLORIDA ST. * [ESI at Maryland * at ACC Tournament	[RSN] [ACCN%^] [ESPNU] [ACCN%^] [ESPNU] [ESPNU] PN/ESPN2^] [ACCN^]	7:00 pm 1:00 pm 1:00 pm 7:00 pm 1:00 pm 9:00 pm 4:00 pm 7:00 pm 2:00 pm

* ACC game 1 Paradise Jam; St. Thomas, U.S. Virgin Islands 2 Big Ten/ACC Challenge

[ACCDN] – ACC Digital Network [ACCN] – ACC Network (% denotes split broadcast) [RSN] – Regional Sports Networks

 \wedge also available online on ESPN3

All Times Eastern Rankings are Associated Press

Game #21 • January 31, 2012

John Paul Jones Arena • Charlottesville, Va.



***16/18 Virginia Cavaliers** (17-3, 4-2 ACC)

vs. Clemson Tigers (11-9, 3-3 ACC)

ESPN2	Mike Patrick, Len Elmore	also available on:	ESPN 3
	Dave Koehn, Ted Jeffries		

TONIGHT'S GAME

- Virginia hosts Clemson in the team's 100th game at John Paul Jones Arena
- The Cavaliers look for their 11th home win of the season
- With a win tonight, UVa will have at least 18 wins at the end of January for the first time since 1981-82 (20 wins through January)

SERIES HISTORY

- UVa leads 67-50 (UVa leads 40-16 in Charlottesville, 2-1 at JPJA)
- The home team was won the last four meetings in the series
- Last season Virginia won the only meeting, 49-47, at John Paul Jones Arena

STRONG START TO THE SEASON

- The Cavaliers' 17-3 record is their best start to a season since going 27-3 to open the 1982-83 season
- Virginia won 13 non-conference regular-season games this season, its most since winning 14 non-conference regular-season games in 1990-91

LAST TIME OUT

- Virginia won 61-60 at NC State on Saturday
- It was the Cavaliers' fifth true road win of the season, their most since 2000-01
- Mike Scott scored 18 points to lead UVa, the fifth time in six ACC games he has scored at least 18 points

SHOOT TO WIN

- Virginia has shot under 40% from the field in each of its three losses this season
- The Cavaliers are 14-0 this season when shooting over 40% from the field
- \bullet Dating back to last season, UVa has won 17 straight games when shooting over 40% from the floor

Possible Starting Lineup

G ∙Cai	1 reer-higł	Jontel Evans 17 points vs. Winthrop	Jr.	6.1 ppg	1.9 rpg	3.5 apg
G ∙Sco	12 bred in de	Joe Harris ouble figures in 16 of 20 ga	So. mes this s	12.3 ppg	4.2 rbg	1.6 apg
G • 5th		Sammy Zeglinski history with 180 career 3-p	Sr. ointers	9.1 ppg	3.0 rbg	2.6 apg
F • AC	23 Cactive	Mike Scott leader in points, rebounds	Sr. and doub	16.7 ppg	8.3 rbg	1.6 apg
F	25 reer-hia	Akil Mitchell h 10 points vs. Boston Colle	So.	3.8 ppg	3.9 rbg	0.8 apg

Virginia Athletics Media Relations •154 John Paul Jones Arena, PO Box 400853, Charlottesville, VA 22904 • Office: (434) 982-5500 • Fax: (434) 982-5525

Office: (434) 982-5530 Office: (434) 982-5535

) 982-5530 Cell: (434) 981-4942) 982-5535 Cell: (434) 825-5241



National Rankings

ASS	SOCIATED PRESS	-
1.	Kentucky	21-1
2.	Syracuse	22-1
3.	Ohio State	19-3
4.	Missouri	19-2
5.		18-3
б.	Baylor	19-2
7.	Duke	18-3
8.		17-4
9.		17-4
10.		21-0
11.		20-3
	Florida	17-4
13.	Creighton	20-2
14.	Georgetown	16-4
15.		18-4
	VIRGINIA	17-3
17.	San Diego State	18-3
	Saint Mary's	21-2
	Wisconsin	17-5
20.	Indiana	17-5
21.	Florida State	14-6
22.		17-5
23.	Michigan	16-6
24.		17-3
25.	Vanderbilt	16-5

Receiving Votes: Harvard, Louisville, Kansas State, West Virginia, Wichita State, Nevada, Notre Dame, Southern Miss, Iowa State, Long Beach State, Iona, Connecticut, Illinois.

ESPN/USA TODAY COACHES

LJF	N/OSA TODAT COACHES	
1.	Kentucky	21-1
2.	Syracuse	22-1
3.	Ohio State	19-3
4.	Missouri	19-2
5.	Duke	18-3
б.	Baylor	19-2
	North Carolina	18-3
8.	Kansas	17-4
9.	Murray State	21-0
10.		17-4
11.	Florida	17-4
	Creighton	20-2
13.	UNLV	20-3
14.	Georgetown	16-4
15.	Marquette	18-4
	Saint Mary's	21-2
	San Diego State	18-3
	VIRGINIA	17-3
19.	Mississippi State	17-5
20.	Indiana	17-5
	Wisconsin	17-5
22.	Michigan	16-6
	Harvard	18-2
24.	Florida State	14-6
25.	Louisville	17-5

Receiving Votes: Gonzaga, Vanderbilt, Connecticut, Nevada, Kansas State, Iowa State, Middle Tennessee, Wichita State, West Virginia, New Mexico, Southern Miss, Long Beach State, California, Temple, Notre Dame.

2011-12 Opponents in Bold

2011-12 MEN'S BASKETBALL GAME NOTES

HOOS RANKED

- Virginia is ranked No. 16 this week in The Associated Press Top 25
- It marks the first time Virginia has been in the AP poll in seven consecutive weeks since the 2001-02 season
- Virginia's No. 15 AP ranking on Jan. 16 was its highest since Feb. 11, 2002 (No. 15)
- UVa is ranked No. 18 this week in the ESPN/USA Today Coaches Poll

CAVALIERS GET DEFENSIVE

- Virginia is second in the nation in scoring defense at 50.6 ppg (as of 1/30)
- UVa is second in the nation in points allowed per possession (0.83) and is 18th nationally in field goal percentage defense (38.8%)
- Virginia leads the nation in fewest assists/game allowed (7.3) and ranks fourth nationally in opponents' assist-to-turnover ratio (0.55)
- The Cavaliers held each of their first 10 opponents under 60 points, their longest streak since 17 straight games from the end of the 1947-48 season (last eight games) to the start of the 1948-49 season (first nine games)
- It is the third-longest streak in ACC history (longest in the shot clock era)
- Virginia held Drexel to 35 points, the second lowest scoring total by a UVa opponent in the shot clock era
- South Carolina State's 25.5% shooting (13-51) was the lowest percentage allowed by UVa since Liberty shot 22.6% (12-53) against UVa in the 2005-06 season opener
- Virginia has held four opponents under 30% shooting this season (only accomplished the feat twice in the previous three seasons combined)

• It is the first time UVa has held multiple opponents under 30% shooting in the same season since 2005-06 (three times)

HOLDING FOES UNDER 50

- Virginia has held nine opponents this season under 50 points
- It has accomplished the feat 16 times in the Tony Bennett era
- The nine games of holding opponents under 50 points are the most for the
- Cavaliers in a season since holding nine opponents under 50 points in 1981-82

• The Cavaliers held three consecutive ACC opponents under 50 points (Georgia Tech, Virginia Tech, Boston College), marking the first time in the shot clock era (second overall) an ACC team has held three consecutive conference opponents under 50 points (UNC accomplished the feat in the '82 ACC Tournament)

ONE AND DONE

- Virginia ranks fifth nationally in defensive rebounding percentage at 76.0%
- The Cavaliers have allowed points on just 43.0 percent of their opponents' possessions this season (third nationally)
- Opponents are averaging 6.7 second chance points a game this season
- UVa has held 17 of 20 opponents to single digit second chance points
- Virginia has held two opponents (Longwood, Virginia Tech¹) to zero second chance points

CLOSE LOSSES

- All three of Virginia's losses this season have been by a single possession, and in two of the games the Cavaliers had the final shot to win or tie
- Virginia's 2.3 point average margin of loss ranks second nationally (Kentucky-1.0)
- In the 57-55 loss to TCU in the Paradise Jam, Joe Harris' 3-pointer to win the game missed as time expired
- In the 61-58 loss at Duke, Mike Scott and Jontel Evans each had opportunities from 3-point range in the closing seconds to force overtime

70 IS A MAGIC NUMBER

- Under Tony Bennett, Virginia is 23-2 when scoring at least 70 points
- The Cavaliers are 25-32 over the past three seasons when scoring under 70 points



THEY CALL THEM FREE THROWS FOR A REASON

• UVa set a school record by going 19-for-19 from the free throw line against Winthrop

• The previous school record was 16-for-16 against South Carolina on Jan. 8, 1965

• It was the best free throw performance by an ACC team since Wake Forest shot an ACC-record 32-for-32 against North Carolina in 2005

• Virginia also went perfect from the line (8-8) vs. Boston College

• It is the first time since 1987-88 that UVa has had two perfect games from the line in the same season

SCOTT ON WOODEN AWARD MIDSEASON LIST

• Mike Scott is one of 25 players on the Wooden Award Midseason Top 25 List

• He is the first Cavalier to be named to the list since Sean Singletary in 2007-08

SCOTT NAMED ACC PLAYER OF THE WEEK THREE TIMES

 Mike Scott leads the league with three ACC Player of the Week awards this season • He joins Barry Parkhill (1971-72), Ralph Sampson (1982-83), Bryant Stith (1989-90) and Norman Nolan (1997-98) as the only Cavaliers to be named ACC Player of the Week three times in a season

Scott was named ACC Player of the Week on Dec. 19, Dec. 26 and Jan. 9

• With his awards on Dec. 19 and Dec. 26 he became the first Cavalier to be honored in consecutive weeks since Sean Singletary in January 2007

MIKE SCOTT DOMINATES IN SEATTLE

• Mike Scott had a career-high 33 points (12-14 FG), along with 14 rebounds, in Virginia's 83-77 win at Seattle University on Dec. 21

 Scott's 33 points were the most by a Cavalier since Sean Singletary scored 41 points at Miami on Mar. 1, 2008

• Scott's 33 points are the most by an ACC player this season

• Scott is the first ACC player with at least 33 pts and at least 14 rebs in a game since Florida State's Al Thornton (37 pts, 15 rebs) at Duke on Feb. 4, 2006

• Scott's 19 points in the first half were the most in a half by a Cavalier since Sylven Landesberg had 26 second half points vs. Boston College (Feb. 4, 2009) and the most in a first half since Sean Singletary had 23 first half points vs. Virginia Tech (Jan. 26, 2008)

SCOTT NAMED PRESEASON ALL-ACC

 Senior forward Mike Scott was one of six players named to the preseason All-ACC team at ACC Operation Basketball

• He is the first Cavalier selected as preseason All-ACC since Sean Singletary in 2007-08

SCOTT DOUBLING IT UP

Mike Scott enters the game with 29 career double-doubles (T-3rd in UVa history)

- He has five double-doubles this season
- His 29 career double-doubles lead all active ACC players
- Scott has two "20-10" games this season (six in his career)

SCOTT LEADS THE ACC

• Mike Scott is the ACC active leader in points (1,297), rebounds (844) and doubledoubles (29)

ZEGLINSKI FROM LONG RANGE

 Sammy Zeglinski enters the game with 180 career 3-pointers, which ranks fifth in school history

• He has made at least three 3-pointers in eight games this season, including five games with four 3-pointers

• Zeglinski is fourth in the ACC in 3-point percentage at 39.0%

UVa Career Record Book

POINTS

 POI 20. 21. 22. 23. 24. 	Norman Nolan (1995-98)	1,423 1,415 1,356 1,321 1,297
REB 1. 2. 3. 4. 5. 6. 7. 8. 9. 10.	COUNDS Ralph Sampson (1980-83) Travis Watson (2000-03) Junior Burrough (1992-95) Bryant Stith (1989-92) Mike Scott (2008-pres.) Steve Castellan (1976-79) Ted Jeffries (1990-93) Chris Williams (1999-02) Norman Nolan (1995-98) Scott McCandlish (1970-72)	1,511 1,115 929 859 844 799 787 786 765 761
DO 1. 2. 3. 5. 6.	UBLE-DOUBLES Ralph Sampson (1980-83) Travis Watson (2000-03) Mike Scott (2008-pres.) Scott McCandlish (1970-72) Norman Nolan (1995-98) Norm Carmichael (1967-69) Bill Gerry (1969-71) Junior Burrough (1992-95)	84 54 29 26 25 25 25
3-P (1, 2, 3, 4, 5, 6, 7, 8, 9,	OINTERS Curtis Staples (1995-98) Harold Deane (1994-97) Sean Singletary (2005-08) J.R. Reynolds (2004-07) Sammy Zeglinski (2008-pres.) John Crotty (1988-91) Devin Smith (2003-05) Adrian Joseph (2005-08) Donald Hand (1998-01) Todd Billet (2003-04)	413 237 222 221 180 179 161 158 156 156
BLC 1. 2. 3. 4. 5. 6. 8. 9.	CKS Ralph Sampson (1980-83) Chris Alexander (1993-96) Travis Watson (2000-03) Kris Hunter (1997-99) Jason Clark (2002-05) Steve Castellan (1976-79) Assane Sene (2009-pres.) Chris Williams (1999-02) Junior Burrough (1992-95) Tunji Soroye (2005-09)	462 148 130 126 112 108 108 97 96 96



Double Time

DOUBLE-DOUBLES

	2011-12	Career
Mike Scott	5	29
Assane Sene	-	1

DOUBLE-FIGURE SCORING GAMES

	2011-12	Career
Mike Scott	18	69
Sammy Zeglinski	8	43
Joe Harris	16	32
Jontel Evans	5	10
Assane Sene	1	5
Malcolm Brogdon	2	2
Darion Atkins	1	1
Akil Mitchell	1	1

20-POINT SCORING GAMES

	2011-12	Career
Mike Scott	5	11
Sammy Zeglinski	1	4
Joe Harris	-	1

30-POINT SCORING GAMES

	2011-12	Career
Mike Scott	1	1

DOUBLE-FIGURE REBOUNDING GAMES

	2011-12	Career
Mike Scott	6	34
Assane Sene	-	9
Joe Harris	-	1

DOUBLE-FIGURE ASSIST GAMES

Jontel Evans

2011-12 Career

On The Line

CONSECUTIVE MADE FREE THROWS

		Season	Career
	Current	High	High
Scott	4	12	20
Akil Mitchell	4	4	4
Brogdon	3	12	12
Sene	3	7	9
Harris	2	17	17
Atkins	1	4	4
Zeglinski		13	16
Evans		5	6
Vozenilek		1	1
Browman		1	1

AND ONES*

	2011-12	Career
Scott	10	23
Harris	5 (1)	7 (1)
Evans	2	5
Sene	1	4
Brogdon	1	1
Zeglinski	-	4(1)

(#) - number of four-point plays

* Times making a basket when fouled and making the ensuing free throw too

2011-12 MEN'S BASKETBALL GAME NOTES

EVANS DISHES IT OUT

- Jontel Evans ranks fifth in the ACC at 3.5 assists/game
- Evans has had seven games this season with at least five assists

EVANS SHINES AGAINST WINTHROP

Jontel Evans scored a career-high 17 points against Winthrop

• He was 5-6 from the field, made a career-high two 3-pointers, and went 5-5 from the free throw line

• His previous career high was 11 points

SENE INJURED

- Assane Sene injured his right ankle during the Jan. 19 game at Georgia Tech
- X-rays showed a fracture and he underwent surgery on Jan. 20
- He is expected to be out approximately six weeks

RETURN TO SENE-DER

- Assane Sene ranks T-6th in school history with 108 career blocks
- He leads the Cavaliers with 15 blocks this season

ACC LEADERS

- Mike Scott leads the ACC in field goal percentage (.574)
- Scott ranks fourth in scoring (16.7) and sixth in rebounding (8.3)
- Joe Harris ranks 19th in scoring (12.3)
- Sammy Zeglinski ranks fourth in 3-point percentage (.390) and sixth in steals (1.6)
- Jontel Evans ranks fifth in assists (3.5) and fourth in steals (1.8)

ROAD WARRIORS

- Virginia is 5-1 this season in true road games
- Dating back to last season, UVa has won seven of its last eight true road games
- The Cavaliers have won five road games in a season for the first time since 2000-01

COMEBACK CAVS

- Virginia rallied from halftime deficits to win at both Oregon and Seattle
- It marked the first time the Cavaliers won consecutive games when trailing at the half since 2009-10 (at NC State, vs. Georgia Tech)
- It marked the first time Virginia won consecutive games (both on the road) when trailing at the half since 1990-91 (at Minnesota, at Marquette)

NOTABLE WIN IN ATLANTA

- Virginia's 70-38 win at Georgia Tech on Jan. 19 was notable for several reasons
- The 32-point margin of victory was UVa's largest in an ACC game since a 104-72 win over NC State on Jan. 29, 1991 at University Hall

• It was the Cavaliers' largest margin of victory in an ACC road game since a 33-point win (107-74) at Wake Forest on Mar. 2, 1983

• The Yellow Jackets' 38 points were the fewest allowed by UVa in an ACC game since a 61-37 win over Clemson on Jan. 11, 1995 at University Hall

• Georgia Tech shot 29.2% (14-48) from the floor, the first time UVa held an ACC opponent under 30% since Wake Forest (29.0%, 20-69) on Feb. 24, 1996

CAVALIERS TOP MICHIGAN

- UVa's 70-58 win over No. 14 Michigan was its highest ranked win of the Bennett era
- It was the Cavaliers' first double-digit win over a top-15 opponent since a 72-58 win over No. 11 Boston College on Feb. 21, 2006 at University Hall



HARRELL AND JOHNSON DECIDE TO TRANSFER

• Sophomore guard KT Harrell (Dec. 23) and redshirt freshman forward James Johnson (Dec. 24) announced they were transferring

- Harrell appeared in 11 games (starting five) and averaged 4.7 ppg this season
- Johnson appeared in six games and averaged 1.5 ppg this season

VIRGINIA PICKED FOURTH IN ACC

Virginia was selected fourth in the preseason poll at ACC Operation Basketball
It was the highest the Cavaliers were picked in the poll since 2001-02, when they were picked to finish third

• UVa has finished higher than its place in the preseason poll in each of the last three seasons

• North Carolina was the preseason favorite, followed by Duke, Florida State, Virginia, Miami, Virginia Tech, Clemson, NC State, Maryland, Georgia Tech, Wake Forest and Boston College

FOUR SIGN WITH VIRGINIA

• UVa signed four players to National Letters of Intent for the 2012 recruiting class • The four players are 6-6 wing Justin Anderson of Spotsylvania, Va.; 6-0 guard Teven Jones of Kannapolis, N.C.; 6-8 forward Evan Nolte of Alpharetta, Ga.; and 6-11 post player Mike Tobey of Monroe, N.Y.

JONES JOINS CAVALIERS

• Teven Jones, who signed with Virginia in November, enrolled at UVa for the start of the spring semester

• Jones, who was attending Fishburne Military Academy, will practice with the Cavaliers for the remainder of the season, but will not play in games

• He will still have four years of eligibility at Virginia beginning with the 2012-13 season

UP NEXT

Virginia visits Florida State on Saturday

• Game time in Tallahassee is 1 p.m., and the game will be televised on the ACC Network

48-34

69-33

117-67

3 seasons

3 seasons

6 seasons

Head Coach Tony Bennett

THIRD SEASON AT VIRGINIA Alma Mater: Green Bay⁴

Hometown:

Green Bay '92 Green Bay, Wisc.

CAREER RECORD

at virginia
at Washington State
CAREER

AT VIRGINIA

First coach in UVa history to win his first three ACC games
 Recorded his 100th career win at Maryland in the 2010-11 regular
season finale

AT WASHINGTON STATE

- 2007 National Coach of the Year
 Led the Cougars to the 2007 and 2008 NCAA Tournaments
- Led the Cougars to the 200
 2008 NCAA Sweet Sixteen
- Led WSU to the highest ranking in school history (No. 4)

PLAYING CAREER

- Played for his father, Dick Bennett, at Green Bay
- Two-time Mid-Continent Conference Player of the Year • Finished career as the all-time leading scorer in conference history with 2,285 points
- Still the NCAA career 3-point percentage leader at 49.7 percent
- 1992 Frances Pomeroy Naismith Award (best senior player under six-feet tall)
- 1992 GTE Academic All-American of the Year
- Played three seasons in the NBA with Charlotte Hornets (1992-95)
 One of 19 active Division I head coaches who played in the NBA

Specialty Stats

VIRGINIA

VIRGINIA Points in the Paint			
POINTS III		Low	Avorago
A 11.	High		Average
All:	40 (Longwood)	8 (Towson)	25.0
ACC:	30 (twice)	16 (Miami)	24.0
	<u>ст.</u>		
Points Of	<u>fTurnovers</u>		
	High	Low	Average
All:	27 (SC State)	4 (Ga Tech)`	13.6
ACC:	22 (BC)	4 (Ga Tech)	10.5
	D • •		
2nd Char	nce Points		
	High	Low	Average
All:	18 (Duke)	4 (twice)	11.3
ACC:	18 (Duke)	4 (BC)	12.2
Fast Brea			
	High	Low	Average
All:	14 (twice)	0 (3 times)	5.1
ACC:	8 (Ga Tech)	0 (Miami)	3.3
Bench Po	<u>pints</u>		
	High	Low	Average
All:	33 (UMES)	6 (LSU)	15.3
ACC:		8 (VT ¹)	12.3
Acc.	io (du iceli)	0(11)	12.5
OPPONE	NT		
Points in	the Paint		
<u> </u>	High	Low	Average
A 11.	36 (Seattle)	14 (UMES)	-
All:			22.3
ACC:	30 (twice)	18 (3 times)	22.7
		18 (3 umes)	22.7
	f Turnovers		
Points Of	f Turnovers High	Low	Average
	fTurnovers High 21 (TCU)	Low 2 (Miami)	
Points Of	f Turnovers High	Low	Average
Points Of All: ACC:	<mark>f Turnovers</mark> High 21 (TCU) 10 (VT ¹)	Low 2 (Miami)	Average 9.2
Points Of All: ACC:	<u>fTurnovers</u> High 21 (TCU) 10 (VT ¹) nce Points	Low 2 (Miami) 2 (Miami)	Average 9.2 7.0
Points Of All: ACC: 2nd Char	<u>fTurnovers</u> High 21 (TCU) 10 (VT ¹) <u>nce Points</u> High	Low 2 (Miami) 2 (Miami) Low	Average 9.2
Points Of All: ACC:	<u>fTurnovers</u> High 21 (TCU) 10 (VT ¹) nce Points High 17 (NCSU)	Low 2 (Miami) 2 (Miami) Low 0 (twice)	Average 9.2 7.0
Points Of All: ACC: 2nd Char	<u>fTurnovers</u> High 21 (TCU) 10 (VT ¹) <u>nce Points</u> High	Low 2 (Miami) 2 (Miami) Low	Average 9.2 7.0 Average
Points Of All: ACC: 2nd Char All:	<u>fTurnovers</u> High 21 (TCU) 10 (VT ¹) nce Points High 17 (NCSU)	Low 2 (Miami) 2 (Miami) Low 0 (twice)	Average 9.2 7.0 Average 6.7
Points Of All: ACC: 2nd Char All:	fTurnovers High 21 (TCU) 10 (VT ¹) nce Points High 17 (NCSU) 17 (NCSU)	Low 2 (Miami) 2 (Miami) Low 0 (twice)	Average 9.2 7.0 Average 6.7
Points Of All: ACC: 2nd Char All: ACC:	fTurnovers High 21 (TCU) 10 (VT ¹) nce Points High 17 (NCSU) 17 (NCSU)	Low 2 (Miami) 2 (Miami) Low 0 (twice)	Average 9.2 7.0 Average 6.7
Points Of All: ACC: 2nd Char All: ACC:	fTurnovers High 21 (TCU) 10 (VT ¹) high 17 (NCSU) 17 (NCSU) kPoints High	Low 2 (Miami) 2 (Miami) Low 0 (twice) 0 (VT ¹)	Average 9.2 7.0 Average 6.7 6.5
Points Of All: ACC: 2nd Char All: ACC: Fast Brea	fTurnovers High 21 (TCU) 10 (VT ¹) nce Points High 17 (NCSU) 17 (NCSU)	Low 2 (Miami) 2 (Miami) Low 0 (twice) 0 (VT ¹) Low	Average 9.2 7.0 Average 6.7 6.5 Average
Points Of All: ACC: 2nd Char All: ACC: Fast Brea All:	fTurnovers High 21 (TCU) 10 (VT ¹) here Points High 17 (NCSU) 17 (NCSU) k Points High 9 (G.Mason)	Low 2 (Miami) 2 (Miami) Low 0 (twice) 0 (VT ¹) Low 0 (5 times)	Average 9.2 7.0 Average 6.7 6.5 Average 2.9
Points Of All: ACC: 2nd Char All: ACC: Fast Brea All:	fTurnovers High 21 (TCU) 10 (VT ¹) hee Points High 17 (NCSU) 17 (NCSU) k Points High 9 (G.Mason) 8 (NCSU)	Low 2 (Miami) 2 (Miami) Low 0 (twice) 0 (VT ¹) Low 0 (5 times)	Average 9.2 7.0 Average 6.7 6.5 Average 2.9
Points Of All: ACC: 2nd Char All: ACC: Fast Brea All: ACC:	fTurnovers High 21 (TCU) 10 (VT ¹) high 17 (NCSU) 17 (NCSU) 17 (NCSU) k Points High 9 (G.Mason) 8 (NCSU)	Low 2 (Miami) 2 (Miami) Low 0 (twice) 0 (VT ¹) Low 0 (5 times)	Average 9.2 7.0 Average 6.7 6.5 Average 2.9 3.3
Points Of All: ACC: 2nd Char All: ACC: Fast Brea All: ACC: Bench Po	fTurnovers High 21 (TCU) 10 (VT ¹) hee Points High 17 (NCSU) 17 (NCSU) Megh 9 (G.Mason) 8 (NCSU)	Low 2 (Miami) 2 (Miami) Low 0 (twice) 0 (VT ¹) Low 0 (5 times) 0 (BC) Low	Average 9.2 7.0 Average 6.7 6.5 Average 2.9 3.3
Points Of All: ACC: 2nd Char All: ACC: Fast Brea All: ACC: Bench Po All:	fTurnovers High 21 (TCU) 10 (VT ¹) high 17 (NCSU) 17 (NCSU) 17 (NCSU) k Points High 9 (G.Mason) 8 (NCSU) hints High 29 (Oregon)	Low 2 (Miami) 2 (Miami) Low 0 (twice) 0 (VT ¹) Low 0 (5 times) 0 (BC) Low 2 (3 times)	Average 9.2 7.0 Average 6.7 6.5 Average 2.9 3.3 Average 11.8
Points Of All: ACC: 2nd Char All: ACC: Fast Brea All: ACC: Bench Po	fTurnovers High 21 (TCU) 10 (VT ¹) hee Points High 17 (NCSU) 17 (NCSU) Megh 9 (G.Mason) 8 (NCSU)	Low 2 (Miami) 2 (Miami) Low 0 (twice) 0 (VT ¹) Low 0 (5 times) 0 (BC) Low	Average 9.2 7.0 Average 6.7 6.5 Average 2.9 3.3
Points Of All: ACC: 2nd Char All: ACC: Fast Brea All: ACC: Bench Po All:	fTurnovers High 21 (TCU) 10 (VT ¹) high 17 (NCSU) 17 (NCSU) 17 (NCSU) k Points High 9 (G.Mason) 8 (NCSU) hints High 29 (Oregon)	Low 2 (Miami) 2 (Miami) Low 0 (twice) 0 (VT ¹) Low 0 (5 times) 0 (BC) Low 2 (3 times)	Average 9.2 7.0 Average 6.7 6.5 Average 2.9 3.3 Average 11.8
Points Of All: ACC: 2nd Char All: ACC: Fast Brea All: ACC: Bench Po All:	fTurnovers High 21 (TCU) 10 (VT ¹) high 17 (NCSU) 17 (NCSU) 17 (NCSU) k Points High 9 (G.Mason) 8 (NCSU) hints High 29 (Oregon)	Low 2 (Miami) 2 (Miami) Low 0 (twice) 0 (VT ¹) Low 0 (5 times) 0 (BC) Low 2 (3 times)	Average 9.2 7.0 Average 6.7 6.5 Average 2.9 3.3 Average 11.8
Points Of All: ACC: 2nd Char All: ACC: Fast Brea All: ACC: Bench Po All:	fTurnovers High 21 (TCU) 10 (VT ¹) high 17 (NCSU) 17 (NCSU) 17 (NCSU) k Points High 9 (G.Mason) 8 (NCSU) hints High 29 (Oregon)	Low 2 (Miami) 2 (Miami) Low 0 (twice) 0 (VT ¹) Low 0 (5 times) 0 (BC) Low 2 (3 times)	Average 9.2 7.0 Average 6.7 6.5 Average 2.9 3.3 Average 11.8
Points Of All: ACC: 2nd Char All: ACC: Fast Brea All: ACC: Bench Po All:	fTurnovers High 21 (TCU) 10 (VT ¹) high 17 (NCSU) 17 (NCSU) 17 (NCSU) k Points High 9 (G.Mason) 8 (NCSU) hints High 29 (Oregon)	Low 2 (Miami) 2 (Miami) Low 0 (twice) 0 (VT ¹) Low 0 (5 times) 0 (BC) Low 2 (3 times)	Average 9.2 7.0 Average 6.7 6.5 Average 2.9 3.3 Average 11.8



No.	Player	Pos.	Yr.	Ht.	Hometown	PPG	RBG	Other	Minutes
0	Doug Browman (Brow-man)	G	Jr.	5-11	Midlothian, Va.	1.3	0.6	0.4 stl	3.3
1	red first career points (3) vs. South Carolina State Jontel Evans eer-high 17 points vs. Winthrop	G	Jr.	5-11	Hampton, Va.	6.1	1.9	3.5 apg	29.0
2	Paul Jesperson 0-11 Wisconsin State Player of the Year	G	Fr.	6-6	Merrill, Wis.	1.7	0.4	0.1 apg	7.7
4 • Wal	Ryan Wright lk-on transfer from Hamilton College, must sit out of gc	G ames du	So. Ie to NCA	5-10 AA trans	Upper Marlboro, Md.				-
5 • Out	Assane Sene (Uh-Sahn Sen) approximately six weeks after suffering ankle injury at	C Ga. Tec	Sr. h on Jar	7-0 n. 19	Saint-Louis, Senegal	4.9	3.7	0.9 blk	20.9
11 ∙Joir	Rob Vozenilek (Voze-en-ah-leck) ned the program as a walk-on prior to the season	G	Fr.	6-2	Richmond, Va.	0.2	0.0		2.2
12 • Sco	Joe Harris red in double figures in 16 games this season	G	So.	6-6	Chelan, Wash.	12.3	4.2	1.6 apg	30.2
13 • 5th	Sammy Zeglinski (Zuh-glin-ski) in UVa history with 180 career 3-pointers	G	Sr.	6-1	Philadelphia, Pa.	9.1	3.0	2.6 apg	30.6
21 • Join	Angus Mitchell ned the program as a walk-on prior to the season	F	Jr.	6-6	Houston, Texas	0.0	0.0	0.5 blk	1.0
22 • 201	Malcolm Brogdon 0-11 Georgia Mr. Basketball	G	Fr.	6-5	Norcross, Ga.	6.6	3.2	1.6 apg	21.7
23 ∙ACC	Mike Scott Cactive leader in career points, rebounds and double-d	F oubles	Sr.	6-8	Chesapeake, Va.	16.7	8.3	1.6 apg	30.3
25 ∙Hac	Akil Mitchell (Ah-keel) d a career-high 10 points vs. Boston College	F	So.	6-8	Charlotte, N.C.	3.8	3.9	0.8 apg	18.4
30 • Join	Thomas Rogers ned the program as a walk-on	G	So.	6-6	Farmville, Va.	0.0	0.4	0.2 apg	2.6
32	Darion Atkins (Derry-on) ted career-highs of 13 pts and seven rebs. vs. UMES	F	Fr.	6-8	Clinton, Md.	3.0	2.7	0.6 blk	9.5

Head Coach: Associate Head Coach: **Assistant Coaches:**

Director of Basketball Operations: Asst. Dir. of Operations/Video Coordinator: Strength and Conditioning Coach: Athletic Trainer:

Tony Bennett (Green Bay '92 / third season at Virginia) Ritchie McKay (Seattle Pacific '87 / third season at Virginia) Ron Sanchez (SUNY-Oneonta '97 / third season at Virginia) Jason Williford (Virginia '95 / third season at Virginia) Brad Soucie (Christian Heritage '91 / third season at Virginia) Ronnie Wideman (Washington State '06 / third season at Virginia) Mike Curtis (Virginia '98 / third season at Virginia) Ethan Saliba (Kansas '79 / 29th year at Virginia)

Bios of Players Not in the Factbook

#21 ANGUS MITCHELL

Jr • F • 6-6 • 205 • Houston, Texas (St. John's School)

WORTH NOTING

 Joined the team as a walk-on prior to the start of the 2011-12 season • Earned All-Conference honors in basketball at St.

John's School

HIGH SCHOOL

 Lettered three times in basketball at St. John's School for head coach Harold Baber

- Team captain and earned All-Conference honors Lettered twice in football and once in baseball
- Tight end in football and earned honorable mention All-Conference honors
- Outfielder in baseball

PERSONAL

- Angus Parker Mitchell
- Parents are Michele Follen and Rod Mitchell
- One younger brother (Calum), two older brothers
- (Clay and Brad) and an older sister (Larkin) His father played football at Harvard
- National Merit semifinalist and an AP Scholar with Distinction
 On the Dean's List every semester at UVa
- Math and computer science major

#4 RYAN WRIGHT

So • G • 5-10 • 150 • Upper Marlboro, Md. (Bullis School)

WORTH NOTING

· Joined the team as a walk-on prior to the start of the 2011-12 season

 Transferred to Virginia from Hamilton College (Clinton, N.Y.) where he played basketball last season Can practice with the team, but can not play in games for Virginia this season because of NCAA transfer rules

HAMILTON COLLEGE (2010-11)

· Lettered for head coach Tobin Anderson as a starting guard Named to the Liberty League All-Tournament Team and the Liberty League All-Rookie Team

HIGH SCHOOL

 Lettered three times in basketball for head coach Bruce Kelley at the Bullis School

 Earned All-Interstate Athletic Conference honors and was a member of the Montgomery County All-Gazette Team • Received the Bullis School Coach's Award

PERSONAL Ryan Jordan Wright

- Parents are Rhonda and Marcellus Wright
- One older sister (Shatice) and one younger sister (Sydni)
- Bullis Upper School President as a senior

#11 ROB VOZENILEK

Fr • G • 6-2 • 185 • Richmond, Va. (St., Christopher's)

WORTH NOTING

 Joined the team as a walk-on prior to the start of the 2011-12 season

HIGH SCHOOL

· Lettered three times in basketball at St. Christopher's School for head coach Hamill Jones

- Earned All-Conference honors, was the team's Most
- Valuable Player and was a team captain Lettered three times in football and lacrosse

 Scholar Athlete of the Year finalist by the Richmond Times-Dispatch

PERSONAL

- William Robert Vozenilek
- Parents are Betty Baugh and Tom Vozenilek
 Two older brothers (Harrison and Alec), one younger
- brother (Charlie) and one younger sister (B.B.)
- His brother Alec is a member of the Virginia football team, his mother played tennis at North Carolina and
- his father played tennis at Pacific Lutheran • Earned high honors academically as a junior and se-nior at St. Christopher's School where he was a Student
- Council Representative and a Class Vice-President



<u>The Last Time</u>

VIRGINIA INDIVIDUALS

- Scored 30 points: Mike Scott (33) at Seattle (12/21/11)
- Scored 40 points: Sean Singletary (41) at Miami (3/1/08)
- Two players with 20 points: Joe Harris (24) and Mustapha Farrakhan (23) at Minnesota (11/29/10)
- Three players with 20 points: Chris Williams (27), Roger Mason, Jr. (22) and Donald Hand (20) vs. Duke (1/5/00)
- Four players with 20 points: Chris Williams (23), Donald Hand (22), Adam Hall (21), and Travis Watson (20) vs. Georgetown (3/15/00)
- A player with back-to-back 25-point games: Sylven
- Landesberg, 26 at Georgia Tech (12/28/08), 25 vs. Xavier (1/3/09)
 One player scored in double figures: Mike Scott (23) vs. Miami (1/7/12)
- No players scored in double figures: vs. Maryland (1/27/11)
- Five players scored in double figures: Assane Sene (15), Joe Harris (14), Mustapha Farrakhan (13), Sammy Zeglinski (11), Jontel Evans (10), at Wake Forest (1/29/11)
- Six players scored in double figures: Sean Singletary (27), Adrian Joseph (13), Jamil Tucker (13), Mamadi Diane (12), Calvin Baker (11), Laurynas Mikalauskas (11), vs. Maryland (3/9/08)
- Seven players scored in double figures: Cornel Parker (20), Junior Burrough (15), Ted Jeffries (14), Cory Alexander (13), Jason Williford (12), Yuri Barnes (11) and Doug Smith (11) vs. Clemson (1/13/93)
- Had 15 rebounds: Mike Scott (15) vs. SC State (11/13/11)
- Had 20 rebounds: Travis Watson (20) vs. Wofford (1/2/03)
- Had 25 rebounds: Bob Mortell (25) vs. Washington & Lee (2/27/60)
- Two players with 10 rebounds: Sylven Landesberg (11) and Mike Scott (10) at Maryland (1/20/09)
- Three players with 10 rebounds: Yuri Barnes (13), Jason Willford (12) and Junior Burrough (11) vs. Rice (12/4/93)
- **Double-Double:** Mike Scott (33 pts, 14 rebs) at Seattle (12/21/11)
- Two players had a double-double: Adrian Joseph (23 pts, 11 rebs) and Mike Scott (10 pts, 13 rebs) at Penn (11/23/07)
- Three players had a double-double: Jason Williford (10 pts, 15 rebs), Ted Jeffries (23 pts, 10 rebs), and Cornel Parker (11 pts, 11 rebs) at William & Mary (1/25/93)
- Double-Double with points and assists: Sean Singletary (22 pts, 10 assts) vs. Old Dominion (3/24/08)
- Triple-Double: Ralph Sampson (15 pts, 22 rebs, 10 blks) vs. Old Dominion (12/29/79)
- Four Double-Doubles in a row: Mike Scott [5 in a row] (27 pts, 15 rebs) vs. Oklahoma (11/23/10), (16 pts, 10 rebs) vs. Wichita State (11/24/10), (17 pts, 12 rebs) at Minnesota (11/29/10), (21 pts, 13 rebs) at Virginia Tech (12/5/10), (10 pts, 13 rebs) vs. Radford (12/7/10)
- 20 points and 20 rebounds: Travis Watson (21 pts, 20 rebs) vs. Wofford (1/2/03)
- **10 assists:** Jontel Evans (10) vs. Howard (1/4/11)
- 5 Blocked Shots: Assane Sene (5) at Boston College (1/19/11)
- 5 Steals: Sammy Zeglinski (5) vs. Florida State (1/24/09)
- Led UVa in Points, Rebounds and Assists: Joe Harris (10 pts, 7 rebs, 1 asst) vs. Virginia Tech (1/22/12)
- Hit a last second shot to win a game: Sean Singletary vs. Duke (2/1/07) [jumper with one second in OT]; J.R. Reynolds vs. Loyola Marymount (12/23/04) [layup with 1.5 seconds in regulation]
- Played every minute: Sylven Landesberg (45) vs. Clemson (2/15/09)
- Played 40 or more minutes: Joe Harris (41) at Miami (2/5/11)

VIRGINIA TEAM

- Won in Overtime: vs. Clemson, 85-81 (2/15/09)
- Lost in Overtime: vs. Miami, 62-69 (3/10/11)
- Played Two Overtimes: vs. Maryland, L 89-92 (2/19/05)
- Played Three Overtimes: vs. Georgetown, L 111-115 (3/15/00) • Shot 70 percent for a Half: 73.3% (11-15) at Seattle
- 2nd Half (12/21/11) • Shot 60 percent in a Game: 60.5% (26-43) vs. George Mason
- (12/6/11) • Shot less than 30 percent in a Game: 28.6% (16-56)
- vs. Duke (2/16/11)
- Shot 90 percent from the free throw line: 100.0 % (8-8) vs. Boston College (1/26/12)
- Shot 50 percent from 3-point line: 60.0% (6-10) at LSU (1/2/12)
- Shot less than 30 percent in a half: 22.2% (4-18) in 2nd Half at NC State (1/28/12)
- Shot less than 20 percent in a half: 16.7% (4-24) in 2nd Half vs. Radford (12/7/10)
- Shot 55 percent or better and lost: 56.9% (29-51) vs. Duke (3/14/03)
- Attempted 50 FTs: 52 (made 34) vs. Howard (12/12/94)
- Made 30 FTs: 31 (36 att.) vs. Tennessee (3/18/07)
- Made 10 3-pt FGs: 10 vs. NC State (3/1/11)
- Failed to make a 3-pt FG: vs. Drake (11/21/11)
- Had 50 rebounds: 50 vs. North Carolina (1/15/09)
- Had 25 assists: 27 vs. Howard (11/21/01)
- Had 15 steals: 16 vs. NC State (2/24/08)
- Had 10 blocks: 10 at Virginia Tech (1/10/09)
- Scored 50 pts in a half: 58 at Minnesota, 2nd half (11/29/10)
- Scored 60 pts in a half: 60 vs. Gonzaga, 1st half (1/3/07)
- Scored 70 pts in a half: 70 vs. Coastal Carolina, 2nd half (11/20/00)
- Scored 100 pts (ACC): 103 vs. Maryland (1/16/07)
- Scored 100 pts (non-conf): 107 vs. VMI (11/16/08)
- Scored under 20 pts in 1st half: 19 vs. Va Tech (1/22/12)
- Scored under 20 pts in 2nd half: 16 vs. BC (2/26/11)
- Scored under 50 pts in a game: 45 vs. Va Tech (1/22/12)

OPPONENT INDIVIDUALS

- Scored 30 points: Greivis Vasquez (30), Maryland (2/15/10)
- Scored 35 points: J.J. Redick (40), Duke (1/28/06)
- Scored 40 points: J.J. Redick (40), Duke (1/28/06)
- Scored 50 points: Len Chappell (50), Wake (2/12/62) • Two players with 20 points: Kyle Singler (21) and Jon
- Scheyer (20), Duke (2/28/10) • Three players with 20 points: Seth Curry (26), Kyle Ohman (26), Anthony Smith (21), Liberty (11/25/08)
- Two players with 30 points: Trevor Powell (31) and Tony Smith (31), Marquette (2/3/90)
- No players scored in double figures: George Mason (12/6/11)
- Five players scored in double figures: Isaiah Thomas (18), C.J. Wilcox (17), Abdul Gaddy (12), Terrence Ross (12), Justin Holiday (11), Washington (11/22/10)
- Six players scored in double figures: C.J. Harris (15), Ari Stewart (12), Travis McKie (12), J.T. Terrell (11), Ty Walker (11), Gary Clark (10), at Wake Forest (1/29/11)
- Seven players scored in double figures: Stanley Burrell (15), Drew Lavender (13), C.J. Anderson (12), B.J. Raymond (12), Josh Duncan (11), Charles Bronson (11), and Jason Love (10), at Xavier (1/3/08)
- Double-Double: Richard Howell (11 pts, 18 rebs), at NC State (1/28/12)

- Double-Double with points and assists: Eric Hayes (10 pts, 11 assts), at Maryland (1/20/09)
- Two players had a double-double: Donte Green (20 pts, 10 rebs) and Paul Harris (10 pts, 14 rebs), Syracuse (12/5/07)
- Had 15 rebounds: Richard Howell (18), NC State (1/28/12)
- Had 20 rebounds: Tim Duncan (23), Wake (2/22/97)
- Had 10 assists: Eric Hayes (11), at Maryland (1/20/09)
 5 Blocked Shots: Robert Nwankwo (5), Towson (12/30/11)
- **5 Steals:** Allen Tate (5), at Seattle (12/21/11)
- Hit a last second shot to win a game: Deron Washington of Virginia Tech (1/16/08) [0.0 seconds in overtime]

OPPONENT TEAM

- Shot less than 30 percent in a Game: 29.2% (14-48) at Georgia Tech (1/19/12)
- Shot less than 30 percent in a Game (ACC): 29.2% (14-48) at Georgia Tech (1/19/12)
- Shot 60 percent in a Game: 63.8% (37-58), at Xavier (1/3/08)
- Shot 55 percent or better and lost: 55.3% (26-47), Cleveland State (11/25/09)
- Scored 100 pts: 106, Washington (11/22/10)
- Scored 60 pts in a half: 60, at Miami, 2nd half (3/1/08)
- Scored under 20 pts in 1st half: 17, at Ga Tech (1/19/12)
- Scored under 20 pts in 1st half: 17, at Galletin (1719/12)
 Scored under 20 pts in 2nd half: 19, Green Bay (11/25/11)
- Scored under 50 pts in a game: 49, Boston College (1/26/12)
- Had 25 assists: 27, at Xavier (1/3/08)
- Had 15 steals: 15, VMI (11/16/08)
- Had 10 blocks: 10 at Maryland (3/5/11)
- Failed to make a 3-pt FG: vs. Arizona State (11/27/99)



John Paul Jones Arena Records

VIRGINIA PLAYERS

Points:	40, J.R. Reynolds
	vs. Wake Forest, 1/21/07
Most 1st Half Points:	23, Sean Singletary
v	s. Virginia Tech, 1/16/08
Most 2nd Half Points:	26, Sylven Landesberg
v	s. Boston College, 2/4/09
Rebounds:	18, Mike Scott
	vs. VMI, 11/16/08
Field Goals:	13, Sylven Landesberg
	s. Boston College, 2/4/09
Field Goal Attempts:	23, Sylven Landesberg
	s. Boston College, 2/4/09
Field Goal Pct.: 1.000) (6-6), Sammy Zeglinski
	vs. Clemson, 2/15/09
	1.000 (6-6), Mike Scott
	vs. Longwood, 12/3/11
3-Point Field Goals:	8, Mustapha Farrakhan
	vs. Howard, 1/4/11
3-Point FG Attempts:	12, Sean Singletary
1	vs. Gonzaga, 1/3/07
	12, Sean Singletary
V	vs. Georgia Tech, 2/24/07
) (3-3), Sammy Zeglinski
5 Folic Folic Fi	vs. Clemson, 2/15/09
	(3-3), KT Harrell
	vs. Radford , 12/7/10
Free Throws Made:	14, Sean Singletary
Free Throws Made.	
	vs. Hampton, 12/16/06
	14, Sylven Landesberg
	vs. Florida State, 1/24/09
Free Throw Attempts:	16, Sean Singletary
DED (1000 (1	vs. Hampton, 12/16/06
	4-14), Sylven Landesberg
	vs. Florida State, 1/24/09
	times by Sean Singletary
last vs.	. Old Dominion, 3/24/08
	10, Jontel Evans
	vs. Howard, 1/4/11
Steals:	7, Sean Singletary
	vs. NC State, 2/24/08
Blocks:	5, Assane Sene
	vs. Hampton, 12/23/09
	-

VIRGINIA TEAM

Most Points:	108 vs. Gonzaga, 1/3/07
Fewest Points:	41 vs. Duke, 2/16/11
Most 1st Half:	60 vs. Gonzaga, 1/3/07
Fewest 1st Half:	15, vs. Iowa State, 12/30/10
Most 2nd Half:	57 vs. Arizona, 11/12/06
Fewest 2nd Half:	15 vs. Duke, 2/16/11
Rebounds:	54 vs. UMES, 11/26/06
Field Goals:	43 vs. VMI, 11/16/08
Field Goal Attps.:	82 vs. UNC, 1/15/09
Field Goal Pct.:	.667 (32-48)
	vs. Howard, 1/4/11
3-Pt. FG:	18 vs. Gonzaga, 1/3/07
3-Pt. FG Attempts:	36 vs. Georgia Tech,
	1/27/08
3-Point FG Pct.:	.667 (10-15)
	vs. Georgia Tech, 1/22/11
Free Throws:	39 vs. Maryland, 1/16/07
FT Attempted:	49 vs. Maryland, 1/16/07
Free Throw Pct.:	1.000 (19-19)
	vs. Winthrop, 11/15/11
Assists:	24 vs. Howard, 11/14/07
	24 vs. VMI, 11/16/08
Steals:	16 vs. NC State, 2/24/08
Blocks:	12 vs. Longwood, 2/13/07
Most Turnovers:	21 vs. Longwood, 12/7/07
	21 vs. Hampton, 12/19/07
Fewest Turnovers:	6 vs. Boston Coll., 1/19/08

OPPONENT PLAYERS

UPPUNENI PLA	I EN S
Points:	32, K.C. Rivers
	Clemson, 2/7/08
	32, Talor Battle
	Penn State, 11/30/09
Most 1st Half Points:	17, four times
	Last by Elijah Millsap
	UAB, 12/30/09
Most 2nd Half Points:	28, Talor Battle
	Penn State, 11/30/09
Rebounds:	16, Al Thornton
	Florida State, 2/17/07
Field Goals:	13, Elijah Millsap
	UAB, 12/30/09
Field Goal Attempts:	24, Malcolm Delaney
	Virginia Tech, 1/28/10
Field Goal Pct.:	.875 (7-8), Ahmed Grant
	IC Wilmington, (1/18/10)
3-Point Field Goals:	8, K.C. Rivers
2 D4 EC Attempts	Clemson, 2/7/08
3-Pt. FG Attempts:	15, Malcolm Delaney
3-Pt. FG Pct.:	Virginia Tech, 2/19/11
3-Pl. FG Pcl.:	1.000 (5-5), Tony Dukes
Free Throws Made:	USC Upstate, 11/15/10 15, Tyler Hansbrough
Free Throws Made:	North Carolina, 1/15/09
FT Attempted:	17, Tyler Hansbrough
TT Attempted.	North Carolina, 1/15/09
FT Pct.:	1.000 (8-8), Tyrese Rice
11100	Boston College, 2/4/09
	1.000 (8-8), Sean Mosley
	Maryland, 3/6/10
Assists:	11, Cliff Hammonds
	Clemson, 2/7/08
Steals:	5, Jon Scheyer
	Duke, 2/28/10
Blocks:	6, Eric Hall
	Radford, 11/21/08

OPPONENT TEAM

Most Points:	97, VMI, 11/16/08
Fewest Points:	37, NJIT, 12/21/09
Most 1st Half:	50, North Carolina, 1/15/09
Fewest 1st Half:	13, Clemson, 2/2/11
Most 2nd Half:	61, Gonzaga, 1/3/07
Fewest 2nd Half:	18, NJIT, 12/21/09
Rebounds:	47, Virginia Tech, 1/16/08
	North Carolina, 1/15/09
Field Goals:	37, VMI, 11/16/08
Field Goal Attps.:	79, VMI, 11/16/08
Field Goal Pct.:	.566 (30-53)
	Liberty, 11/25/08
3-Pt. FG:	16, Clemson, 2/7/08
3-Pt. FG Attempts:	39, Hartford, 12/30/07
3-Point FG Pct.:	.615 (16-26)
	Clemson, (2/7/08
Free Throws:	26, Boston College, 2/4/09
FT Attempted:	31, Boston College, 2/4/09
Free Throw Pct.:	.944 (17-18)
	American, 12/28/06
Assists:	22, Clemson, 2/7/08
Steals:	15, VMI, 11/16/08
Blocks:	10, Radford, 11/21/08
	North Carolina, 1/15/09
Most Turnovers:	25, NC State, 2/24/08
Fewest Turnovers:	6, Miami, 2/3/07

RECORD AT JPJA

2006-07 to present

99 games 70-29

LONGEST WIN STREAK

12 games

from 1/16/07 vs. Maryland through 11/27/07 vs. Northwestern

LONGEST LOSING STREAK

4 games from 2/6/10 vs. Wake Forest through 3/6/10 vs. Maryland

MISCELLANEOUS

Biggest Comeback:	19 points
vs. Arizo	na, 11/12/06
Biggest Lead Given up in a l	.oss:14 points
vs. Brac	dley, 3/26/08
Largest Lead:	45 points
vs. Northweste	rn, 11/27/07
Biggest Deficit:	38 points
vs. Cler	nson, 2/7/08
Largest Margin of Victory:	42 points,
vs. Northweste	rn, 11/27/07
Largest Margin of Defeat:	31 points,
vs. Cler	nson, 2/7/08
Overtime Games (Record):	6 (2-4)
Last: 61-64 loss vs. Wake Fe	orest, 2/6/10

Junior • Guard • 5-11 • 176 • Midlothian, Va. • Montrose Christian

2011-12 SEASON:

- Had one point, three rebounds and one assist at Georgia Tech
- Had three points vs. Maryland-Eastern Shore
- Had two points, an assist and a steal vs. Longwood
- Had three points (first career points), two steals and a rebound vs. South Carolina State
- In his third season as a walk-on member of the team



SINGLE GAME BESTS

POINTS Season: Career: 3 vs. SCSU (11/13/11), UMES (12/27/11) 3 vs. SCSU (11/13/11), UMES (12/27/11) 1 at Georgia Tech (1/19/12) ACC:

REBOUN	DS
Season:	3 at Georgia Tech (1/19/12)
Career:	3 at Georgia Tech (1/19/12)
ACC:	3 at Georgia Tech (1/19/12)

FG MADE	
Season:	1 on three occasions
Career:	1 on three occasions
ACC:	

 EG ATTEMPTS

 Season:
 2 vs. SCSU (11/13/11), Longwood (12/3/11)

 Career:
 2 vs. SCSU (11/13/11), Longwood (12/3/11)
 ACC:

 B PT FG MADE

 Season:
 1 vs. SCSU (11/13/11), UMES (12/27/11)

 Career:
 1 vs. SCSU (11/13/11), UMES (12/27/11)
 ACC:

 B PT FG ATTEMPTS

 Season:
 2 vs. SC State (11/13/11)

 Career:
 2 vs. SC State (11/13/11)
 ACC:

FT MADE

Season:	1 at Georgia Tech (1/19/12)
Career:	1 at Georgia Tech (1/19/12)
ACC:	1 at Georgia Tech (1/19/12)

FT ATTEMPTS

Season:	2 at Georgia Tech (1/19/12)
Career:	2 at Georgia Tech (1/19/12)
ACC:	2 at Georgia Tech (1/19/12)

ASSISTS Season: Career: 1 vs. Longwood (12/3/11), at GT (1/19/12) 1 vs. Longwood (12/3/11), at GT (1/19/12) 1 at Georgia Tech (1/19/12) ACC:

TURNOVERS

Season: Career: 1 vs. Hampton (12/23/09) ACC:

BLOCKS Season: ---Career: ------

ACC:

Season:

2 vs. SC State (11/13/11) Career: 2 vs. SC State (11/13/11) ACC:

MINUTES

Season:	6 vs. SCSU (11/13/11), Longwood (12/3/11)
Career:	6 vs. SCSU (11/13/11), Longwood (12/3/11)
ACC:	4 at Georgia Tech (1/19/12)

CAREE	R STAT	ISTICS														
Year	G-GS	Min-Avg.	FG-FGA	Pct.	3FG-3FGA	Pct.	FT-FTA	Pct.	Off-Def.	Reb-Avg.	PF-DQ	Ast	то	Blk	Stl	Pts-Avg
2009-10	4-0	7-1.8	0-0	.000	0-0	.000	0-0	.000	0-1	1-0.3	2-0	0	1	0	0	0-0.0
ACC	1-0	1-1.0	0-0	.000	0-0	.000	0-0	.000	0-0	0-0.0	0-0	0	0	0	0	0-0.0
2010-11	0-0	0-0.0										-	-	-	-	
ACC	0-0	0-0.0										-	-	-	-	
2011-12	7-0	23-3.3	3-5	.600	2-4	.500	1-2	.500	1-3	4-0.6	6-0	2	0	0	3	9-1.3
ACC	2-0	5-2.5	0-0	.000	0-0	.000	1-2	.500	1-2	3-1.5	0-0	1	0	0	0	1-0.5
CAREER	11-0	30-2.7	3-5	.600	2-4	.500	1-2	.500	1-4	5-0.5	8-0	2	1	0	3	9-0.8
ACC	3-0	6-2.0	0-0	.000	0-0	.000	1-2	.500	1-2	3-1.0	0-0	1	0	0	0	1-0.3

2011-12	GAM	E-BY-G/	AME:										
Opponent	GP-GS	FG-FGA	3FG-3FGA	FT-FTA	Off-Def	Total	Α	T0	Blk	Stl	PF	Min	Pts
SC State	1-0	1-2	1-2	0-0	0-1	1	0	0	0	2	2	6	3
Winthrop	2-0	0-0	0-0	0-0	0-0	0	0	0	0	0	0	1	0
vs. TCU	DNP												
vs. Drexel	DNP												
vs. Drake	DNP												
Green Bay	3-0	0-0	0-0	0-0	0-0	0	0	0	0	0	2	2	0
Michigan	DNP												
Longwood	4-0	1-2	0-1	0-0	0-0	0	1	0	0	1	2	6	2
George Mason	DNP												
at Oregon	DNP												
at Seattle	DNP												
UMES	5-0	1-1	1-1	0-0	0-0	0	0	0	0	0	0	3	3
Towson	DNP												
at LSU	DNP												
Miami	DNP												
at Duke	DNP												
at Georgia Tech		0-0	0-0	1-2	1-2	3	1	0	0	0	0	4	1
Virginia Tech	DNP												
Boston College	7-0	0-0	0-0	0-0	0-0	0	0	0	0	0	0	1	0
at NC State	DNP												

Junior • Guard • 5-11 • 188 • Hampton, Va. • Bethel

2011-12 SEASON:

- Had 10 points, six assists and three steals vs. Boston College
- Had 10 points vs. Virginia Tech
- Had six points, a season-high five rebounds and five assists at Georgia Tech
- Had a season-high six assists at #8 Duke
- · Had six points and four assists vs. Miami
- Had four points, five assists and three steals at LSU
- Had five assists vs. Towson
- Had four assists and a career-high four steals vs. Maryland-Eastern Shore
- Had eight points at Seattle
- Had 12 points, five assists and four rebounds at Oregon
- Had 11 points, four assists, three steals and three rebounds vs. George Mason
- Had four points, four assists and three steals vs. Longwood
- Had seven points and four assists vs. #14 Michigan
- Had seven points and five assists vs. Green Bay
- Scored a career-high 17 points (5-6 FG, 2-2 3FG, 5-5 FT) vs. Winthrop
- Had eight points (4-5 FG), three assists and three rebounds vs. South Carolina State

2011-12	GAM	E-BY-GA	ME:										
Opponent	GP-GS	FG-FGA	3FG-3FGA	FT-FTA	Off-Def	Total	Α	TO	Blk	Stl	PF	Min	Pts
SC State	1-1	4-5	0-0	0-0	0-3	3	3	1	1	0	2	29	8
Winthrop	2-2	5-6	2-2	5-5	1-1	2	1	2	0	1	4	23	17
vs. TCU	3-3	1-4	1-2	0-1	1-1	2	3	5	0	2	2	25	3
vs. Drexel	4-4	0-0	0-0	0-0	0-2	2	2	2	0	1	4	18	0
vs. Drake	5-5	0-2	0-1	1-2	0-0	0	1	3	0	1	3	33	1
Green Bay	6-6	2-4	0-0	3-3	0-0	0	5	3	1	1	0	26	7
Michigan	7-7	3-7	0-0	1-2	0-2	2	4	1	0	1	2	29	7
Longwood	8-8	2-5	0-0	0-0	0-1	1	4	1	1	3	1	22	4
George Mason	9-9	5-7	0-0	1-3	0-3	3	4	4	0	3	2	36	11
at Oregon	10-10	5-9	0-0	2-3	0-4	4	5	3	0	1	3	33	12
at Seattle	11-11	4-7	0-0	0-0	0-2	2	2	3	0	2	3	29	8
UMES	12-12	1-2	0-0	0-0	0-2	2	4	1	0	4	0	24	2
Towson	13-13	0-3	0-0	0-1	0-0	0	5	1	0	1	2	35	0
at LSU	14-14	0-4	0-0	4-5	1-1	2	5	2	0	3	1	37	4
Miami	15-15	3-7	0-1	0-0	1-1	2	4	2	0	2	3	30	6
at Duke	16-16	0-6	0-1	0-0	1-0	1	6	0	0	1	1	31	0
at Georgia Tech	17-17	3-8	0-0	0-0	0-5	5	5	2	0	2	1	25	6
Virginia Tech	18-18	4-12	1-2	1-5	1-1	2	0	3	0	3	4	30	10
Boston College	19-19	5-9	0-0	0-0	0-1	1	6	2	0	3	1	32	10
at NC State	20-20	1-3	0-0	3-6	0-2	2	1	4	0	1	1	32	5



POINTS	
Season:	17 vs. Winthrop (11/15/11)
Career:	17 vs. Winthrop (11/15/11)
ACC:	11 vs. North Carolina (1/8/11)

REBOUNDS

Season:	5 at Georgia Tech (1/19/12)
Career: ACC:	7 vs. Miami (1/16/10) 7 vs. Miami (1/16/10)
ACC.	7 vs. wiidiiii (1/10/10)

FG MADE

Season:	5 on four occasions
Career:	5 on six occasions
ACC:	5 on three occasions

FG ATTE	MPTS
Season:	12 vs. Virginia Tech (1/22/12)
Career:	14 at Boston College (1/19/11)
ACC:	14 at Boston College (1/19/11)

3 PT FG MADE

Season:	2 vs. Winthrop (11/15/11)
Career:	2 vs. Winthrop (11/15/11)
ACC:	1 on five occasions

3 PT FG ATTEMPTS

Season:	2 on three occasions
Career:	3 vs. Virginia Tech (2/19/11)
ACC:	3 vs. Virginia Tech (2/19/11)

FT MADE

5 vs. Winthrop (11/15/11) 5 vs. Winthrop (11/15/11) Season: Career: ACC: 3 on four occasions

FT ATTEMPTS

Season:	6 at NC State (1/28/12)
Career:	8 vs. Wichita State (11/24/10)
ACC:	6 vs. GT (1/22/11), at NCSU (1/28/12)

ASSISTS Season:

1

6 at Duke (1/12/12), vs. BC (1/26/12) Career: 10 vs. Howard (1/4/11) ACC: 7 at Georgia Tech (2/23/11)

TURNOVERS Season: 5 vs

5 vs. TCU (11/18/11) 6 vs. Washington (11/22/10) 5 at Florida State (2/12/11) Career: ACC:

BLOCKS

Season: Career: 1 on three occasions 1 on six occasions ACC: 1 vs. Duke (2/28/10)

STEALS	
Season:	4 vs. Md-Eastern Shore (12/27/11)
Career:	4 vs. Md-Eastern Shore (12/27/11)
ACC:	3 on five occasions

MINUTES

Season:	37 at LSU (1/2/12)
Career:	37 at Stanford (11/18/10), at LSU (1/2/12)
ACC:	35 vs. Clemson (2/2/11)

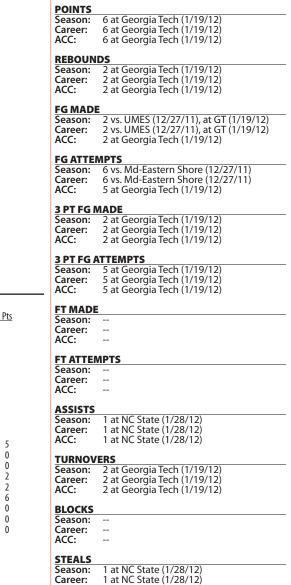
CAREE	R STAT	ISTICS														
Year	G-GS	Min-Avg.	FG-FGA	Pct.	3FG-3FGA	Pct.	FT-FTA	Pct.	Off-Def.	Reb-Avg.	PF-DQ	Ast	то	Blk	Stl	Pts-Avg
2009-10	31-11	512-16.5	31-84	.369	2-12	.167	9-16	.563	6-40	46-1.5	55-1	60	27	1	34	73-2.4
ACC	16-10	287-17.9	14-53	.264	0-7	.000	6-12	.500	5-18	23-1.4	34-1	31	13	1	19	34-2.1
2010-11	31-27	846-27.3	71-182	.390	5-14	.357	31-52	.596	13-60	73-2.4	72-0	109	58	2	40	178-5.7
ACC	16-14	432-27.0	39-108	.361	4-9	.444	11-18	.611	6-31	37-2.3	39-0	52	25	0	18	93-5.8
2011-12	20-20	579-29.0	48-110	.436	4-9	.444	21-36	.583	6-32	38-1.9	40-0	70	45	3	36	121-6.1
ACC	6-6	180-30.0	16-45	.356	1-4	.250	4-11	.364	3-10	13-2.2	11-0	22	13	0	12	37-6.2
CAREER	82-58	1937-23.6	150-376	.399	11-35	.314	61-104	.587	25-132	157-1.9	167-1	239	130	6	110	372-4.5
ACC	38-30	899-23.7	69-206	.335	5-20	.250	21-41	.512	14-59	73-1.9	84-1	105	51	1	49	164-4.3



Freshman • Guard • 6-6 • 197 • Merrill, Wis. • Merrill

2011-12 SEASON:

- · Had six points and two rebounds at Georgia Tech
- Had two points at #8 Duke
- Had two points vs. Miami
- Made collegiate debut vs. Maryland-Eastern Shore, scoring five points



SINGLE GAME BESTS

6 at Georgia Tech (1/19/12)

2011-12	GAM	E-BY-G/	AME:										
Opponent	GP-GS	FG-FGA	3FG-3FGA	FT-FTA	Off-Def	Total	Α	T0	Blk	Stl	PF	Min	Pts
SC State	DNP												
Winthrop	DNP												
vs. TCU	DNP												
vs. Drexel	DNP												
vs. Drake	DNP												
Green Bay	DNP												
Michigan	DNP												
Longwood	DNP												
George Mason	DNP												
at Oregon	DNP												
at Seattle	DNP												
UMES	1-0	2-6	1-4	0-0	0-0	0	0	1	0	0	2	15	5
Towson	2-0	0-0	0-0	0-0	0-0	0	0	0	0	0	0	3	0
at LSU	3-0	0-0	0-0	0-0	0-0	0	0	1	0	0	0	1	0
Miami	4-0	1-2	0-1	0-0	0-0	0	0	0	0	0	0	4	2
at Duke	5-0	1-2	0-1	0-0	0-0	0	0	0	0	0	1	10	2
at Georgia Tech		2-5	2-5	0-0	0-2	2	0	2	0	0	2	14	6
Virginia Tech	7-0	0-1	0-1	0-0	0-0	0	0	0	0	0	0	4	0
Boston College	8-0	0-1	0-1	0-0	0-1	1	0	1	0	0	1	10	0
at NC State	9-0	0-2	0-2	0-0	0-1	1	1	0	0	1	0	8	0

MINUTES

Career:

ACC:

MINIO I L.	<i>,</i>
Season:	15 vs. Md-Eastern Shore (12/27/11)
Career:	15 vs. Md-Eastern Shore (12/27/11)
ACC:	14 at Georgia Tech (1/19/12)

1 at NC State (1/28/12)

CAREE	R STAT	ISTICS														
Year	G-GS	Min-Avg.	FG-FGA	Pct.	3FG-3FGA	Pct.	FT-FTA	Pct.	Off-Def.	Reb-Avg.	PF-DQ	Ast	то	Blk	Stl	Pts-Avg
2011-12	9-0	69-7.7	6-19	.316	3-15	.200	0-0	.000	0-4	4-0.4	6-0	1	5	0	1	15-1.7
ACC	6-0	50-8.3	4-13	.308	2-11	.182	0-0	.000	0-4	4-0.7	4-0	1	3	0	1	10-1.7
CAREER	9-0	69-7.7	6-19	.316	3-15	.200	0-0	.000	0-4	4-0.4	6-0	1	5	0	1	15-1.7
ACC	6-0	50-8.3	4-13	.308	2-11	.182	0-0	.000	0-4	4-0.7	4-0	1	3	0	1	10-1.7

Senior • Center • 7-0 • 239 • Saint-Louis, Senegal • South Kent Prep

2011-12 SEASON:

• Suffered an injury to his right ankle at Georgia Tech on Jan. 19 and is expected to be out approximately six weeks

- Ranks T-6th in Virginia history with 108 career blocks
- Had six points and four rebounds at #8 Duke
- Had five points, five rebounds and four blocks vs. George Mason
- Had nine points and five rebounds vs. Longwood
- · Had eight points and four rebounds vs. Green Bay
- Had four points, five rebounds and four blocks vs. Drexel
- Had 10 points (3-4 FG, 4-4 FT) and three rebounds vs. Winthrop
- Had seven points and five rebounds vs. South Carolina State

Opponent	GP-GS	FG-FGA	3FG-3FGA	FT-FTA	Off-Def	Total	Α	T0	Blk	Stl	PF	Min	Pts
SC State	1-1	3-6	0-0	1-1	1-4	5	0	1	0	1	2	19	7
Winthrop	2-2	3-4	0-0	4-4	0-3	3	0	1	1	0	2	26	10
vs. TCU	3-3	1-2	0-0	3-4	2-2	4	0	2	0	0	4	19	5
vs. Drexel	4-4	2-5	0-0	0-0	2-3	5	1	1	4	0	4	33	4
vs. Drake	5-5	3-5	0-0	1-2	1-0	1	0	1	0	3	3	18	7
Green Bay	6-6	3-4	0-0	2-2	0-4	4	0	0	1	0	4	14	8
Michigan	7-7	0-1	0-0	0-0	2-2	4	1	0	1	0	3	19	0
Longwood	8-8	2-3	0-0	5-6	1-4	5	0	1	0	1	2	20	9
George Mason	9-9	2-4	0-0	1-2	3-2	5	1	1	4	1	4	31	5
at Oregon	10-10	2-5	0-0	0-0	2-3	5	1	0	0	0	4	20	4
at Seattle	11-11	1-2	0-0	1-6	0-3	3	0	1	1	0	2	18	3
UMES	12-12	2-4	0-0	0-0	1-2	3	1	2	1	0	2	20	4
Towson	13-13	0-3	0-0	3-4	4-1	5	0	2	1	0	3	18	3
at LSU	14-14	2-5	0-0	0-0	0-2	2	1	3	0	0	3	20	4
Miami	15-15	1-3	0-0	1-2	1-1	2	0	0	0	0	3	24	3
at Duke	16-16	2-2	0-0	2-2	0-4	4	0	2	0	0	4	23	6
at Georgia Tech	17-17	1-1	0-0	0-0	1-2	3	0	0	1	0	2	13	2
Virginia Tech	DNP												
Boston College	DNP												
at NC State	DNP												

SINGLE GAME BESTS

POINTS

Season:	10 vs. Winthrop (11/15/11)
Career: ACC:	15 at Wake (1/29/11), at Md. (3/5/11) 15 at Wake (1/29/11), at Md. (3/5/11)
ACC.	15 dl Wake (1/29/11), dl Wu. (5/5/11)

REBOUN	DS
Season:	5 on six occasions
Career:	15 vs. Maryland (1/27/11)
ACC:	15 vs. Maryland (1/27/11)

FG MADE	
Season:	3 on four occasions
Career:	7 at Maryland (3/5/11)
ACC:	7 at Maryland (3/5/11)

FG ATTEMPTS

Season:	6 vs. SC State (11/13/11)
Career:	10 at Wake Forest (1/29/11)
ACC:	10 at Wake Forest (1/29/11)

3 PT FG MADE Season: --

___ Career: ACC: --

<u>3 PT FG ATTEMPTS</u> Season: --Career: --

ACC:

FT MADE

5 vs. Longwood (12/3/11) Season: Career: 7 at Minnesota (11/29/10) ACC: 3 on three occasions

FT ATTEMPTS

6 vs. Longwood (12/3/11), at Seattle (12/21/11) 8 at Minn (11/29/10), at Wake (1/29/11) Season: Career: ACC: 8 at Wake Forest (1/29/11)

ASSISTS Season: Career: 1 on six occasions 2 vs. Auburn (12/20/08) 1 on four occasions ACC:

TURNOV	ERS
Season:	3 at LSU (1/2/12)
Career:	6 vs. Maryland (1/27/11)
ACC:	6 vs. Maryland (1/27/11)

BLOCKS

4 vs. Drexel (11/19/11), GMU (12/6/11) 5 vs. Hampton (12/23/09), at BC (1/19/11) Season: Career: ACC: 5 at Boston College (1/19/11)

STEALS

Season:	3 vs. Drake (11/21/11)
Career:	3 vs. Drake (11/21/11)
ACC:	2 at FSU (2/12/11), at GT (2/23/11)

MINUTES

Season:	33 vs. Drexel (11/19/11)
Career:	34 at Maryland (3/5/11)
ACC:	34 at Maryland (3/5/11)

CAREE	R STAT	ISTICS														
Year	G-GS	Min-Avg.	FG-FGA	Pct.	3FG-3FGA	Pct.	FT-FTA	Pct.	Off-Def.	Reb-Avg.	PF-DQ	Ast	то	Blk	Stl	Pts-Avg
2008-09	22-16	381-17.3	25-65	.385	0-0	.000	6-21	.286	36-65	101-4.6	61-2	6	18	35	0	56-2.5
ACC	14-12	245-17.5	15-42	.357	0-0	.000	1-8	.125	24-36	60-4.3	35-1	0	12	20	0	31-2.2
2009-10	25-5	316-12.6	14-42	.333	0-0	.000	11-18	.611	27-63	90-3.6	50-1	4	13	19	4	39-1.6
ACC	14-2	176-12.6	4-15	.267	0-0	.000	4-5	.800	13-33	46-3.3	32-0	2	9	5	2	12-0.9
2010-11	31-27	697-22.5	59-112	.527	0-0	.000	39-70	.557	62-109	171-5.5	91-1	3	35	39	10	157-5.1
ACC	16-16	437-27.3	45-75	.600	0-0	.000	22-46	.478	38-71	109-6.8	51-1	2	25	27	7	112-7.0
2011-12	17-17	355-20.9	30-59	.508	0-0	.000	24-35	.686	21-42	63-3.7	51-0	6	18	15	6	84-4.9
ACC	3-3	60-20.0	4-6	.667	0-0	.000	3-4	.750	2-7	9-3.0	9-0	0	2	1	0	11-3.7
CAREER	95-65	1749-18.4	128-278	.460	0-0	.000	80-144	.556	146-279	425-4.5	253-4	19	84	108	20	336-3.5
ACC	47-33	918-19.5	68-138	.493	0-0	.000	30-63	.476	77-147	224-4.8	127-2	4	48	53	9	166-3.5



Sophomore • Guard • 6-6 • 211 • Chelan, Wash. • Chelan

2011-12 SEASON:

- Has scored in double figures in 16 games this season
- Had 12 points and five rebounds at NC State
- Had 10 points and seven rebounds vs. Virginia Tech
- Had 16 points, five rebounds and three assists at Georgia Tech
- Had 14 points and five rebounds at #8 Duke
- Had 14 points and five rebounds at LSU
- Had 17 points and seven rebounds vs. Towson
- Had 10 points, three assists and two blocks vs. Maryland-Eastern Shore
- Had 14 points at Seattle
- Had 15 points and five rebounds at Oregon
- Had 11 points and four rebounds vs. George Mason
- Had 13 points vs. Longwood
- Had 18 points, seven rebounds and tied a career high with four steals vs. #14 Michigan
- · Had 18 points vs. Drake
- Had 12 points vs. Drexel
- Had 13 points, six rebounds and three assists vs. TCU
- Had 13 points, six rebounds and tied a career high with four assists vs. South Carolina State

2011-12	2 GAM	E-BY-G/	AME:										
Opponent	GP-GS	FG-FGA	3FG-3FGA	FT-FTA	Off-Def	Total	Α	T0	Blk	Stl	PF	Min	Pts
SC State	1-1	4-10	3-8	2-2	1-5	6	4	1	0	1	0	26	13
Winthrop	2-2	2-10	2-8	0-0	0-2	2	2	1	0	0	2	35	6
vs. TCU	3-3	3-9	2-6	5-6	0-6	6	3	0	0	0	2	26	13
vs. Drexel	4-4	3-6	1-3	5-5	0-1	1	1	1	0	1	2	30	12
vs. Drake	5-5	6-11	0-2	6-6	0-1	1	2	3	0	1	2	35	18
Green Bay	6-6	2-3	1-1	3-4	2-4	6	1	0	0	1	1	29	8
Michigan	7-7	5-12	3-7	5-5	1-6	7	0	1	1	4	2	36	18
Longwood	8-8	5-10	0-4	3-3	0-1	1	1	1	0	0	1	24	13
George Mason	9-9	5-6	1-2	0-1	0-4	4	2	3	0	0	3	22	11
at Oregon	10-10	6-13	2-4	1-1	1-4	5	0	1	0	1	1	35	15
at Seattle	11-11	4-8	1-4	5-6	0-1	1	2	2	0	2	4	33	14
UMES	12-12	4-9	2-5	0-0	0-2	2	3	0	2	0	0	27	10
Towson	13-13	5-11	2-5	5-9	3-4	7	0	0	0	1	2	35	17
at LSU	14-14	5-9	2-3	2-2	1-4	5	2	3	0	2	1	35	14
Miami	15-15	1-5	1-2	0-1	0-2	2	0	3	0	1	3	29	3
at Duke	16-16	5-11	1-4	3-4	3-2	5	2	0	0	0	2	25	14
at Georgia Tech	n 17-17	7-10	1-1	1-2	1-4	5	3	1	1	0	2	27	16
Virginia Tech	18-18	4-8	0-3	2-4	4-3	7	1	3	1	1	2	37	10
Boston College	9-19-19	3-7	2-3	0-0	0-5	5	1	1	0	0	4	26	8
at NC State	20-20	4-9	2-4	2-2	1-4	5	1	1	1	0	0	32	12

SINGLE GAME BESTS

POINTS Season:

18 vs. Drake (11/21/11), Michigan (11/29/11) Career: 24 at Minnesota (11/29/10) ACC: 19 vs. NC State (3/1/11)

REBOUNDS

Season:	7 on three occasions
Career:	10 vs. Boston College (2/26/11)
ACC:	10 vs. Boston College (2/26/11)

FG MADI	E
Season:	7 at Georgia Tech (1/19/12)
Career:	8 vs. Wash (11/22/10), at Minn (11/29/10)
ACC:	7 at Georgia Tech (1/19/12)

FG ATTEMPTS

13 at Oregon (12/18/11) 14 vs. Radford (12/7/10), at FSU (2/12/11) 14 at Florida State (2/12/11) Season: Career: ACC:

<u>3 PT FG MADE</u> Season: 3 vs.

3 vs. SCSU (11/13/11), Michigan (11/29/11) 5 vs. Howard (1/4/11) Career: ACC: 4 on four occasions

3 PT FG ATTEMPTS Season: 8 vs. SC Sta

8 vs. SC State (11/13/11), Winthrop (11/15/11) Career: 10 vs. Radford (12/7/10) 9 at FSU (2/12/11), at GT (2/23/11) ACC:

FT MADE Season:

Season:	6 vs. Drake (11/21/11)
Career:	7 vs. NC State (3/1/11)
ACC:	7 vs. NC State (3/1/11)

FT ATTEMPTS

Season:	9 vs. Towson (12/30/11)
Career:	9 vs. Towson (12/30/11)
ACC:	7 vs. NC State (3/1/11)

ASSISTS

4 vs. SC State (11/13/11) 4 vs. Iowa St (12/30/10), SC State (11/13/11) 3 vs. NCSU (3/1/11), at GT (1/19/12) Season: Career: ACC:

TURNOV	ERS
Season:	3 on five occasions
Career:	3 on 12 occasions
ACC:	3 on five occasions

BLOCKS

2 vs. Md-Eastern Shore (12/27/11) Season: 2 vs. LSU (1/2/11), UMES (12/27/11) Career: ACC: 1 on nine occasions

STEALS

Season:	4 vs. Michigan (11/29/11)
Career:	4 vs. Miami (3/10/11), Michigan (11/29/11)
ACC:	3 at Miami (2/5/11), vs. VT (2/19/11)

(11/20/11)

MINUTES

Season:	37 vs. Virginia Tech (1/22/12)
Career:	41 at Miami (2/5/11)
ACC:	41 at Miami (2/5/11)

CAREE	CAREER STATISTICS															
Year	G-GS	Min-Avg.	FG-FGA	Pct.	3FG-3FGA	Pct.	FT-FTA	Pct.	Off-Def.	Reb-Avg.	PF-DQ	Ast	то	Blk	Stl	Pts-Avg
2010-11	31-25	910-29.4	107-256	.418	65-156	.417	44-58	.759	35-100	135-4.4	69-2	39	49	11	27	323-10.4
ACC	16-13	512-32.0	55-140	.393	39-93	.419	30-39	.769	18-63	81-5.1	35-2	22	25	6	13	179-11.2
2011-12	20-20	604-30.2	83-177	.469	29-79	.367	50-63	.794	18-65	83-4.2	36-0	31	26	6	16	245-12.3
ACC	6-6	176-29.3	24-50	.480	7-17	.412	8-13	.615	9-20	29-4.8	13-0	8	9	3	2	63-10.5
CAREER	51-45	1514-29.7	190-433	.439	94-235	.400	94-121	.777	53-165	218-4.3	105-2	70	75	17	43	568-11.1
ACC	22-19	688-31.3	79-190	.416	46-110	.418	38-52	.731	27-83	110-5.0	48-2	30	34	9	15	242-11.0



Senior • Guard • 6-1 • 184 • Philadelphia, Pa. • The William Penn Charter School

2011-12 SEASON:

- · Missed the first two games this season due to injury
- One of two fifth-year seniors on the team (Mike Scott)
- Enters the game 5th in school history with 180 career 3-pointers
- · Has scored in double figures in eight games this season
- Had 12 points (4-5 3FG) at NC State
- Had 10 points at Georgia Tech
- Had 17 points and three steals at LSU
- Had 20 points and five rebounds vs. Towson
- Had six assists vs. Maryland-Eastern Shore
- Had 11 points at Seattle

- Had nine points and four assists at Oregon
- Had 18 points (6-11 FG, 4-6 3FG) and four steals vs. George Mason
- Had 14 points, seven assists, five rebounds and three steals vs. Longwood
- Had 11 points and six assists vs. #14 Michigan
- Had eight points and five rebounds vs. Drexel

Opponent	GP-GS	FG-FGA	AME: 3FG-3FGA	FT-FTA	Off-Def	Total	Α	TO	Blk	Stl	PF	Min	Pts
SC State	DNP												
Ninthrop	DNP												
/s. TCU	1-0	2-2	2-2	0-1	0-0	0	1	1	0	0	0	21	6
/s. Drexel	2-0	2-7	1-4	3-4	0-5	5	0	2	0	2	0	22	8
vs. Drake	3-0	1-3	0-1	2-3	0-3	3	1	1	0	3	4	19	4
Green Bay	4-1	1-4	0-2	0-0	0-1	1	1	1	0	2	2	21	2
Michigan	5-2	3-10	3-10	2-2	0-1	1	6	1	0	1	1	34	11
ongwood	6-3	5-10	4-9	0-0	1-4	5	7	2	0	3	3	28	14
George Mason	7-4	6-11	4-6	2-2	0-2	2	1	1	1	4	0	32	18
at Oregon	8-5	3-10	3-8	0-0	0-3	3	4	1	0	0	2	34	9
nt Seattle	9-6	3-5	3-5	2-2	0-3	3	3	3	0	1	3	37	11
JMES	10-7	1-5	1-5	0-0	0-2	2	6	0	0	1	1	27	3
lowson	11-8	6-12	4-8	4-4	2-3	5	2	3	0	2	0	35	20
at LSU	12-9	6-12	4-7	1-2	0-2	2	1	2	0	3	2	34	17
Miami	13-10	2-8	2-7	0-0	0-2	2	2	0	0	0	1	35	6
at Duke	14-11	0-8	0-5	0-0	0-3	3	5	3	0	2	1	37	0
at Georgia Tech	15-12	4-8	2-6	0-0	0-3	3	1	1	0	0	3	29	1(
/irginia Tech	16-13	0-7	0-6	5-6	1-6	7	1	1	0	0	2	37	5
Boston College	17-14	3-8	2-4	0-0	0-3	3	2	2	0	4	3	32	8
nt NC State	18-15	4-6	4-5	0-0	0-4	4	3	4	0	1	2	36	12



POINTS Season:

Season:	20 vs. Towson (12/30/11)
Career:	25 at Maryland (3/5/11)
ACC:	25 at Maryland (3/5/11)

REBOUNDS

Season:	7 vs. Virginia Tech (1/22/12)
Career:	8 on three occasions
ACC:	8 at NCSU (1/9/10), at Clemson (2/20/10)

FG MADE

I G MADE	
Season:	6 on three occasions
Career: ACC:	8 vs. Liberty (11/25/08), vs. BC (3/11/10) 7 at FSU (2/12/11), at Md. (3/5/11)

FG ATTEMPTS

12 vs. Towson (12/30/11), at LSU (1/2/12) 16 at Florida State (2/12/11) 16 at Florida State (2/12/11) Season: Career: ACC:

3 PT FG MADE Season: 4 on

4 on five occasions 6 vs. Liberty (11/25/08), at Md. (3/5/11) Career: ACC: 6 at Maryland (3/5/11)

<u>3 PT FG ATTEMPTS</u> Season: 10 vs. Mich Career: 11 at Flori 10 vs. Mich (11/29/11), at Oregon (12/18/11) 11 at Florida State (2/12/11) ACC: 11 at Florida State (2/12/11)

FT MADE

5 vs. Virginia Tech (1/22/12) Season: Career: 5 at Md (3/5/11), vs. VT (1/22/12) ACC: 5 at Md (3/5/11), vs. VT (1/22/12)

FT ATTEMPTS

Season:	6 vs. Virginia Tech (1/22/12)
Career:	8 vs. Florida State (1/24/09)
ACC:	8 vs. Florida State (1/24/09)

ASSISTS Season: Career: 7 vs. Longwood (12/3/11) 8 at Virginia Tech (1/10/09) 8 at Virginia Tech (1/10/09) ACC:

TURNOV	ERS
Season:	4 at NC State (1/28/12)
Career:	6 vs. Clemson (2/15/09)
ACC:	6 vs. Clemson (2/15/09)

BLOCKS

1 vs. George Mason (12/6/11) Season: 3 at Miami (2/5/11) Career: ACC: 3 at Miami (2/5/11)

STEALS	
Season:	4 vs. GMU (12/6/11), BC (1/26/12)
Career:	5 vs. Florida State (1/24/09)
ACC:	5 vs. Florida State (1/24/09)

MINIITES

INTER OF LO	•
Season:	37 on three occasions
Career:	40 vs. Virginia Tech (1/28/10)
ACC:	40 vs. Virginia Tech (1/28/10)

CAREE	R STAT	ISTICS														
Year	G-GS	Min-Avg.	FG-FGA	Pct.	3FG-3FGA	Pct.	FT-FTA	Pct.	Off-Def.	Reb-Avg.	PF-DQ	Ast	то	Blk	Stl	Pts-Avg
2007-08	8-0	62-7.8	3-12	.250	1-7	.143	0-2	.000	3-6	9-1.1	8-0	15	9	1	3	7-0.9
ACC																
2008-09	28-15	669-23.9	82-213	.385	33-105	.314	20-35	.571	9-57	66-2.4	68-2	84	70	2	36	217-7.8
ACC	16-7	362-22.6	32-101	.317	12-56	.214	6-16	.375	6-27	33-2.1	33-0	44	37	0	18	82-5.1
2009-10	31-29	899-29.0	94-252	.373	61-162	.377	27-34	.794	12-107	119-3.8	63-0	80	57	8	38	276-8.9
ACC	16-14	461-28.8	38-128	.297	24-83	.289	15-18	.833	6-61	67-4.2	30-0	41	23	3	14	115-7.2
2010-11	24-11	614-25.6	63-177	.356	46-119	.387	16-28	.571	10-64	74-3.1	44-1	54	29	4	32	188-7.8
ACC	16-9	444-27.8	45-123	.366	34-78	.436	13-19	.684	8-44	52-3.3	33-1	42	18	3	22	137-8.6
2011-12	18-15	550-30.6	52-136	.382	39-100	.390	21-26	.808.	4-50	54-3.0	30-0	47	29	1	29	164-9.1
ACC	6-6	206-34.3	13-45	.289	10-33	.303	5-6	.833	1-21	22-3.7	12-0	14	11	0	7	41-6.8
CAREER	109-70	2794-25.6	294-790	.372	180-493	.365	84-125	.672	38-284	322-3.0	213-3	280	194	16	138	852-7.8
ACC	54-36	1473-27.3	128-397	.322	80-250	.320	39-59	.661	21-153	174-3.2	108-1	141	89	6	61	375-6.9

C



Freshman • Guard • 6-5 • 215 • Norcross, Ga. • Greater Atlanta Christian School

2011-12 SEASON:

- Had seven points at NC State
- Had six points, a career-high seven rebounds, three assists and two steals vs. Boston College in
- a career-high 32 minutes
- Had eight points vs. Virginia Tech
- Had five points at #8 Duke
- Had five points, four rebounds and two assists in ACC debut vs. Miami
- Had nine points and five rebounds vs. Towson
- Had 10 points (8-9 FTs, including 6-6 in final 2:04) and three assists at Seattle
- Had nine points and six rebounds at Oregon
- Had seven points vs. George Mason
- Had six points and three rebounds vs. Longwood
- Had 16 points (5-7 FG, 3-4 3FG) and five rebounds vs. #14 Michigan
- Had two points, four rebounds, three assists and two blocks vs. Green Bay
- Had eight points and five rebounds vs. Drake
- Had eight points, three assists and three rebounds vs. Winthrop
- Had nine points, four assists and two rebounds vs. South Carolina State in collegiate debut

2011-12						T . 1		-		C .1	0.5		
<u>Opponent</u>	GP-GS	FG-FGA	3FG-3FGA	FT-FTA	Off-Def	Total	A	TO	Blk	Stl	PF	Min	Pts
SC State	1-0	2-3	1-2	4-4	0-2	2	4	2	0	1	0	22	9
Winthrop	2-0	2-6	2-5	2-2	2-1	3	3	2	0	1	3	30	8
vs. TCU	3-0	1-4	1-3	3-4	0-1	1	0	4	0	0	2	16	6
vs. Drexel	4-0	1-3	0-1	0-0	1-2	3	0	1	0	1	0	18	2
vs. Drake	5-0	3-7	0-0	2-2	0-5	5	2	1	0	1	2	29	8
Green Bay	6-0	0-3	0-1	2-2	0-4	4	3	2	2	0	1	19	2
Michigan	7-0	5-7	3-4	3-6	2-3	5	1	2	0	0	1	24	16
Longwood	8-0	2-7	1-3	1-2	0-3	3	2	1	0	0	1	20	6
George Mason	9-0	3-8	1-4	0-0	0-1	1	0	1	0	0	2	17	7
at Oregon	10-0	4-8	1-3	0-0	1-5	6	1	1	0	0	1	24	9
at Seattle	11-0	1-5	0-1	8-9	0-0	0	3	1	0	0	2	18	10
UMES	12-0	1-7	1-4	0-0	0-4	4	4	3	0	0	1	23	3
Towson	13-0	2-9	1-5	4-4	1-4	5	1	2	0	0	1	20	9
at LSU	14-0	1-2	0-0	0-0	0-2	2	0	2	Ō	1	1	13	2
Miami	15-0	2-5	1-1	0-0	2-2	4	2	2	Ō	0	1	21	5
at Duke	16-0	2-7	1-3	0-0	1-1	2	0	1	0	0	1	17	5
at Georgia Tech	17-0	1-5	0-2	1-2	1-2	3	1	0	1	Õ	0	18	3
Virginia Tech	18-0	2-5	0-2	4-5	0-2	2	1	2	0	Õ	2	25	8
Boston College	19-0	3-7	0-2	0-0	0-7	7	3	1	Ő	2	0	32	6
at NC State	20-0	3-7	1-4	0-0	0-1	1	Ő	1	0	1	1	28	7
at ne state	20-0	5-7	1-4	0-0	0-1	I	0	'	U	1	I	20	/

SINGLE GAME BESTS

POINTS

Season:	16 vs. Michigan (11/29/11)
Career:	16 vs. Michigan (11/29/11)
ACC:	8 vs. Virginia Tech (1/22/12)

REBOUNDS

Season:	7 vs. Boston College (1/26/12)
Career:	7 vs. Boston College (1/26/12)
ACC:	7 vs. Boston College (1/26/12)
	-

FG MADE

I G MAD	
Season:	5 vs. Michigan (11/29/11)
Career:	5 vs. Michigan (11/29/11)
ACC:	3 vs. BC (1/26/12), at NCSU (1/28/12)

FG ATTEMPTS

Season:	9 vs. Towson (12/30/11)
Career:	9 vs. Towson (12/30/11)
ACC:	7 on three occasions

3 PT FG MADE

Season:	3 vs. Michigan (11/29/11)
Career:	3 vs. Michigan (11/29/11)
ACC:	1 on three occasions

3 PT FG ATTEMPTS Season: 5 vs. Winth

5 vs. Winthrop (11/15/11), Towson (12/30/11) 5 vs. Winthrop (11/15/11), Towson (12/30/11) Career: ACC: 4 at NC State (1/28/12)

FT MADE

Season:	8 at Seattle (12/21/11)
Career:	8 at Seattle (12/21/11)
ACC:	4 vs. Virginia Tech (1/22/12)

FT ATTEMPTS

Season:	9 at Seattle (12/21/11)
Career:	9 at Seattle (12/21/11)
ACC:	5 vs. Virginia Tech (1/22/12)

ASSISTS

Δ

4 vs. SCSU (11/13/11), UMES (12/27/11)
4 vs. SCSU (11/13/11), UMES (12/27/11)
3 vs. Boston College (1/26/12)

TURNOVERS

Season:	4 vs. TCU (11/18/11)
Career:	4 vs. TCU (11/18/11)
ACC:	2 vs. Miami (1/7/12), VT (1/22/12)

BLOCKS

Season:	2 vs. Green Bay (11/25/11)
Career:	2 vs. Green Bay (11/25/11)
ACC:	1 at Georgia Tech (1/19/12)

STEALS

Season:	2 vs. Boston College (1/26/12)
Career:	2 vs. Boston College (1/26/12)
ACC:	2 vs. Boston College (1/26/12)

MINUTES

Season:	32 vs. Boston College (1/26/12)
Career:	32 vs. Boston College (1/26/12)
ACC:	32 vs. Boston College (1/26/12)

CAREE	R STAT	ISTICS														
Year	G-GS	Min-Avg.	FG-FGA	Pct.	3FG-3FGA	Pct.	FT-FTA	Pct.	Off-Def.	Reb-Avg.	PF-DQ	Ast	то	Blk	Stl	Pts-Avg
2011-12	20-0	434-21.7	41-115	.357	15-50	.300	34-42	.810	11-52	63-3.2	23-0	31	32	3	8	131-6.6
ACC	6-0	141-23.5	13-36	.361	3-14	.214	5-7	.714	4-15	19-3.2	5-0	7	7	1	3	34-5.7
CAREER	20-0	434-21.7	41-115	.357	15-50	.300	34-42	.810	11-52	63-3.2	23-0	31	32	3	8	131-6.6
ACC	6-0	141-23.5	13-36	.361	3-14	.214	5-7	.714	4-15	19-3.2	5-0	7	7	1	3	34-5.7

MIKESCOTT

Senior • Forward • 6-8 • 237 • Chesapeake, Va. • Hargrave Military Academy

2011-12 SEASON:

- Wooden Award Midseason Top 25 list
- 2nd-Team Sporting News midseason All-American
- Preseason All-ACC
- ACC's leading active scorer (1,297 pts) and rebounder (844 rebs)
- Ranks 5th in Virginia history in career rebounding and 24th in career scoring
- His 29 career double-doubles leads active ACC players and ranks T-3rd in UVa history
- Named to Paradise Jam All-Tournament Team
- Three-time ACC Player of the Week (Dec. 19, Dec. 26, Jan. 9)
- Had 18 points at NC State
- Had 18 points and seven rebounds at Georgia Tech
- Tied an ACC career high with 23 points, and had nine rebounds, at #8 Duke
- Had an ACC career-high 23 points, along with eight rebounds vs. Miami
- Had 12 points and nine rebounds at LSU
- Had 17 points, six rebounds and two assists vs. Maryland-Eastern Shore
- Had a career-high 33 points (most by an ACC player this season) and 14 rebounds at Seattle
- Had 17 points and 13 rebounds at Oregon
- Had 20 points, nine rebounds and tied a career high with four assists vs. Longwood
- Had 18 points, 11 rebounds and three assists vs. #14 Michigan
- Had 15 points and 10 rebounds vs. Green Bay
- Had 14 points and nine rebounds vs. Drake
- Had 21 points and 10 rebounds vs. Drexel for first double-double of the season
- Had 18 points and eight rebounds vs. Winthrop in his 100th career game

2011-12 GAME-BY-GAME:

Opponent	GP-GS	FG-FGA	3FG-3FGA	FT-FTA	Off-Def	Total	Α	T0	Blk	Stl	PF	Min	Pts
SC State	1-1	3-9	0-0	2-4	7-8	15	2	1	0	1	2	24	8
Winthrop	2-2	6-9	0-0	6-6	1-7	8	0	2	1	0	1	30	18
vs. TCU	3-3	5-10	0-0	3-6	3-5	8	2	3	0	3	2	35	13
vs. Drexel	4-4	6-14	1-2	8-10	1-9	10	2	0	0	0	1	34	21
vs. Drake	5-5	4-6	0-1	6-6	2-7	9	2	4	0	0	3	35	14
Green Bay	6-6	6-9	0-0	3-5	3-7	10	0	2	1	1	0	27	15
Michigan	7-7	6-11	0-1	6-7	3-8	11	3	2	1	1	0	30	18
Longwood	8-8	6-6	1-1	7-8	5-4	9	4	2	0	0	0	24	20
George Mason	9-9	3-3	1-1	4-6	1-1	2	1	3	0	1	4	27	11
at Oregon	10-10	5-7	0-0	7-7	5-8	13	1	1	0	0	3	28	17
at Seattle	11-11	12-14	0-0	9-11	6-8	14	2	3	1	0	2	37	33
UMES	12-12	8-12	0-0	1-1	2-4	6	2	2	0	0	2	15	17
Towson	13-13	3-7	0-1	1-2	1-1	2	1	2	0	1	4	26	7
at LSU	14-14	5-9	0-0	2-2	1-8	9	2	2	0	2	2	35	12
Miami	15-15	9-20	0-1	5-7	3-5	8	1	0	0	1	2	33	23
at Duke	16-16	10-19	1-2	2-3	3-6	9	1	2	0	1	0	34	23
at Georgia Tech	17-17	7-13	0-1	4-4	3-4	7	2	1	0	0	2	27	18
Virginia Tech	18-18	4-9	0-0	2-2	2-4	6	0	3	0	0	0	36	10
Boston College	19-19	7-11	0-0	4-4	0-4	4	2	1	1	0	1	33	18
at NC State	20-20	5-11	0-0	8-11	2-3	5	1	0	1	0	3	36	18

SINGLE GAME BESTS

POINTS

Season:	33 at Seattle (12/21/11)
Career:	33 at Seattle (12/21/11)
ACC:	23 vs. Miami (1/7/12), at Duke (1/12/12)

REBOUNDS

Season:	15 vs. SC State (11/13/11)
Career:	18 vs. VMI (11/16/08)
ACC:	13 at VT (2/13/10), at VT (12/5/10)

FG MADE

Season:	12 at Seattle (12/21/11)
Career:	12 at Seattle (12/21/11)
ACC:	10 at Duke (1/12/12)

FG ATTEMPTS

Season:	20 vs. Miami (1/7/12)
Career:	20 vs. Miami (1/7/12)
ACC:	20 vs. Miami (1/7/12)

3 PT FG MADE Season: 1 on

Season:1 on four occasionsCareer:2 vs. Georgia Tech (3/13/08)ACC:2 vs. Georgia Tech (3/13/08)

3 PT FG ATTEMPTS Season: 2 vs. Drexe

Season:2 vs. Drexel (11/19/11), at Duke (1/12/12)Career:2 on five occasionsACC:2 on four occasions

FT MADE

 Season:
 9 at Seattle (12/21/11)

 Career:
 13 vs. Oklahoma (11/23/10)

 ACC:
 10 at Maryland (1/20/09)

FT ATTEMPTS

Season: 11 at Sea (12/21/11), at NCSU (1/28/12) Career: 15 vs. Oklahoma (11/23/10) ACC: 11 at NC State (1/28/12)

ASSISTS

 Season:
 4 vs. Longwood (12/3/11)

 Career:
 4 at Syr (11/28/08), vs. Longwood (12/3/11)

 ACC:
 3 on three occasions

TURNOVERS

	LING
Season:	4 vs. Drake (11/21/11)
Career:	6 vs. Radford (12/7/10)
ACC:	4 vs. Maryland (3/7/09)

BLOCKS

 Season:
 1 on six occasions

 Career:
 3 vs. Duke (3/5/08), vs. Richmond (3/18/08)

 ACC:
 3 vs. Duke (3/5/08)

STEALS Season: 3 vs. TCU (11/18/11) Career: 3 on five occasions ACC: 3 vs. FSU (1/24/09), vs. Clemson (2/15/09)

CC:	3 vs. FSU	(1/24/09), v	vs. Clemson	(2/15/09)

MINUTES

(

Season:	37 at Seattle (12/21/11)
Career:	40 vs. Clemson (2/15/09), vs. VT (1/28/10)
ACC:	40 vs. Clemson (2/15/09), vs. VT (1/28/10)

CAREE	R STAT	ISTICS														
Year	G-GS	Min-Avg.	FG-FGA	Pct.	3FG-3FGA	Pct.	FT-FTA	Pct.	Off-Def.	Reb-Avg.	PF-DQ	Ast	то	Blk	Stl	Pts-Avg
2007-08	32-21	579-18.1	63-143	.441	4-10	.400	52-74	.703	67-101	168-5.3	69-1	15	25	12	20	182-5.7
ACC	16-14	310-19.4	30-77	.390	1-4	.250	20-33	.606	30-50	80-5.0	39-1	6	15	5	8	81-5.1
2008-09	28-19	774-27.6	111-204	.544	2-6	.333	63-85	.741	95-113	208-7.4	68-2	21	49	9	24	287-10.3
ACC	16-7	431-26.9	59-110	.536	2-2	1.000	39-52	.750	45-50	95-5.9	41-1	11	30	5	14	159-9.9
2009-10	28-25	768-27.4	143-283	.505	3-7	.429	46-64	.719	64-137	201-7.2	54-1	35	46	8	17	335-12.0
ACC	16-15	417-26.1	73-161	.453	3-6	.500	25-30	.833	33-62	95-5.9	26-0	18	27	4	11	174-10.9
2010-11	10-9	337-33.7	53-110	.482	1-1	1.000	52-59	.881	38-64	102-10.2	16-0	16	24	7	3	159-15.9
ACC	1-1	38-38.0	9-14	.643	1-1	1.000	2-3	.667	4-9	13-13.0	0-0	2	1	1	0	21-21.0
2011-12	20-20	606-30.3	120-209	.574	4-11	.364	90-112	.804	54-111	165-8.3	34-0	31	36	6	12	334-16.7
ACC	6-6	199-33.2	42-83	.506	1-4	.250	25-31	.806	13-26	39-6.5	8-0	7	7	2	2	110-18.3
CAREER	118-94	3064-26.0	490-949	.516	14-35	.400	303-394	.769	318-526	844-7.2	241-4	118	180	42	76	1297-11.0
ACC	55-43	1395-25.4	213-445	.479	8-17	.471	111-149	.745	125-197	322-5.9	114-2	44	80	17	35	545-9.9



Sophomore • Forward • 6-8 • 234 • Charlotte, N.C. • Charlotte Christian School

2011-12 SEASON:

- Had a career-high 10 points, along with five rebounds vs. Boston College
- Had four points and seven rebounds (tied ACC high) at Georgia Tech
- Had six points and six rebounds at #8 Duke
- · Had seven rebounds vs. Miami, tying his ACC career high
- · Had four points and two rebounds at LSU
- Had nine points and a tied a career high with nine rebounds vs. Maryland-Eastern Shore
- Had four points and five rebounds vs. George Mason
- Had five points and a career-high nine rebounds vs. Longwood
- Had eight points and five rebounds vs. Green Bay
- Had six points and three rebounds vs. Drake
- Had two points, seven rebounds and tied a career high with three assists vs. Winthrop
- Had eight points and two rebounds vs. South Carolina State

2011-12	GAM	E-BY-G/	AME:										
Opponent	GP-GS	FG-FGA	3FG-3FGA	FT-FTA	Off-Def	Total	Α	TO	Blk	Stl	PF	Min	Pts
SC State	1-0	3-4	0-0	2-4	1-1	2	0	2	0	1	4	22	8
Winthrop	2-0	1-1	0-0	0-0	2-5	7	3	1	1	0	2	20	2
vs. TCU	3-0	0-1	0-0	0-1	0-2	2	1	1	0	2	4	26	0
vs. Drexel	4-0	0-0	0-0	0-0	0-0	0	2	1	0	0	1	10	0
vs. Drake	5-0	3-4	0-0	0-0	1-2	3	0	0	0	0	4	14	6
Green Bay	6-0	3-5	0-0	2-3	0-5	5	0	2	1	0	1	19	8
Michigan	7-0	0-1	0-0	0-0	0-2	2	1	0	0	0	1	15	0
Longwood	8-0	2-4	0-0	1-3	2-7	9	0	0	1	0	0	16	5
George Mason	9-0	2-3	0-0	0-1	1-4	5	1	0	1	0	2	21	4
at Oregon	10-0	0-2	0-0	1-2	0-1	1	0	1	0	0	4	15	1
at Seattle	11-0	0-0	0-0	1-2	0-0	0	0	0	0	0	1	13	1
UMES	12-0	4-6	0-0	1-2	2-7	9	1	1	0	0	1	21	9
Towson	13-0	0-0	0-0	1-2	1-2	3	0	0	1	1	0	22	1
at LSU	14-0	2-6	0-0	0-2	1-1	2	0	0	0	1	3	18	4
Miami	15-0	0-3	0-0	0-0	2-5	7	1	0	0	1	1	15	0
at Duke	16-0	3-4	0-0	0-0	3-3	6	2	1	0	0	4	15	6
at Georgia Tech		2-4	0-0	0-1	3-4	7	0	1	0	0	2	22	4
Virginia Tech	18-1	1-3	0-0	0-0	1-0	1	1	0	0	1	3	25	2
Boston College	19-2	4-7	0-0	2-2	2-3	5	2	0	1	0	2	22	10
at NC State	20-3	1-3	0-0	2-2	0-1	1	1	1	0	1	4	16	4

SINGLE GAME BESTS

POINTS

Season:	10 vs. Boston College (1/26/12)
Career:	10 vs. Boston College (1/26/12)
ACC:	10 vs. Boston College (1/26/12)

REBOUN	DS
Season:	9 vs. Longwood (12/3/11), UMES (12/27/11)
Career:	9 vs. Longwood (12/3/11), UMES (12/27/11)
ACC:	7 on three occasions

FG MADE

1

Season:	4 vs. UMES (12/27/11), BC (1/26/12)
Career:	4 on three occasions
ACC:	4 vs. Boston College (1/26/12)

FG ATTEMPTS

Season:	7 vs. Boston College (1/26/12)
Career:	7 vs. Boston College (1/26/12)
ACC:	7 vs. Boston College (1/26/12)

3 PT FG MADE Season: --

Season:	
Career:	1 vs. North Carolina (1/8/11)
ACC:	1 vs. North Carolina (1/8/11)

3 PT FG A	TTEMPTS
Season: Career: ACC:	 1 on eight occasions 1 on five occasions

FT MADE

Season:	2 on four occasions
Career:	3 vs. Georgia Tech (1/22/11)
ACC:	3 vs. Georgia Tech (1/22/11)

FT ATTEMPTS

Season:	4 vs. SC State (11/13/11)
Career:	4 vs. GT (1/22/11), SC State (11/13/11)
ACC:	4 vs. Georgia Tech (1/22/11)

<u>ASSISTS</u>

Season:	3 vs. Winthrop (11/15/11)
Career:	3 on four occasions
ACC:	3 at Miami (2/5/11), at GT (2/23/11)

TURNOVERS

Season:	2 vs. SCSU (11/13/11), Green Bay (11/25/11)
Career:	2 on five occasions
ACC:	2 at VT (12/5/10), vs. Clem (2/2/11)

BLOCKS

Season: 1 on six occasions 2 vs. NC State (3/1/11) 2 vs. NC State (3/1/11) Career: ACC:

Season:

SIEALS	
Season:	2 vs.TCU (11/18/11)
Career:	3 on three occasions
ACC:	3 at FSU (2/12/11), vs. Duke (2/16/11)

MINUTES

Season:	26 vs. TCU (11/18/11)
Career:	28 vs. Virginia Tech (2/19/11)
ACC:	28 vs. Virginia Tech (2/19/11)

CAREER STATISTICS																
Year	G-GS	Min-Avg.	FG-FGA	Pct.	3FG-3FGA	Pct.	FT-FTA	Pct.	Off-Def.	Reb-Avg.	PF-DQ	Ast	то	Blk	Stl	Pts-Avg
2010-11	29-1	438-15.1	27-80	.338	1-8	.125	15-29	.517	22-64	86-3.0	51-1	24	17	6	18	70-2.4
ACC	16-0	254-15.9	15-43	.349	1-5	.200	12-18	.667	11-25	36-2.3	30-1	12	9	4	11	43-2.7
2011-12	20-3	367-18.4	31-61	.508	0-0	.000	13-27	.481	22-55	77-3.9	44-0	16	12	6	8	75-3.8
ACC	6-3	115-19.2	11-24	.458	0-0	.000	4-5	.800	11-16	27-4.5	16-0	7	3	1	3	26-4.3
CAREER	49-4	805-16.4	58-141	.411	1-8	.125	28-56	.500	44-119	163-3.3	95-1	40	29	12	26	145-3.0
ACC	22-3	369-16.8	26-67	.388	1-5	.200	16-23	.696	22-41	63-2.9	46-1	19	12	5	14	69-3.1



0)d =

Sophomore • Guard • 6-6 • 209 • Farmville, Va. • Fork Union Military Academy

2011-12 SEASON:

- Had his first career assist vs. South Carolina State
- In his second season as a walk-on member of the team



SINGLE GAME BESTS

POINTS
Season:

- Career: ---ACC: ---

REBOUN	DS
Season:	1 vs. GB (11/25/11), at GT (1/19/12)
Career:	1 vs. GB (11/25/11), at GT (1/19/12)
ACC:	1 at Georgia Tech (1/19/12)

FG MADE

Season:	
Career:	
ACC:	

 FG ATTEMPTS

 Season:
 2 vs. Green Bay (11/25/11)

 Career:
 2 vs. Howard (1/4/11), Green Bay (11/25/11)

 ACC:
 1 at Georgia Tech (1/19/12)

3 PT FG MADE Season: --

Career: --

ACC:

 B PT FG ATTEMPTS

 Season:
 2 vs. Green Bay (11/25/11)

 Career:
 2 vs. Howard (1/4/11), Green Bay (11/25/11)
 1 at Georgia Tech (1/19/12) ACC:

FT MADE Season: --Career: --

ACC:

FT ATTEMPTS

- Season: Career: ------
- ACC:

 ASSISTS

 Season:
 1 vs. SC State (11/13/11)

 Career:
 1 vs. SC State (11/13/11)
 ACC: ---

 TURNOVERS

 Season:
 1 vs. SC State (11/13/11)

 Career:
 1 vs. SC State (11/13/11)
 ACC:

BLOCKS Season: Career: ---

---ACC: ---

Season: --

Career: ---

ACC: ---

Season:	4 vs. SC State (11/13/11)
Career:	4 vs. Howard (1/4/11), SC State (11/13/11)
ACC:	2 at Georgia Tech (1/19/12)

CAREE	R STAT	ISTICS														
Year	G-GS	Min-Avg.	FG-FGA	Pct.	3FG-3FGA	Pct.	FT-FTA	Pct.	Off-Def.	Reb-Avg.	PF-DQ	Ast	то	Blk	Stl	Pts-Avg
2010-11	6-0	8-1.3	0-2	.000	0-2	.000	0-0	.000	0-0	0-0.0	0-0	0	0	0	0	0-0.0
ACC	2-0	2-1.0	0-0	.000	0-0	.000	0-0	.000	0-0	0-0.0	0-0	0	0	0	0	0-0.0
2011-12	5-0	13-2.6	0-5	.000	0-5	.000	0-0	.000	0-2	2-0.4	2-0	1	1	0	0	0-0.0
ACC	1-0	2-2.0	0-1	.000	0-1	.000	0-0	.000	0-1	1-1.0	0-0	0	0	0	0	0-0.0
CAREER	11-0	21-1.9	0-7	.000	0-7	.000	0-0	.000	0-2	2-0.2	2-0	1	1	0	0	0-0.0
ACC	3-0	4-1.3	0-1	.000	0-1	.000	0-0	.000	0-1	1-0.3	0-0	0	0	0	0	0-0.0

Opponent	GP-GS	FG-FGA	3FG-3FGA	FT-FTA	Off-Def	Total	Α	T0	Blk	Stl	PF	Min	Pt
SC State	1-0	0-1	0-1	0-0	0-0	0	1	1	0	0	1	4	<u>Pt</u> : 0
Winthrop	DNP												
vs. TCU	DNP												
vs. Drexel	DNP												
vs. Drake	DNP												
Green Bay	2-0	0-2	0-2	0-0	0-1	1	0	0	0	0	1	2	0
Michigan	DNP												
Longwood	3-0	0-0	0-0	0-0	0-0	0	0	0	0	0	0	2	0
George Mason	DNP												
at Oregon	DNP												
at Seattle	DNP												
UMES	4-0	0-1	0-1	0-0	0-0	0	0	0	0	0	0	3	0
Towson	DNP												
at LSU	DNP												
Miami	DNP												
at Duke	DNP												
at Georgia Tech	5-0	0-1	0-1	0-0	0-1	1	0	0	0	0	0	2	0
Virginia Tech	DNP												
Boston College	DNP												
at NC State	DNP												

MINUTES

41/

Freshman • Forward • 6-8 • 222 • Clinton, Md. • Landon School

2011-12 SEASON:

• Had three points at NC State

2011-12 GAME-BY-GAME:

- Had six points and three rebounds vs. Boston College
- Had four points, two rebounds and two blocks at Georgia Tech
- Had two points and four rebounds at #8 Duke
- Had four points and three rebounds vs. Miami in his ACC debut
- Had 13 points, seven rebounds and two blocks vs. Maryland-Eastern Shore
- Had three points and three rebounds at Seattle
- Had eight points, five rebounds, three blocks and two steals vs. Longwood
- Made collegiate debut vs. Green Bay and had two points and three rebounds
- Was suspended for the first three games of the season (SC State, Winthrop, TCU) for a violation of team rules

SINGLE GAME BESTS

POINTS

Season:	13 vs. Md-Eastern Shore (12/2//11)
Career:	13 vs. Md-Eastern Shore (12/27/11)
ACC:	6 vs. Boston College (1/26/12)

REBOUNDS							
Season:	7 vs. Md-Eastern Shore (12/27/11)						
Career:	7 vs. Md-Eastern Shore (12/27/11)						
ACC:	4 at Duke (1/12/12), vs. VT (1/22/12)						

FG MADE

I G MAD	
Season:	6 vs. Md-Eastern Shore (12/27/11)
Career:	6 vs. Md-Eastern Shore (12/27/11)
ACC:	2 vs. Miami (1/7/12), BC (1/26/12)

FG ATTEMPTS

Season:	7 vs. Md-Eastern Shore (12/27/11)
Career: ACC:	7 vs. Md-Eastern Shore (12/27/11) 3 vs. Boston College (1/26/12)
ACC:	3 vs. Boston College (1/26/12)

3 PT FG MADE Season: --

Career: ---ACC:

3 PT FG ATTEMPTS

Jeason.	
Career:	-
100	_

· · · ·	

FT MADE

Season:	4 vs. Longwood (12/3/11)
Career:	4 vs. Longwood (12/3/11)
ACC:	2 at GT (1/19/12), vs. BC (1/26/12)

FT ATTEMPTS

Season:	6 vs. Longwood (12/3/11)
Career:	6 vs. Longwood (12/3/11)
ACC:	2 on three occasions

ASSISTS Season: Career: 1 vs. UMES (12/27/11), at GT (1/19/12) 1 vs. UMES (12/27/11), at GT (1/19/12) 1 at Georgia Tech (1/19/12) ACC:

TURNOVERS

1 vs. Green Bay (11/25/11) 1 vs. Green Bay (11/25/11) Season: Career: ACC:

BLOCKS

Season:	3 vs. Longwood (12/3/11)
Career:	3 vs. Longwood (12/3/11)
ACC:	2 at Georgia Tech (1/19/12)

STEALS

Season:	2 vs. Longwood (12/3/11)
Career:	2 vs. Longwood (12/3/11)
ACC:	1 at GT (1/19/12), vs. BC (1/26/12)

MINUTES

Season:	20 vs. Md-Eastern Shore (12/27/11)
Career:	20 vs. Md-Eastern Shore (12/27/11)
ACC:	17 at Georgia Tech (1/19/12)

CAREE	R STAT	ISTICS														
Year	G-GS	Min-Avg.	FG-FGA	Pct.	3FG-3FGA	Pct.	FT-FTA	Pct.	Off-Def.	Reb-Avg.	PF-DQ	Ast	то	Blk	Stl	Pts-Avg
2011-12	15-0	142-9.5	17-27	.630	0-0	.000	11-17	.647	17-23	40-2.7	19-0	2	1	9	6	45-3.0
ACC	6-0	64-10.7	7-12	.583	0-0	.000	5-6	.833	8-9	17-2.8	10-0	1	0	4	2	19-3.2
CAREER	15-0	142-9.5	17-27	.630	0-0	.000	11-17	.647	17-23	40-2.7	19-0	2	1	9	6	45-3.0
ACC	6-0	64-10.7	7-12	.583	0-0	.000	5-6	.833	8-9	17-2.8	10-0	1	0	4	2	19-3.2

Opponent	GP-GS	FG-FGA	3FG-3FGA	FT-FTA	Off-Def	Total	Α	TO	Blk	Stl	PF	Min	Pts	
SC State	DNP													
Winthrop	DNP													
vs. TCU	DNP													
vs. Drexel	DNP													
vs. Drake	DNP													
Green Bay	1-0	1-1	0-0	0-0	2-1	3	0	1	0	1	4	13	2	
Michigan	2-0	0-0	0-0	0-0	0-1	1	0	0	0	0	0	3	0	
Longwood	3-0	2-3	0-0	4-6	1-4	5	0	0	3	2	1	13	8	
George Mason	4-0	0-0	0-0	0-0	0-0	0	0	0	0	0	0	1	0	
at Oregon	5-0	0-0	0-0	0-0	0-1	1	0	0	0	0	1	7	0	
at Seattle	6-0	1-3	0-0	1-2	2-1	3	0	0	0	0	0	8	3	
UMES	7-0	6-7	0-0	1-3	3-4	7	1	0	2	0	2	20	13	
Towson	8-0	0-1	0-0	0-0	1-1	2	0	0	0	1	0	6	0	
at LSU	9-0	0-0	0-0	0-0	0-1	1	0	0	0	0	1	7	0	
Miami	10-0	2-2	0-0	0-0	1-2	3	0	0	1	0	1	9	4	
at Duke	11-0	1-2	0-0	0-0	3-1	4	0	0	1	0	4	8	2	
at Georgia Tech		1-2	0-0	2-2	0-2	2	1	0	2	1	2	17	4	
Virginia Tech	13-0	0-1	0-0	0-0	1-3	4	0	0	0	0	0	6	0	
Boston College	14-0	2-3	0-0	2-2	2-1	3	0	0	0	1	0	12	6	
at NC State	15-0	1-2	0-0	1-2	1-0	1	0	0	0	0	3	12	3	



VIRGINIA 2011-12 MEN'S BASKETBALL GAME NOTES

VIRGINIA S.C. STATE		75 38		lovember ohn Paul J			Charlotte	esville, Va.	VIRGINIA WINTHROP		69 48		November Iohn Paul .	-		۰Cł	narlotte	esville,
SOUTH CARC Player Sanders (F) Joint (F) Martin (F) Bell (C) Toombs (G) Opon Barber Wooten Radovic TOTALS	FG 5-10 0-4 0-10 4-8 3-8 0-0 1-7 0-3 0-1 13-51	3FG 2-4 0-3 0-5 0-1 0-1 0-0 1-2 0-0 0-0 3-16	FT 1-4 0-0 2-4 2-5 4-7 0-0 0-0 0-0 0-0 0-0 9-20	O-D Reb 1-2 3 2-2 4 1-5 6 2-0 2 2-1 3 0-0 0 0-2 2 0-1 1 0-3 3 1-4 5 9-20 29	PF Pts 3 13 5 0 3 2 3 10 1 10 1 3 2 0 2 0 2 0 2 0 2 0	0 4 2 1 0 0 2 3 3 0 0 1 1 1 0 3 0 1	Bik Sti 1 1 0 1 0 1 0 0 1 1 0 0 1 1 0 0 1 0 2 1 0 0 2 1 0 0 2 1 0 0 5 3	Min 33 18 34 18 39 4 23 12 19 200	WINTHROP (O Player Morgan (F) Jerome (F) Valentine (C) Middleton (G) Jones (G) Henry Gamble Smith King Bourne Diop Prove	P-2) FG 0-2 2-4 2-5 5-10 4-8 0-0 0-1 3-6 0-0 1-4 0-0 0-2	3FG 0-0 0-0 1-3 2-3 0-0 0-1 2-5 0-0 0-0 0-0 0-0 0-1	FT 1-2 0-3 0-0 5-8 2-2 0-2 0-0 0-0 0-0 0-0 0-0 1-2 0-0	O-D Reb 0-1 1 1-5 6 0-4 4 0-2 2 0-3 3 0-0 0 0-1 1 0-0 0 0-1 1 0-0 0 0-1 1 0-0 0 1-0 0 1-0 0 0-0 0	PF Pts 5 1 2 4 4 4 1 16 0 12 0 0 2 8 0 0 1 2 1 1 1 1	0 4 0 1 0 0 0 0 0 0 0 0	TO 1 2 1 2 0 0 0 0 0 2 0 0 0 0 0 0 0 0 0 0 0 0 0	Blk Still 1 0 0 1 1 1 0 0 0 1 0 0 0 0 0 0 0 0 0 0 0 0 0 0 0 0 0 0 0 0 0 0	Min 15 31 27 31 35 1 35 1 3 5 2 25 10 5
	.255	.188	.450						Brown	17-42	-	9-19	0-0 0 0-2 2 2-18 20	18 48			2 3	200
VIRGINIA (1- Player	FG	3FG	FT	O-D Reb	PF Pts	A TO) Blk Stl	Min	IUIALS	.405	.385	.474	2-18 20	18 48	2	10	2 3	200
Scott (F) Sene (C) Evans (G) Harris (G) Harrell (G) Browman Vozenilek An. Mitchell Brogdon Ak. Mitchell Rogers Johnson	3-9 3-6 4-5 4-10 5-11 1-2 0-0 0-0 2-3 3-4 0-1 0-0	0-0 0-0 3-8 3-6 1-2 0-0 0-0 1-2 0-0 0-1 0-1 0-0	2-4 1-1 0-0 2-2 0-0 0-0 0-0 0-0 4-4 2-4 0-0 6-8	$\begin{array}{ccccccc} 7-8 & 15 \\ 1-4 & 5 \\ 0-3 & 3 \\ 1-5 & 6 \\ 0-4 & 4 \\ 0-1 & 1 \\ 0-0 & 0 \\ 0-0 & 0 \\ 0-2 & 2 \\ 1-1 & 2 \\ 0-0 & 0 \\ 0-3 & 3 \\ 0-$	$\begin{array}{cccccccccccccccccccccccccccccccccccc$	$\begin{array}{cccccccccccccccccccccccccccccccccccc$	$\begin{array}{cccc} 0 & 1 \\ 0 & 1 \\ 1 & 0 \\ 0 & 1 \\ 0 & 2 \\ 0 & 2 \\ 0 & 0 \\ 1 & 0 \\ 0 & 1 \\ 0 & 1 \\ 0 & 1 \\ 0 & 0 \\ 0 & 0 \end{array}$	24 19 29 26 31 6 3 1 22 22 22 4 13	VIRGINIA (2-0 Player Scott (F) Sene (C) Evans (G) Harris (G) Harrell (G) Browman Brogdon Ak. Mitchell Johnson	FG 6-9 3-4 5-6 2-10 3-9 0-0 2-6 1-1 0-1	3FG 0-0 2-2 2-8 0-3 0-0 2-5 0-0 0-0	FT 6-6 4-4 5-5 0-0 2-2 0-0 2-2 0-0 0-0 0-0	O-D Reb 1-7 8 0-3 3 1-1 2 0-2 2 0-2 2 0-0 0 2-1 3 2-5 7 0-1 1	PF Pts 1 18 2 10 4 17 2 6 1 8 0 0 3 8 2 2 1 0	0 0 1 2 4 0 3 3	T0 2 1 2 1 0 0 2 1 0 0 0 0 0 0 0 0 0 0 0 0	Bik Sti 1 0 0 1 0 0 0 0 0 0 0 0 0 1 1 0 0 0 0 0 0 0 0 0 0 0 0 0	Min 30 26 23 35 30 1 30 20 5
TOTALS	25-51 .490	8-19 .421	17-23 .739	0-3 3 10-34 44	17 75	18 14	129	200	TOTALS	22-46 .478	6-18 .333	19-19 1.000		16 69	13	9	32	200
TCU VIRGINIA		57 55		Attendance: Jovember ports & Fit	18, 201		St. Thom	nas, USVI	VIRGINIA DREXEL		49 35		Attendance November Sports & Fi	19, 201		r•St	t. Thon	nas, US
TCU (3-0) Player McKinney (F) Green (F) Thorns (G) Butler (G) Cadot (G) Ray Crossland Fields	FG 1-3 3-8 6-10 0-2 4-4 0-0 1-1 1-5	3FG 0-0 2-4 2-5 0-0 0-0 0-0 1-1 0-1	FT 0-0 2-2 2-4 0-0 4-4 0-0 0-0 2-2	O-D Reb 1-2 3 0-0 0 0-1 1 1-7 8 2-3 5 0-0 0 0-0 0 0-1 1 1-7 8 2-3 5 0-0 0 0-2 2 1-3 4	PF Pts 4 2 4 10 2 16 3 0 3 12 0 0 1 3 1 4	A TC 0 5 0 1 4 4 1 1 0 1 0 0 0 2 1 2		Min 24 20 30 30 29 1 12 19	DREXEL (1-2) Player McCoy (F) Givens (F) Massenat (G) Lee (G) Thomas (G) Younger Ruffin	FG 1-5 5-10 4-12 2-11 1-9 0-3 1-4	3FG 0-0 2-6 1-9 0-5 0-1 0-0	FT 2-2 0-1 2-2 0-1 0-0 0-0 0-0 0-0	O-D Reb 1-5 6 4-6 10 2-2 4 2-3 5 1-3 4 0-0 0 2-3 5 3-0 3	PF Pts 1 4 3 10 3 12 4 5 4 2 1 0 4 2	A 0 1 2 2 0 1 0	TO 1 4 3 2 0 1	Bik Sti 0 0 1 0 0 0 0 0 0 1 0 3 1 0	Min 27 36 36 35 27 21 18
Anderson Williams	2-5 1-5	0-1 0-1	2-3 2-2	0-3 3	1 6 4 4	1 2	0 1 0 0	19 16	TOTALS	14-54 .259	3-21 . <i>143</i>	4-6 .667	15-22 37	20 35	6	14	24	200
TOTALS	19-43 .442	5-13 . <i>385</i>	14-17 .824	1-2 3 6-24 30	23 57	2 8 21	103	200	VIRGINIA (3-1 Player	FG	3FG	FT	0-D Reb	PF Pts			Bik Sti	
VIRGINIA (2- Player Scott (F) Sene (C) Evans (G) Harris (G) Harrell (G) Zeglinski Brogdon	1) FG 5-10 1-2 1-4 3-9 2-8 2-2 1-4 0-1	3FG 0-0 1-2 2-6 0-2 2-2 1-3 0-0	FT 3-6 3-4 0-1 5-6 5-6 0-1 3-4 0-1	O-D Reb 3-5 8 2-2 4 1-1 2 0-6 6 0-2 2 0-0 0 0-1 1 0-2 2	PF Pts 2 13 4 5 2 3 2 13 2 9 0 6 2 6 4 0	A TC 2 3 0 2 3 5 3 0 1 3 1 1 0 4 1 1	Bik Sti 0 3 0 0 0 2 0 0 1 0 0 0 0 0 0 0 0 0 0 0 0 0 0 0 0 2	Min 35 19 25 26 32 21 16 26	Scott (F) Sene (C) Evans (G) Harris (G) Harrell (G) Zeglinski Brogdon Ak. Mitchell Johnson TOTALS	6-14 2-5 0-0 3-6 0-4 2-7 1-3 0-0 0-0 14-39		8-10 0-0 5-5 2-2 3-4 0-0 0-0 0-0 18-21	1-9 10 2-3 5 0-2 2 0-1 1 0-0 0 0-5 5 1-2 3 0-0 0 0-0 0 1-2 3 0-0 0 1-4 5 5-26 31	1 21 4 4 4 0 2 12 3 2 0 8 0 2 1 0 1 0 1 0	2 1 2 1 1 0 0 2 0 9	0 1 2 1 0 2 1 1 0 8	0 0 4 0 0 1 0 1 0 0 0 2 0 1 0 0 0 0 0 0 4 5	34 33 18 30 33 22 18 10 2 200
Ak. Mitchell						1		1	1	.359	.250	.857	1	1	1			1
Ak. Mitchell TOTALS		6-15 .400	19-29 .655	3-0 3 9-19 28	18 55	11 19	917	200						1	I			I

VIRGINIA 2011-12 MEN'S BASKETBALL GAME NOTES

Virginia Drake		60 52		lover					r•St	t. Th	om	as, USVI	VIRGINIA GREEN BAY		68 42		loven ohn P					• Ch	arlot	tesville
/IRGINIA (4-1	1)												GREEN BAY (2											
cott (F)	FG 4-6	3FG 0-1	FT 6-6	0-D 2-7	Reb 9	PF	Pts 14	A 2	TO 4	Blk 0	Stl 0	Min 35	Player Turner (F)	FG 0-2	3FG 0-0	FT 2-2	0-D 1-1	2	PF 4	2	A		<u>Bik St</u> 0 1	11
ene (C)	3-5	0-0	1-2	1-0	1	3	7	0	1		3	18	Brown (C) Armstead (G)	3-10 0-3	0-1 0-1	3-3 0-1	1-2 0-1	3	4 2	9 0	0	2 2	1 3 0 0	25
vans (G) arris (G)	0-2 6-11	0-1 0-2	1-2 6-6	0-0	0 1	3	1 18	1	3	0 0	1 1	33 35	Baker (G)	3-8	1-1	0-0	2-1	3	0	7	0		0 0	27
arrell (G)	0-0	0-0	0-0	0-0	0	0	0	0	3	1	1	13	Sykes (G)	3-6	0-1	5-6	1-1	2	2 2	11	0		0 0	26
eglinski	1-3	0-1	2-3	0-3	3	4	4	1	1		3	19	Johnson Humphrey	4-6 0-0	1-2 0-0	0-0 0-0	0-1 0-1	1	0	9	0 0		0 1 0	19
rogdon .k. Mitchell	3-7 3-4	0-0 0-0	2-2 0-0	0-5	5 3	2	8 6	2	0	-	1 0	29 14	Williams	2-6	0-1	0-0	1-3	4	1	4	0		0 2	22
ohnson	0-0	0-0	2-2	0-0	0	0	2	0	0		0	4	Cerroni Mays	0-2 0-2	0-1 0-0	0-0 0-0	0-0 1-1	0 2	2 2	0	0 0		0 1 0	10
TOTALS	20-38	0-5	20-23	1-0 5-18	1 23	21	60	8	16	1	10	200	Cougill Heuer	0-3 0-2	0-1 0-2	0-0 0-0	0-3 0-0	3	2	0	2 0	1	0 0 0 1	26
	.526	.000	.870										TOTALS	15-50	2-11	10-12	<u>2-2</u> 9-17	4 26	22	42	3	15	19	200
DRAKE (3-2) Player	FG	3FG	FT	0-D	Reb	PF	Pts	A	T0	Blk	Stl	Min		.300	.182	.833								
larke (F)	0-2	0-0	0-0	2-1	3	3	0	1	3	0	3	26	VIRGINIA (5-1) Player) FG	3FG	FT	0-D	Poh	PF I	Dtc	Α	TO	Blk St	tl Min
Noods (F) Simons (F)	0-3 4-12	0-0 0-4	2-2 6-6	1-2 0-3	3 3	4	2 14	02	2 0		0 0	20 38	Scott (F)	6-9	0-0	3-5	3-7	10	0	15	0	2	1 1	27
Madison (G)	2-5	0-0	5-6	2-3	5	2	9	1	1	0	1	26	Sene (C)	3-4	0-0	2-2	0-4	4	4	8		0	1 0	14
Rice (G)	4-8	1-4	3-4	0-2	2	5	12	0	3		3	23	Evans (G) Harris (G)	2-4 2-3	0-0 1-1	3-3 3-4	0-0 2-4	0	0 1	7 8	5 1	3 0	0 1	26
Hawley Alexander	2-3	1-2 0-0	0-0 0-0	0-2	2 1	02	5 2	0	2		0 1	17 21	Zeglinski (G)	1-4	0-2	0-0	0-1	1	2	2	1	1	0 2	21
leffers	2-2	0-0	2-4	0-0	0	1	6	1	1		0	14	Browman Vozenilek	0-0 0-1	0-0 0-0	0-0 1-2	0-0 0-0	0	2 0	0	0 0		0 0 0	2
Smith	1-3	0-0	0-1	0-1	1	2	2	0	2	0	1	15	Brogdon	0-3	0-1	2-2	0-4	4	1	2	3		2 0	19
TOTALS	16-41	2-10	18-23	4-0 9-15	4 24	20	52	6	16	1	9	200	Harrell Ak. Mitchell	5-8 3-5	1-2 0-0	3-4 2-3	0-0 0-5	0 5	1 1	14 8	1 0	1 2	1 1 1 0	19
	.390	.200	.783							•			Rogers	0-2	0-2	0-0	0-1	1	1	0	0	-	0 0	2
													Atkins Johnson	1-1 0-1	0-0 0-0	0-0 1-4	2-1 2-1	3	4 1	2	0 0		0 1 0	13
/IRGINIA	26	34	60	0ffici				l, Lou	ie And	draka	kos, D	onnie Eppley	TOTALS	23-45	2-8	20-29	0-0 9-28	0		68			77	200
DRAKE	15	37	52		nicals: ndance:	noi : 2,3							IUIALS	.511	.250	.690	720	57	10	00		15	, ,	200
													GREEN BAY VIRGINIA	23 33	19 35	42 68	Officia Techni		Tim non		ır, Ber	mard (Clinton	, Sean Hı
																	Attend	dance:	9,11	3				
	iAN	70 58		lover ohn f					۰Cł	narlo	otte	sville, Va.	VIRGINIA LONGWOOD		86 53		Decem	nber	3, 20	011	ena	• Ch	arlot	tesvill
#14 MICHIG	5-2)	58	J	ohn f	Paul	Jone	es Ar	ena					LONGWOOD		53	J)ecem ohn P	nber 'aul J	3, 20 one:	011 s Are				
VIRGINIA #14 MICHIG MICHIGAN (5 Player Smotrycz (F)	5- 2) FG	58 3FG	J FT	ohn f	Paul . Reb	Jone PF	es Ar Pts	ena A		narlo Blk		Min	LONGWOOD	3-6) FG 3-8			Decem	nber 'aul J	3, 20 one:	011	ena A	TO	arlot Bik Si	
#14 MICHIG MICHIGAN (5 Player Smotrycz (F) Morgan (F)	FG 4-4 2-3	58 3FG 2-2 0-0	FT 0-0 1-2	ohn F 0-D 0-5 1-4	Paul . <u>Reb</u> 5 5	PF 5 2	Pts 10 5	ena A 0 0		Blk		Min 22 21	LONGWOOD (LONGWOOD (Player van der Kooij (F) Carter (C)	FG 3-8 7-14	53 3FG 1-4 1-3	J FT 0-0 2-3	Decem ohn P 0-D 1-0 0-5	hber aul J <u>Reb</u>	3, 20 one: PF 2 4)11 s Are <u>Pts</u> 7 17	A 0 1	TO 0 3	Bik S	tl Min 21 34
#14 MICHIG MICHIGAN (5 Player Smotrycz (F) Morgan (F) Novak (G)	5-2) FG 4-4 2-3 5-8	58 3FG 2-2 0-0 2-3	FT 0-0 1-2 0-0	ohn F 0-5 1-4 0-3	Reb	PF 5 2 3	Pts 10 5 12	A	TO 1 3 0	Bik 0 2 0		Min 22 21 36	LONGWOOD LONGWOOD (Player van der Kooij (F) Carter (C) Bowman (G)	FG 3-8 7-14 2-4	3FG 1-4 1-3 0-1	J FT 0-0 2-3 2-3	Decem ohn P 0-D 1-0 0-5 0-2	hber Paul J Paul J Paul J	3, 20 one: PF 2 4 3	Pts 7 17 6	A 0 1 3	TO 0 3 4	Bik S 0 0 0 1 0 2	tl Min 21 34 32
#14 MICHIG MICHIGAN (5 Player Smotrycz (F) Morgan (F) Novak (G) Burke (G)	FG FG 4-4 2-3 5-8 4-10	58 3FG 2-2 0-0 2-3 1-4	FT 0-0 1-2 0-0 2-2	Ohn F 0-5 1-4 0-3 0-4	Reb 5 5 3 4	PF 5 2 3 1	Pts 10 5 12 11	A	TO 1 3 0 3	Bik 0 2 0 0	Stl 1 1 2 1	Min 22 21 36 33	LONGWOOD LONGWOOD (A Player van der Kooij (F) Carter (C) Bowman (G) Washington (G) Carey (G)	FG 3-8 7-14 2-4 2-7 2-7	3FG 1-4 1-3 0-1 1-5 0-2	FT 0-0 2-3 2-3 0-0 2-2	0-D 0-D 1-0 0-5 0-2 1-4 0-1	Reb 1 5 2 1	3, 20 one: PF 2 4	Pts 7 17 6 5 6	A 0 1 3 1 1	TO 0 3 4 3 1	Bik State 0 0 0 1 0 2 0 1 0 1	tl Min 21 34
#14 MICHIG MICHIGAN (5 Player Smotrycz (F) Morgan (F) Vovak (G) Burke (G) Hardaway (G) Douglass	FG 4-4 2-3 5-8 4-10 2-9 3-9	3FG 2-2 0-0 2-3 1-4 1-3 2-6	FT 0-0 1-2 0-0 2-2 0-0 1-1	ohn f 0- D 0-5 1-4 0-3 0-4 0-0 1-4	Reb 5 5 3 4 0 5	PF 5 2 3 1 3 2	Pts 10 5 12 11 5 9	A	TO 1 3 0 3 2 0	Bik 0 2 0 0 0 0	Stl 1 1	Min 22 21 36	LONGWOOD (Player van der Kooij (F) Carter (C) Bowman (G) Washington (G) Carey (G) Taylor	FG 3-8 7-14 2-4 2-7 2-7 2-7 2-4	3FG 1-4 1-3 0-1 1-5 0-2 0-0	FT 0-0 2-3 2-3 0-0 2-2 1-1	0-D 1-0 0-5 0-2 1-4 0-1 0-0	hber Paul J Paul J Paul J	3, 20 one: 2 4 3 1 1 1	Pts 7 17 6 5 6 5	A 0 1 3 1 1 0	TO 0 3 4 3 1 2	Bik S 0 0 0 1 0 2 0 1 0 1 0 1 0 1	tl Min 21 34 32 22 28 7
#14 MICHIG MICHIGAN (5 Player Smotrycz (F) Worgan (F) Novak (G) Burke (G) Hardaway (G) Douglass Brundidge	FG FG 4-4 2-3 5-8 4-10 2-9 3-9 0-0	3FG 2-2 0-0 2-3 1-4 1-3 2-6 0-0	FT 0-0 1-2 0-0 2-2 0-0 1-1 0-0	ohn f 0- D 0-5 1-4 0-3 0-4 0-0 1-4 0-0	Reb 5 5 3 4 0	PF 5 2 3 1 3 2 0	Pts 10 5 12 11 5 9 0	ena A 0 0 0 4 2 1 0	TO 1 3 0 3 2 0 0	Bik 0 2 0 0 0 0 0	Stl 1 2 1 0 0 0	Min 22 21 36 33 25 28 1	LONGWOOD LONGWOOD (A Player van der Kooij (F) Carter (C) Bowman (G) Washington (G) Carey (G)	FG 3-8 7-14 2-4 2-7 2-7	3FG 1-4 1-3 0-1 1-5 0-2	FT 0-0 2-3 2-3 0-0 2-2	0-D 0-D 1-0 0-5 0-2 1-4 0-1	Reb 1 5 1 0 1 3	3, 20 one: PF 2 4 3 1	Pts 7 17 6 5 6	A 0 1 3 1 1	TO 0 3 4 3 1 2 1	Bik State 0 0 0 1 0 2 0 1 0 1	tl Min 21 34 32 22
# 1 4 MICHIG MICHIGAN (5 Player Simotrycz (F) Morgan (F) Vovak (G) Burke (G) Hardaway (G) Douglass Sundidge Akunne	FG FG 4-4 2-3 5-8 4-10 2-9 3-9 0-0 1-1	3FG 2-2 0-0 2-3 1-4 1-3 2-6 0-0 1-1	FT 0-0 1-2 0-0 2-2 0-0 1-1 0-0 0-0	ohn F 0- D 0-5 1-4 0-3 0-4 0-0 1-4 0-0 1-4 0-0 0-1	Reb 5 5 3 4 0 5 0 1	PF 5 2 3 1 3 2 0 1	Pts 10 5 12 11 5 9 0 3	ena 0 0 4 2 1	TO 1 3 0 3 2 0 0 0 0	Bik 0 2 0 0 0 0 0 0 0 0	Stl 1 2 1 0 0 0 0	Min 22 21 36 33 25 28 1 3	LONGWOOD (Player van der Kooij (F) Carter (C) Bowman (G) Washington (G) Carey (G) Taylor Shockley Robinson Parker	FG 3-8 7-14 2-4 2-7 2-7 2-7 2-4 0-0 1-5 0-1	3FG 1-4 1-3 0-1 1-5 0-2 0-0 0-0 0-0 0-3 0-1	FT 0-0 2-3 2-3 0-0 2-2 1-1 0-0 2-2 0-0	0-D 0-D 1-0 0-5 0-2 1-4 0-1 0-0 0-1 0-3 0-0	Reb 1 5 2 5 1 0 1 3 0	3, 20 one: PF 2 4 3 1 1 1 0 5 0	Pts 7 17 6 5 6 5 0 4 0	A 0 1 3 1 1 0 0 1 0	TO 0 3 4 3 1 2 1 0 0	Blk Si 0 0 0 1 0 2 0 1 0 1 0 1 0 0 0 0 0 0 0 0 0 0	tl Min 21 34 32 22 28 7 2 28 7 2 14 15
#14 MICHIG MICHIGAN (5 Player motrycz (F) Morgan (F) Jovak (G) Surke (G) Hardaway (G) Jouglass Brundidge Akunne Jogrich Horford	FG FG 4-4 2-3 5-8 4-10 2-9 3-9 0-0 1-1 0-2 0-2	3FG 2-2 0-0 2-3 1-4 1-3 2-6 0-0 1-1 0-2 0-0	FT 0-0 1-2 0-0 2-2 0-0 1-1 0-0 0-0 0-0 0-0 0-0	ohn F 0- D 0-5 1-4 0-3 0-4 0-0 1-4 0-0 0-1 0-0 0-0 0-0	Reb 5 5 3 4 0 5 0 1 0 0	PF 5 2 3 1 3 2 0 1 1 1 0	Pts 10 5 12 11 5 9 0 3 0 0	A 0 0 0 4 2 1 0 0 0 1 0	TO 1 3 0 3 2 0 0 0 0 0 1	Bik 0 2 0 0 0 0 0 0 0 0 0 0	Stl 1 1 2 1 0 0 0 0 0 0 0 0 0 0 0	Min 22 21 36 33 25 28 1 3 14 6	LONGWOOD (Player van der Kooij (F) Carter (C) Bowman (G) Washington (G) Carey (G) Taylor Shockley Robinson	FG 3-8 7-14 2-4 2-7 2-7 2-7 2-4 0-0 1-5	3FG 1-4 1-3 0-1 1-5 0-2 0-0 0-0 0-0 0-0 0-3	FT 0-0 2-3 2-3 0-0 2-2 1-1 0-0 2-2	0-D 0-D 1-0 0-5 0-2 1-4 0-1 0-0 0-1 0-3	Reb 1 5 1 0 1 3	3, 20 one: 2 4 3 1 1 1 0 5	Pts 7 17 6 5 6 5 0 4	A 0 1 3 1 1 0 0 1	TO 0 3 4 3 1 2 1 0 0	Blk S 0 0 0 1 0 2 0 1 0 1 0 1 0 0 0 0 0 0	tl Min 21 34 32 22 28 7 2 28 7 2 14
#14 MICHIG MICHIGAN (5 Player motrycz (F) Aorgan (F) Iovak (G) Iovak (G) Iovak (G) Iouglass rrundidge Ikunne Yogrich Iorford AcLimans	FG FG 4-4 2-3 5-8 4-10 2-9 3-9 0-0 1-1 0-2 0-2 1-1	3FG 2-2 0-0 2-3 1-4 1-3 2-6 0-0 1-1 0-2 0-0 1-1	FT 0-0 1-2 0-0 2-2 0-0 1-1 0-0 0-0 0-0 0-0 0-0 0-0 0-0	Ohn F 0-5 1-4 0-3 0-4 0-0 1-4 0-0 1-4 0-0 0-1 0-0 0-0 0-1	Reb 5 5 3 4 0 5 0 1 0 0 1	Jone 5 2 3 1 3 2 0 1 1 0 1 1 0 0	Pts 10 5 12 11 5 9 0 3 0 0 3 0 0 3	ena A 0 0 0 4 2 1 0 0 1 0 0 1 0 0	TO 1 3 0 3 2 0 0 0 0	Bik 0 2 0 0 0 0 0 0 0 0 0 1	Stl 1 1 2 1 0 0 0 0 0 0 0 0 0 0 0 0 0	Min 22 21 36 33 25 28 1 3 14 6 6	LONGWOOD (Player van der Kooij (F) Carter (C) Bowman (G) Washington (G) Carey (G) Taylor Shockley Robinson Parker Dublin Havenstein	FG 3-8 7-14 2-7 2-7 2-4 0-0 1-5 0-1 0-1 1-2	3FG 1-4 1-3 0-1 1-5 0-2 0-0 0-0 0-0 0-3 0-1 0-0 0-0 0-0	FT 0-0 2-3 2-3 0-0 2-2 1-1 0-0 2-2 0-0 1-2 0-0 1-2 0-0	Decem ohn P 1-0 0-5 0-2 1-4 0-1 0-1 0-3 0-0 0-1 0-1 1-2	hber aul J 1 5 2 5 1 0 1 3 0 1 3 0 1 3 0 1 3 3	3, 20 one: 2 4 3 1 1 1 1 0 5 0 2 2	Pts 7 17 6 5 6 5 0 4 0 1 2	A 0 1 3 1 1 0 0 1 0 0 0	TO 0 3 4 3 1 2 1 0 0 0 0 0 1	Blk Si 0 0 1 0 2 1 0 1 1 0 1 0 0 0 0 0 0 0 0 0 0 0 0 0 0 0 0 0 0 0 0 1 1	tl Min 21 34 32 22 28 7 2 24 14 15 6 19
# 1 4 MICHIG MICHIGAN (5 Player Simotrycz (F) Morgan (F) Morgan (F) Movak (G) Burke (G) Hardaway (G) Douglass Brundidge Hardaway (G) Douglass Brundidge Hardaway (G) Douglass Brundidge Hardaway (G) Construction Martine	F-2) FG 4-4 2-3 5-8 4-10 2-9 3-9 0-0 1-1 0-2 0-2 1-1 0-1	3FG 2-2 0-0 2-3 1-4 1-3 2-6 0-0 1-1 0-2 0-0 1-1 0-2 0-0 1-1 0-0	FT 0-0 1-2 0-0 2-2 0-0 1-1 0-0 0-0 0-0 0-0 0-0 0-0 0-2	ohn F 0-5 1-4 0-3 0-4 0-0 1-4 0-0 0-1 0-0 0-1 0-0 0-1 0-0 1-1	Reb 5 5 3 4 0 5 0 1 0 1 0 1 0 2	PF 5 2 3 1 3 2 0 1 1 0 0 1 1 0 0 2	Pts 10 5 12 11 5 9 0 3 0 0 3 0 0 3 0	ena 0 0 0 4 2 1 0 0 0 1 0 0 0 0 0 0 0 0 0 0 0 0 0	TO 1 3 0 0 0 0 0 1 0 1	Bik 0 2 0 0 0 0 0 0 0 0 0 1 0	Stl 1 1 2 1 0 0 0 0 0 0 0 0 0 0 0 0 0	Min 22 21 36 33 25 28 1 3 14 6 5	LONGWOOD (Player van der Kooij (F) Carter (C) Bowman (G) Washington (G) Carey (G) Taylor Shockley Robinson Parker Dublin	FG 3-8 7-14 2-4 2-7 2-7 2-4 0-0 1-5 0-1 0-1	3FG 1-4 1-3 0-1 1-5 0-2 0-0 0-0 0-0 0-3 0-1 0-0	FT 0-0 2-3 2-3 0-0 2-2 1-1 0-0 2-2 0-0 1-2	Decem ohn P 1-0 0-5 0-2 1-4 0-1 0-1 0-3 0-0 0-1 0-1 1-2	hber aul J 1 5 2 5 1 0 1 3 0 1 3 0 1 3 0 1 3 3	3, 20 one: 2 4 3 1 1 1 0 5 0 2	Pts 7 17 6 5 6 5 0 4 0 1 2	A 0 1 3 1 1 0 0 1 0 0	TO 0 3 4 3 1 2 1 0 0 0 0	Blk Si 0 0 1 0 2 1 0 1 1 0 1 0 0 0 0 0 0 0 0 0 0 0 0 0 0 0 0 0 0 0 0 1 1	tl Min 21 34 32 22 28 7 2 28 7 2 14 15 6
#14 MICHIG MICHIGAN (5 Player motrycz (F) Aorgan (F) lovak (G) turke (G) lardaway (G) brouglass trundidge kunne borford AcLimans hristian	FG FG 4-4 2-3 5-8 4-10 2-9 3-9 0-0 1-1 0-2 0-2 1-1	3FG 2-2 0-0 2-3 1-4 1-3 2-6 0-0 1-1 0-2 0-0 1-1 0-2 0-0 1-1 0-0	FT 0-0 1-2 0-0 2-2 0-0 1-1 0-0 0-0 0-0 0-0 0-0 0-2 2 4-7	ohn F 0-5 1-4 0-3 0-4 0-0 1-4 0-0 1-4 0-0 0-1 0-0 0-1 0-0 0-1 0-0	Reb 5 5 3 4 0 5 0 1 0 1 0 1 0 2	PF 5 2 3 1 3 2 0 1 1 0 0 1 1 0 0 2	Pts 10 5 12 11 5 9 0 3 0 0 3 0 0 3	ena A 0 0 0 4 2 1 0 0 1 0 0 1 0 0	TO 1 3 0 3 2 0 0 0 0 0 1 0	Bik 0 2 0 0 0 0 0 0 0 0 0 0 1 0	Stl 1 1 2 1 0 0 0 0 0 0 0 0 0 0 0 0 0	Min 22 21 36 33 25 28 1 3 14 6 6	LONGWOOD (Player van der Kooij (F) Carter (C) Bowman (G) Washington (G) Carey (G) Taylor Shockley Robinson Parker Dublin Havenstein TOTALS	FG 3-8 7-14 2-4 2-7 2-7 2-4 0-0 1-5 0-1 0-1 1-2 20-53 .377)	3FG 1-4 1-3 0-1 1-5 0-2 0-0 0-0 0-0 0-0 0-1 0-0 0-0 3-19 .158	FT 0-0 2-3 2-3 0-0 2-2 1-1 0-0 2-2 0-0 1-2 0-0 1-2 0-0 10-13 .769	Oecent 0-D 1-0 0-5 0-2 1-4 0-1 0-3 0-1 0-1 0-1 1-2 3-20	nber aul J aul J 1 5 2 5 1 0 1 3 0 1 3 23	3, 20 one: 2 4 3 1 1 0 5 0 2 2 2 21	Pts 7 17 6 5 6 5 0 4 0 1 2 53	A 0 1 3 1 1 0 0 0 0 0 7	T0 0 3 4 3 1 2 1 0 0 0 0 1 15	Bik Si 0 0 0 1 0 1 0 1 0 0 0 0 0 0 0 0 0 0 0 0 1 1	tl Min 21 34 32 22 28 7 2 28 7 2 28 7 2 28 7 2 28 7 2 28 7 2 28 7 2 28 7 2 28 7 2 28 7 2 28 7 2 28 7 2 28 7 29 20 20 20 20 20 20 20 20 20 20 20 20 20
#14 MICHIG MICHIGAN (5 Player motrycz (F) Aorgan (F) lovak (G) turke (G) lardaway (G) bouglass rundidge kunne torgrich lorford AcLimans hristian TOTALS //RGINIA (6-1)	5-2) FG 4-4 2-3 5-8 4-10 2-9 3-9 0-0 1-1 0-2 0-2 1-1 0-1 22-50 .440 1)	3FG 2-2 0-0 2-3 1-4 1-3 2-6 0-0 1-1 0-2 0-0 1-1 0-0 10-22 .455	J FT 0-0 2-2 0-0 2-2 0-0 1-1 0-0 0-0 0-0 0-0 0-0 0-2 2 4-7 .571	ohn F 0-5 1-4 0-3 0-4 0-0 1-4 0-0 0-1 0-0 0-1 0-0 0-1 0-1 0-1 0-1 0-1 0-1 0-1 0-1 0-1 0-1	Reb 5 5 3 4 0 5 0 1 0 1 0 2 26	PF 5 2 3 1 3 2 0 1 1 0 0 2 20 20	Pts Pts 10 5 12 11 5 9 0 3 0 0 3 0 5 5 8	ena A 0 0 0 4 2 1 0 0 1 0 0 0 1 0 0 0 8	T0 1 3 0 3 2 0 0 0 0 1 0 1 1 11	Bik 0 2 0 0 0 0 0 0 0 0 0 1 0 3	Sti 1 1 2 1 0 0 0 0 0 0 0 0 0 0 5	Min 22 21 36 33 25 28 1 3 14 6 5 200	LONGWOOD (Player van der Kooij (F) Carter (C) Bowman (G) Washington (G) Carey (G) Taylor Shockley Robinson Parker Dublin Havenstein TOTALS VIRGINIA (7-1) Player Scott (F)	FG 3-8 7-14 2-7 2-7 2-7 2-7 2-7 0-0 1-5 0-1 1-2 20-53 .377 FG 6-6	3FG 1-4 1-5 0-2 0-0 0-3 0-1 0-0 0-3 0-1 0-0 0-0 3-19 .158 3FG 1-1	J FT 0-0 2-3 2-0 2-2 1-1 0-0 2-2 0-0 2-2 0-0 2-2 0-0 2-2 0-0 1-2 0-0 1-2 0-0 1-2 0-0 1-2 0-0 1-2 0-0 1-2 0-0 7-8	Decem ohn P 1-0 0-5 0-2 1-4 0-1 0-3 0-0 0-1 0-1 1-2 3-20 0-D 5-4	Reb 1 5 2 5 1 0 1 3 0 1 1 3 2 3 23 Reb 9	3, 20 ones 2 4 3 1 1 1 0 5 0 2 2 2 21 PF	Pts 17 6 5 6 5 0 4 0 1 2 53	A 0 1 3 1 1 0 0 0 1 0 0 0 7 7	TO 0 3 4 3 1 2 1 0 0 0 0 0 1 15 TO 2	Bik Si 0 0 1 0 1 2 0 1 1 0 0 0 0 0 0 0 0 0 0 0 0 0 0 0 0 0 0 0 0 0 0 0 0 0 0 0 0 0 0 0 0 0 0 0 0	tl Min 21 34 32 22 28 7 2 24 14 15 6 19 200 tl Min 24
#14 MICHIG MICHIGAN (5 Player motrycz (F) Aorgan (F) lovak (G) tardaway (G) bouglass trundidge kunne togrich lorford AcLimans hristian TOTALS Player (F) Marchigania (6-7) Player	5-2) FG 4-4 2-3 5-8 4-10 2-9 3-9 0-0 1-1 0-2 0-2 1-1 0-1 22-50 .440 1) FG	3FG 2-2 0-0 2-3 1-4 1-3 2-6 0-0 1-1 1-2 0-0 1-1 0-2 .455 3FG	J FT 0-0 1-2 0-0 2-2 0-0 1-1 0-0 0-0 0-0 0-0 0-0 0-2 2 4-7 .571 FT	ohn F 0-5 1-4 0-3 0-4 0-0 0-1 0-0 0-1 0-0 0-1 0-0 1-1 3-23 0-4 0-5 1-4 0-5 1-4 0-5 1-4 0-5 1-4 0-5 1-4 0-5 1-4 0-5 1-4 0-5 1-4 0-5 1-4 0-5 1-4 0-5 1-4 0-6 1-4 0-6 1-4 0-6 1-4 0-6 1-4 0-6 1-4 0-6 1-4 0-6 1-4 0-6 1-4 0-6 1-4 0-6 1-4 0-6 1-4 0-6 1-4 0-6 1-4 0-6 0-6 1-4 0-6 1-4 0-6 0-7 1-4 0-6 0-7 1-4 0-6 0-7 1-4 0-6 0-1 0-7 1-1 0-0 0-1 0-7 1-1 0-0 0-1 0-1 0-0 0-1 0-1 0-0 0-1 0-2 0-1 0-0 0-0	Reb 5 5 3 4 0 5 0 1 0 1 0 2 26	PF 5 2 3 2 0 1 0 2 20	Pts Pts 10 5 12 11 5 9 0 3 0 0 3 0 0 58 Pts	ena A 0 0 0 4 2 1 0 0 1 0 0 0 1 0 0 0 8 A	T0 1 3 0 3 2 0 0 0 0 1 0 1 1 11	Bik 0 2 0 0 0 0 0 0 0 0 0 1 0 3	Stl 1 1 2 1 0 0 0 0 0 0 0 0 0 0 0 0 0	Min 22 21 36 33 25 28 1 3 14 6 5 200	LONGWOOD (Player van der Kooij (F) Carter (C) Bowman (G) Washington (G) Carey (G) Taylor Shockley Robinson Parker Dublin Havenstein TOTALS VIRGINIA (7-1) Player Scott (F) Sene (C) Evans (G)	FG 3-8 7-14 2-7 2-7 2-7 2-7 2-7 0-0 1-5 0-1 0-1 1-2 20-53 .377 FG 6-6 2-3 2-5	3 <i>FG</i> 1-4 1-3 0-1 1-5 0-2 0-0 0-0 0-0 0-0 0-0 3 <i>-</i> 19 <i>.</i> 158 3 <i>FG</i> 1-1 0-0 0-0 0-0	J FT 0-0 2-3 2-3 0-0 2-2 0-0 0-0 2-2 0-0 10-13 .769 FT 7-8 5-6 0-0	Decem ohn P 1-0 0-5 0-2 1-4 0-1 0-1 0-1 0-1 0-1 0-1 0-1 1-2 3-20 0-D 5-4 1-4 1-4 0-1	nber Paul J Reb 1 5 1 0 1 3 0 1 3 0 1 3 2 2 5 1 3 2 2 3 2 2 3 2 3 2 3 2 3 3 2 3 2 3 3 3 3 3 3 3 3 3 3 3 3 3 3 3 3 3 <td< td=""><td>3, 20 one: 2 4 3 1 1 1 1 0 5 0 2 2 2 21 PF 0 2 1</td><td>D11 s Are Pts 7 17 6 5 0 1 2 53 9 4</td><td>A 0 1 3 1 1 0 0 0 0 0 7 7</td><td>TO 0 3 4 3 1 2 1 0 0 0 0 1 15 TO 2 1 1</td><td>Bik Si 0 0 1 0 1 2 0 0 1 1 1 0 0 0 0 1 0 0 0 0 0 0 0 0 0 0 0 1 1 1 7 The second sec</td><td>tl Min 34 32 22 28 7 2 28 14 15 6 19 200 tl Min 24 20 22 22</td></td<>	3, 20 one: 2 4 3 1 1 1 1 0 5 0 2 2 2 21 PF 0 2 1	D11 s Are Pts 7 17 6 5 0 1 2 53 9 4	A 0 1 3 1 1 0 0 0 0 0 7 7	TO 0 3 4 3 1 2 1 0 0 0 0 1 15 TO 2 1 1	Bik Si 0 0 1 0 1 2 0 0 1 1 1 0 0 0 0 1 0 0 0 0 0 0 0 0 0 0 0 1 1 1 7 The second sec	tl Min 34 32 22 28 7 2 28 14 15 6 19 200 tl Min 24 20 22 22
14 MICHIG MICHIGAN (5 //ayer motrycz (F) forgan (F) iovak (G) urke (G) urke (G) urke (G) urka (G) iouglass rundidge kunne ogrich iorford k(Limans hristian OTALS //IRGINIA (6-1) //ayer cott (F) ene (C)	5-2) FG 4-4 2-3 5-8 4-10 2-9 3-9 0-0 1-1 0-2 0-2 1-1 0-1 22-50 .440 1) FG 6-11 0-1	3FG 2-2 0-0 2-3 1-4 1-3 2-6 0-0 1-1 0-2 0-0 1-1 0-0 10-22 .455	J FT 0-0 2-2 0-0 2-2 0-0 1-1 0-0 0-0 0-0 0-0 0-2 2 4-7 .571 FT 6-7 0-0	ohn F 0-D 0-5 1-4 0-0 0-1 0-0 0-1 0-0 0-1 0-0 0-1 1-1 3-23 0-4 0-0 0-1 0-0 0-1 0-0 0-1 0-5 0-1 0-5 0-4 0-5 0-5 0-4 0-5 0-4 0-5 0-4 0-5 0-4 0-5 0-5 0-4 0-5 0-4 0-5 0-5 0-5 0-4 0-5 0-5 0-4 0-6 0-5 0-5 0-4 0-0 0-5 0-5 0-4 0-0 0-0 0-1 0-0 0-1 0-0 0-1 0-1	Reb 5 5 3 4 0 5 0 1 0 1 0 2 26	PFF 5 2 3 1 3 2 0 1 1 0 0 2 2 0 1 1 0 0 2 2 0 1 1 0 0 2 2 4 0 0 2 2 0 0 2 0 0 2 0 0 2 0 0 0 2 0 0 0 3 0	Pts 10 5 12 11 5 9 0 3 0 0 3 0 0 5 8 Pts 18 0	ena A 0 0 0 4 2 1 0 0 1 0 0 0 1 0 0 0 8	T0 1 3 0 0 0 0 0 1 0 1 11 T0	Bik 0 2 0 0 0 0 0 0 0 0 0 0 0 0 0 0 0 3 Bik	Sti 1 1 2 1 0 0 0 0 0 0 0 0 0 0 5	Min 22 21 36 33 25 28 1 3 14 6 5 200 Min 30 19	LONGWOOD (Player van der Kooij (F) Carter (C) Bowman (G) Washington (G) Carter (C) Bowman (G) Washington (G) Carter (C) Shockley Robinson Parker Dublin Havenstein TOTALS VIRGINIA (7-1) Player Scott (F) Sene (C) Evans (G) Harris (G)	FG 3-8 7-14 2-7 2-7 2-7 2-7 0-0 1-5 0-1 1-2 20-53 .377 FG 6-6 2-3 2-5 5-10	376 1-4 1-3 0-1 1-5 0-2 0-0 0-0 0-0 0-0 0-0 3-19 .158 3FG 1-1 0-0 0-0 0-0 0-0 0-0 0-0 0-0	J FT 0-0 2-3 2-3 0-0 2-2 1-1 0-0 2-2 0-0 10-13 .769 FT 7-8 5-6 0-0 3-3	Decem ohn P 1-0 0-5 0-2 1-4 0-1 0-3 0-0 0-1 0-1 0-1 1-2 3-20 0-D 5-4 1-4 0-1 0-1 0-1	nber aul J 1 5 2 5 1 0 1 3 0 1 3 23 8 9 1 1 1 3 1 1 3 9 1 1	3, 20 one: 2 4 3 1 1 0 5 0 2 2 2 21 PF 0 2 2 21	Pts 7 7 17 6 5 0 4 0 1 2 5 5 3 1 5 5 5 0 4 0 1 2 2 5 3 1 2 5 3 1 2 2 3 3 1 3 3 3 3 3 3 3 3 3 3 1 3	A 0 1 3 1 1 0 0 0 0 7 A 4 0	T0 0 3 4 3 1 2 1 0 0 0 0 0 1 T5 T0 2 1 1 1	Bik Sr 0 0 0 0 1 0 1 0 1 1 0 1 0 0 0 0 0 0 0 0 0 0 0 0 0 0 0 1 1 7 Bik S: 1 3 0 0 0	tl Min 34 32 22 28 7 7 2 14 15 6 19 200 tl Min 24 24 22 24
14 MICHIG MICHIGAN (5 NICHIGAN (5 Nayer motrycz (F) dorgan (F) ovak (G) urke (G) urke (G) urke (G) urke (G) urka	5-2) FG 4-4 2-3 5-8 4-10 2-9 3-9 0-0 1-1 0-2 0-2 1-1 0-1 22-50 .440 1) FG 6-1 3-7	3FG 2-2 0-0 2-3 1-4 1-3 2-6 0-0 1-1 0-2 0-0 1-1 0-2 .455 3FG 0-1 0-0 0-0	J FT 0-0 2-2 0-0 2-2 0-0 1-1 0-0 0-0 0-0 0-0 0-2 2 4-7 .571 FT 6-7 0-0 1-2	Ohn F 0-5 1-4 0-3 0-4 0-0 1-4 0-0 0-1 0-0 0-1 0-0 1-1 3-8 2-2 0-2	Reb 5 5 3 4 0 5 0 1 0 1 0 1 0 2 26 Reb 1 4 2	PF 5 2 3 2 0 1 0 2 0 1 0 2 0 1 0 2 0 2 0 2 0 2 0 2 0 2 0 2 0 2 0 2 0 3 2 0 3 2	Pts 10 5 12 11 5 9 0 3 0 0 3 0 0 3 0 5 8 Pts 12 12 13 5 9 0 3 0 0 3 0 0 3 0 0 7 12 12 13 5 9 0 0 5 12 12 13 5 9 0 0 5 12 12 13 5 9 0 0 3 0 0 5 12 12 13 5 9 0 0 3 0 0 5 12 12 13 5 9 0 0 3 0 0 0 12 12 13 5 9 0 0 3 0 0 0 12 12 13 15 12 12 12 12 12 12 12 12 12 12	ena A 0 0 0 4 2 1 0 0 0 1 0 0 0 1 0 0 0 8 8 1 4	TO 1 3 0 0 0 0 0 1 0 1 11 TO 2	Bik 0 2 0 0 0 0 0 0 0 0 0 0 0 0 0 0 0 3 Bik	Stl 1 1 2 1 0 0 0 0 0 0 0 0 0 0 5 Stl 1 0 1 0 0 0 0 0 0 0 0 0 0 0 0 0	Min 22 36 33 25 28 1 3 14 6 5 200 Min 30 19 29	LONGWOOD (Player van der Kooij (F) Carter (C) Bowman (G) Washington (G) Carey (G) Taylor Shockley Robinson Parker Dublin Havenstein TOTALS VIRGINIA (7-1) Player Scott (F) Sene (C) Evans (G) Harris (G) Zeglinski (G)	FG 3-8 7-14 2-7 2-7 2-4 0-0 1-5 0-1 1-2 20-53 .377 FG 6-6 2-3 2-5 5-10 5-10	3 <i>FG</i> 1-4 1-3 0-1 1-5 0-2 0-0 0-0 0-0 0-0 0-0 3 <i>-</i> 19 <i>.</i> 158 3 <i>FG</i> 1-1 0-0 0-0 0-0	J 	Decem ohn P 1-0 0-5 0-2 1-4 0-1 0-1 0-1 0-1 0-1 0-1 0-1 1-2 3-20 0-D 5-4 1-4 1-4 0-1	Reb 1 5 1 5 1 0 1 3 0 1 3 23 Reb 5	3, 20 one: PF 2 4 3 1 1 1 0 5 0 2 2 2 21 PF 0 2 2 21 PF 1 3	D11 s Are Pts 7 17 6 5 0 1 2 53 Pts 20 9 4	A 0 1 3 1 1 0 0 0 0 7 A 4 0	TO 0 3 4 3 1 2 1 0 0 0 0 0 1 TO 2 1 1 2 1 1 2 2 1 1 2 2 1 2 2 1 2 2 1 2 2 1 2 2 1 2 2 1 2 2 1 2 2 1 2 2 1 2 2 1 2 2 1 2 2 1 2 2 2 1 2 2 2 1 2 2 1 2 2 1 2 2 2 2 2 2 2 2 2 2 2 2 2	Bik Si 0 0 1 0 1 2 0 0 1 1 1 0 0 0 0 1 0 0 0 0 0 0 0 0 0 0 0 1 1 1 7 The second sec	tl Min 34 32 22 28 7 2 28 7 2 24 14 15 6 6 19 200 tl Min 200 tl Min 22 24 22 24 22 24 22
#14 MICHIG MICHIGAN (5 Player motrycz (F) Aorgan (F) Iovak (G) iurke (G) lardaway (G) bouglass iurundidge ikunne fogrich lorford AcLimans hristian TOTALS Player cott (F) ene (C) vans (G) larris (G)	5-2) FG 4-4 2-3 5-8 4-10 2-9 3-9 0-0 1-1 0-2 0-2 1-1 0-1 22-50 .440 1) FG 6-11 0-1 3-7 5-12	3FG 2-2 0-0 2-3 1-4 1-3 2-6 0-0 1-1 0-2 0-0 1-1 0-2 .455 3FG 0-1 0-0 0-0 3-7	J FT 0-0 1-2 0-0 2-2 0-0 1-1 0-0 0-0 0-0 0-0 0-2 2 4-7 .571 FT 6-7 0-0 1-2 5-5	Ohn F 0-D 0-5 1-4 0-3 0-4 0-0 1-4 0-0 0-1 0-0 0-1 0-0 0-1 0-0 0-1 3-8 2-2 1-6	Reb 5 5 3 4 0 5 0 1 0 2 26 Reb 11 4 2 7	PFF 0 1 0 1 0 2 200	Pts 10 5 12 11 5 9 0 3 0 0 3 0 5 5 8 Pts 7 18	ena A 0 0 0 4 2 1 0 0 1 0 0 1 0 0 0 8 8 1 4 0 0 0 1 	TO 1 3 0 0 0 0 0 1 0 1 11 TO 2	Bik 0 2 0 0 0 0 0 0 0 0 0 0 0 0 0 0 0 0 0	Sti 1 2 1 0 0 0 0 0 0 0 0 0 0 5 Sti 1	Min 22 21 36 33 25 28 1 3 14 6 5 200 Min 30 19 29 36	LONGWOOD (Player van der Kooij (F) Carter (C) Bowman (G) Washington (G) Carey (G) Taylor Shockley Robinson Parker Dublin Havenstein TOTALS VIRGINIA (7-1) Player Scott (F) Sene (C) Evans (G) Harris (G) Zeglinski (G) Browman Vozenilek	FG 3-8 7-14 2-7 2-7 2-7 2-4 0-0 1-5 0-1 0-1 1-2 20-53 .377 FG 6-6 2-3 2-5 5-10 5-10 5-10 0-0 0-0 1-2 2-5 5-10	53 3FG 1-4 1-3 0-1 1-5 0-2 0-0 0-0 0-0 0-0 0-0 0-0 3-19 .158 3FG 1-1 0-0 0-0 0-4 4-9 0-1	J FT 0-0 2-3 2-3 0-0 2-2 1-1 0-0 0-0 1-2 0-0 1-2 0-0 1-2 0-0 1-2 0-0 1-2 0-0 1-2 0-0 2-3 -2 2-3 1-1 0-0 2-2 1-2 0-0 0-0 1-3 3 0-0 0-0 0-0 1-3 3 0-0 0-0 0-0 1-3 1-3 1-3 1-3 1-3 1-3 1-3 1-3	Decem ohn P 1-0 0-5 0-2 1-4 0-1 0-1 0-1 0-1 0-1 0-1 1-2 3-20 0-D 5-4 1-4 0-1 0-1 1-4 1-4 0-1 0-1 1-4 0-1 0-1 0-1 0-1 0-1 0-1 0-1 0-1 0-1 0-1	Aber aul J 1 2 5 1 3 0 1 3 0 1 3 9 5 1 3 0 1 3 0 1 3 9 5 1 5 0 0	3, 20 one: 2 4 3 1 1 1 0 5 0 2 2 2 21 PF 0 2 2 1 1 3 2 0	D11 s Are Pts 7 17 6 5 0 1 2 53 Pts 20 9 4 13 14 2 0	A 0 1 3 1 1 0 0 0 0 7 A 4 0 4 1 7 1 0 0 0 0 0 0 0 0 0 0 0 0 0	TO 0 3 4 3 1 2 1 0 0 0 0 1 TO 2 1 1 2 0 0 0 0 0 0 0 0 0 0 0 0 0	Bik S: 0 0 1 0 1 0 1 0 1 1 0 0 0 0 0 0 0 0 0 0 0 0 0 0 0 1	tl Min 34 32 22 28 7 7 2 14 15 6 19 200 tl Min 24 24 22 24
14 MICHIG MICHIGAN (5 'layer motrycz (F) Morgan (F) lovak (G) urke (G) lardaway (G) ouglass rundidge kunne ogrich lorford AcLimans hristian OTALS //RGINIA (6-: 'layer cott (F) ene (C) vans (G) larris (G) edlinski (G)	5-2) FG 4-4 2-3 5-8 4-10 2-9 3-9 0-0 1-1 0-2 0-2 1-1 0-1 22-50 .440 1) FG 6-1 3-7	3FG 2-2 0-0 2-3 1-4 1-3 2-6 0-0 1-1 0-2 0-0 1-1 0-2 .455 3FG 0-1 0-0 0-0	J FT 0-0 2-2 0-0 2-2 0-0 1-1 0-0 0-0 0-0 0-0 0-2 2 4-7 .571 FT 6-7 0-0 1-2	Ohn F 0-5 1-4 0-3 0-4 0-0 1-4 0-0 0-1 0-0 0-1 0-0 1-1 3-8 2-2 0-2	Reb 5 5 3 4 0 5 0 1 0 1 0 1 0 2 26 Reb 1 4 2	PF 5 2 3 2 0 1 0 2 0 1 0 2 0 1 0 2 0 2 0 2 0 2 0 2 0 2 0 2 0 2 0 2 0 3 2 0 3 2	Pts 10 5 12 11 5 9 0 3 0 0 3 0 0 3 0 5 8 Pts 12 12 13 5 9 0 3 0 0 3 0 0 3 0 0 7 12 12 13 5 9 0 0 5 12 12 13 5 9 0 0 5 12 12 13 5 9 0 0 3 0 0 5 12 12 13 5 9 0 0 3 0 0 5 12 12 13 5 9 0 0 3 0 0 0 12 12 13 5 9 0 0 3 0 0 0 12 12 13 15 12 12 12 12 12 12 12 12 12 12	ena A 0 0 0 4 2 1 0 0 0 1 0 0 0 1 0 0 0 8 8 1 4	TO 1 3 0 0 0 0 0 1 0 1 11 TO 2	Bik 0 2 0 0 0 0 0 0 0 0 0 0 0 0 0 0 0 0 0	Stl 1 1 2 1 0 0 0 0 0 0 0 0 0 0 5 Stl 1 0 1 0 0 0 0 0 0 0 0 0 0 0 0 0	Min 22 36 33 25 28 1 3 14 6 5 200 Min 30 19 29	LONGWOOD (Player van der Kooij (F) Carter (C) Bowman (G) Washington (G) Carter (C) Bowman (G) Washington (G) Carey (G) Taylor Shockley Robinson Parker Dublin Havenstein TOTALS VIRGINIA (7-1) Player Scott (F) Sene (C) Evans (G) Harris (G) Zeglinski (G) Browman Vozenilek An. Mitchell	FG 3-8 7-14 2-7 2-7 2-4 0-0 1-5 0-1 1-2 20-53 .377 FG 6-6 2-3 2-5 5-10 5-10 5-10 1-2 0-0 0-0 0-0 0-0 0-0 0-0 0-1 1-2 1-2 1-2 1-2 1-2 1-2 1-2 1	376 1-4 1-3 0-1 1-5 0-2 0-0 0-0 0-0 0-0 0-0 0-0 3-19 .158 3F6 1-1 0-0 0-0 0-4 4-9 0-1 0-0 0-0 0-4 4-9 0-0 0-0 0-0 0-0 0-4 0-4 1-3 1-3 1-5 1-5 1-5 1-5 1-5 1-5 1-5 1-5	J PT 0-0 2-3 2-3 0-0 2-2 1-1 0-0 2-2 0-0 10-13 .769 PT 7-8 5-6 0-0 3-3 0-0 0-0 0-0 0-0 0-0 0-0	Decem ohn P 1-0 0-5 0-2 1-4 0-1 0-3 0-0 0-1 0-1 0-1 1-2 3-20 0-D 5-4 1-4 0-1 1-4 0-1 1-4 0-1 1-4 0-0 0-1 0-1 0-1 0-5 (0,0) -2 -2 -2 -2 -2 -2 -2 -2 -2 -2 -2 -2 -2	Reb 1 5 1 5 1 3 0 1 3 23 Reb 9 1 5 1 3 0 1 3 0 1 3 0 1 3 0 0 0	3, 20 one: 2 4 3 1 1 0 5 0 2 2 2 21 21 21 21 21 21 3 2 2 21 3 2 1 1 3 2 0 0 0	Pts 7 7 7 7 7 6 5 6 5 0 4 0 1 2 53 9 4 3 1 2 53	A 0 1 3 1 1 0 0 0 0 7 7 4 0 4 0 4 1 7 1 0 0 0 0 0 0 0 0 0 0 0 0 0	TO 0 3 4 3 1 2 1 0 0 0 0 1 15 TO 2 1 1 1 2 0 0 0 0	Bik S: 0 0 1 0 1 1 0 1 1 0 1 0 0 0 0 0 1 1 1 7 Bik S: 0 0 1 3 0 0 0 3 0 1 0 3 0 1 0 0 0 3 0 1 0 0	tl Min 34 32 22 28 7 7 2 28 7 7 2 24 14 15 6 6 19 200 200 200 200 200 200 200 200 200 200 200 200 200 200 200 200 200 200 200 200 200 200 200 200 200 200 200 200 200 200 200 200 200 200 200 200 200 200 200 200 200 200 200 200 200 200 200 200 200 200 200 200 200 200 200 200 200 200 200 200 200 200 200 200 200 200 200 200 200 200 200 200 200 200 200 200 200 200 200 200 200 200 200 200 200 200 200 200 200 200 200 200 200 200 200 200 200 200 200 200 200 200 200 200 200 200 200 200 200 200 200 200 200 200 200 200 200 200 200 200 200 200 200 200 200 200 200 200 200 200 200 200 200 200 200 200 200 200 200 200 200 200 200 200 200 200 200 200 200 200 200 200 200 200 200 200 200 200 200 200 200 200200
14 MICHIG MICHIGAN (5 Naver motrycz (F) Aorgan (F) lovak (G) uurke (G) lardaway (G) louglass irundidge .kunne fogrich torford AcLimans hristian TOTALS //RGINIA (6-1 Player cott (F) ene (C) vans (G) larris (G) eglinski (G) irogdon larrell	F-2) FG 4.4 2.3 5-8 4.10 2-9 3-9 0-0 1-1 0-2 0-2 1-1 0-1 22-50 .440 1) FG 6-11 0-1 3-7 5-12 3-10 5-7 0-4 5-7	3FG 2-2 0-0 2-3 1-4 1-3 2-6 0-0 1-1 0-2 0-0 1-1 0-0 10-22 .455 3FG 0-1 0-0 0-0 3-7 0-3-70 3-4 0-3	J FT 0-0 1-2 0-0 2-2 0-0 1-1 0-0 0-0 0-0 0-0 0-2 2 4-7 .571 FT 6-7 0-0 1-2 5-5 2-2 3-6 0-0	ohn F 0-D 0-5 1-4 0-3 0-3 0-4 0-0 1-4 0-0 0-1 0-0 0-1 0-0 0-1 0-0 0-1 0-0 0-1 0-1 0-0 1-1 3-23 3-8 2-2 0-2 1-6 0-1 2-3 0-0 0-0	Reb 5 5 3 4 0 1 0 1 0 1 0 2 26 11 4 2 7 1 5 0 1 2 7 1 5 0	Jone PF 5 2 3 1 3 2 0 1 1 0 0 2 2 20 PF 0 3 2 1 1 2 1 1 2	Pts 10 5 12 11 5 9 0 3 0 0 3 0 5 8 Pts 7 8 0 7 18 0 7 18 0 7 18 10 10 12 11 15 9 12 11 15 9 12 11 15 9 12 11 15 9 12 12 11 15 9 12 11 15 9 12 12 11 15 9 0 0 3 0 0 12 12 11 15 9 0 0 3 0 0 12 12 11 15 9 0 0 12 12 11 15 9 0 0 0 12 12 12 11 15 9 0 0 0 13 0 0 0 12 12 12 11 15 9 0 0 0 12 12 12 12 12 12 12 12 12 12	ena A 0 0 0 4 2 1 0 0 0 1 0 0 0 1 0 0 0 8 8 A 1 4 0 0 0 0 1 0 0 0 0 0 0 0 0 0 0 0 0 0	T0 1 3 0 3 2 0 0 0 0 1 0 1 11 11 2 1 1 2 1	Bik 0 2 0 0 0 0 0 0 0 0 0 0 0 0 0 0 3 Bik 1 1 0 0 0 0 0	Sti 1 1 2 1 0 0 0 0 0 0 0 0 0 0 0 0 0	Min 22 21 36 33 25 28 1 3 14 6 6 5 200 Min 30 19 29 36 34 24 10	LONGWOOD (Player van der Kooij (F) Carter (C) Bowman (G) Washington (G) Carey (G) Taylor Shockley Robinson Parker Dublin Havenstein TOTALS VIRGINIA (7-1) Player Scott (F) Sene (C) Evans (G) Harris (G) Zeglinski (G) Browman Vozenilek	FG 3-8 7-14 2-7 2-7 2-7 2-4 0-0 1-5 0-1 0-1 1-2 20-53 .377 FG 6-6 2-3 2-5 5-10 5-10 5-10 0-0 0-0 1-2 2-5 5-10	53 3FG 1-4 1-3 0-1 1-5 0-2 0-0 0-0 0-0 0-0 0-0 0-0 3-19 .158 3FG 1-1 0-0 0-0 0-4 4-9 0-1	J FT 0-0 2-3 2-3 0-0 2-2 1-1 0-0 0-0 1-2 0-0 1-2 0-0 1-2 0-0 1-2 0-0 1-2 0-0 1-2 0-0 2-3 -2 2-3 1-1 0-0 2-2 1-2 0-0 0-0 1-3 3 0-0 0-0 0-0 1-3 3 0-0 0-0 0-0 1-3 1-3 1-3 1-3 1-3 1-3 1-3 1-3	Decem ohn P 1-0 0-5 0-2 1-4 0-1 0-1 0-1 0-1 0-1 0-1 1-2 3-20 0-D 5-4 1-4 0-1 0-1 1-4 1-4 0-1 0-1 1-4 0-1 0-1 0-1 0-1 0-1 0-1 0-1 0-1 0-1 0-1	Aber aul J 1 2 5 1 3 0 1 3 0 1 3 9 5 1 3 0 1 3 0 1 3 9 5 1 5 0 0	3, 20 one: 2 4 3 1 1 1 0 5 0 2 2 2 21 PF 0 2 2 1 1 3 2 0	D11 s Are Pts 7 17 6 5 0 1 2 53 Pts 20 9 4 13 14 2 0	A 0 1 3 1 1 0 0 0 0 7 A 4 0 4 1 7 1 0 0 0 0 0 0 0 0 0 0 0 0 0	T0 0 3 4 3 1 2 1 0 0 0 0 1 15 T0 0 0 1 1 2 1 0 0 0 0 1 1 2 1 0 0 0 0 1 1 1 1 0 0 0 0 0 1 1 1 1 1 1 1 1 1 1 1 1 1	Bik S: 0 0 1 0 1 0 1 0 1 1 0 0 0 0 0 0 0 0 0 0 0 0 0 0 0 1	tl Min 34 32 22 28 7 7 2 28 6 19 200 200 200 200 200 200 200 200 200 20
#14 MICHIG MICHIGAN (5 Player motrycz (F) Aorgan (F) lovak (G) turke (G) lardaway (G) bouglass rundidge kunne torford AcLimans hristian OTALS //RGINIA (6-1 Player cott (F) ene (C) vans (G) larris (G) eglinski (G) trogdon larrell k.k. Mitchell	5-2) FG 4-4 2-3 5-8 4-10 2-9 3-9 0-0 1-1 0-2 0-2 1-1 0-1 22-50 .440 1) FG 6-11 3-7 5-12 3-10 5-7 4-0 0-4 0-4 0-4 0-4 0-1	3FG 2-2 0-0 2-3 1-4 1-3 2-6 0-0 1-1 0-2 0-0 1-1 0-0 0-0 10-22 .455 3FG 0-1 0-0 0-0 0-0 3-7 3-10 3-4 0-3 0-0	J FT 0-0 2-2 0-0 2-2 0-0 1-1 0-0 0-0 0-0 0-0 0-0 0-2 2 4-7 .571 FT 6-7 0-0 1-2 5-5 2-2 3-6 0-0 0-0 0-0 0-0 0-0 0-0 0-0 0	ohn f 0-D 0-5 1-4 0-3 0-4 0-0 0-1 0-0 0-1 0-0 0-1 0-0 0-1 0-0 0-1 3-8 2-2 0-2 1-6 0-1 2-3 0-0 0-1 2-2 0-2 1-6	Paul. Reb 5 5 3 4 0 5 0 1 0 0 1 0 2 26 Reb 11 4 2 7 1 5 0 2 2 6 2 2 0 2 2 6 2 1 2 2 2 6 2 2 2 2 2 2 2 2 2 2 2 2 2	Jone PF 5 2 3 1 3 2 0 1 1 0 0 2 2 20 20 20	Pts 10 5 12 11 5 9 0 0 3 0 0 5 8 Pts 12 11 5 9 0 0 3 0 0 5 5 8 Pts 12 11 15 9 0 0 3 0 0 7 12 11 15 9 0 0 3 0 0 12 11 15 9 0 0 0 12 11 15 9 0 0 0 0 0 0 0 0 0 0 0 0 0	ena A 0 0 0 4 2 1 0 0 0 0 1 0 0 0 0 8 A 1 4 0 6 1 0 1 0 0 0 1 0 0 0 1 0 0 0 0 0 0 0 0 0 0 0 0 0	T0 1 3 0 0 0 0 0 1 0 1 11 T0 2 0 1 1 1 2 1 0	Bik 0 2 0 0 0 0 0 0 0 0 0 0 0 0 0 3 Bik 1 1 0 1 0 0 0 0 0 0	Stl 1 1 2 1 0 0 0 0 0 0 0 0 0 0 0 0 0	Min 22 21 36 33 25 28 1 3 14 6 5 200 Min 30 19 29 36 34 24 10 15	LONGWOOD (Player van der Kooij (F) Carter (C) Bowman (G) Washington (G) Carey (G) Taylor Shockley Robinson Parker Dublin Havenstein TOTALS VIRGINIA (7-1) Player Scott (F) Sene (C) Evans (G) Harris (G) Zeglinski (G) Browman Vozenilek An. Mitchell Brogdon Harrell Ak. Mitchell	FG 3-8 7-14 2-4 2-7 2-7 2-4 0-0 1-5 0-1 1-2 20-53 .377 FG 6-6 2-3 2-5 5-10 5-10 1-2 0-0 0-0 2-5 2-4 2-4 2-4 2-7 2-4 2-4 2-7 2-4 2-7 2-4 2-7 2-4 2-7 2-4 2-7 2-4 2-7 2-4 2-7 2-4 2-7 2-4 2-7 2-4 2-7 2-4 2-7 2-4 2-7 2-4 2-7 2-4 2-7 2-4 2-7 2-4 2-7 2-7 2-4 2-7 2-4 2-7 2-7 2-4 0-1 0-1 1-2 2-5 3-77 2-5 2-5 2-5 2-5 2-5 2-5 2-5 2-5	53 3FG 1-4 1-3 0-1 1-5 0-2 0-0 0-0 0-0 0-0 0-0 3-19 .158 3FG 1-1 0-0 0-0 0-4 4-9 0-1 0-0 0-0 0-0 0-0 0-0 0-0 0-0	J FT 0-0 2-3 2-3 2-3 0-0 2-2 1-1 0-0 2-2 0-0 1-2 0-0 1-2 0-0 1-2 0-0 1-2 0-0 1-2 0-0 1-2 0-0 2-2 1-1 0-0 2-2 1-1 0-0 2-2 1-1 0-0 1-2 0-0 0-0 1-2 1-2 0-0 1-2 0-0 1-2 0-0 1-2 1-2 0-0 1-2 1-2 0-0 1-2 1-2 0-0 1-2 1-2 1-2 0-0 1-2 1-2 1-2 1-2 1-2 1-2 1-2 1-2	Decem ohn P 1-0 0-5 0-2 1-4 0-1 0-3 0-0 0-1 0-1 0-1 1-2 3-20 0-D 5-4 1-4 0-1 0-1 1-2 3-20 0-D 0-1 0-1 1-4 0-1 0-1 1-2 2-7	Reb 1 5 1 5 1 3 0 1 3 1 3 1 3 1 3 1 3 1 3 1 3 1 3 9 5 0 0 3 1 5 0 0 3 9	3, 20 one: PF 2 4 3 1 1 0 5 0 2 2 2 21 0 2 2 21 0 2 2 1 1 3 2 0 0 0 1 1 3 0 0 1 1 0	Pts 7 7 7 7 7 7 7 7 7 7 7 7 7 7 7 7 7 7 7	A 0 1 3 1 1 0 0 1 0 0 0 7 7 4 0 4 1 7 1 0 0 2 0 0 0	TO 0 3 4 3 1 2 1 0 0 0 0 1 TO 2 1 1 2 0 0 0 1 1 2 1 1 0 0 0 0 1 1 2 1 1 0 0 0 0 0 1 1 1 0 0 0 0 0 1 1 1 1 1 0 0 0 0 0 1 1 1 1 1 1 1 1 1 1 1 1 1	Bik Si 0 0 1 0 2 0 1 0 1 0 1 0 0 0 0 0 0 0 0 0 0 0 0 0 0 0 0 1 1 1 7	tl Min 34 32 22 28 7 2 28 7 2 24 14 15 6 6 19 200 200 200 200 22 24 24 26 22 24 26 19 200 200 200 200 200 200 200 200 200 20
14 MICHIG MICHIGAN (5 Naver motrycz (F) Morgan (F) ovak (G) urke (G) ardaway (G) vouglass rundidge kunne ogrich orford AtcLimans hristian OTALS //RGINIA (6-: Tayer cott (F) ene (C) vans (G) larris (G) eglinski (G) rogdon larrell k. Mitchell	F-2) FG 4.4 2.3 5-8 4.10 2-9 3-9 0-0 1-1 0-2 0-2 1-1 0-1 22-50 .440 1) FG 6-11 0-1 3-7 5-12 3-10 5-7 0-4 5-7	3FG 2-2 0-0 2-3 1-4 1-3 2-6 0-0 1-1 0-2 0-0 1-1 0-0 10-22 .455 3FG 0-1 0-0 0-0 3-7 0-3-70 3-4 0-3	J FT 0-0 1-2 0-0 2-2 0-0 1-1 0-0 0-0 0-0 0-0 0-2 2 4-7 .571 FT 6-7 0-0 1-2 5-5 2-2 3-6 0-0	ohn F 0-D 0-5 1-4 0-3 0-3 0-4 0-0 1-4 0-0 0-1 0-0 0-1 0-0 0-1 0-0 0-1 0-0 0-1 0-1 0-0 1-1 3-23 3-8 2-2 0-2 1-6 0-1 2-3 0-0 0-0	Reb 5 5 3 4 0 1 0 1 0 1 0 2 26 11 4 2 7 1 5 0 1 2 7 1 5 0	Jone PF 5 2 3 1 3 2 0 1 1 0 0 2 2 20 PF 0 3 2 1 1 2 1 1 2	Pts 10 5 12 11 5 9 0 3 0 0 3 0 5 8 Pts 7 8 0 7 18 0 7 18 0 7 18 10 10 12 11 15 9 12 11 15 9 12 11 15 9 12 11 15 9 12 12 11 15 9 12 11 15 9 12 12 11 15 9 0 0 3 0 0 12 12 11 15 9 0 0 3 0 0 12 12 11 15 9 0 0 12 12 11 15 9 0 0 0 12 12 12 11 15 9 0 0 0 13 0 0 0 12 12 12 11 15 9 0 0 0 12 12 12 12 12 12 12 12 12 12	ena A 0 0 0 4 2 1 0 0 0 1 0 0 0 1 0 0 0 8 8 A 1 4 0 0 0 0 1 0 0 0 0 0 0 0 0 0 0 0 0 0	T0 1 3 0 3 2 0 0 0 0 1 0 1 11 11 2 1 1 2 1	Bik 0 2 0 0 0 0 0 0 0 0 0 0 0 0 0 3 Bik 1 1 0 0 0 0 0 0 0	Sti 1 1 2 1 0 0 0 0 0 0 0 0 0 0 0 0 0	Min 22 21 36 33 25 28 1 3 14 6 6 5 200 Min 30 19 29 36 34 24 10	LONGWOOD (Player van der Kooij (F) Carter (C) Bowman (G) Washington (G) Carey (G) Taylor Shockley Robinson Parker Dublin Havenstein TOTALS VIRGINIA (7-1) Player Scott (F) Sene (C) Evans (G) Harris (G) Zeglinski (G) Browman Vozenilek An. Mitchell Brogdon Harrell Ak. Mitchell Brogdon Harrell Ak. Mitchell Rogers	FG 3-8 7-14 2-7 2-7 2-4 0-0 1-5 0-1 1-2 20-53 .377 FG 6-6 2-3 2-5 5-10 5-10 1-2 0-0 1-2 0-0 2-7 2-4 0-0 1-2 -2 -2 -2 -2 -2 -2 -2 -2 -2	376 1-4 1-3 0-1 1-5 0-2 0-0 0-0 0-0 0-0 0-0 0-0 3-19 .158 3F6 1-1 0-0 0-0 0-4 4-9 0-1 0-0 0-0 0-4 4-9 0-1 0-0 0-0 0-0 0-0 0-0 0-0 0-0	J PT 0-0 2-3 2-3 0-0 2-2 1-1 0-0 2-2 0-0 1-2 0-0 10-13 .769 PT 7-8 5-6 0-0 3-3 0-0 0-0 0-0 1-2 1-2 0-0 1-2 1-2 0-0 1-2 1-2 0-0 1-2 1-2 0-0 1-2 1-2 1-2 1-2 1-2 1-2 1-2 1-2	Decem ohn P 1-0 0-5 0-2 1-4 0-1 0-3 0-0 0-1 0-1 0-1 0-1 1-2 3-20 0-D 5 -4 1-4 0-1 1-2 3-20 0 -0 0-1 0-1 1-2 2-7 0-0	Reb 1 5 1 5 1 3 0 1 3 0 1 3 0 1 3 0 1 3 0 1 3 0 1 3 0 1 5 0 0 3 9 0	3, 20 ones PF 2 4 3 1 1 1 0 5 0 2 2 2 21 PF 0 2 2 21 0 0 2 1 1 3 2 0 0 1 1 1 3 2 0 0 0 0 1 1 1 0 0 0 2 2 1 1 1 1 0 0 0 0	Pts 7 7 7 7 7 7 7 6 5 6 6 5 0 4 0 1 2 53 53 53 53 53 53 53 53	A 0 1 3 1 1 0 0 1 0 0 0 7 7 7 1 0 0 2 0 0 0 0 0	TO 3 4 3 1 2 1 0 0 0 0 1 TO 2 1 1 2 0 0 0 0 0 1 1 2 1 1 0 0 0 0 0 0 0 1 1 2 1 1 2 1 1 2 1 1 2 1 1 2 1 1 0 0 0 0 0 0 0 0 0 0 0 0 0	Bik Si 0 0 1 0 1 0 1 0 1 0 1 0 0 0 0 0 0 1 1 7 1 1 7 7 1 1 1 3 0 0 0 0 0 0 0 0 0 0 0 0 0 0 0 0 0 0 0 0 0 0 0 0 0 0 0 0 0 0 0 0 0 0 0 0 0 0 0 0 0 0 0	tl Min 34 32 22 28 7 2 14 15 6 9 200 200 tl Min 24 200 22 24 4 20 22 24 4 20 22 24 24 20 22 24 20 20 20 20 20 20 20 20 20 20 20 20 20
14 MICHIG MICHIGAN (5 Player motrycz (F) Aorgan (F) lovak (G) iurke (G) lardaway (G) ouglass irundidge kunne fordatas hristian TOTALS //RGINIA (6-: Player cott (F) ene (C) vans (G) larris (G) erglinski (G) rogdon larrell k.k. Mitchell tkins	5-2) FG 4-4 2-3 5-8 4-10 2-9 3-9 0-0 1-1 0-2 0-2 1-1 0-1 22-50 .440 1) FG 6-11 0-1 3-7 5-12 3-70 0-4 0-1 0-5 7 0-4 0-1 0-2 22-53	3FG 2-2 0-0 2-3 1-4 1-3 2-6 0-0 1-1 0-2 0-0 1-1 0-0 10-22 .455 3FG 0-1 0-0 0-0 0-0 0-0 3-7 0-3 -10 0-0 3-4 0-0 0-0 1-3 -4 0-0 0-0 1-1 0-2 2-3 1-4 1-3 1-4 1-3 2-6 0-0 1-1 0-2 2-3 1-4 1-3 1-4 1-3 2-6 0-0 0-0 1-1 0-2 2-3 1-4 1-3 2-6 0-0 0-0 1-1 0-2 2-6 0-0 0-0 1-1 0-2 2-6 0-0 0-0 1-1 0-2 0-0 0-0 1-1 0-2 0-0 0-0 1-1 0-2 0-0 0-0 1-1 0-2 0-0 0-0 1-1 0-2 0-0 0-0 1-1 0-2 0-0 0-0 1-1 0-2 0-0 0-0 1-1 0-2 0-0 0-0 1-1 0-2 0-0 0-0 1-1 0-2 0-0 0-0 1-1 0-2 0-0 0-0 1-1 0-2 0-0 0-0 1-1 0-2 0-0 0-0 1-1 0-2 0-0 0-0 1-1 0-2 0-0 0-0 1-1 0-0 0-0 0-0 1-1 0-0 0-0 0-0	J FT 0-0 1-2 0-0 2-2 0-0 1-1 0-0 0-0 0-0 0-0 0-0 0-0 0-0 0-0 0-2 2 4-7 .571 FT 6-7 0-0 1-2 5-5 2-2 3-6 0-0 0-0 0-0 0-0 0-0 0-0 1-2 5-5 2-2 3-6 0-0 0-0 0-0 0-0 0-0 0-0 0-0	Ohn F 0-D 0-5 0-1 0-4 0-3 0-4 0-3 0-4 0-1 0-0 0-1 0-0 0-1 0-0 0-1 0-0 0-1 0-0 1-1 3-23 0-0 0-1 2-2 1-6 0-1 2-3 0-0 0-2 1-2-3 0-1 2-1 2-1	Reb 5 5 3 4 0 5 0 1 0 1 0 2 7 11 4 2 7 1 5 0 2 1 5 0 2 1 3	PF 5 2 3 2 0 1 0 2 20 20 20 20 20 20 20 20 20 20 20 20 20 20 20 20 20 20 20 21 1 2 1 2 1 2 1 0	Pts 10 5 12 11 5 9 0 0 3 0 0 5 8 Pts 12 11 5 9 0 0 3 0 0 5 5 8 Pts 12 11 15 9 0 0 3 0 0 7 12 11 15 9 0 0 3 0 0 12 11 15 9 0 0 0 12 11 15 9 0 0 0 0 0 0 0 0 0 0 0 0 0	A 0 0 0 4 2 1 0 0 0 4 2 1 0 0 0 8 A 3 1 4 0 6 1 0 0 0 0 0 0 0 0 0 0 0 0 0	TO 1 3 0 0 0 0 0 1 0 1 TO 2 0 1 1 2 0 1 1 2 0 1 1 0 0 0 0 0 0 0 0 0 0 0 0 0	Bik 0 2 0 0 0 0 0 0 0 0 0 0 0 0 0 3 Bik 1 1 0 1 0 0 0 0 0 0	<u>Stl</u> 1 1 2 1 0 0 0 0 0 0 0 0 0 0 0 0 0	Min 22 21 36 33 25 28 1 3 14 6 5 200 Min 30 19 29 36 34 24 10 15	LONGWOOD (Player van der Kooij (F) Carter (C) Bowman (G) Washington (G) Carey (G) Taylor Shockley Robinson Parker Dublin Havenstein TOTALS VIRGINIA (7-1) Player Scott (F) Sene (C) Evans (G) Harris (G) Zeglinski (G) Browman Vozenilek An. Mitchell Brogdon Harrell Ak. Mitchell	FG 3-8 7-14 2-4 2-7 2-7 2-4 0-0 1-5 0-1 1-2 20-53 .377 FG 6-6 2-3 2-5 5-10 5-10 1-2 0-0 0-0 2-5 2-4 2-4 2-4 2-7 2-4 2-4 2-7 2-4 2-7 2-4 2-7 2-4 2-7 2-4 2-7 2-4 2-7 2-4 2-7 2-4 2-7 2-4 2-7 2-4 2-7 2-4 2-7 2-4 2-7 2-4 2-7 2-4 2-7 2-4 2-7 2-4 2-7 2-7 2-4 2-7 2-4 2-7 2-7 2-4 0-1 0-1 1-2 2-5 3-77 2-5 2-5 2-5 2-5 2-5 2-5 2-5 2-5	53 3FG 1-4 1-3 0-1 1-5 0-2 0-0 0-0 0-0 0-0 0-0 3-19 .158 3FG 1-1 0-0 0-0 0-4 4-9 0-1 0-0 0-0 0-0 0-0 0-0 0-0 0-0	J FT 0-0 2-3 2-3 2-3 0-0 2-2 1-1 0-0 2-2 0-0 1-2 0-0 1-2 0-0 1-2 0-0 1-2 0-0 1-2 0-0 1-2 0-0 2-2 1-1 0-0 2-2 1-1 0-0 2-2 1-1 0-0 1-2 0-0 0-0 1-2 1-2 0-0 1-2 0-0 1-2 0-0 1-2 1-2 0-0 1-2 1-2 0-0 1-2 1-2 0-0 1-2 1-2 1-2 0-0 1-2 1-2 1-2 1-2 1-2 1-2 1-2 1-2	Decem ohn P 1-0 0-5 0-2 1-4 0-1 0-3 0-0 0-1 0-1 0-1 1-2 3-20 0-D 5-4 1-4 0-1 0-1 1-2 3-20 0 -5 0-1 0-1 1-4 0-1 0-1 1-2 2-7	Reb 1 5 1 5 1 3 0 1 3 1 3 1 3 1 3 1 3 1 3 1 3 1 3 9 5 0 0 3 1 5 0 0 3 9	3, 20 one: PF 2 4 3 1 1 0 5 0 2 2 2 21 0 2 2 21 0 2 2 1 1 3 2 0 0 0 1 1 3 0 0 1 1 0	Pts 7 7 7 7 7 7 7 7 7 7 7 7 7 7 7 7 7 7 7	A 0 1 3 1 1 0 0 1 0 0 0 7 7 4 0 4 1 7 1 0 0 2 0 0 0	TO 0 3 4 3 1 2 1 0 0 0 0 1 15 TO 0 0 0 1 1 2 1 1 2 1 1 0 0 0 0 0 0 1 1 2 1 1 2 1 1 2 1 1 2 1 1 2 1 1 0 0 0 0 0 0 1 1 5 5 5 5 5 5 5 5	Bik Si 0 0 1 0 2 0 1 0 1 0 1 0 0 0 0 0 0 0 0 0 0 0 0 0 0 0 0 1 1 1 7 7 7 7 7 7 Bik Si 0 0 0 1 1 1 7 0 0 0 0 0 0 1 </td <td>tl Min 34 32 22 28 7 2 28 7 2 24 14 15 6 6 19 200 200 200 200 22 24 24 26 22 24 26 19 200 200 200 200 200 200 200 200 200 20</td>	tl Min 34 32 22 28 7 2 28 7 2 24 14 15 6 6 19 200 200 200 200 22 24 24 26 22 24 26 19 200 200 200 200 200 200 200 200 200 20
# 14 MICHIG MICHIGAN (5 Player imotrycz (F) Vorgan (F) Vorgan (F) Vorgan (F) Vorgan (F) Vorgan (G) Varke (G) Hardaway (G) Douglass Brundidge Varket (G) Varket (5-2) FG 4-4 2-3 5-8 4-10 2-9 3-9 0-0 1-1 0-2 1-1 0-2 1-1 0-1 22-50 .440 1) FG 6-11 0-1 3-7 5-12 3-10 5-7 0-4 0-1 0-2 1-1 0-1 3-7 0-1 1-1 0-1 1-1 0-1 1-1 0-2 1-1 0-1 1-7 1-7 1-7 1-7 1-7 1-7 1-7 1	3FG 2-2 0-0 2-3 1-4 1-3 2-6 0-0 1-1 0-2 0-0 1-1 0-0 10-22 .455 3FG 0-1 0-0 0-0 0-0 0-3-7 3-10 3-4 0-3 0-0 0-0	J FT 0-0 1-2 0-0 2-2 0-0 1-1 0-0 0-0 0-0 0-0 0-0 0-0 0-0 0-0 0-0 0-0 0-0 0-0 0-0 0-1 5-5 2-2 3-6 0-0 0-0 0-0	Ohn F 0-D 0-5 0-1 0-4 0-3 0-4 0-3 0-4 0-1 0-0 0-1 0-0 0-1 0-0 0-1 0-0 0-1 0-0 1-1 3-23 0-0 0-1 2-2 1-6 0-1 2-3 0-0 0-2 1-2-3 0-1 2-1 2-1	Reb 5 5 3 4 0 5 0 1 0 1 0 2 7 11 4 2 7 1 5 0 2 1 5 0 2 1 3	PF 5 2 3 2 0 1 0 2 20 20 20 20 20 20 20 20 20 20 20 20 20 20 20 20 20 20 20 21 1 2 1 2 1 2 1 0	Pts 10 5 12 11 5 9 0 3 0 5 8 Pts 18 0 7 18 11 16 0 0 0 0 0 0 0 0 0 0 0 0 0	A 0 0 0 4 2 1 0 0 0 4 2 1 0 0 0 8 A 3 1 4 0 6 1 0 0 0 0 0 0 0 0 0 0 0 0 0	TO 1 3 0 0 0 0 0 1 0 1 11 TO 2 0 1 1 2 0 1 1 2 0 1 1 0 0 0 0 0 0 0 0 0 0 0 0 0	Bik 0 2 0 0 0 0 0 0 0 0 1 0 0 3 Bik 1 1 0 1 0 0 0 0 0 0 0 0 0 0 0 0 0 0 0	<u>Stl</u> 1 1 2 1 0 0 0 0 0 0 0 0 0 0 0 0 0	Min 22 21 36 33 25 28 1 3 14 6 5 200 Min 30 19 29 36 34 24 10 15 3	LONGWOOD (Player van der Kooij (F) (arter (C) Bowman (G) Washington (G) Carey (G) Taylor Shockley Robinson Parker Dublin Havenstein TOTALS VIRGINIA (7-1) Player Scott (F) Sene (C) Evans (G) Harris (G) Zeglinski (G) Browman Vozenilek An. Mitchell Brogdon Harrell Ak. Mitchell Rogers Atkins	FG 3-8 7-14 2-7 2-7 2-4 0-0 1-5 0-1 1-2 20-53 .377 FG 6-6 2-3 2-5 5-10 1-2 0-0 0-0 2-7 2-5 2-4 0-0 0-1 1-2 0-1 1-2 0-0 1-2 0-1 0-1 1-2 0-1 0-1 1-2 0-1 0-1 0-1 1-2 0-1 0-1 1-2 0-1 0-1 1-2 0-1 0-1 0-1 1-2 0-5 0-1 0-1 0-1 0-1 0-1 0-1 0-1 0-1	376 1-4 1-3 0-1 1-5 0-2 0-0 0-0 0-0 0-0 0-0 0-0 3-19 .158 3FG 1-1 0-0 0-0 0-0 0-0 0-0 0-0 0-0	J FT 0-0 2-3 2-3 2-3 2-3 0-0 2-2 1-1 0-0 2-2 0-0 1-2 0-0 10-13 .769 FT FT 7-8 5-6 0-0 0-0 0-0 1-2 1-1 0-0 0-0 1-2 1-1 1-2 0-0 0-0 1-2 1-1 1-2 0-0 1-2 1-2 1-1 1-2 0-0 1-2 1-2 1-1 1-2 1-2 1-2 1-2 1-2	Decem ohn P 1-0 0-5 1-4 0-1 0-2 1-4 0-1 0-1 0-1 0-1 0-1 1-2 3-20 0 0 0 0 0 0 1 4 0-1 0-1 1-2 3-20 0 0 0 0 0 0 0 0 0 0 0 1 0-1 0 -1 0 0 0 0	Reb 1 5 1 5 1 3 0 1 3 1 3 1 3 0 1 3 0 1 3 0 1 3 0 1 3 0 1 3 0 1 5 0 0 3 9 0 1 9 1 4	3, 20 ones 2 4 3 1 1 0 5 0 2 2 2 21 PF 0 2 2 21 0 0 2 1 1 3 2 0 0 1 1 0 0 1	Pts 7 7 7 7 7 7 7 7 7 7 6 5 6 5 0 4 0 1 2 53 20 9 4 13 14 2 0 0 6 5 5 0 8 0 0 8 0 0 8 0 0 9 4	A 0 1 3 1 1 0 0 0 1 0 0 7 7 4 0 4 1 7 1 0 0 0 0 1 0 0 0 1 1 0 0 1 0 0 0 1 1	TO 0 3 4 3 1 2 1 0 0 0 0 1 15 TO 0 0 0 1 1 2 1 1 2 1 1 0 0 0 0 0 0 1 1 2 1 1 2 1 1 2 1 1 2 1 1 2 1 1 0 0 0 0 0 0 1 1 5 5 5 5 5 5 5 5	Bik S: 0 0 1 0 2 0 1 0 1 0 1 0 0 0 0 0 0 0 0 0 0 0 0 0 0 0 0 0 1 1 7	tl Min 34 32 22 28 7 7 2 14 15 6 19 200 200 200 200 200 200 200 200 200 200 200 200 200 200 200 200 200 200 200 200 200 200 200 200 200 200 200 200 200 200 200 200 200 200 200 200 200 200 200 200 200 200 200 200 200 200 200 200 200 200 200 200 200 200 200 200 200 200 200 200 200 200 200 200 200 200 200 200 200 200 200 200 200 200 200 200 200 200 200 200 200 200 200 200 200 200 200 200 200 200 200 200 200 200 200 200 200 200 200 200 200 200 200 200 200 200 200 200 200 200 200 200 200 200 200 200 200 200 200 200 200 200 200 200 200 200 200 200 200 200 200 200 200 200 200 200 200 200 200 200 200 200 200 200 200 200 200 200 200 200 200 200 200 200 200 200 200 200 200 200 200 200 200 200 200 200 200 200 200 200 200 200 200 200 200 200 200 200 200 200 200 200 200 200 200 200 200 200 200 200 200 200 200 200 200 200 200 200 200 200 200 200 200 200 200 200 200 200 200 200 200 200 200 200 200 200 200 200 200 200 200 200 200 200 200 200 200 200 200 200 200 200 200 200 200 200 200 200 200 200 200 200 200 200 200 200 200 200 200 20 2
#14 MICHIG MICHIGAN (5 Player Smotrycz (F) Morgan (F) Vovak (G) Burke (G) Hardaway (G) Douglass	5-2) FG 4-4 2-3 5-8 4-10 2-9 3-9 0-0 1-1 0-2 0-2 1-1 0-1 22-50 .440 1) FG 6-11 0-1 3-7 5-12 3-70 0-4 0-1 0-5 7 0-4 0-1 0-2 22-53	3FG 2-2 0-0 2-3 1-4 1-3 2-6 0-0 1-1 0-2 0-0 1-1 0-0 10-22 .455 3FG 0-1 0-0 0-0 0-0 0-0 3-7 0-3 -10 0-0 3-4 0-0 0-0 1-3 -4 0-0 0-0 1-1 0-2 2-3 1-4 1-3 1-4 1-3 2-6 0-0 1-1 0-2 2-3 1-4 1-3 1-4 1-3 2-6 0-0 0-0 1-1 0-2 2-3 1-4 1-3 2-6 0-0 0-0 1-1 0-2 2-6 0-0 0-0 1-1 0-2 2-6 0-0 0-0 1-1 0-2 0-0 0-0 1-1 0-2 0-0 0-0 1-1 0-2 0-0 0-0 1-1 0-2 0-0 0-0 1-1 0-2 0-0 0-0 1-1 0-2 0-0 0-0 1-1 0-2 0-0 0-0 1-1 0-2 0-0 0-0 1-1 0-2 0-0 0-0 1-1 0-2 0-0 0-0 1-1 0-2 0-0 0-0 1-1 0-2 0-0 0-0 1-1 0-2 0-0 0-0 1-1 0-2 0-0 0-0 1-1 0-2 0-0 0-0 0-0 1-1 0-2 0-0 0-0 1-1 0-0 0-0 0-0 1-1 0-0 0-0 0-0	J FT 0-0 1-2 0-0 2-2 0-0 1-1 0-0 0-0 0-0 0-0 0-0 0-0 0-0 0-0 0-2 2 4-7 .571 FT 6-7 0-0 1-2 5-5 2-2 3-6 0-0 0-0 0-0 0-0 0-0 0-0 1-2 5-5 2-2 3-6 0-0 0-0 0-0 0-0 0-0 0-0 0-0	ohn F 0-D 0-5 1-4 0-3 0-4 0-3 0-4 0-0 1-4 0-0 0-1 0-0 0-0 0-1 0-0 0-1 0-0 0-1 0-0 0-1 0-0 1-1 3-8 2-2 0-2 0-2 1-1 2-3 0-0 0-2 0-1 2-1 10-2c 0-ffici	Reb 5 5 3 4 0 5 0 1 0 1 0 2 6 36	PF 5 2 3 2 0 1 1 0 0 2 200 200	Pts 10 5 12 11 5 9 0 3 0 0 3 0 58 Pts 18 0 7 18 10 0 0 3 0 0 5 5 7 12 12 11 5 9 9 0 3 0 0 5 5 12 12 12 11 5 9 9 0 0 3 0 0 5 5 12 12 12 11 5 9 9 0 0 3 0 0 5 5 12 12 12 11 5 9 9 0 0 3 0 0 5 5 12 12 13 15 5 5 8 0 0 0 3 0 0 0 5 5 7 12 12 11 5 5 7 7 12 13 0 0 0 3 0 0 0 0 7 7 7 18 10 12 12 12 12 12 13 0 0 0 0 0 3 0 0 7 7 7 18 11 15 15 12 12 11 15 5 5 8 11 11 15 12 12 12 11 15 5 5 8 11 11 16 0 7 7 7 18 11 16 0 0 0 0 7 7 7 18 11 16 0 0 0 0 0 7 7 18 11 16 16 0 0 0 0 0 11 16 16 16 16 16 16 16 16 16	ena A 0 0 0 4 2 1 0 0 0 1 0 0 0 0 8 A 3 1 4 0 6 1 0 0 0 1 0 0 0 1 0 0 0 1 0 0 0 1 0 0 0 0 1 0 0 0 0 0 0 0 0 0 0 0 0 0	TO 1 3 0 0 0 0 0 0 1 1 11 TO 2 0 1 1 2 0 1 1 2 0 0 8	Bik 0 0 0 0 0 0 0 0 0 0 0 0 0 3 Bik 1 1 0 0 0 0 0 0 0 3 3	Sti 1 1 2 1 0 0 0 0 0 0 0 0 0 0 0 0 0	Min 22 21 36 33 25 28 1 3 14 6 6 5 200 Min 30 19 29 36 34 24 10 15 3 200	LONGWOOD (Player van der Kooij (F) Carter (C) Bowman (G) Washington (G) Carter (C) Bowman (G) Washington (G) Carey (G) Taylor Shockley Robinson Parker Dublin Havenstein TOTALS VIRGINIA (7-1) Player Scott (F) Sene (C) Evans (G) Harris (G) Zeglinski (G) Browman Vozenilek An. Mitchell Brogdon Harrell Ak. Mitchell Rogers Atkins Johnson	FG 3-8 7-14 2-4 2-7 2-4 0-0 1-5 0-1 1-2 20-53 .377 FG 6-6 2-3 2-7 2-4 0-0 2-7 2-7 2-7 2-7 2-7 2-7 2-7 2-7 2-7 2-7 2-7 2-7 2-7 2-7 2-7 2-7 2-7 2-7 2-7 2-4 0-0 2-3 0-1 29-56	3FG 3FG 1 -4 1 -3 0 -1 1 -5 0 -2 0 -0 0 -0 0 -0 0 -0 0 -0 0 -0 0 -0 3 - 19 .158 3FG 1 -1 0 -0 0 -0 0 -0 0 -0 0 -0 0 -0 1 -1 1 -5 1 -5 1 -1 1 -5 1 -5 1 -1 1 -1 1 -5 1 -1 1 -1 1 -5 1 -1 1 -1 1 -5 1 -1 1 -1	J FT 0-0 2-3 2-3 0-0 2-2 1-1 0-0 2-2 0-0 1-2 0-0 10-13 .769 FT 7-8 5-6 0-0 0-0 10-13 .769 FT 1-3 0-0 0-0 1-2 1-3 0-0 0-0 1-2 2-2 1-4 1-2 0-0 1-2 1-2 0-0 1-2 1-2 0-0 1-2 1-2 0-0 1-2 1-2 0-0 1-2 1-2 0-0 1-2 1-2 0-0 1-2 1-2 0-0 1-2 1-2 0-0 1-2 1-2 0-0 1-2 1-2 0-0 1-2 1-2 0-0 1-2 1-2 0-0 1-2 1-2 0-0 1-2 1-2 0-0 1-2 1-2 0-0 1-2 1-2 0-0 1-2 1-2 0-0 1-2 1-2 0-0 1-2 1-2 1-2 0-0 1-2 1-2 1-2 1-2 1-2 1-2 1-2 1-2	Decem ohn P 1-0 0-5 1-4 0-1 0-2 1-4 0-1 0-1 0-1 0-1 0-1 1-2 3-20 0 0 0 0 0 0 1 4 0-1 0-1 1-2 3-20 0 0 0 0 0 0 0 0 0 0 0 1 0-1 0 -1 0 0 0 0	Reb 1 5 1 5 1 3 0 1 3 0 1 3 0 1 3 0 1 3 0 1 3 0 1 3 0 1 3 0 1 3 0 1 5 0 0 3 9 0 5 1 9 1 4	3, 20 one: 2 4 3 1 1 0 5 0 2 2 2 21 PF 0 2 2 21 0 0 2 2 2 21 0 0 2 1 1 3 2 0 0 0 1 1 1 3 2 0 0 1 1 1 1 1 1 1 1 1 1 1 1 1 1 1 1 1 1 1	Pts 7 7 7 7 7 6 5 0 4 1 2 53 9 4 13 14 2 0 6 5 5 0 8 0 886	A 0 1 1 0 0 1 1 0 0 7 7 A 4 0 4 1 7 1 0 0 0 0 0 1 0 2 0 0 0 1 1	TO 3 4 3 1 2 1 0 0 0 0 0 1 TO 2 1 1 2 0 0 0 1 1 2 1 1 2 1 TO 0 0 0 1 TO 1 2 1 TO 0 0 0 0 1 TO 1 2 1 TO 0 0 0 0 1 TO 1 TO 0 0 0 0 1 TO 1 TO 0 0 0 0 1 TO 1 TO 0 0 0 0 1 TO 1 TO 0 0 0 0 1 TO 1 TO 0 0 0 0 1 TO 1 TO 0 0 0 1 TO 1 TO 0 0 0 0 1 TO 1 TO 0 0 0 1 TO 0 0 0 0 1 1 1 1 1 1 1 1 1 1 1 1 1	Bik S: 0 0 1 0 2 0 1 0 1 0 1 0 0 0 0 0 0 0 0 0 0 0 0 0 0 1 1 7 Bik Si 0 0 0 0 1 3 3 0 0 0 0 0 0 0 0 0 0	tl Min 34 32 22 28 7 7 2 14 15 6 19 200 200 200 200 200 200 200 200 200 200 200 200 200 200 200 200 200 200 200 200 200 200 200 200 200 200 200 200 200 200 200 200 200 200 200 200 200 200 200 200 200 200 200 200 200 200 200 200 200 200 200 200 200 200 200 200 200 200 200 200 200 200 200 200 200 200 200 200 200 200 200 200 200 200 200 200 200 200 200 200 200 200 200 200 200 200 200 200 200 200 200 200 200 200 200 200 200 200 200 200 200 200 200 200 200 200 200 200 200 200 200 200 200 200 200 200 200 200 200 200 200 200 200 200 200 200 200 200 200 200 200 200 200 200 200 200 200 200 200 200 200 200 200 200 200 200 200 200 200 200 200 200 200 200 200 200 200 200 200 200 200 200 200 200 200 200 200 200 200 200 200 200 200 200 200 200 200 200 200 200 200 200 200 200 200 200 200 200 200 200 200 200 200 200 200 200 200 200 200 200 200 200 200 200 200 200 200 200 200 200 200 200 200 200 200 200 200 200 200 200 200 200 200 200 200 200 200 200 200 200 200 200 200 200 200 200 200 200 200 200 200 200 200 200 200 200 200 200 200 20 2

ORGE MAS	SON	68 48		Decem Iohn Pa				۰C	harl	otte	sville, Va.	VIRGINIA OREGON		67 54		Decer Matth					• Eug	jene,	Ore.
					D.L.	DF D4		-	DIL	64		VIRGINIA (9-1)		256									
ayer orrison (F) arson (F) len (G) right (G) ughns (G) nnett pes ledge	FG 4-4 4-10 0-2 3-8 3-5 0-0 3-3 2-7	3FG 0-0 0-2 0-1 1-2 1-2 0-0 0-0 0-0 0-0	FT 1-2 1-4 0-0 0-0 2-2 0-0 1-4 3-4	0-D 1 1-2 0-2 0-3 1-1 0-1 0-0 1-5 2-0	3 2 3 2 1 0 6 2	2 0 2 7 4 9 0 0	9 1 9 0 0 1 7 0 9 0 0 0 0 0 7 0	4 3 1 3 0 2 0	0 0 0 0 0	St 1 2 1 1 0 1 1	Min 25 29 29 29 27 1 21 21 17	Player Scott (F) Sene (C) Evans (G) Harris (G) Zeglinski (G) Brogdon Harrell Ak. Mitchell	FG 5-7 2-5 5-9 6-13 3-10 4-8 0-1 0-2	3FG 0-0 0-0 2-4 3-8 1-3 0-0 0-0	FT 7-7 0-0 2-3 1-1 0-0 0-0 0-0 1-2	5-8 2-3 0-4 1-4 0-3 1-5 0-0 0-1	Reb 13 5 4 5 3 6 0 1	PF 3 4 3 1 2 1 0 4	17 4 12 15 9 0 1	A 1 5 0 4 1 0 0	IO E 1 0 0 0 3 0 1 0 1 0 1 0 1 0 1 0 1 0 1 0 1 0 1 0 1 0	0 0 1 1 0 0 0	Min 28 20 33 35 34 24 4 15
y vards TALS	0-0 0-1 19-40	0-0 0-1 2-8	0-0 0-0 8-16	0-0 0-3 1-0 6-17	0 3 1 23	0 (2 (17 48) 4	0 4 20	0 0 1	0 1 8	3 19 200	Atkins TOTALS	0-0 25-55 .455	0-0 6-15 .400	0-0 11-13 .846	0-1 0-1 9-30	1 1 39	1 19	0 67	0 12	0 0 8 0		7 200
IALS	.475	.250	.500	017	25	17 40	, ,	20	•	0	200	OREGON (6-3)		.400	.040	I		1					I
IRGINIA (8-1 ayer ott (F) ne (C) ans (G) yrris (G) glinski (G) ogdon yrrell itchell kins	FG 3-3 2-4 5-7 5-6 6-11 3-8 0-1 2-3 0-0	3FG 1-1 0-0 1-2 4-6 1-4 0-1 0-0 0-0	FT 4-6 1-2 1-3 0-1 2-2 0-0 1-2 0-1 0-0		2 5 3 4 2 1 1 5	PF Pts 4 11 4 2 11 3 0 18 2 7 0 1 2 7 0 1 2 7 0 1 2 2 0 1	1 1 5 1 1 4 1 2 3 1 7 0 1 0 4 1	TO 3 1 4 3 1 1 1 0 0	Bik 0 4 0 1 0 1 1 1 0	Stl 1 1 3 0 4 0 1 0 0 0	Min 27 31 36 22 32 17 13 21 1	Player Ashaolu (F) Singler (F) Woods (C) Sim (G) Loyd (G) Kingma Jacob Emory Joseph	FG 1-3 2-11 3-4 4-10 0-1 1-3 4-6 1-4 7-12	3FG 0-0 0-3 0-0 1-4 0-1 0-1 0-0 0-1 2-5	FT 0-0 0-0 3-8 0-0 1-2 0-0 0-1 1-2 0-1	0-D 1-0 1-3 2-1 0-5 0-4 0-0 1-2 1-2 1-2 0-2 0-2 0-0	1 4 5 4 0 3 2 0	4 0 3 1 1 1 3 1 0	Pts 2 4 9 9 1 2 8 3 16	1 0 1 4 1 0 2 1	2 0 0 0 1 0 1 0 1 0 0 0 0 0 0 0 0 0	0 1 2 0 0 0 0	15 32 22 31 21 8 20 22 29
DTALS	26-43 .605	7-14	9-17 .529	1-0 6-18	_	17 68	3 10	14	7	10	200	TOTALS	23-54 .426	3-15 .200	5-14 . <i>357</i>	6-19	25	14	54	11	60	4	200
		26	40	0.00								VIRGINIA	28	39	67	Offici				illa, Cł	nris Ras	tatter, N	Aichael Ree
ORGE MASON Rginia	22 33	26 35	48 68	Officia Techni		Les Jon none	es, Jam	es Luc	:kie, Jo	ohn Ca	hill	OREGON	30	24	54		nicals: Idance:	no : 8,7					
EATTLE IRGINIA (10- ayer tht (F) ne (C) ans (G) ginski (G) ogdon rrell . Mitchell cins		3FG 0-0 0-0 1-4 3-5 0-1 0-1 0-0 0-0	FT 9-11 1-6 0-0 5-6 2-2 8-9 0-0 1-2 1-2	0-3 0-2 0-1 0-3 0-0 0-1 0-0 2-1	Reb 14 3 1 3 0 1 0 3	PF Pts 2 33 2 3 3 8 4 14 3 11 2 10 0 0 1 1 0 3	s A 3 2 3 0 3 2 4 2 1 3 0 3 0 0 1 0	TO 3	1	0	Min 37 18 29 33 37 18 7 13 8	UMES MARYLAND-EX Player Spencer (F) Hines (F) Pitt (G) Woods (G) Haley (G) Bell Womack Robertson Anderson Guillaume	ASTER FG 3-6 2-3 2-7 0-8 4-13 0-6 0-1 1-2 2-2 1-6	42 SFG 0-0 0-1 0-5 3-6 0-4 0-1 1-1 0-0 0-0 0-0		-10)	Reb 7 2 3 1 4 2 0 0 1 7		Pts 9 4 4 0 11 0 2 3 4 5	A		ik Sti 0 0 1 1 0 0 0 0 0	esville, V Min 32 13 28 26 26 9 4 26
TALS	26-47 .553	4-11 .364	27-38 .711		4 31	17 83	12	14	2	5	200	TOTALS	15-54 .278	4-18 .222	8-9 .889	0-2 9-20	2 29	11	42	4	12 1	3	200
EATTLE (2-8)	,			I	1		1				1	VIRGINIA (11-		•222	.007	1		1					I
ayer bussard (F) int (F) allace (F) basi (G) rter (G) re rrell	FG 12-17 4-13 1-4 0-0 6-16 1-1 2-4 1-2 1-3	3FG 1-4 2-4 0-0 0-0 4-11 0-0 0-0 0-0 1-3 0-0	FT 4-8 2-2 2-2 0-0 1-1 0-0 2-2 0-0 0-0 0-0 0-0 0-0 0-0	1-3 0-1 1-5 0-1 1-1 1-0 1-1 0-1	8 3 4 1 6 1 2 1 2 1 0	PF Pts 2 29 3 12 5 4 3 0 4 17 5 2 1 6 0 2 2 2 4 0 2 2 4 0 2 2 4 0 2 2 4 0	$\begin{array}{c cccc} 0 & 0 \\ 2 & 0 \\ 4 & 0 \\ 0 & 1 \\ 7 & 1 \\ 2 & 0 \\ 5 & 6 \\ 2 & 0 \\ 3 & 1 \\ 2 & 2 \\ 0 & 0 \\ \end{array}$	TO 2 1 1 1 3 1 0 1 2 1 0 0 0	Bik 0 0 0 0 0 0 0 0 0 0 0 0 0 0 0	Stl 2 1 1 0 1 5 0 0 1 0 0 0 0 0 0 0	Min 31 28 16 18 26 9 18 11 3 2	Player Scott (F) Sene (C) Evans (G) Harris (G) Zeglinski (G) Browman Jesperson Vozenilek Brogdon Ak. Mitchell Rogers Atkins	FG 8-12 2-4 1-2 4-9 1-5 1-1 2-6 0-0 1-7 4-6 0-1 6-7	3FG 0-0 0-0 2-5 1-5 1-1 1-4 0-0 1-4 0-0 0-1 0-0	FT 1-1 0-0 0-0 0-0 0-0 0-0 0-0 0-0	0-D 2-4 1-2 0-2 0-2 0-0 0-0 0-0 0-0 0-0 0-4 2-7 0-0 3-4 3-3	Reb 6 3 2 2 0 0 0 4 9 0 7 6	PF 2 2 0 0 1 0 2 0 1 1 0 2 0 1 2	Pts 17 4 2 10 3 5 0 3 9 0 13	A 2 1 4 3 6 0 0 0 4 1 0 1	TO B 2 0 2 1 1 0 0 2 0 0 0 0 1 0 0 0 1 0 0 0 1 0 0 0 1 0 0 0 0 0 0 0 0 0	0 4 0 1 0 0 0 0 0 0	Min 15 20 24 27 27 3 15 2 23 21 3 20
een smussen op Imore ora	1-2 0-1 0-0	0-0 0-0	0-0	2-1	0	0 0		1				TOTALS	30-60	6-20	3-6	11-30	9 41	11	69	22	10 5	5	200
een smussen op Imore	0-1	0-0		2-1	3	29 77		1 14		11	200	TOTALS	30-60 .500	6-20 .300	3-6 .500) 41	11	69	22	10 5	5	200

23 VIRGINI OWSON	A	57 50		Decembe Iohn Pau	'		a•C	harlo	ottesvi	ille, Va.	#21 VIRGINIA LSU		57 52		anuary 2, 2 Pete Maravio		mbly(Cente	er•Bato	n Rouge
OWSON (0-1									e.1 14		VIRGINIA (13-1									
layer amas (F)	FG 5-9	3FG 2-4	FT 1-2	0-D Ret		t <u>s A</u> 3 1	2 10		<u>Stl M</u> 0	35		FG 5-9	3FG 0-0	FT 2-2	0-D Reb 1-8 9	PF Pt 2 1			<u>Bik Sti</u> 0 2	Min 35
umbs (F) ines (F)	3-7 2-8	0-3 0-2	3-6 0-0	0-6 6		9 1 4 1	2			29 35		2-5 0-4	0-0 0-0	0-0 4-5	0-2 2 1-1 2		4 1 4 5		00	20 37
wankwo (F)	3-3	0-0	1-2	1-4 5	1	7 0	2	5	0	34	Harris (G)	5-9	2-3	2-2	1-4 5	1 1	4 2	3	0 2	35
'alden (G) dams	6-13 1-2	3-8 0-0	0-0 0-0	0-1 1 0-0 0		5 1 2 1	3 1			35 9		6-12 0-0	4-7 0-0	1-2 0-0	0-2 2 0-0 0	2 1 0	0 0	-	030	34
iergen ressley	0-1 0-2	0-1 0-0	0-0 0-0	0-1 1 0-0 0		0 0 0				10 10		1-2 2-6	0-0 0-0	0-0 0-2	0-2 2 1-1 2		2 0	-	0 1 0 1	13 18
ash	0-0	0-0	0-0	0-0 0		0 0			0	3		0-0	0-0	0-0	0-1 1		0 0		0 0	7
DTALS	20-45 .444	5-18 .278	5-10 . <i>500</i>	7-22 29	20 5	0 5	13	6	2 20	00	TOTALS	21-47 .447	6-10 .600	9-13 .692	9-23 32	14 5	7 11	15	0 12	200
IRGINIA (12-											LSU (10-4)									
layer cott (F)	FG 3-7	3FG 0-1	FT 1-2	0-D Reb	PF Pt	ts A 7 1	2 TO	Blk 0	Stl M	l in 26	O'Bryant III (F)	FG 1-4	3FG 0-0	FT 2-2	0-D Reb	PF Pt	s A 4 1		Bik Sti 0 1	24
ene (C)	0-3	0-0	3-4	4-1 5	3	3 0	2		0	18	Hamilton (C)	9-14	0-0	3-6	4-5 9	1 2	1 0		4 2	36
vans (G) arris (G)	0-3 5-11	0-0 2-5	0-1 5-9	0-0 0 3-4 7	2 1	0 5 7 0		0 0		35 35		3-10 3-8	2-7 2-7	0-0 0-0	0-3 3 0-0 0		8 2 8 0		0 1 0 0	37 24
eglinski (G) esperson	6-12 0-0	4-8 0-0	4-4 0-0	2-3 5 0-0 0		0 2				35 3		1-2 1-1	0-1 0-0	0-0 0-0	0-1 1 0-2 2		2 1 2 4	3 0	1 0 0 1	21 13
rogdon	2-9	1-5	4-4	1-4 5	1	9 1	2	0	0	20	White	0-0	0-0	0-0	0-0 0	0	0 0	0	1 0	2
k. Mitchell tkins	0-0	0-0 0-0	1-2 0-0	1-2 3 1-1 2		1 0 0 0			1 1	22 6		0-0 1-1	0-0 1-1	0-0 0-0	0-1 1 0-0 0		0 0 3 0		00	2
OTALS	16-46	7-19	18-26	0-3 3	12 5			2	7 20	00	Warren	1-3 1-5	0-0 0-2	0-0 0-0	0-4 4 0-1 1	3	2 0	2	0 0 0	18 17
/IAL5	.348	.368	.692	13-19 32	12 5	, ,	10	2	/ 20			21-48	5-18	5-8	1-1 2 6-20 26	16 52		16		200
												.438	.278	.625						
JWSON	16	34	50	Officials:	Brian (Dorsey,	Bob Do	onato, F	Ron Tyburs	ski		.430	.270	.025	1					1
	16 24	34 33	50 57	Officials: Technicals Attendand	: none	Dorsey,	Bob Do	onato, F	Ron Tyburs	ski	VIRGINIA LSU	26 26	31 26	57 52	Officials: Technicals: Attendance:	none	tuart, M	like Kit	ts, Mike E	ades
IRGINIA 21 VIRGINIA	24		57 J	Technicals	: none e: 8,751							26 26	31	57 52 J	Technicals:	none 8,810				
OWSON /IRGINIA #21 VIRGINI/ MIAMI MIAMI (9-5, 0-	24 A	33 52	57 J	Technicals Attendand	: none e: 8,751						#8 DUKE	26 26	31 26 61 58	57 52 J	Technicals: Attendance: anuary 12 Cameron II	none 8,810 , 2012 ndoor	Stadi	um•	Durha	m, N.C.
[#] IRGINIA #21 VIRGINI <i>I</i> MIAMI MIAMI (9-5, 0- Player	24 A -1) ↓ FG	33 52 51 3FG	57 J J	Technicals Attendand anuary 7 ohn Pau	: none e: 8,751 , 2012 Jones J	Aren	a•C	harlc	ottesvi Stl M	ille, Va.	LSU #8 DUKE #16 VIRGINIA VIRGINIA (14-2 Player	26 26 2, 1-1) FG	31 26 61 58 3FG	57 52 J C	Technicals: Attendance: anuary 12 Cameron II	none 8,810 , 2012 ndoor	Stadi s A	um• T0		m, N.C.
IRGINIA 21 VIRGINIA AIAMI AIAMI (9-5, 0- layer adji (F) ohnson (C)	24 A -1) FG 5-10 3-9	33 52 51 3FG 1-2 0-0	57 J J J J J J J J J J J J J J J J J J J	Technicals Attendand lanuary 7 lohn Pau 0-D Ret 4-6 10 6-3 9	: none e: 8,751 , 2012 Jones <i>J</i> 3 1 3	Aren ts A 4 0 7 1	a • C	harlc Blk	Stl M 0	ille, Va.	LSU #8 DUKE #16 VIRGINIA VIRGINIA (14-2 Player Scott (F) Sene (C)	26 26 2, 1-1) FG 10-19 2-2	31 26 61 58 3FG 1-2 0-0	57 52 J C FT 2-3 2-2	Technicals: Attendance: anuary 12 Cameron In 3-6 9 0-4 4	none 8,810 , 2012 ndoor PF Pt 0 2 4	Stadi s A 3 1 6 0	um • <u>T0</u> 2 2	Durha Bik Sti 0 1 0 0	m, N.C.
IRGINIA E21 VIRGINIA MIAMI MIAMI (9-5, 0- layer adji (F)	24 A -1) FG 5-10	33 52 51 3FG 1-2	57 J J J S-4	Technicals Attendand January 7 John Pau	: none e: 8,751	Aren ts A 4 0	a•C	harlc <u>Blk</u> 1 0 0	Stl M 0 1 0	ile, Va. <u>in</u> 36 33 34 35	LSU #8 DUKE #16 VIRGINIA VIRGINIA (14-2 Player Scott (F)	26 26 26 2, 1-1) FG 10-19	31 26 61 58 3FG 1-2	57 52 J C FT 2-3	Technicals: Attendance: anuary 12 Cameron In 3-6 9 0-4 4 1-0 1 3-2 5	none 8,810 , 2012 ndoor PF Pt 0 2 4 1	Stadi s A 3 1 6 0 0 6 4 2	um • TO 2 2 0	Durha Bik Sti 0 1	m, N.C. Min 34 23 31 25
IRGINIA E21 VIRGINIA AIAMI MIAMI (9-5, 0- layer adji (F) ohnson (C) cott (G) rant (G) IcKlinney Jones (G)	24 A -1) FG 5-10 3-9 4-12 3-12 0-2	33 52 51 3FG 1-2 0-0 0-2 2-8 0-1	57 J J J J J J J J J J J J J J J J J J J	Technicals Attendand Attendand Attendand Attendand Iohn Pau	: none e: 8,751 ; 2012 Jones / Jones / 3 1 3 1 3 2	Aren <u>is A</u> 4 0 7 1 2 3 8 1 0 0	a • C	harlc	Stl M 0 3 1 3 3 3	ille, Va. <u>in</u> 36 33 34 35 28	LSU #8 DUKE #16 VIRGINIA VIRGINIA (14-2 Player Scott (F) Sene (C) Evans (G) Harris (G) Zeglinski (G)	26 26 10-19 2-2 0-6 5-11 0-8	31 26 61 58 ¹⁻² 0-0 0-1 1-4 0-5	57 52 J C FT 2-3 2-2 0-0 3-4 0-0	Technicals: Attendance: anuary 12 Cameron II 3-6 9 0-4 4 1-0 1 3-2 5 0-3 3	none 8,810 , 2012 ndoor PF Pt 4 1 2 1 1	Stadi s A 3 1 6 0 0 6 4 2 0 5	TO 2 2 0 0 3	Durha Bik Sti 0 0 0 0 0 1 0 0 0 2	m, N.C. Min 34 23 31 25 37
IRGINIA 221 VIRGINIA AIAMI (9-5, 0- Iayer Adji (F) hhson (C) cott (G) cott (G) cott (G) cott (G) rant (G) icklinney Jones (G) arkin ones	24 A FG 5-10 3-9 4-12 3-12 0-2 0-1 2-2	33 52 51 1-2 0-0 0-2 2-8 0-1 0-1 1-1	57 J J FT 3-4 1-2 4-4 0-0 0-0 0-0 1-1	Technicals Attendand Vanuary 7 Vohn Pau 4-6 100 1-2 3 1-4 5 0-3 1-4 5 0-3 0-4 0-1	: none e: 8,751 ; 2012 Jones J 0 PF Pt 3 1 3 1 1 3 2 1 1	Aren ts A 4 0 7 1 2 3 8 1 0 0 0 0 0 0 6 0	a • C TO 3 2 0 2 2 2 0	bik 1 0 0 0 0 0	Stl M 0 1 0 3 0 0	ille, Va. <u>in</u> <u>33</u> <u>34</u> <u>35</u> 28 12 10	LSU #8 DUKE #16 VIRGINIA VIRGINIA (14-2 Player Scott (F) Sene (C) Evans (G) Harris (G) Jesperson Brogdon	26 26 26 10 -19 2 -2 0 -6 5 -11 0 -8 1 -2 2 -7	31 26 61 58 1-2 0-0 0-1 1-4 0-5 0-1 1-3	57 52 J C FT 2-3 2-2 0-0 3-4 0-0 0-0 0-0 0-0	Technicals: Attendance: anuary 12 Cameron In 3-6 9 0-4 4 1-0 1 3-2 5 0-3 3 0-0 0 1-1 2	none 8,810 , 2012 ndoor 0 2 4 1 2 1 1 1 1 1	Stadi s A 3 1 6 0 6 4 2 0 5 2 0 5 0	TO 2 2 0 0 3 0 1	Bik Sti 0 1 0 0 0 1 0 0 0 2 0 0 0 0 0 2	Min 34 23 31 25 37 10 17
IRGINIA 221 VIRGINIA ALAMI ALAMI ALAMI ALAMI (9-5, 0- layer Algir (F) ott (G) cott (G)	24 A FG 5-10 3-9 4-12 3-12 0-2 0-1 2-2 1-3	33 52 51 3FG 1-2 0-0 0-2 2-8 0-1 0-1 1-1 1-2	57 J J FT 3-4 1-2 4-4 0-0 0-0 0-0 0-0 1-1 1-2	Octo Rete anuary 7 ohn Pau ohn Pau 0 4-6 10 6-3 9 1-2 3 0-3 3 0-4 4 0-1 1 1-0 1	: none e: 8,751 Jones , Jones , 3 1 3 1 3 2 1 1 0	Aren ts A 4 0 7 1 2 3 8 1 0 0 0 0 6 0 4 0	a • C TO 3 2 0 2 2 2 0 0 1	Bik 1 0 0 0 0 0 0 0 0	Stl M 0 0 1 0 3 0 0 0	Ile, Va. in 36 33 34 35 28 12 10 12 	LSU #8 DUKE #16 VIRGINIA VIRGINIA (14-2 Player Scott (F) Sene (C) Evans (G) Zeglinski (G) Jesperson	26 26 26 10-19 2-2 0-6 5-11 0-8 1-2	31 26 61 58 ¹⁻² 0-0 0-1 1-4 0-5 0-1	57 52 J C FT 2-3 2-2 0-0 3-4 0-0 0-0	Technicals: Attendance: anuary 12 Cameron II 3-6 9 0-4 4 1-0 1 3-2 5 0-3 3 0-0 1 3-2 5 0-3 3 0-0 0 1-1 2 3-3 6 3-1 4	none 8,810 , 2012 ndoor 0 2 4 1 2 1 1 1 1 4	Stadi s A 3 1 6 0 0 6 4 2 0 5 2 0	TO 2 2 0 0 3 0 1 1	Durha Bik Sti 0 1 0 0 0 1 0 0 0 1 0 0 0 2 0 0	Min 34 23 31 25 37 10
IRGINIA 21 VIRGINIA ALAMI ALAMI ALAMI ALAMI (9-5, 0- layer Algir (F) hnson (C) cott (G) cott (G) craint (G) cKInney Jones (G) rrkin nes own	24 A FG 5-10 3-9 4-12 3-12 0-2 0-1 2-2 1-3	33 52 51 1-2 0-0 0-2 2-8 0-1 0-1 1-1	57 J J FT 3-4 1-2 4-4 0-0 0-0 0-0 1-1	Octo Rete anuary 7 ohn Pau ohn Pau 0 4-6 10 6-3 9 1-2 3 0-3 3 0-4 4 0-1 1 1-0 1	: none e: 8,751 ; 2012 Jones J 0 PF Pt 3 1 3 1 1 3 2 1 1	Aren ts A 4 0 7 1 2 3 8 1 0 0 0 0 6 0 4 0	a • C TO 3 2 0 2 2 2 0 0 1	Bik 1 0 0 0 0 0 0 0 0	Stl M 0 0 1 0 3 0 0 0	ille, Va. <u>in</u> <u>33</u> <u>34</u> <u>35</u> 28 12 10	LSU #8 DUKE #16 VIRGINIA VIRGINIA (14-2 Player Scott (F) Sene (C) Evans (G) Harris (G) Jesperson Brogdon Ak. Mitchell	26 26 26 5.11 6 5.11 0.8 1-2 2-7 3-4 1-2 24-61	31 26 61 58 3FG 1-2 0-0 0-1 1-4 0-5 0-1 1-3 0-0 0-0 3-16	57 52 J C FT 2-3 2-2 0-0 3-4 0-0 0-0 0-0 0-0 0-0 0-0 0-0 7-9	Technicals: Attendance: anuary 12 Cameron II 3-6 9 0-4 4 1-0 1 3-2 5 0-3 3 0-0 0 1-1 2 3-3 6	none 8,810 , 2012 ndoor 0 2 4 1 2 1 1 1 1 4	Stadi s A 3 1 6 0 6 4 2 0 5 0 6 2 2 0 6 2 2 0	TO 2 2 0 0 3 0 1 1 0	Durha Bik Sti 0 1 0 0 1 0 0 0 1 0 0 0 0 0 0	m, N.C. Min 34 23 31 25 37 10 17 15
IRGINIA E21 VIRGINIA AIAMI AIAMI MIAMI (9-5, 0- layer Adji (F) ohnson (C) cott (G) rant (G) lcKInney Jones (G) arkin ones rown OTALS //IRGINIA (14-	24 A FG 5-1) FG 5-10 3-9 4-12 3-12 0-2 0-1 2-2 1-3 18-51 .353 .1, 1-0,	33 52 51 3F6 1-2 0-0 0-2 2-8 0-1 0-1 1-1 1-2 5-17 .294	57 J J FT -2 4-4 0-0 0-0 0-0 0-0 1-1 1-2 10-13 .769	Orbit Ret 0-D Ret 4-6 10 6-3 9 1-2 3 1-4 5 0-3 3 0-4 0-1 0-1 1 1-0 1 1-2 3	: none e: 8,751 Jones / Jones / 1 1 1 0 14 5	Aren <u>is A</u> 4 0 7 1 2 3 1 0 0 0 0 0 0 0 0 0 0 1 5	a • C 3 2 0 2 2 2 0 0 1 12	harlc Blk 1 0 0 0 0 0 0 1	Stl M 0 0 1 0 0 0 0 0 0 0 0 0 4 20	ille, Va. in 36 33 34 35 28 12 10 12 00	LSU #8 DUKE #16 VIRGINIA VIRGINIA (14-2 Player Scott (F) Sene (C) Evans (G) Harris (G) Zeglinski (G) Jesperson Brogdon Ak. Mitchell Atkins TOTALS	26 26 26 7, 1-1) FG 10-19 2-2 0-6 5-11 0-8 1-2 2-7 3-4 1-2 24-61 .393	31 26 61 58 3FG 1-2 0-0 0-1 1-4 0-5 0-1 1-3 0-0 0-0	57 52 J C EFI 2-3 2-2 0-0 3-4 0-0 0-0 0-0 0-0 0-0 0-0	Technicals: Attendance: anuary 12 Cameron Ii 3-6 9 0-4 1-0 3-2 0-3 0-0 1-1 2-3-6 3-1 4 1-0	none 8,810 , 2012 ndoor 0 2 4 1 2 1 1 1 1 4 4 4	Stadi s A 3 1 6 0 6 4 2 0 5 0 6 2 2 0 6 2 2 0	TO 2 2 0 0 3 0 1 1 0	Durha Bik Sti 0 1 0 0 0 1 0 0 0 0 0 0 0 0 0 0	Min 34 23 31 25 37 10 17 15 8
IRGINIA IRGINIA ILAMI	24 A -1) FG 5-10 3-9 4-12 3-12 0-1 2-2 1-3 18-51 .353 -1, 1-0, FG 9-20	33 52 51 3FG 0-0 0-2 2-8 0-1 0-1 1-1 1-2 5-17 .294 3FG 0-1	57 J J J FT 3-4 1-2 4-4 0-0 0-0 0-0 1-1 1-2 10-13 .769 FT 5-7	Open Ret 0-D Ret 4-6 10 0-3 9 1-2 3 1-4 5 0-3 0 0-1 1 1-0-1 1 1-1 1-1 1-2 37	: none e: 8,751 , 2012 Jones J , 9F Pt , 1 , 1 , 2 , 2 , 2 , 2 , 2 , 2 , 2 , 2	Aren ts A 4 00 7 1 2 3 8 0 0 0 0 0 0 0 0 0 0 0 0 0 0 0	a • C TO 3 2 0 0 2 2 2 0 0 1 12 0 0 1 12	harlc Bik 1 0 0 0 0 0 1 Bik 0 0 0 0 0 0 0 0 0	Stl M 0 0 1 0 3 0 0 0 4 20 Stl M 1 1	ille, Va. in 36 33 34 35 28 12 10 12 00 in 33 34 35 36 37 36 37 37 37 37 37 37 37 37 37 37	LSU #8 DUKE #16 VIRGINIA VIRGINIA (14-2 Player Scott (F) Sene (C) Evans (G) Harris (G) Zeglinski (G) Jesperson Brogdon Ak, Mitchell Atkins TOTALS DUKE (14-2, 2- Player	26 26 26 5.11 10-19 2-2 0-6 5-11 0-8 1-2 2-7 3-4 1-2 22-61 1-2 24-61 .393 0) FG	31 26 61 58 3FG 0-0 0-1 1-4 0-5 0-0 0-1 1-3 0-0 0-0 3-16 .188 3FG	57 52 J C FT 2-3 2-2 0-0 3-4 0-0 0-0 0-0 0-0 0-0 0-0 7-9 .778 FT	Technicals: Attendance: anuary 12 Cameron Ir 3-6 9 0-4 1-0 3-2 0-3 0-0 1-1 2-3 0-0 1-1 3-1 4 1-0 1 15-20 0-D 0-D	none 8,810 , 2012 ndoor 0 2 4 1 2 1 1 1 1 4 4 4 18 5 PF Pt	Stadiu s A 3 1 6 0 0 6 2 0 5 0 6 2 0 5 8 16 s A	TO 2 2 0 0 3 0 1 1 0 9	Durha Bik Sti 0 1 0 0 0 1 0 0 0 0 0 0 0 0 1 0 1	m, N.C. Min 34 23 31 25 37 10 17 15 8 200 Min
IRGINIA IRGINIA ILAMI ILAMI ILAMI ILAMI ILAMI ILAMI IJAMI	24 A FG 5-10 3-9 4-12 3-12 0-2 0-1 2-2 1-3 18-51 .353 -1, 1-0 , FG	33 52 51 3FG 1-2 0-0 0-2 2-8 0-1 0-1 1-1 1-2 5-17 .294 3FG	57 J J J J J J J J J J J J J	Technicals Attendand Attendand <t< td=""><td>: none e: 8,751 ; 2012 Jones J 1 Jones J 1 1 3 1 1 1 0 14 5 1 1 4 5</td><td>Aren ts A 4 0 7 1 2 3 8 0 0 0 0 0 0 0 0 0 0 0 0 0 0 0</td><td>a • C TO 3 2 0 0 2 2 2 0 0 1 12 0 0 1 12 0 0 0 1 12 0 0 0 1 12 0 0 0 1 12 0 0 0 0 1 12 0 0 0 0 1 12 0 0 0 1 12 0 0 0 1 12 12 13 12 13 12 13 12 13 12 13 12 13 12 13 13 13 13 13 13 13 13 13 13 13 13 13 13 13 13 13 13 13 14 15 15 15 15 15 15 15 15 15 15 15 15 17 17 17 17 17 17 17 17 17 17 17 17 17 17 17 17 17 17 17 17 17 17 17 17 17 17 17 17 17 17 17 17 17 17 17 17 17 17 17 17 17 17 17 17 17 17 17 17 17 17 17 17 17 17 17 17 17 17 17 17 17 17 17 17 17 17 17 17 17 17 17 17 17 17 17 17 17 17 17 17 17 17 17 17 17 17 17 17 17 17 17 17 17 17 17 17 17 17 17 17 17 17 17 17 17 17 17 17 17 17 17 17 17 17 17 17 17 17 17 17 17 17 17 17 17 17 17 17 17 17 17 17 17 17 17 17 17 17 17 17 17 17 17 17 17 17 17 17 17 17 17 17 17 17 17 17 17 17 17 17 17 17 17 17 17 17 17 17 17 17 17 17 17 17 17 17 17 17 17 17 17 17 17 17 17 17 17 17 17 17 17 17 17 17 17 17 17 17 17 17 17 17 17 17 17 17 17 17 17 17 17 17 17 17 17 17 17 17 17 17 17 17 17 17 17 17 17 17 17 17 17 17 17 17 17 17 17 17 17 17 17 17 17 17 17 17 17 17 17 17 17 17 17 17 17 17 17 17 17 17 17 17 17</td><td>harlc Bik 1 0 0 0 0 0 0 0 0 0</td><td>Stl M 0 0 1 0 3 0 0 0 4 20 Stl M 1 0</td><td>Ille, Va. in 33 34 35 28 12 10 12 00 in 33 24</td><td>LSU #8 DUKE #16 VIRGINIA VIRGINIA (14-2 Player Scott (F) Sene (C) Evans (G) Zeglinski (G) Jesperson Brogdon Ak. Mitchell Atkins TOTALS DUKE (14-2, 2-4 Player Ma. Plumlee (F)</td><td>26 26 26 10-19 2-2 0-6 5-11 0-8 1-2 2-7 3-4 1-2 224-61 .393 0)</td><td>31 26 61 58 3FG 1-2 0-0 0-1 1-4 0-5 0-1 1-4 0-5 0-1 3-16 .188</td><td>57 52 J C ET 2-3 2-2 0-0 0-0 0-0 0-0 0-0 0-0 7-9 .778</td><td>O-D Reb 3-6 9 0-4 4 1-0 1 3-2 5 0-3 3 0-0 0 1-1 2 3-3 6 0-0 1 3-2 5 0-3 3 0-0 1 1-2 3-3 3-3 6 3-1 4 1-0 1 15-20 35</td><td>none 8,810 , 2012 ndoor 0 2 4 1 2 1 1 1 1 4 4 4 18 5 18 5</td><td>Stadiu s A 3 1 6 0 0 6 2 0 5 0 6 2 2 0 8 16 s A 2 2</td><td>TO 2 2 0 0 3 0 1 1 0 9 TO 1</td><td>Durha Bik Sti 0 1 0 0 0 1 0 0 0 0 0 0 0 0 0 0</td><td>m, N.C. Min 34 23 31 25 37 10 17 15 8 200 Min 33</td></t<>	: none e: 8,751 ; 2012 Jones J 1 Jones J 1 1 3 1 1 1 0 14 5 1 1 4 5	Aren ts A 4 0 7 1 2 3 8 0 0 0 0 0 0 0 0 0 0 0 0 0 0 0	a • C TO 3 2 0 0 2 2 2 0 0 1 12 0 0 1 12 0 0 0 1 12 0 0 0 1 12 0 0 0 1 12 0 0 0 0 1 12 0 0 0 0 1 12 0 0 0 1 12 0 0 0 1 12 12 13 12 13 12 13 12 13 12 13 12 13 12 13 13 13 13 13 13 13 13 13 13 13 13 13 13 13 13 13 13 13 14 15 15 15 15 15 15 15 15 15 15 15 15 17 17 17 17 17 17 17 17 17 17 17 17 17 17 17 17 17 17 17 17 17 17 17 17 17 17 17 17 17 17 17 17 17 17 17 17 17 17 17 17 17 17 17 17 17 17 17 17 17 17 17 17 17 17 17 17 17 17 17 17 17 17 17 17 17 17 17 17 17 17 17 17 17 17 17 17 17 17 17 17 17 17 17 17 17 17 17 17 17 17 17 17 17 17 17 17 17 17 17 17 17 17 17 17 17 17 17 17 17 17 17 17 17 17 17 17 17 17 17 17 17 17 17 17 17 17 17 17 17 17 17 17 17 17 17 17 17 17 17 17 17 17 17 17 17 17 17 17 17 17 17 17 17 17 17 17 17 17 17 17 17 17 17 17 17 17 17 17 17 17 17 17 17 17 17 17 17 17 17 17 17 17 17 17 17 17 17 17 17 17 17 17 17 17 17 17 17 17 17 17 17 17 17 17 17 17 17 17 17 17 17 17 17 17 17 17 17 17 17 17 17 17 17 17 17 17 17 17 17 17 17 17 17 17 17 17 17 17 17 17 17 17 17 17 17 17 17 17 17 17 17 17 17 17 17 17 17 17 17 17 17 17 17	harlc Bik 1 0 0 0 0 0 0 0 0 0	Stl M 0 0 1 0 3 0 0 0 4 20 Stl M 1 0	Ille, Va. in 33 34 35 28 12 10 12 00 in 33 24	LSU #8 DUKE #16 VIRGINIA VIRGINIA (14-2 Player Scott (F) Sene (C) Evans (G) Zeglinski (G) Jesperson Brogdon Ak. Mitchell Atkins TOTALS DUKE (14-2, 2-4 Player Ma. Plumlee (F)	26 26 26 10-19 2-2 0-6 5-11 0-8 1-2 2-7 3-4 1-2 224-61 .393 0)	31 26 61 58 3FG 1-2 0-0 0-1 1-4 0-5 0-1 1-4 0-5 0-1 3-16 .188	57 52 J C ET 2-3 2-2 0-0 0-0 0-0 0-0 0-0 0-0 7-9 .778	O-D Reb 3-6 9 0-4 4 1-0 1 3-2 5 0-3 3 0-0 0 1-1 2 3-3 6 0-0 1 3-2 5 0-3 3 0-0 1 1-2 3-3 3-3 6 3-1 4 1-0 1 15-20 35	none 8,810 , 2012 ndoor 0 2 4 1 2 1 1 1 1 4 4 4 18 5 18 5	Stadiu s A 3 1 6 0 0 6 2 0 5 0 6 2 2 0 8 16 s A 2 2	TO 2 2 0 0 3 0 1 1 0 9 TO 1	Durha Bik Sti 0 1 0 0 0 1 0 0 0 0 0 0 0 0 0 0	m, N.C. Min 34 23 31 25 37 10 17 15 8 200 Min 33
IRGINIA E21 VIRGINIA AIAMI AIAMI MIAMI (9-5, 0- layer Adji (F) bhnson (C) cott (G) crant (G) icklinney Jones (G) arkin ones rown DTALS VIRGINIA (14- layer cott (F) ene (C) vans (G) arris (G)	24 A -1) FG 5-10 3-9 4-12 3-12 0-2 0-1 2-2 0-1 2-2 1-3 18-51 .353 .1, 1-0, FG 9-20 1-3 3-7 1-5	33 52 51 3FG 1-2 0-0 0-2 2-8 0-1 0-2 2-8 0-1 1-1 1-2 5-17 .294) 3FG 0-1 0-0 0-1 1-2 0-0 0-1 1-2 0-1 1-2 0-2 2-8 0-1 1-2 0-2 2-8 0-1 0-2 2-8 0-1 1-2 0-2 2-8 0-1 0-2 2-8 0-1 0-2 2-8 0-1 0-2 2-8 0-1 0-1 1-2 0-2 2-8 0-1 0-1 1-2 0-2 2-8 0-1 0-1 1-1 1-2 0-2 2-8 0-1 0-1 1-1 1-2 0-1 1-1 1-2 1-1 1-1 1-2 0-1 0-1 1-2 1-1 1-1 1-1 1-2 0-1 0-1 1-1 1-1 1-1 1-1 1-1 1-1	57 J J FT 3-4 1-2 4-4 0-0 0-0 0-0 1-1 1-2 10-13 .769 FT 5-7 1-2 0-0 0-1	O-D Ret 4-6 10 6-3 9 1-2 3 1-4 5 0-3 3 0-4 4-0-1 0-1 1 1-0 1 1-0 1 1-1 1-0 3-5 8 1-1 2 0-2 2	: none e: 8,751 Jones / Jones / 1 1 1 3 1 1 1 3 1 1 1 0 14 5 1 9 PF Pt 1 2 2 3 3 3 3	Aren <u>is A</u> 4 0 7 1 3 0 0 0 0 0 0 0 0 0 0 0 0 0 0 0	a • C 3 2 2 2 2 0 0 1 12 10 0 0 0 2 3 1 12 3 12 12 12 12 12 12 12 12 12 12	harlc <u>Blk</u> 1 0 0 0 0 0 0 0 0 0 0 0 0 0	Stl M 0 0 1 0 0 0 4 20 Stl M 1 0 2 1	ille, Va. in 36 33 34 35 28 12 10 12 00 in 33 24 30 29	LSU #8 DUKE #16 VIRGINIA VIRGINIA (14-2 Player Scott (F) Sene (C) Evans (G) Harris (G) Zeglinski (G) Jesperson Brogdon Ak. Mitchell Atkins TOTALS DUKE (14-2, 2-1 Player Ma. Plumlee (F) Kelly (F) Rivers (G)	26 26 26 10-19 2-2 0-6 5-11 0-8 1-2 2-7 3-4 1-2 24-61 .393 0) FG 5-6 3-9 5-8	31 26 61 58 1-2 0-0 0-1 1-4 0-5 0-1 1-4 0-5 0-1 1-4 0-0 0-0 3-16 .188 3FG 0-0 1-3 1-4	57 52 J C 2-3 2-2 0-0 0-0 0-0 0-0 0-0 0-0 0-0 0-0 7-9 .778 FT 2-10 2-4 0-0	O-D Reb 3-6 9 0-4 4 1-0 1 3-2 5 0-3 3 0-0 0 1-1 2 3-3 6 3-1 4 1-0 1 15-20 35 0-7 7 3-4 7 1-1 2	none 8,810 , 2012 ndoor 0 2 4 1 2 1 1 1 1 4 4 4 18 5 PF Pt 3 1 2 3 1	Stadii s A 3 1 6 0 0 5 2 0 5 0 5 0 5 0 5 0 5 0 5 0 5 0 5 0 5 0 5 0 5 0 6 2 0 5 8 16 5 2 8 16	TO 2 2 0 0 3 0 1 1 0 9 TO 1 4 2	Durha Bik Sti 0 1 0 0 0 1 0 0 0 2 0 0 0 0 0 0 1 0 1 4 Bik Sti 1 0 3 0 0 1 1 1 1 0 1 1 0 1 1 0 1 1 0 1 1 0 1 1 0 1 1 0 1 1 0 1 1 0 1 1 0 1 1 0 1 1 0 1 1 0 1 1 1 0 1 1 1 0 1 1 1 1 0 1	m, N.C. Min 34 23 31 25 37 10 17 15 8 200 Min 33 32 29
IRGINIA 221 VIRGINIA AIAMI AIAMI (9-5, 0- layer adji (F) bhrson (C) cott (G) rant (G) lcKInney Jones (G) arkin snes rown OTALS	24 A FG 5-10 3-9 4-12 3-12 0-2 0-1 18-51 .353 ·1 , 1-0, FG 9-20 1-3 3-7	33 52 51 3FG 0-2 2-8 0-1 1-1 1-2 5-17 .294 3FG 0-1 0-1 3FG 0-0 0-0 0-0 0-1	57 J J FT 3-4 1-2 4-4 0-0 0-0 0-0 1-1 1-2 10-13 .769 FT 5-7 1-2 0-0	O-D Ret 4-6 10 6-3 9 1-2 3 1-4 5 0-3 0-4 0-1 1 1-0 1 1-0 1 1-0 1 1-1 2 3-5 8 1-1 2 1-1 2	: none e: 8,751 , 2012 Jones J , PF Pt , 1 , 1 , 1 , 1 , 1 , 2 , 1 , 1 , 2 , 2 , 2 , 2 , 2 , 2 , 2 , 2	Aren ts A 4 0 7 1 2 3 8 1 0 0 0 0 0 0 6 0 4 0 1 5 ts A 3 1 3 0 6 4 3 0 6 4 3 0 6 2 2 0	a • C <u>TO</u> 3 2 2 2 0 0 1 12 TO 0 0 0 1 2 2 2 0 0 1 12 12 13 14 14 15 15 16 16 17 17 17 17 17 17 17 17 17 17 17 17 17 17 17 17 17 17 17 17 17 17 17 17 17 17 17 17 17 17 17 17 17 17 17 17 17 17 17 17 17 17 17 17 17 17 17 17 17 17 17 17 17 17 17 17 17 17 17 17 17 17 17 17 17 17 17 17 17 17 17 17 17 17 17 17 17 17 17 17 17 17 17 17 17 17 17 17 17 17 17 17 17 17 17 17 17 17 17 17 17 17 17 17 17 17 17 17 17 17 17 17 17 17 17 17 17 17 17 17 17 17 17 17 17 17 17 17 17 17 17 17 17 17 17 17 17 17 17 17 17 17 17 17 17 17 17 17 17 17 17 17 17 17 17 17 17 17 17 17 17 17 17 17 17 17 17 17 17 17 17 17 17 17 17 17 17 17 17 17 17 17 17 17 17 17 17 17 17 17 17 17 17 17 17 17 17 17 17 17 17 17 17 17 17 17 17 17 17 17 17 17 17 17 17 17 17 17 17 17 17 17 17 17 17 17 17 17 17 17 17 17 17 17 17 17 17 17 17 17 17 17 17 17 17 17 17 17 17 17 17 17 17 17 17 17 17 17 17 17 17 17 17 17 17 17 17 17 17 17 17 17 17 17 17 17 17 17 17 17 17 17 17 17 17 17 17 17 17 17 17 17 17 17 17 17 17 17 17 17 17 17 17 17 17 17 17 17 17 17 17 17 17 17 17 17 17 17 17	harlc Bik 0 0 0 0 0 0 0 0 0	Stl M 0 0 1 0 3 0 0 0 4 20 Stl M 1 0 2 0 1 0 2 0 0 0	ille, Va. in 36 33 34 35 28 12 10 12 00 in 33 24 30	LSU #8 DUKE #16 VIRGINIA VIRGINIA (14-2 Player Scott (F) Sene (C) Evans (G) Harris (G) Zeglinski (G) Jesperson Brogdon Ak. Mitchell Atkins TOTALS DUKE (14-2, 2-1 Player Ma. Plumlee (F) Kelly (F)	26 26 26 5.11-1) FG 10-19 2-2 0-6 5-11 1-2 2-7 3-4 1-2 2-7 2-7 2-7 3-4 2-7 2-7 2-7 2-7 2-7 2-7 2-7 2-7 2-7 2-7	31 26 61 58 3FG 1-2 0-0 0-1 1-4 0-5 0-0 0-1 1-3 0-0 0-0 3-16 .188 3FG 0-0 1-3 1-4 0-2 1-5	57 52 J C FT 2-3 2-2 0-0 3-4 0-0 0-0 0-0 0-0 0-0 0-0 0-0 0-0 0-0 0	Technicals: Attendance: anuary 12 Cameron In 3-6 3-6 0-4 1-0 3-2 0-3 0-0 1-1 3-2 0-3 0-0 1-1 2-3-3 0-0 1-1 2-3-3 0-0 1-1 2-3-3 0-0 1-1 15-20 0-7 7 3-4 7 1-2 0-7 3-4 7 1-1 20-7 3-4 7 1-3	none 8,810 , 2012 ndoor 0 2 4 1 2 1 1 1 1 4 4 4 PF Pt 3 1 2 3 1 2 3 1 1 1 1 1	Stadiu s A 3 1 6 0 0 6 2 0 5 0 6 2 0 5 0 6 2 0 8 16 2 2 9 2 1 2 1 2 1 2	TO 2 2 0 0 3 0 1 1 0 9 TO 1 4 2 1 1	Durha Bik Sti 0 1 0 0 0 2 0 0 0 2 0 0 0 0 1 0 1 4 Bik Sti 1 0 3 0	m, N.C. Min 34 23 31 25 37 10 17 15 8 200 Min 33 32 29 12 34
IRGINIA IRGINIA ILAMI ALAMI	24 -1) FG 5-10 3-9 4-12 3-12 0-2 0-1 -2-2 1-3 18-51 .353 -1, 1-0, FG 9-20 1-3 .57 -2-8 1-5 2-8 1-2 2-5	33 52 51 3FG 0-2 2-8 0-1 1-1 1-2 5-17 .294 3FG 0-0 0-1 1-2 .294 3FG 0-0 0-1 1-2 .294	57 J J J FT 3-4 1-2 4-4 0-0 0-0 0-0 1-1 1-2 10-13 .769 FT 5-7 1-2 0-0 0-1 0-0 0-1 0-0 0-0 0-1 0-0 0-0	O-D Ret 0-D Ret 4-6 10 6-3 9 1-2 3 1-4 5 0-3 0-4 0-1 1 1-0 1 1-0 1 1-10 1 1-2 3 0-4 4 0-1 1 1-0 1 1-10 1 1-2 3 0-4 4 0-1 1 1-0 1 1-1 1 0-2 2 0-2 2 0-2 2 0-2 2 0-2 2 0-2 2 0-2 2 0-2 2 0-2 4	: none e: 8,751 ; 2012 Jones J i PF Pt 3 1 1 1 3 1 1 0 14 5 i PF Pt 2 2 3 3 1 1 0 1 1 0 1 1 0 1 1 0 1 1 0 1 1 0 1 1 0 1 1 0 1 1 1 1 1 1 1 1 1 1 1 1 1	Aren is A 4 0 0 7 1 2 3 8 1 0 0 0 0 0 0 0 0 0 0 0 0 0 0 0	a • C <u>TO</u> 3 2 2 2 0 0 1 TO 0 0 1 TO 0 0 2 3 0 0 2 2 2 0 0 1 TO 3 2 0 2 2 2 0 0 0 1 TO 3 2 0 0 2 2 0 0 0 0 1 TO 0 0 0 0 0 0 0 0 0 0 0 0 0	harlc Bik 1 0 0 0 0 0 0 0 0 0 0 0 0 0 0 0 0 0 0	Stl M 0 0 1 0 0 0 0 0 0 0 0 0 0 0 0 0 0 0 0 0 0 0 1 0 2 0 0 0 0 0	Ille, Va. in 33 34 35 28 12 10 12 00 In 33 24 30 29 35 4 21	LSU #8 DUKE #16 VIRGINIA VIRGINIA (14-2 Player Scott (F) Sene (C) Evans (G) Harris (G) Zeglinski (G) Jesperson Brogdon Ak, Mitchell Atkins TOTALS DUKE (14-2, 2-1 Player Ma, Plumlee (F) Kelly (F) Rivers (G) Cook (G) Curry (G) Thornton	26 26 26 7 7 7 7 7 7 7 7 7 7 7 7 7 7 7 7	31 26 61 58 3FG 1-2 0-0 0-1 1-3 0-0 0-1 1-3 0-0 0-1 3-16 .188 3FG 0-0 1-3 1-4 0-2 1-5 0-0	57 52 J C PT 2-3 2-2 0-0 3-4 0-0 0-0 0-0 0-0 0-0 0-0 0-0 0-0 0-0 0	Technicals: Attendance: anuary 12 Cameron Ii 3-6 9 0-4 4 1-0 1 3-2 5 0-3 3 0-0 1-1 2-3 6 3-1 4 1-0 1 15-20 35 0-7 7 3-4 7 1-1 2 0-7 7 3-4 7 1-1 2 0-1 1 1-3-4 7 1-3 4 1-2 3	none 8,810 , 2012 ndoor PF Pt 0 2 4 1 2 1 1 1 4 4 4 4 PF Pt 3 1 2 3 1 2 3 1 1 1 1 2 3 1 1 1 1 2	Stadii s A 3 1 6 0 6 2 0 5 2 0 6 2 0 5 0 6 2 0 6 2 0 5 0 6 2 0 8 16 9 2 1 1 2 9 2 1 1 2 2 3	TO 2 2 0 0 3 0 1 1 0 9 TO 1 4 2 1 1 4 2 1 1 0	Durha Bik Sti 0 1 0 0 1 0 0 0 2 0 0 0 0 0 0 1 0 1 4 Bik Sti 1 0 3 0 0 1 0 0 1 0 1 0 0 1 0 0 1 0 0 1 0 0 0 0	m, N.C. Min 34 23 31 25 37 10 17 15 8 200 Min 33 32 29 12 34 16
IRGINIA IRGINIA 221 VIRGINIA AIAMI AIAMI (9-5, 0- layer adji (F) hhrson (C) tott (G) cKInney Jones (G) rkin ines own DTALS ////////////////////////////////////	24 A -1) FG 5-10 3-9 4-12 3-12 0-1 2-2 1-3 18-51 .353 1, 1-0 , FG 9-20 1-3 3-7 1-5 2-8 1-2	33 52 51 -2 0-0 0-2 2-8 0-1 1-1 1-2 5-17 .294) 3FG 0-1 0-0 0-1 1-2 .294) 3FG 0-1 0-1 1-2 .294) 3FG 0-1 0-1 0-1 0-2 .294) 3FG 0-1 0-1 0-1 0-2 .294) 3FG 0-1 0-1 0-2 .294) 3FG 0-1 0-1 0-1 0-1 0-2 .294) 3FG 0-1 0-1 0-1 0-1 0-1 1-2 .294) 3FG 0-1 0-1 1-2 .294) 3FG 0-1 0-1 1-1 1-2 .294) 3FG 0-1 0-1 1-1 1-2 .294) 3FG 0-1 0-1 1-2 .294) 3FG 0-1 0-1 1-1 1-2 .294) 3FG 0-1 0-1 .294) 3FG 0-1 0-1 1-2 .294) 3FG 0-1 0-1 1-2 .294) 3FG 0-1 0-1 1-2 .294) 3FG 0-1 0-1 1-2 .294) 3FG 0-1 0-1 1-2 .294) 3FG 0-1 0-1 1-2 .294) 3FG 0-1 0-1 1-2 .294) 3FG 0-1 0-1 1-2 .277 0-1 0-1 1-2 .277 .294) 3FG 0-1 0-1 1-2 .277	57 J J J J FT 3-4 1-2 4-4 0-0 0-0 1-1 1-2 10-13 .769 FT 5-7 1-2 0-0 0-1 0-0 0-0 0-1 0-0 0-0 0-0	O-D Ret 4-6 10 6-3 9 1-2 3 0-4 5 0-3 3 0-4 4-6 0-1 1 1-0 1 1-0 1 1-0 1 1-1 2 0-2 2 0-3 3	: none e: 8,751 Jones / Jones / Jones / 1 1 1 1 0 14 5 1 1 1 1 1 1 1 1 1 1 1 1 1 1 1 1 1 1 1	Aren ts A 4 0 7 1 2 3 8 1 0 0 0 0 0 0 6 0 4 0 1 5 ts A 3 1 3 0 6 4 3 0 6 4 3 0 6 2 2 0	a • C <u>TO</u> 3 2 2 2 0 0 1 12 12 12 12 12 12 12 12 12 12 12 12 12 13 14 15 16 16 17 17 17 17 17 17 17 17 17 17 17 17 17 17 17 17 17 17 17 17 17 17 17 17 17 17 17 17 17 17 17 17 17 17 17 17 17 17 17 17 17 17 17 17 17 17 17 17 17 17 17 17 17 17 17 17 17 17 17 17 17 17 17 17 17 17 17 17 17 17 17 17 17 17 17 17 17 17 17 17 17 17 17 17 17 17 17 17 17 17 17 17 17 17 17 17 17 17 17 17 17 17 17 17 17 17 17 17 17 17 17 17 17 17 17 17 17 17 17 17 17 17 17 17 17 17 17 17 17 17 17 17 17 17 17 17 17 17 17 17 17 17 17 17 17 17 17 17 17 17 17 17 17 17 17 17 17 17 17 17 17 17 17 17 17 17 17 17 17 17 17 17 17 17 17 17 17 17 17 17 17 17 17 17 17 17 17 17 17 17 17 17 17 17 17 17 17 17 17 17 17 17 17 17 17 17 17 17 17 17 17 17 17 17 17 17 17 17 17 17 17 17 17 17 17 17 17 17 17 17 17 17 17 17 17 17 17 17 17 17 17 17 17 17 17 17 17 17 17 17 17 17 17 17 17 17 17 17 17 17 17 17 17 17 17 17 17 17 17 17 17 17 17 17 17 17 17 17 17 17 17 17 17 17 17 17 17 17 17 17 17 17 17 17 17 17 17 17 17 17 17 17 17 17 17 17 17 17 17 17 17 17 17 17 17 17 17 1	harld Bik 1 0 0 0 0 0 0 0 0 0 0 0 0 0	Stl M 0 0 1 0 0 0 0 0 0 0 0 0 0 0 0 0 0 0 0 0 0 0 1 0 2 0 0 0 0 0	Ille, Va. In 33 34 35 28 12 10 12 00 In 33 24 30 29 35 4	LSU #8 DUKE #16 VIRGINIA VIRGINIA (14-2 Player Scott (F) Sene (C) Evans (G) Harris (G) Zeglinski (G) Jesperson Brogdon Ak, Mitchell Atkins TOTALS DUKE (14-2, 2-1 Player Ma, Plumlee (F) Kelly (F) Rivers (G) Cook (G) Curry (G) Thornton	26 26 26 5.11-1) FG 10-19 2-2 0-6 5-11 1-2 2-7 3-4 1-2 2-7 2-7 2-7 3-4 2-7 2-7 2-7 2-7 2-7 2-7 2-7 2-7 2-7 2-7	31 26 61 58 3FG 1-2 0-0 0-1 1-4 0-5 0-0 0-1 1-3 0-0 0-0 3-16 .188 3FG 0-0 1-3 1-4 0-2 1-5	57 52 J C FT 2-3 2-2 0-0 3-4 0-0 0-0 0-0 0-0 0-0 0-0 0-0 0-0 0-0 0	Cechnicals: Attendance: anuary 12 Cameron Ii 3-6 9 0-4 4 1-0 1 3-2 5 0-3 3 0-0 0 1-1 2 3-3 6 3-1 4 1-0 1 15-20 35 0-7 7 3-4 7 1-1 2 0-1 1 1-3 4 1-2 3 0-1 1 0-2 2	none 8,810 , 2012 ndoor PF Pt 0 2 4 1 2 1 1 1 4 4 4 4 PF Pt 3 1 2 3 1 1 1 1 1 2 3 1 1 1 1 1 1 1 1 1 1 1 1 1 1 1 1 1 1 1	Stadii s A 3 1 6 0 6 2 0 5 2 0 6 2 0 5 0 6 2 0 6 2 0 5 0 6 2 0 8 16 9 2 1 1 2 9 2 1 1 2 2 3	TO 2 2 0 0 3 0 1 1 0 9 TO 1 4 2 1 1 0 0 0 9	Durha Bik Sti 0 1 0 0 1 0 0 2 0 0 0 0 1 0 1 4 Bik Sti 1 0 3 0 0 1 0 1 0 2 0 0 1	m, N.C. Min 34 23 31 25 37 10 17 15 8 200 Min 33 32 29 12 34
IRGINIA IRGINIA ILAMI (9-5, 0- layer Adji (F) Adji (F) Adji (F) Adji (F) Adji (G) cott (G) cott (G) cott (G) cott (G) CTALS CIRGINIA (14- layer cott (F) ene (C) cott (G) arris (G) arris (G) arris (G) sperson ogdon c. Mitchell kins	24 A FG 5-10 3-9 4-12 3-12 0-2 0-1 3-7 1-5 2-8 1-2 2-5 0-3	33 52 51 3FG 0-0 0-2 2-8 0-1 1-1 1-2 0-1 1-1 1-2 3FG 0-1 0-1 1-2 2-94 3FG 0-1 0-0 0-0 0-1 1-2 0-1 0-1 1-2 0-1 0-2 2-94 3FG 0-1 0-1 0-2 2-94 0-1 1-2 0-1 0-1 0-2 2-94 0-1 0-1 0-2 2-94 0-1 0-1 0-2 2-94 0-1 0-1 0-2 2-94 0-1 0-1 0-2 2-94 0-1 0-1 1-2 0-1 0-1 0-1 1-2 0-1 0-1 1-2 0-1 0-1 1-2 0-1 0-1 1-2 0-1 0-1 1-1 1-2 2-94 0-1 1-1 1-2 2-94 0-1 1-1 1-2 2-94 0-1 1-1 1-2 2-7 0-1 0-1 1-1 1-2 2-94 0-1 0-1 1-1 1-2 2-7 0-1 0-1 1-1 1-2 2-7 0-1 0-1 1-1 1-2 2-7 0-1 0-1 1-1 1-2 2-7 0-1 0-1 1-2 2-7 0-1 0-1 1-2 2-7 0-1 0-1 1-2 2-7 0-1 0-1 0-1 1-2 2-7 0-1 0-1 1-2 2-7 0-1 0-1 0-1 0-1 1-2 2-7 0-1 0-1 0-1 0-1 0-1 0-1 0-1 0-1	57 J J FT 3-4 1-2 4-4 0-0 0-0 0-0 1-1 1-2 10-13 .769 FT 5-7 1-2 0-0 0-1 0-0 0-1 0-0 0-0 0-0 0-0	O-D Ret 4-6 10 6-3 9 1-2 3 1-4 5 0-3 1-4 0-1 1 1-0 1 1-0 1 1-0 1 1-1 1-0 1-2 3 0-4 4 0-1 1 1-0 1 1-1 2 0-2 2 0-2 2 0-2 2 0-2 2 0-2 2 0-2 2 0-2 2 0-2 2 0-2 2 0-2 2 0-2 2 0-2 2 0-2 2 0-2 2 0-2 2 0-2 2	: none e: 8,751 , 2012 Jones / , 9F Pt 3 1 1 1 3 2 1 1 1 0 14 5 PF Pt 2 2 2 3 3 1 1 1 1 1 1 1 1 1 1 1 1 1	Aren ts A 4 7 1 2 3 8 1 0 0 0 0 0 0 0 0 0 0 0 0 0	a • C <u>TO</u> 3 2 2 2 0 0 1 12 12 12 12 12 12 12 12 12 12 12 12 12 13 14 15 16 16 17 17 17 17 17 17 17 17 17 17 17 17 17 17 17 17 17 17 17 17 17 17 17 17 17 17 17 17 17 17 17 17 17 17 17 17 17 17 17 17 17 17 17 17 17 17 17 17 17 17 17 17 17 17 17 17 17 17 17 17 17 17 17 17 17 17 17 17 17 17 17 17 17 17 17 17 17 17 17 17 17 17 17 17 17 17 17 17 17 17 17 17 17 17 17 17 17 17 17 17 17 17 17 17 17 17 17 17 17 17 17 17 17 17 17 17 17 17 17 17 17 17 17 17 17 17 17 17 17 17 17 17 17 17 17 17 17 17 17 17 17 17 17 17 17 17 17 17 17 17 17 17 17 17 17 17 17 17 17 17 17 17 17 17 17 17 17 17 17 17 17 17 17 17 17 17 17 17 17 17 17 17 17 17 17 17 17 17 17 17 17 17 17 17 17 17 17 17 17 17 17 17 17 17 17 17 17 17 17 17 17 17 17 17 17 17 17 17 17 17 17 17 17 17 17 17 17 17 17 17 17 17 17 17 17 17 17 17 17 17 17 17 17 17 17 17 17 17 17 17 17 17 17 17 17 17 17 17 17 17 17 17 17 17 17 17 17 17 17 17 17 17 17 17 17 17 17 17 17 17 17 17 17 17 17 17 17 17 17 17 17 17 17 17 17 17 17 17 17 17 17 17 17 17 17 17 17 17 17 17 17 17 17 17 17 17 17 1	harlc Bik 1 0 0 0 0 0 0 0 0 0	Stl M 0 0 1 0 3 0 0 0 4 20 Stl M 0 0 2 0 1 0 0 0 1 0 0 0 1 0 1 0 0 0 0 0	ille, Va. in 36 33 34 35 28 12 10 12 00 in 33 24 30 29 35 4 21 15	LSU #8 DUKE #16 VIRGINIA VIRGINIA (14-2 Player Scott (F) Sene (C) Evans (G) Harris (G) Zeglinski (G) Jesperson Brogdon Ak. Mitchell Atkins TOTALS DUKE (14-2, 2- Player Ma. Plumlee (F) Kelly (F) Rivers (G) Cook (G) Curry (G) Thornton Dawkins Mi. Plumlee	26 26 26 10-19 2-2 0-6 5-11 0-8 1-2 2-7 3-4 1-2 24-61 3-9 5-6 3-9 5-8 1-3 9 5-8 1-3 3-9 5-8 1-3 3-9 5-8 1-3 3-7	31 26 61 58 3FG 1-2 0-0 0-1 1-4 0-5 0-1 1-3 0-0 0-0 3-16 .188 3FG 0-0 1-3 1-4 0-2 1-5 0-0 2-6 0-0	57 52 J C 2-3 2-2 0-0 0-0 0-0 0-0 0-0 0-0 0-0 0-0 7-9 .778 FT 2-10 2-4 0-0 0-0 2-3 0-0 0-2-3	Image: Constraint of the system 0-D Reb 3-6 9 0-4 4 1-0 1 3-2 5 0-3 3 0-0 1 3-2 5 0-3 3 0-0 1 1-2 3-3 3-3 6 3-1 4 1-0 1 15-20 35 0-7 7 3-4 7 1-1 2 0-7 7 3-4 7 1-1 2 0-1 1 1-3 4 1-2 3 0-1 1	none 8,810 , 2012 ndoor 0 2 4 1 2 1 1 1 2 3 1 1 4 4 4 4 PF Pt 3 1 2 3 1 1 1 1 1 1 1 1 1 1 1 1 1 1 1 1 1 1 1	Stadiu s A 3 1 6 0 0 6 2 0 5 0 6 2 0 5 0 6 2 0 8 16 9 2 2 0 1 2 2 3 0 1 4 0	TO 2 2 0 0 3 0 1 1 0 9 TO 1 4 2 1 1 0 0 0 9	Durha Bik Sti 0 1 0 0 0 0 0 0 0 0 0 0 0 0 1 0 1 4 Bik Sti 1 0 0 1 0 1 0 1 0 0 1 1 1 1 1 1	m, N.C. Min 34 23 31 25 37 10 17 15 8 200 Min 33 32 29 12 34 16 29
IRGINIA E21 VIRGINIA AIAMI AIAMI MIAMI (9-5, 0- layer Adji (F) Adji (F) Adji (F) Adji (F) Adji (F) Adji (F) Adji (G) Adji (24 A -1) FG 5-10 3-9 4-12 3-12 0-2 0-1 2-2 1-3 18-51 .353 -1, 1-0, FG 9-20 1-3 3-7 1-5 2-8 1-2 2-5 0-3 2-2 21-55	33 52 51 3FG 0-1 1-2 0-0 0-2 2-8 0-1 1-1 1-2 5-17 .294 3FG 0-1 0-1 1-2 .294 3FG 0-1 0-0 0-0 0-1 1-2 .294 3FG 0-1 0-1 0-1 1-2 .294 3FG 0-1 0-1 0-1 1-2 .294 3FG 0-1 0-1 0-1 1-2 .294 3FG 0-1 0-1 0-1 1-2 .294 3FG 0-1 0-1 1-2 .294 3FG 0-1 0-1 1-1 1-2 .294 3FG 0-1 0-1 1-1 1-2 .294 3FG 0-1 0-1 1-1 1-2 .294 3FG 0-1 0-1 1-1 1-2 .294 3FG 0-1 0-1 1-1 1-2 .294 3FG 0-1 0-1 1-2 .294 3FG 0-1 0-1 1-1 1-2 .294 3FG 0-1 0-1 1-1 1-2 .294 3FG 0-1 0-1 1-1 1-2 .294 3FG 0-1 0-1 1-1 1-2 .294 3FG 0-1 0-1 1-1 1-2 .294 3FG 0-1 0-1 1-1 1-2 .294 3FG 0-1 0-1 1-1 1-2 .294 3FG 0-1 0-1 1-1 1-2 .294 3FG 0-1 0-1 1-1 1-2 .294 3FG 0-1 0-1 1-1 1-2 .294 3FG 0-1 0-1 1-1 1-2 .294 3FG 0-1 0-1 1-1 1-2 .294 3FG 0-1 0-1 1-1 1-1 0-1 1-1 0-1 1-1 0-1 1-1 0-1 1-1 0-1 1-1 0-1 1-1 0-1 1-1 0-1 1-1 0-1 1-1 0-1 1-1 1	57 FT 3-4 1-2 4-4 0-0 0-0 1-1 1-2 10-13 .769 FT 5-7 1-2 0-0 0-1 -1 0-0 0-0 0-0 0-0 0-0	Image: Technicals Attendance Attendance Image: Technicals Attendan	: none e: 8,751 , 2012 Jones J , 1 , 2 , 2 , 2 , 2 , 2 , 2 , 2 , 3 , 1 , 1 , 2 , 1 , 1 , 2 , 1 , 1 , 2 , 1 , 1 , 3 , 1 , 1 , 1 , 3 , 1 , 1 , 1 , 1 , 1 , 1 , 1 , 1	Aren ts A 7 1 2 3 8 1 0 0 0 6 0 4 0 1 5 ts A 0 0 0 0 6 0 4 0 1 5 ts A 0 0 0 0 6 0 4 0 1 5 5 2 0 0 1 1 4 0 5 2 2 0 1 1 3 0 6 2 2 0 1 1 5 2 2 0 0 1 1 1 5 2 2 0 1 1 5 2 2 0 0 1 1 1 5 2 2 0 0 1 1 1 5 2 2 0 1 1 5 2 2 0 0 1 1 1 5 2 1 1 5 2 1 1 1 5 2 1 1 5 2 1 1 1 1 1 1 1 1 1 1 1 1 1 1 1	a • C TO 2 2 2 0 0 1 12 10 0 0 0 2 2 2 0 0 1 12 0 0 0 0 0 2 2 2 0 0 0 1 12 0 0 0 0 1 0 0 0 0 0 1 0 0 0 0 0 0 0 0 0 0 0 0 0	harlc Bik 1 0 0 0 0 0 0 0 0 0	Stl M 0 1 0 3 0 0 4 20 Stl M 1 0 2 1 0 0 1 0 2 1 0 0 1 0 5 20	Ille, Va. In 33 34 35 28 12 10 12 00 In 33 24 30 29 35 4 21 15 9	LSU #8 DUKE #16 VIRGINIA VIRGINIA (14-2 Player Scott (F) Sene (C) Evans (G) Harris (G) Zeglinski (G) Jesperson Brogdon Ak. Mitchell Atkins TOTALS DUKE (14-2, 2-1 Player Ma. Plumlee (F) Kelly (F) Rivers (G) Cook (G) Curry (G) Thornton Dawkins Mi. Plumlee TOTALS	26 26 26 7 7 7 7 7 7 7 7 7 7 7 7 7 7 7 7	31 26 61 58 3FG 1-2 0-0 0-1 1-4 0-5 0-1 1-3 0-0 0-0 3-16 .188 3FG 0-0 1-3 1-4 0-2 1-5 0-0 2-6 0-0 5-20	57 52 J C FT 2-3 2-2 0-0 3-4 0-0 0-0 0-0 0-0 0-0 0-0 0-0 0-0 0-0 0	Cechnicals: Attendance: anuary 12 Cameron Ir 3-6 9 0-4 4 1-0 1 3-2 5 0-3 3 0-0 0 1-1 2 3-3 6 0-1 1 3-2 5 0-3 3 0-0 0 1-1 2 3-3 6 3-1 4 1-0 1 15-20 35 0-7 7 3-4 7 1-1 2 0-7 1 1-3 4 1-2 3 0-1 1 1-2 3	none 8,810 , 2012 ndoor PF Pt 0 2 4 1 2 1 1 1 4 4 1 1 1 1 4 4 PF Pt 3 1 2 3 1 1 1 1 1 1 1 1 1 1 1 1 1 1	Stadiu s A 3 1 6 0 0 6 2 0 5 0 5 0 6 2 0 5 2 0 8 16 1 2 1 1 4 0 1 11	TO TO TO TO TO TO TO TO TO TO TO TO TO TO TO TO TO TO TO TO TO TO TO TO TO TO TO TO TO TO TO TO TO TO TO TO TO TO TO TO TO TO TO TO TO TO TO TO TO TO TO TO TO TO TO TO TO TO TO TO TO TO TO TO TO TO TO TO TO TO TO TO TO TO TO TO TO TO TO TO TO TO TO TO TO TO TO TO TO TO TO TO TO TO TO TO TO TO TO TO TO TO TO TO TO TO TO TO TO TO TO TO TO TO TO TO TO TO TO TO TO TO TO TO TO TO TO TO TO TO TO TO TO TO TO TO TO TO TO TO TO TO TO TO TO TO TO TO TO TO TO TO TO TO TO TO TO TO TO TO TO TO TO TO TO TO TO TO TO TO TO TO TO TO TO TO TO TO TO TO TO TO TO TO TO TO TO TO TO TO TO TO TO TO TO TO TO TO TO TO TO TO TO TO TO TO TO TO TO TO TO TO TO TO TO TO TO TO TO TO TO TO TO TO TO TO TO TO TO TO TO TO TO TO TO TO TO TO TO TO TO TO TO TO TO TO TO TO TO TO TO TO TO TO TO TO TO TO TO TO TO TO TO TO TO TO TO TO TO TO TO TO TO TO TO TO TO TO TO TO TO TO TO TO TO TO TO TO TO TO TO TO TO TO TO TO TO TO TO TO TO TO TO TO TO TO TO TO TO TO TO TO TO TO TO TO TO TO TO TO TO TO TO TO TO TO TO TO TO TO TO TO TO TO TO TO TO TO	Durha Bik Sti 0 1 0 0 0 0 0 0 0 0 0 0 0 0 1 0 1 4 Bik Sti 1 0 0 1 0 1 0 1 0 0 1 1 1 1 1 1	m, N.C. Min 34 25 37 10 17 15 8 200 Min 33 32 29 12 34 16 29 15 200

#15 VIRGIN GEORGIA TE		70 38		anuary 19 Philips Arei		nta,	Ga.			VIRGINIA TEC #15 VIRGINIA		47 45		anuary 22, ohn Paul J		rena	۰Cł	narlott	esville, \
VIRGINIA (15							то			VIRGINIA TECH					DF D4-		70	DII. 64	
Player Scott (F)	FG 7-13	3FG 0-1	FT 4-4	0-D Reb 3-4 7	PF Pts 2 18	<u>A</u> 2		Blk St 0 0	27	Player Davila (F)	FG 1-2	3FG 0-0	FT 0-0	0-D Reb 2-3 5	PF Pts 3 2	A	TO	0 0	1 Min 22
	1-1	0-0	4-4 0-0	1-2 3	2 10	2	0	1 0	13										
Sene (C)	3-8	0-0	0-0	0-5 5	1 6	5		0 2	25	Finney-Smith (F) Eddie (F)	0-1 3-8	0-0 2-5	0-0 0-0	0-1 1 1-9 10	1 0	0	2 3	0 0 0	17
vans (G) Iarris (G)	7-10	1-1	1-2	1-4 5	2 16	3	2 1	1 0	25		3-8 2-7	2-5 0-3		0-1 1		25	3		37
leglinski (G)	4-8	2-6	0-0	0-3 3	3 10	1		0 0	29	Brown (G)	2-7 5-11	0-5 2-4	0-0 3-5				-	1 2	35
Browman	0-0	0-0	1-2	1-2 3	0 1	1		0 0	4	Green (G)	5-11 1-4	~ .		0-2 2		2	0	1 2	
esperson	2-5	2-5	0-0	0-2 2	2 6	0	-	0 0	14	Raines	1-4 5-7	0-0	0-0	1-1 2 0-1 1	3 2	0	~	0 0 0	9
Broadon	1-5	0-2	1-2	1-2 2	0 3	1	0	1 0	14	Hudson Rankin		1-1 0-0	1-2		4 12	0	2	· ·	27
k. Mitchell	2-4	0-0	0-1	3-4 7	2 4	0		0 0	22		1-1 0-0	0-0	0-0	0-1 1 0-0 0	2 2 0 0	0	0	0 0 0	-
logers	0-1	0-1	0-0	0-1 1	0 0	0		0 0	2	Johnston Barksdale	1-1	0-0	0-0 0-0	0-0 0	1 2	0	0	0 0	0+
/ozenilek	0-1	0-0	0-0	0-0 0	0 0	Ő	-	0 0	2	DdikSudie	1-1	0-0	0-0	0-2 2	I Z	0	0	0 0	IZ
Atkins	1-2	0-0	2-2	0-2 2	2 4	1	-	2 1	17	TOTALS	19-42	5-13	4-7	4-23 27	19 47	10	13	2 5	200
				2-2 4			-			IUIALS	.452	.385	.571	4-25 21	19 4/	10	15	2 3	200
OTALS	28-58		9-13 .692	12-33 45	16 70	14	8	53	200					1		1			I
	.483	.313			1					VIRGINIA (15-3 Player	8 , 2-2) FG	3FG	FT	0-D Reb	PF Pts	A	то	Blk St	Min
GEORGIA TEO										Scott (F)	4-9	0-0	2-2	2-4 6	0 10	0	3	0 0	36
layer	FG	3FG	FT	O-D Reb	PF Pts	<u>A</u>		Blk St		Ak. Mitchell (F)	1-3	0-0	0-0	1-0 1	3 2	1	Ő	0 1	25
Aorris (F)	2-5	0-2	2-4	0-0 0	1 6	0	-	0 0	23	Evans (G)	4-12	1-2	1-5	1-1 2	4 10	0	3	0 3	30
lolsey (F)	4-8	0-0	4-7	1-1 2	2 12	1	•	1 1	17	Harris (G)	4-8	0-3	2-4	4-3 7	2 10	1	3	1 1	37
Ailler (C)	1-3	0-0	0-0	0-3 3	0 2	1		0 1	27	Zeglinski (G)	0-7	0-6	5-6	1-6 7	2 5	1	1	0 0	37
Jdofia (G)	3-7	1-3	2-6	0-5 5	2 9	1	•	0 1	30	Jesperson	0-1	0-1	0-0	0-0 0	0 0	0	0	0 0	4
Reed (G)	0-6	0-4	0-0	0-1 1	0 0	0	1	0 1	20	Brogdon	2-5	0-2	4-5	0-2 2	2 8	1	2	0 0	25
Royal	1-3	0-1	0-0	3-0 3	2 2	0	1	1 1	25	Atkins	0-1	0-0	0-0	1-3 4	0 0	Ö	0	0 0	6
ordan	0-2	0-1 0-0	0-0 0-0	0-0 0 0-2 2	2 0 3 0	0 0		0 0 0	12	/ ddmb	• •	0 0	0 0	3-2 5		ľ	0	0 0	
oreman	0-0	0-0 0-2	0-0	0-2 2	3 0 0 0	0		0 0	6	TOTALS	15-46	1-14	14-22	13-21 34	13 45	4	12	1 5	200
Eraig Rice	3-10	0-2	1-2	1-3 4	3 7	1	-	1 0	25		.326	.071	.636						
licks	0-1	0-2	0-0	0-2 2	2 0	0	1	1 0	11	·									
licks	01	0.0	0.0	0-0 0	2 0	0		1 0	11										
OTALS	14-48		9-19	5-17 22	17 38	4	6	45	200	VIRGINIA TECH	23	24	47	Officials:	James Lu	ickie, l	Mike K	itts, Sean	Corbin
	.292	.067	.474							VIRGINIA	19	26	45	Technicals: Attendance:	none 14,021				
IRGINIA	35	35	70	Officials:	Karl Hess,		onec	Ted Vale	ntine										
GEORGIA TECH	17	21	38	Technicals:	none	-03	uncs,	icu valo	nunc										
	17	21	50	Attendance:						1									

#19 VIRGINIA BOSTON COLLEGE 49

January 26, 2012 John Paul Jones Arena • Charlottesville, Va.

BOSTON COLL	.EGE (7	7-13, 2	2-4)									
Player	FG	3FG	FT	0-D	Reb	PF	Pts	A	TO	BII	c Stl	Min
Anderson (F)	4-11	1-4	3-4	1-9	10	1	12	0	0	1	0	29
Clifford (C)	4-8	0-1	0-0	1-3	4	3	8	1	4	2	1	34
Daniels (G)	2-7	0-3	0-0	0-1	1	1	4	3	4	0	1	35
Humphrey (G)	2-8	2-4	0-0	0-3	3	3	6	1	0	0	1	28
Jackson (G)	2-5	1-3	3-3	0-2	2	1	8	3	2	0	0	34
Moton	2-4	1-3	0-0	1-0	1	0	5	0	0	1	1	13
Cain Carney	0-0	0-0	0-0	0-0	0	0	0	0	0	0	0	1
Rubin	2-2	2-2	0-0	0-0	0	3	6	0	2	0	0	15
Heckmann	0-0	0-0	0-2	0-3	3	1	0	0	3	0	1	11
				0-0	0							
TOTALS	18-45 .400	7-20 .350	6-9 .667	3-21	24	13	49	8	15	4	5	200

VIRGINIA (16-3, 3-2)

VIRGINIA (16	i-3, 3-2)											
Player	FG	3FG	FT	0-D	Reb	PF	Pts	Α	TO	Blk	Stl	Min
Scott (F)	7-11	0-0	4-4	0-4	4	1	18	2	1	1	0	33
Ak. Mitchell (F)	4-7	0-0	2-2	2-3	5	2	10	2	0	1	0	22
Evans (G)	5-9	0-0	0-0	0-1	1	1	10	6	2	0	3	32
Harris (G)	3-7	2-3	0-0	0-5	5	4	8	1	1	0	0	26
Zeglinski (G)	3-8	2-4	0-0	0-3	3	3	8	2	2	0	4	32
Browman	0-0	0-0	0-0	0-0	0	0	0	0	0	0	0	1
Jesperson	0-1	0-1	0-0	0-1	1	1	0	0	1	0	0	10
Brogdon	3-7	0-2	0-0	0-7	7	0	6	3	1	0	2	32
Atkins	2-3	0-0	2-2	2-1	3	0	6	0	0	0	1	12
				1-0	1							
TOTALS	27-53 .509	4-10 .400	8-8 1.000	5-25	30	12	66	16	8	2	10	200

	BOSTON COLLEGE 23 26 49 VIRGINIA 31 35 66
--	---

Officials: Bryan Kersey, Joe Lindsay, Michael Stephens Technicals: none Attendance: 9,827

#19 VIRGIN NC STATE	A	61 60		January 28, 2012 RBC Center • Raleigh, N.C.								
VIRGINIA (17 Player	'- 3, 4-2) FG	3FG	FT	0-D Re	h∣	DE	Pts	A	то	RIL	Stl	Min
Scott (F)	5-11	0-0	8-11	2-3 5		3	18	1	0	1	0	36
Ak. Mitchell (F)	1-3	0-0	2-2	0-1 1		4	4	1	1	0	1	16
Evans (G)	1-3	0-0	3-6	0-2 2		1	5	1	4	0	1	32
Harris (G)	4-9	2-4	2-2	1-4 5		0	12	1	1	1	0	32
Zeglinski (G)	4-6	4-5	0-0	0-4 4		2	12	3	4	0	1	36
Jesperson	0-2	0-2	0-0	0-1 1		0	0	1	0	Ő	1	8
Brogdon	3-7	1-4	0-0	0-1 1		1	7	0	1	0	1	28
Atkins	1-2	0-0	1-2	1-0 1		3	3	0	0	0	0	12
				1-4 5								
TOTALS	19-43	7-15	16-23	5-20 25	5	14	61	8	11	2	5	200
	.442	.467	.696									
NC STATE (15												
Player	FG	3FG	FT	O-D Re			Pts	Α	T0		Stl	Min
Player Howell (F)	FG 4-8	3FG 0-0	3-7	9-9 18	3	5	11	0	2	0	3	28
Player Howell (F) Leslie (F)	FG 4-8 5-11	3FG 0-0 0-0	3-7 7-12	9-9 18 3-2 5	3	5 4	11 17	0	2 2	0 1	3 0	28 33
Player Howell (F) Leslie (F) Brown (G)	FG 4-8 5-11 4-10	3FG 0-0 0-0 0-1	3-7 7-12 0-0	9-9 18 3-2 5 2-2 4	}	5 4 3	11 17 8	0 3 4	2 2 4	0 1 0	3 0 2	28 33 37
Player Howell (F) Leslie (F) Brown (G) Wood (G)	FG 4-8 5-11 4-10 3-11	3FG 0-0 0-0 0-1 2-8	3-7 7-12 0-0 0-0	9-9 18 3-2 5 2-2 4 2-3 5	}	5 4 3 0	11 17 8 8	0 3 4 2	2 2 4 1	0 1 0 1	3 0 2 2	28 33 37 35
Player Howell (F) Leslie (F) Brown (G) Wood (G) Williams (G)	FG 4-8 5-11 4-10 3-11 6-9	3FG 0-0 0-1 2-8 0-2	3-7 7-12 0-0 0-0 2-2	9-9 18 3-2 5 2-2 4 2-3 5 0-3 3	3	5 4 3 0 2	11 17 8 8 14	0 3 4 2 0	2 2 4 1	0 1 0 1 0	3 0 2 2 1	28 33 37 35 35
Player Howell (F) Leslie (F) Brown (G) Wood (G) Williams (G) Painter	FG 4-8 5-11 4-10 3-11 6-9 1-2	3FG 0-0 0-1 2-8 0-2 0-0	3-7 7-12 0-0 0-0 2-2 0-0	9-9 18 3-2 5 2-2 4 2-3 5 0-3 3 0-3 3	3	5 4 3 0 2 2	11 17 8 8 14 2	0 3 4 2 0 0	2 2 4 1 1 0	0 1 0 1 0 0	3 0 2 2 1 0	28 33 37 35 35 17
Player Howell (F) Leslie (F) Brown (G) Wood (G) Williams (G) Painter	FG 4-8 5-11 4-10 3-11 6-9	3FG 0-0 0-1 2-8 0-2	3-7 7-12 0-0 0-0 2-2	9-9 18 3-2 5 2-2 4 2-3 5 0-3 3 0-3 3 0-2 2	3	5 4 3 0 2	11 17 8 8 14	0 3 4 2 0	2 2 4 1	0 1 0 1 0	3 0 2 2 1	28 33 37 35 35
Player Howell (F) Leslie (F) Brown (G) Wood (G)	FG 4-8 5-11 4-10 3-11 6-9 1-2	3FG 0-0 0-1 2-8 0-2 0-0	3-7 7-12 0-0 0-0 2-2 0-0	9-9 18 3-2 5 2-2 4 2-3 5 0-3 3 0-3 3	3	5 4 3 0 2 2	11 17 8 8 14 2	0 3 4 2 0 0	2 2 4 1 1 0	0 1 0 1 0 0	3 0 2 2 1 0	28 33 37 35 35 17



VIRGINIA TEAM AND INDIVIDUAL HIGHS FOR THE 2011-12 SEASON

Team			Individual		
Points:	86	vs. Longwood	Points:	33	Mike Scott at Seattle
FG Att:	61	at Duke (24-61)	FG Att:	20	Mike Scott vs. Miami (9-20)
FG Made:	30	vs. Md-Eastern Shore (30-60)	FG Made:	12	Mike Scott at Seattle (12-14)
FG %:	60.5	vs. George Mason (26-43)	FG %:*	100.0	Mike Scott vs. Longwood (6-6)
3-FG Att:	25	vs. Michigan (9-25)	3-FG Att:	10	Sammy Zeglinski vs. Michigan (3-10)
3-FG Made:	9	vs. Michigan (9-25)	3-FG Made:	4	Sammy Zeglinski on five occasions
3-FG %:	60.0	at LSU (6-10)	3-FG%:**	80.0	Sammy Zeglinski (4-5) at NC State
FT Att:	38	at Seattle (27-38)	FT Att:	11	Mike Scott (9-11) at Seattle
					Mike Scott (8-11) at NC State
FT Made:	27	at Seattle (27-38)	FT Made:	9	Mike Scott (9-11) at Seattle
FT %:	100.0	vs. Winthrop (19-19)	FT %:*	100.0	Mike Scott (7-7) at Oregon
Rebounds:	45	at Georgia Tech	Rebounds:	15	Mike Scott vs. South Carolina State
Assists:	22	vs. Md-Eastern Shore	Assists:	7	Sammy Zeglinski vs. Longwood
Turnovers:	19	vs.TCU	Turnovers:	5	Jontel Evans vs. TCU
Blocks:	7	vs. Green Bay, George Mason	Blocks:	4	Assane Sene vs. Drexel
					Assane Sene vs. George Mason
Steals:	12	at LSU	Steals:	4	on four occasions
Fouls:	21	vs. Drake			

OPPONENT TEAM AND INDIVIDUAL HIGHS FOR THE 2011-12 SEASON

Team			Individual		
Points:	77	by Seattle	Points:	29	Aaron Broussard (Seattle)
FG Att:	63	by Seattle (29-63)	FG Att:	17	Aaron Broussard (12-17, Seattle)
FG Made:	29	by Seattle (29-63)	FG Made:	12	Aaron Broussard (12-17, Seattle)
FG%:	52.2	by Duke (24-46)	FG%:*	83.3	Mason Plumlee (5-6, Duke)
3-FG Att:	22	by Michigan (10-22) by Seattle (8-22)	3-FG Att:	11	Sterling Carter (4-11, Seattle)
3-FG Made:	10	by Michigan (10-22)	3-FG Made:	4	Sterling Carter (4-11, Seattle)
3-FG %:	45.5	by Michigan (10-22)	3-FG%:**	66.7	Andre Jones (2-3, Winthrop) Zack Novak (2-3, Michigan)
FT Att:	23	by Drake (18-23)	FT Att:	12	CJ Leslie (7-12, NC State)
FT Made:	18	by Drake (18-23)	FT Made:	7	CJ Leslie (7-12, NC State)
FT %:	88.9	by Md-Eastern Shore (8-9)	FT %:*	100.0	Ben Simons (6-6, Drake)
Rebounds:	42	by NC State	Rebounds:	18	Richard Howell (NC State)
Assists:	12	by NC State	Assists:	6	Cervante Burrell (Seattle)
Turnovers:	21	byTCU	Turnovers:	5	Adrick McKinney (TCU)
Blocks:	6	on three occasions	Blocks:	5	Robert Nwankwo (Towson)
Steals:	11	by Seattle	Steals:	5	Allen Tate (Seattle)
Fouls:	29	by Seattle			

VIRGINIA AND OPPONENT TEAM LOWS FOR THE 2011-12 SEASON

Virginia			Opponent		
Points:	45	vs. Virginia Tech ¹	Points:	35	by Drexel
FG Att:	38	vs. Drake (20-38)	FG Att:	40	by George Mason (19-40)
FG Made:	14	vs. Drexel (14-39)	FG Made:	13	by South Carolina State (13-51)
FG %:	32.6	vs. Virginia Tech ¹ (15-46)	FG %:	25.5	by South Carolina State (13-51)
3-FG Att:	5	vs. Drake (0-5)	3-FG Att:	8	by George Mason (2-8)
3-FG Made:	0	vs. Drake (0-5)	3-FG Made:	1	by Georgia Tech (1-15)
3-FG %:	0.0	vs. Drake (0-5)	3-FG %:	6.7	by Georgia Tech (1-15)
FT Att:	6	vs. Md-Eastern Shore (3-6)	FT Att:	6	by Drexel (4-6)
FT Made:	3	vs. Md-Eastern Shore (3-6)	FT Made:	4	on three occasions
FT %:	50.0	vs. Md-Eastern Shore (3-6)	FT %:	35.7	by Oregon (5-14)
Rebounds:	23	vs. Drake	Rebounds:	20	by Winthrop
Assists:	4	vs. Virginia Tech ¹	Assists:	3	by Green Bay
Turnovers:	7	vs. Miami	Turnovers:	6	by Oregon, Georgia Tech
Blocks:	0	at Oregon, at LSU	Blocks:	0	by TCU, Oregon
Steals:	2	vs. Winthrop, at Oregon	Steals:	2	by Towson
Fouls:	11	vs. Md-Eastern Shore	Fouls:	11	by Md-Eastern Shore

*-min 5 made **-min 3 attempts



THE CAVALIERS' RECORD IN 2011-12 WHEN UVa:

leads at halftime	
trails at halftime	
tied at halftime	
goes into overtime	
leads by 10 or more points	
trails by 10 or more points	
shoots 50% or better	
shoots less than 50%	
shoots less than 45%	
shoots less than 40%	
opponent shoots 50% or better	0-1
opponent shoots less than 50%	
opponent shoots less than 45%	
opponent shoots less than 40%	
has higher FG% than opponent	
has lower FG% than opponent	
has same FG% as opponent	
outrebounds its opponent	
is outrebounded by opponent	
has same rebounds as opponent	
has more offensive rebounds than opponent	
has fewer offensive rebounds than opponent	
has same offensive rebounds as opponent	
has fewer turnovers than opponent	
has more turnovers than opponent	
has same turnovers as opponent	
has fewer than 10 turnovers	
opponent has fewer than 10 turnovers	
shoots more FTs than opponent	
shoots fewer FTs than opponent	
shoots the same FTs as opponent	
has game decided by 10 points or less	6-3
has game decided by 5 points or less	
scores <60 points	
scores 60-69 points	
scores 70-79 points	
scores 80-89 points	
scores 90+ points	
allows <60 points	
allows 60-69 points	
allows 70-79 points	
allows 80-89 points	
allows 90+ points	
wins the tip	
loses the tip	

VIRGINIA IN ITS 17 WINS:

UVa's FG percentage	47.2 (394-835)
UVa's FT percentage	73.7 (249-338)
UVa's 3FG percentage	
UVa's offensive rebounds/game	8.8 (149)
UVa's rebounds/game	
UVa's rebound margin/game	+6.2 (34.1-27.9)
UVa's assists/game	12.9 (219)
UVa's turnovers/game	10.8 (183)
UVa's points/game	66.3 (1127)
Opponent's FG percentage	37.5 (317-846)
Opponent's points/game	49.8 (847)
Opponent's turnovers/game	13.0 (221)
Opponent's FT attempts/game	13.8 (234)

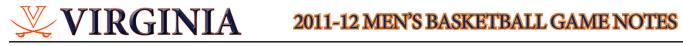
VIRGINIA IN ITS 3 LOSSES:

UVa's FG percentage	
UVa's FT percentage	
UVa's 3FG percentage	
UVa's offensive rebounds /game	
UVa's rebounds/game	
UVa's rebound margin/game	+3.3 (32.3-29.0)
UVa's assists/game	
UVa's turnovers/game	
UVa's points/game	
Opponent's FG percentage	
Opponent's 3FG percentage	
Opponent's points./game	55.0 (165)
Opponent's turnovers/game	
Opponent's FT attempts/game	

ADDITIONAL TEAM INFORMATION ... Largest halftime lead:

Largest halftime lead: Largest halftime deficit: Largest halftime deficit overcome in a victory: Largest halftime lead surrendered in a loss: Largest deficit overcome in a victory:

Largest lead surrendered in a loss: Largest deficit at any time: Largest lead at any time: Most consecutive points scored: Most consecutive points allowed: 19 vs. Longwood (43-24) 6 vs. TCU (23-29) 2 at Oregon (28-30), at Seattle (36-38) 4 at Duke (32-28) 8 at Seattle (trailed 24-32 @ 5:13, 1st Half) 8 vs. Towson (trailed 2-10 @ 14:36, 1st Half) 6 at Duke (led 21-15 @ 5:17, 1st Half) 11 vs. TCU (trailed 17-28 @ 1:56, 1st Half) 40 vs. South Carolina State (led 75-35 @ 0:47, 2nd Half) 24 vs. South Carolina State 14 vs. TCU



VIRGINIA'S LEADING PERFORMERS IN 2011-12 ...

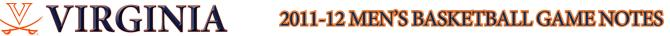
OPPONENT	SCORE	POINTS	REBOUNDS	ASSISTS
South Carolina State	W 75-38	KT Harrell (13)	Mike Scott (15)	Malcolm Brogdon (4)
Winthrop	W 69-48	Joe Harris (13) Mike Scott (18)	Mike Scott (8)	Joe Harris (4) KT Harrell (4)
vs. TCU	L 55-57	Joe Harris (13) Mike Scott (13)	Mike Scott (8)	Jontel Evans (3) Joe Harris (3)
vs. Drexel	W 49-35	Mike Scott (21)	Mike Scott (10)	Three tied (2)
vs. Drake	W 60-52	Joe Harris (18)	Mike Scott (9)	Three tied (2)
Green Bay	W 68-42	Mike Scott (15)	Mike Scott (10)	Jontel Evans (5)
#14 Michigan	W 70-58	Mike Scott (18) Joe Harris (18)	Mike Scott (11)	Sammy Zeglinski (6)
Longwood	W 86-53	Mike Scott (20)	Mike Scott (9) Akil Mitchell (9)	Sammy Zeglinski (7)
George Mason	W 68-48	Sammy Zeglinski (18)	Assane Sene (5) Akil Mitchell (5)	Jontel Evans (4)
at Oregon	W 67-54	Mike Scott (17)	Mike Scott (13)	Jontel Evans (5)
at Seattle	W 83-77	Mike Scott (33)	Mike Scott (14)	Malcolm Brogdon (3) Sammy Zeglinski (3)
Md-Eastern Shore	W 69-42	Mike Scott (17)	Akil Mitchell (9)	Sammy Zeglinski (6)
Towson	W 57-50	Sammy Zeglinski (20)	Joe Harris (7)	Jontel Evans (5)
at LSU	W 57-52	Sammy Zeglinski (17)	Mike Scott (9)	Jontel Evans (5)
Miami	W 52-51	Mike Scott (23)	Mike Scott (8)	Jontel Evans (4)
at #8 Duke	L 58-61	Mike Scott (23)	Mike Scott (9)	Jontel Evans (6)
at Georgia Tech	W 70-38	Mike Scott (18)	Mike Scott (7) Akil Mitchell (7)	Jontel Evans (5)
Virginia Tech	L 45-47	Three tied (10)	Joe Harris (7) Sammy Zeglinski (7)	Four tied (1)
Boston College	W 66-49	Mike Scott (18)	Malcolm Brogdon (7)	Jontel Evans (6)
at NC State	W 61-60	Mike Scott (18)	Mike Scott (5) Joe Harris (5)	Sammy Zeglinski (3)

LED VIRGINIA IN...

SCORING						
	'12	'11	'10	'09	'08	Career
Scott	15	4	9	2	-	30
Harris	5	6				11
Zeglinski	3	2	1	1	-	7
Harrell	1	5				6
Sene	-	2	-	-		2
Evans	1	-				1

REBOUNDING							
	'12	'11	'10	'09	'08	Career	
Scott	15	9	20	13	8	65	
Sene	1	12	3	5		21	
Harris	3	6				9	
Zeglinski	1	-	6	1	-	8	
Akil Mitchell	4	2				6	
Brogdon	1					1	
Harrell	-	1				1	
Evans	-	-	1			1	

ASSISTS						
	'12	'11	'10	'09	'08	Career
Zeglinski	6	11	11	13	-	41
Evans	11	19	7			37
Scott	2	-	2	3	-	7
Harris	4	2				6
Brogdon	4					4
Akil Mitchell	2	1				3
Harrell	1	1				2



TEAM STAT BREAKDOWN ...

Scoring Opp FG%	64.2	58.7	66.6						
	50 6		00.0	65.9	62.2	66.3	52.7	57.3	60.0
FG%	50.6	51.0	50.4	47.8	54.0	49.8	55.0	52.0	51.0
	.456	.424	.471	.462	.449	.472	.367	.430	.433
Орр	.388	.401	.382	.375	.403	.375	.473	.417	.412
3FG%	.340	.286	.362	.335	.348	.361	.222	.308	.282
Орр	.262	.250	.268	.291	.228	.252	.326	.292	.241
3s/Game	5.0	4.0	5.4	5.5	4.4	5.3	3.3	4.0	4.0
Орр	4.3	4.2	4.3	4.6	3.8	4.1	5.0	4.7	4.0
FT%	.726	.706	.732	.708	.747	.737	.667	.717	.720
Орр	.610	.557	.635	.615	.606	.611	.605	.595	.520
FTs/Game	14.5	10.0	16.4	13.9	15.1	14.6	13.3	12.7	10.8
Орр	8.5	8.2	8.6	7.5	9.6	8.4	8.7	7.3	7.8
FTA/Game	19.9	14.2	22.4	19.6	20.2	19.9	20.0	17.7	15.0
Орр	13.9	14.7	13.5	12.3	15.8	13.8	14.3	12.3	15.0
Rebs	33.8	33.7	33.9	35.3	32.1	34.1	32.3	29.7	33.8
Орр	28.1	30.3	27.1	26.6	29.8	27.9	29.0	31.0	29.0
Off Rebs	9.3	10.2	8.9	9.7	8.8	8.8	12.3	7.7	10.0
Орр	7.8	8.3	7.5	6.2	9.7	8.1	5.7	8.3	7.4
Asst/Game	12.5	11.3	13.0	13.5	11.2	12.9	10.3	9.3	11.6
Орр	7.3	8.3	6.9	6.1	8.8	6.9	9.7	10.0	9.0
TO/Game	11.2	9.2	12.0	10.5	12.0	10.8	13.3	10.3	9.6
Орр	13.3	11.3	14.1	13.7	12.8	13.0	15.0	13.0	11.2
Asst/TO	1.12	1.24	1.08	1.30	0.94	1.20	0.78	0.90	1.21
Орр	0.55	0.74	0.48	0.44	0.69	0.53	0.64	0.77	0.80
Blk/Game	2.7	2.0	3.0	3.5	1.8	3.0	1.0	1.7	2.2
Орр	2.4	3.2	2.0	2.3	2.4	2.3	2.7	2.7	3.6
Stl/Game	6.6	5.3	7.1	7.1	5.9	6.8	5.3	6.7	5.4
Орр	5.6	5.3	5.7	5.3	6.0	5.9	3.7	6.7	5.6

2011-12 Virginia Basketball Virginia Season Schedule/Results & Leaders (as of Jan 28, 2012) All games

RECORD:	OVERALL	HOME		AWAY	NEUTRAL	
ALL GAMES	17-3	10-1		5-1	2-1	
CONFERENCE		2-1		2-1	0-0	
NON-CONFER	RENCE 13-1	8-0		3-0	2-1	
Date	Opponent		Score	Att.	High Points	High Rebounds
11/13/11	SOUTH CAROLINA STATE	W	75-38	8954	(13)Joe Harris	(15)Mike Scott
					(13)KT Harrell	
11/15/11	WINTHROP	W	69-48	7983	(18)Mike Scott	(8)Mike Scott
11/18/11	#vs TCU		55-57	L	(13)Mike Scott	(8)Mike Scott
					(13)Joe Harris	
11/19/11	#vs Drexel	W	49-35		(21)Mike Scott	(10)Mike Scott
11/21/11	#vs Drake	W	60-52	2322	(18)Joe Harris	(9)Mike Scott
11/25/11	GREEN BAY	W	68-42	9113	(15)Mike Scott	(10)Mike Scott
11/29/11	MICHIGAN	W	70-58	10564	(18)Mike Scott	(11)Mike Scott
					(18)Joe Harris	
12/03/11	LONGWOOD	W	86-53	8352	(20)Mike Scott	(9)Mike Scott
						(9)Akil Mitchell
12/06/11	GEORGE MASON	W	68-48	8954	(18)Sammy Zeglinski	(5)Assane Sene
						(5)Akil Mitchell
12/18/11	at Oregon	W	67-54	8750	(17)Mike Scott	(13)Mike Scott
12/21/11	at Seattle University	W	83-77	3541	(33)Mike Scott	(14)Mike Scott
12/27/11	MD-EASTERN SHORE	W	69-42	8661	(17)Mike Scott	(9)Akil Mitchell
12/30/11	TOWSON	W	57-50	8751	(20)Sammy Zeglinski	(7)Joe Harris
01/02/12	at LSU	W	57-52	8810	(17)Sammy Zeglinski	(9)Mike Scott
01/07/12	*MIAMI	W	52-51	11283	(23)Mike Scott	(8)Mike Scott
01-12-12	*at Duke		58-61	L 9314	(23)Mike Scott	(9)Mike Scott
1/19/12	*at Georgia Tech	W	70-38	5885	(18)Mike Scott	(7)Mike Scott
						(7)Akil Mitchell
01/22/12	*VIRGINIA TECH		45-47	L 14021	(10)Jontel Evans	(7)Sammy Zeglinski
					(10)Joe Harris	(7)Joe Harris
					(10)Mike Scott	
01/26/12	*BOSTON COLLEGE	W	66-49	9827	(18)Mike Scott	(7)Malcolm Brogdon
01/28/12	*at NC State	W	61-60	17027	(18)Mike Scott	(5)Joe Harris
						(5)Mike Scott

* = Conference game# - Paradise Jam (St. Thomas, USVI)

Attendance Summary	Games	Attend	Avg/Game
Home	11	106463	9678
Away	6	53327	8888
Neutral	3	2322	774
Total	20	162112	8106

2011-12 Virginia Basketball Virginia Points-Rebounds-Assists (as of Jan 28, 2012) All games

				00	01	02	05	12	13	21
Opponent	Date	Score	В	Rowman,do	EVANS, JONT	JESPERSON,	SENE,ASSAN	HARRIS, JOE	ZEGLINSKI,	MITCHELL,A
SOUTH CAROLINA STATE	11/13/11	75-38	W	3-1-0	8-3-3	DNP	7-5-0	13-6-4	DNP	0-0-0
WINTHROP	11/15/11	69-48	W	0-0-0	17-2-1	DNP	10-3-0	6-2-2	DNP	DNP
vs TCU	11/18/11	55-57	L	DNP	3-2-3	DNP	5-4-0	13-6-3	6-0-1	DNP
vs Drexel	11/19/11	49-35	W	DNP	0-2-2	DNP	4-5-1	12-1-1	8-5-0	DNP
vs Drake	11/21/11	60-52	W	DNP	1-0-1	DNP	7-1-0	18-1-2	4-3-1	DNP
GREEN BAY	11/25/11	68-42	W	0-0-0	7-0-5	DNP	8-4-0	8-6-1	2-1-1	DNP
MICHIGAN	11/29/11	70-58	W	DNP	7-2-4	DNP	0-4-1	18-7-0	11-1-6	DNP
LONGWOOD	12/03/11	86-53	W	2-0-1	4-1-4	DNP	9-5-0	13-1-1	14-5-7	0-0-0
GEORGE MASON	12/06/11	68-48	W	DNP	11-3-4	DNP	5-5-1	11-4-2	18-2-1	DNP
at Oregon	12/18/11	67-54	W	DNP	12-4-5	DNP	4-5-1	15-5-0	9-3-4	DNP
at Seattle University	12/21/11	83-77	W	DNP	8-2-2	DNP	3-3-0	14-1-2	11-3-3	DNP
MD-EASTERN SHORE	12/27/11	69-42	W	3-0-0	2-2-4	5-0-0	4-3-1	10-2-3	3-2-6	DNP
TOWSON	12/30/11	57-50	W	DNP	0-0-5	0-0-0	3-5-0	17-7-0	20-5-2	DNP
at LSU	01/02/12	57-52	W	DNP	4-2-5	0-0-0	4-2-1	14-5-2	17-2-1	DNP
MIAMI	01/07/12	52-51	W	DNP	6-2-4	2-0-0	3-2-0	3-2-0	6-2-2	DNP
at Duke	01-12-12	58-61	L	DNP	0-1-6	2-0-0	6-4-0	14-5-2	0-3-5	DNP
at Georgia Tech	1/19/12	70-38	W	1-3-1	6-5-5	6-2-0	2-3-0	16-5-3	10-3-1	DNP
VIRGINIA TECH	01/22/12	45-47	L	DNP	10-2-0	0-0-0	DNP	10-7-1	5-7-1	DNP
BOSTON COLLEGE	01/26/12	66-49	W	0-0-0	10-1-6	0-1-0	DNP	8-5-1	8-3-2	DNP
at NC State	01/28/12	61-60	W	DNP	5-2-1	0-1-1	DNP	12-5-1	12-4-3	DNP
				22	23	25	30	31	32	
Opponent	Date	Score	В	22 ROGDON,MA	23 SCOTT,MIKE	25 MITCHELL,A	30 ROGERS,THO	31 VOZENILEK,	32 ATKINS,DAR	
	Date 11/13/11	Score 75-38	B							
				ROGDON,MA	SCOTT,MIKE	MITCHELL,A	ROGERS,THO	VOZENILEK,	ATKINS,DAR	
SOUTH CAROLINA STATE	11/13/11	75-38	W	ROGDON,MA 9-2-4	SCOTT,MIKE 8-15-2	MITCHELL,A 8-2-0	ROGERS,THO 0-0-1	VOZENILEK, 0-0-0	Atkins,dar DNP	
SOUTH CAROLINA STATE WINTHROP	11/13/11 11/15/11	75-38 69-48	W W	ROGDON,MA 9-2-4 8-3-3	SCOTT,MIKE 8-15-2 18-8-0	MITCHELL,A 8-2-0 2-7-3	ROGERS,THO 0-0-1 DNP	VOZENILEK, 0-0-0 DNP	Atkins,dar DNP DNP	
SOUTH CAROLINA STATE WINTHROP vs TCU	11/13/11 11/15/11 11/18/11	75-38 69-48 55-57	W W L	ROGDON,MA 9-2-4 8-3-3 6-1-0	SCOTT,MIKE 8-15-2 18-8-0 13-8-2	MITCHELL,A 8-2-0 2-7-3 0-2-1	ROGERS,THO 0-0-1 DNP DNP	VOZENILEK, 0-0-0 DNP DNP	ATKINS,DAR DNP DNP DNP	
SOUTH CAROLINA STATE WINTHROP vs TCU vs Drexel	11/13/11 11/15/11 11/18/11 11/19/11	75-38 69-48 55-57 49-35	W W L W	ROGDON,MA 9-2-4 8-3-3 6-1-0 2-3-0	SCOTT,MIKE 8-15-2 18-8-0 13-8-2 21-10-2	MITCHELL,A 8-2-0 2-7-3 0-2-1 0-0-2	ROGERS,THO 0-0-1 DNP DNP DNP	VOZENILEK, 0-0-0 DNP DNP DNP	ATKINS,DAR DNP DNP DNP DNP DNP	
SOUTH CAROLINA STATE WINTHROP vs TCU vs Drexel vs Drake	11/13/11 11/15/11 11/18/11 11/19/11 11/21/11	75-38 69-48 55-57 49-35 60-52	W W L W W	ROGDON,MA 9-2-4 8-3-3 6-1-0 2-3-0 8-5-2	SCOTT,MIKE 8-15-2 18-8-0 13-8-2 21-10-2 14-9-2	MITCHELL,A 8-2-0 2-7-3 0-2-1 0-0-2 6-3-0	ROGERS,THO 0-0-1 DNP DNP DNP DNP	VOZENILEK, 0-0-0 DNP DNP DNP DNP	ATKINS,DAR DNP DNP DNP DNP DNP DNP	
SOUTH CAROLINA STATE WINTHROP vs TCU vs Drexel vs Drake GREEN BAY	11/13/11 11/15/11 11/18/11 11/19/11 11/21/11 11/25/11	75-38 69-48 55-57 49-35 60-52 68-42	W L W W	ROGDON,MA 9-2-4 8-3-3 6-1-0 2-3-0 8-5-2 2-4-3	SCOTT,MIKE 8-15-2 18-8-0 13-8-2 21-10-2 14-9-2 15-10-0	MITCHELL,A 8-2-0 2-7-3 0-2-1 0-0-2 6-3-0 8-5-0	ROGERS,THO 0-0-1 DNP DNP DNP DNP ONP ONP ONP ONP ONP	VOZENILEK, 0-0-0 DNP DNP DNP DNP 1-0-0	ATKINS,DAR DNP DNP DNP DNP DNP DNP 2.300	
SOUTH CAROLINA STATE WINTHROP vs TCU vs Drexel vs Drake GREEN BAY MICHIGAN	11/13/11 11/15/11 11/18/11 11/19/11 11/21/11 11/25/11 11/29/11	75-38 69-48 55-57 49-35 60-52 68-42 70-58	W L W W W	ROGDON,MA 9-2-4 8-3-3 6-1-0 2-3-0 8-5-2 2-4-3 16-5-1	SCOTT,MIKE 8-15-2 18-8-0 13-8-2 21-10-2 14-9-2 15-10-0 18-11-3	MITCHELL,A 8-2-0 2-7-3 0-2-1 0-0-2 6-3-0 8-5-0 0-2-1	ROGERS,THO 0-0-1 DNP DNP DNP ONP DNP	VOZENILEK, 0-0-0 DNP DNP DNP DNP 1-0-0 DNP	ATKINS,DAR DNP DNP DNP DNP DNP 2-3-0 0-1-0	
SOUTH CAROLINA STATE WINTHROP vs TCU vs Drexel vs Drake GREEN BAY MICHIGAN LONGWOOD GEORGE MASON	11/13/11 11/15/11 11/18/11 11/19/11 11/21/11 11/25/11 11/29/11 12/03/11	75-38 69-48 55-57 49-35 60-52 68-42 70-58 86-53	W W W W W W	ROGDON,MA 9-2-4 8-3-3 6-1-0 2-3-0 8-5-2 2-4-3 16-5-1 6-3-2	SCOTT,MIKE 8-15-2 18-8-0 13-8-2 21-10-2 14-9-2 15-10-0 18-11-3 20-9-4	MITCHELL,A 8-2-0 2-7-3 0-2-1 0-0-2 6-3-0 8-5-0 0-2-1 5-9-0	ROGERS,THO 0-0-1 DNP DNP DNP ONP DNP DNP DNP O-1-0 DNP O-0-0	VOZENILEK, 0-0-0 DNP DNP DNP DNP 1-0-0 DNP 0-0-0	ATKINS,DAR DNP DNP DNP DNP 2-3-0 0-1-0 8-5-0	
SOUTH CAROLINA STATE WINTHROP vs TCU vs Drexel vs Drake GREEN BAY MICHIGAN LONGWOOD	11/13/11 11/15/11 11/18/11 11/19/11 11/21/11 11/25/11 11/29/11 12/03/11 12/06/11	75-38 69-48 55-57 49-35 60-52 68-42 70-58 86-53 68-48	W W W W W W W	ROGDON,MA 9-2-4 8-3-3 6-1-0 2-3-0 8-5-2 2-4-3 16-5-1 6-3-2 7-1-0	SCOTT,MIKE 8-15-2 18-8-0 13-8-2 21-10-2 14-9-2 15-10-0 18-11-3 20-9-4 11-2-1	MITCHELL,A 8-2-0 2-7-3 0-2-1 0-0-2 6-3-0 8-5-0 0-2-1 5-9-0 4-5-1	ROGERS,THO 0-0-1 DNP DNP DNP DNP DNP O-1-0 DNP O-0-0 DNP	VOZENILEK, 0-0-0 DNP DNP DNP DNP DNP ONP 0-0-0 DNP 0-0-0 DNP	ATKINS,DAR DNP DNP DNP DNP 2-3-0 0-1-0 8-5-0 0-0-0	
SOUTH CAROLINA STATE WINTHROP vs TCU vs Drexel vs Drake GREEN BAY MICHIGAN LONGWOOD GEORGE MASON at Oregon	11/13/11 11/15/11 11/18/11 11/19/11 11/21/11 11/25/11 11/29/11 12/03/11 12/06/11 12/18/11	75-38 69-48 55-57 49-35 60-52 68-42 70-58 86-53 68-48 67-54	W W W W W W W W	ROGDON,MA 9-2-4 8-3-3 6-1-0 2-3-0 8-5-2 2-4-3 16-5-1 6-3-2 7-1-0 9-6-1	SCOTT,MIKE 8-15-2 18-8-0 13-8-2 21-10-2 14-9-2 15-10-0 18-11-3 20-9-4 11-2-1 17-13-1	MITCHELL,A 8-2-0 2-7-3 0-2-1 0-0-2 6-3-0 8-5-0 0-2-1 5-9-0 4-5-1 1-1-0	ROGERS,THO 0-0-1 DNP DNP DNP DNP DNP O-1-0 DNP O-0-0 DNP DNP	VOZENILEK, 0-0-0 DNP	ATKINS,DAR DNP DNP DNP DNP DNP 2-3-0 0-1-0 8-5-0 0-0-0 0-1-0	
SOUTH CAROLINA STATE WINTHROP vs TCU vs Drexel vs Drake GREEN BAY MICHIGAN LONGWOOD GEORGE MASON at Oregon at Seattle University	11/13/11 11/15/11 11/18/11 11/21/11 11/21/11 11/25/11 11/29/11 12/03/11 12/06/11 12/18/11 12/21/11	75-38 69-48 55-57 49-35 60-52 68-42 70-58 86-53 68-48 67-54 83-77	W W W W W W W W W W W	ROGDON,MA 9-2-4 8-3-3 6-1-0 2-3-0 8-5-2 2-4-3 16-5-1 6-3-2 7-1-0 9-6-1 10-0-3	SCOTT,MIKE 8-15-2 18-8-0 13-8-2 21-10-2 14-9-2 15-10-0 18-11-3 20-9-4 11-2-1 17-13-1 33-14-2	MITCHELL,A 8-2-0 2-7-3 0-2-1 0-0-2 6-3-0 8-5-0 0-2-1 5-9-0 4-5-1 1-1-0 1-0-0	ROGERS,THO 0-0-1 DNP DNP DNP O-1-0 DNP 0-1-0 DNP	VOZENILEK, 0-0-0 DNP	ATKINS,DAR DNP DNP DNP DNP DNP 2-3-0 0-1-0 8-5-0 0-0-0 0-1-0 3-3-0	
SOUTH CAROLINA STATE WINTHROP vs TCU vs Drexel vs Drake GREEN BAY MICHIGAN LONGWOOD GEORGE MASON at Oregon at Seattle University MD-EASTERN SHORE	11/13/11 11/15/11 11/18/11 11/19/11 11/21/11 11/25/11 11/29/11 12/03/11 12/06/11 12/18/11 12/21/11 12/27/11	75-38 69-48 55-57 49-35 60-52 68-42 70-58 86-53 68-48 67-54 83-77 69-42 57-50	W W W W W W W W W W W	ROGDON,MA 9-2-4 8-3-3 6-1-0 2-3-0 8-5-2 2-4-3 16-5-1 6-3-2 7-1-0 9-6-1 10-0-3 3-4-4	SCOTT,MIKE 8-15-2 18-8-0 13-8-2 21-10-2 14-9-2 15-10-0 18-11-3 20-9-4 11-2-1 17-13-1 33-14-2 17-6-2	MITCHELL,A 8-2-0 2-7-3 0-2-1 6-3-0 8-5-0 0-2-1 5-9-0 4-5-1 1-1-0 1-0-0 9-9-1	ROGERS,THO 0-0-1 DNP ONP	VOZENILEK, 0-0-0 DNP DNP DNP DNP ONP DNP ONP DNP ONP DNP ONP ONP ONP ONP	ATKINS,DAR DNP DNP DNP DNP 2-3-0 0-1-0 8-5-0 0-0-0 0-1-0 3-3-0 13-7-1	
SOUTH CAROLINA STATE WINTHROP vs TCU vs Drexel vs Drake GREEN BAY MICHIGAN LONGWOOD GEORGE MASON at Oregon at Seattle University MD-EASTERN SHORE TOWSON	11/13/11 11/15/11 11/18/11 11/19/11 11/21/11 11/25/11 11/29/11 12/03/11 12/06/11 12/18/11 12/21/11 12/27/11 12/27/11	75-38 69-48 55-57 49-35 60-52 68-42 70-58 86-53 68-48 67-54 83-77 69-42 57-50	W W L W W W W W W W W W	ROGDON,MA 9-2-4 8-3-3 6-1-0 2-3-0 8-5-2 2-4-3 16-5-1 6-3-2 7-1-0 9-6-1 10-0-3 3-4-4 9-5-1	SCOTT,MIKE 8-15-2 18-8-0 13-8-2 21-10-2 14-9-2 15-10-0 18-11-3 20-9-4 11-2-1 33-14-2 17-6-2 7-2-1	MITCHELL,A 8-2-0 2-7-3 0-2-1 6-3-0 8-5-0 0-2-1 5-9-0 4-5-1 5-9-0 1-1-0 1-0-0 9-9-1 1-3-0	ROGERS,THO 0-0-1 DNP DNP DNP DNP O-1-0 DNP O-0-0 DNP DNP ONP O-0-0 DNP ONP ONP DNP	VOZENILEK, 0-0-0 DNP DNP DNP DNP 0-0-0 DNP	ATKINS,DAR DNP DNP DNP DNP 2-3-0 0-1-0 8-5-0 0.0-0 0.0-0 0.1-0 3-3-0 13-7-1 0.2-0	
SOUTH CAROLINA STATE WINTHROP vs TCU vs Drexel vs Drake GREEN BAY MICHIGAN LONGWOOD GEORGE MASON at Oregon at Seattle University MD-EASTERN SHORE TOWSON at LSU	11/13/11 11/15/11 11/18/11 11/19/11 11/21/11 11/25/11 11/29/11 12/03/11 12/06/11 12/18/11 12/21/11 12/27/11 12/27/11 12/30/11 01/02/12	75-38 69-48 55-57 49-35 60-52 68-42 70-58 86-53 68-48 67-54 83-77 69-42 57-50 57-52	W W L W W W W W W W W W W	ROGDON,MA 9-2-4 8-3-3 6-1-0 2-3-0 8-5-2 2-4-3 16-5-1 6-3-2 7-1-0 9-6-1 10-0-3 3-4-4 9-5-1 2-2-0 5-4-2	SCOTT,MIKE 8-15-2 18-8-0 13-8-2 21-10-2 14-9-2 15-10-0 18-11-3 20-9-4 11-2-1 17-13-1 33-14-2 17-6-2 7-2-1 12-9-2	MITCHELL,A 8-2-0 2-7-3 0-2-1 6-3-0 8-5-0 0-2-1 5-9-0 4-5-1 1-1-0 1-0-0 9-9-1 1-3-0 4-2-0 0-7-1	ROGERS,THO 0-0-1 DNP DNP DNP DNP O-1-0 DNP O-0-0 DNP DNP O-0-0 DNP ONP DNP	VOZENILEK, 0-0-0 DNP O-0-0 DNP	ATKINS,DAR DNP DNP DNP DNP 2-3-0 0-1-0 8-5-0 0-0-0 0-1-0 3-3-0 13-7-1 0-2-0 0-1-0	
SOUTH CAROLINA STATE WINTHROP vs TCU vs Drexel vs Drake GREEN BAY MICHIGAN LONGWOOD GEORGE MASON at Oregon at Seattle University MD-EASTERN SHORE TOWSON at LSU MIAMI at Duke	11/13/11 11/15/11 11/18/11 11/19/11 11/21/11 11/25/11 11/29/11 12/03/11 12/06/11 12/18/11 12/21/11 12/27/11 12/30/11 01/02/12 01/07/12 01-12-12	75-38 69-48 55-57 49-35 60-52 68-42 70-58 86-53 68-48 67-54 83-77 69-42 57-50 57-52 52-51 58-61	W W W W W W W W W W W W W W U L	ROGDON,MA 9-2-4 8-3-3 6-1-0 2-3-0 8-5-2 2-4-3 16-5-1 6-3-2 7-1-0 9-6-1 10-0-3 3-4-4 9-5-1 2-2-0 5-4-2 5-2-0	SCOTT,MIKE 8-15-2 18-8-0 13-8-2 21-10-2 14-9-2 15-10-0 18-11-3 20-9-4 11-2-1 17-13-1 33-14-2 17-6-2 7-2-1 12-9-2 23-8-1 23-9-1	MITCHELL,A 8-2-0 2-7-3 0-2-1 0-0-2 6-3-0 8-5-0 0-2-1 5-9-0 4-5-1 1-1-0 1-0-0 9-9-1 1-3-0 4-2-0 0-7-1 6-6-2	ROGERS,THO 0-0-1 DNP	VOZENILEK, 0-0-0 DNP O-0-0 DNP DNP	ATKINS,DAR DNP DNP DNP DNP 2-3-0 0-1-0 8-5-0 0-0-0 0-1-0 3-3-0 13-7-1 0-2-0 0-1-0 4-3-0	
SOUTH CAROLINA STATE WINTHROP vs TCU vs Drexel vs Drake GREEN BAY MICHIGAN LONGWOOD GEORGE MASON at Oregon at Seattle University MD-EASTERN SHORE TOWSON at LSU MIAMI at Duke at Georgia Tech	11/13/11 11/15/11 11/18/11 11/21/11 11/21/11 11/25/11 11/29/11 12/03/11 12/06/11 12/18/11 12/27/11 12/27/11 12/30/11 01/02/12 01/07/12 01-12-12 1/19/12	75-38 69-48 55-57 49-35 60-52 68-42 70-58 86-53 68-48 67-54 83-77 69-42 57-50 57-52 52-51 58-61 70-38	W W W W W W W W W W W W W W W	ROGDON,MA 9-2-4 8-3-3 6-1-0 2-3-0 8-5-2 2-4-3 16-5-1 6-3-2 7-1-0 9-6-1 10-0-3 3-4-4 9-5-1 2-2-0 5-4-2 5-2-0 3-3-1	SCOTT,MIKE 8-15-2 18-8-0 13-8-2 21-10-2 14-9-2 15-10-0 18-11-3 20-9-4 11-2-1 17-13-1 33-14-2 17-6-2 7-2-1 12-9-2 23-8-1 23-9-1 18-7-2	MITCHELL,A 8-2-0 2-7-3 0-2-1 0-0-2 6-3-0 8-5-0 0-2-1 5-9-0 4-5-1 1-1-0 1-0-0 9-9-1 1-3-0 4-2-0 0-7-1 6-6-2 4-7-0	ROGERS,THO 0-0-1 DNP DNP <	VOZENILEK, 0-0-0 DNP O-0-0 DNP DNP DNP DNP DNP DNP ONP DNP ONP	ATKINS,DAR DNP DNP DNP DNP DNP 0.1-0 8-5-0 0-1-0 3-3-0 13-7-1 0-2-0 0-1-0 4-3-0 2-4-0 4-2-1	
SOUTH CAROLINA STATE WINTHROP vs TCU vs Drexel vs Drake GREEN BAY MICHIGAN LONGWOOD GEORGE MASON at Oregon at Seattle University MD-EASTERN SHORE TOWSON at LSU MIAMI at Duke at Georgia Tech VIRGINIA TECH	11/13/11 11/15/11 11/18/11 11/19/11 11/21/11 11/25/11 11/29/11 12/03/11 12/06/11 12/18/11 12/21/11 12/27/11 12/30/11 01/02/12 01/07/12 01-12-12 1/19/12 01/22/12	75-38 69-48 55-57 49-35 60-52 68-42 70-58 86-53 68-48 67-54 83-77 69-42 57-50 57-52 52-51 58-61 70-38 45-47	W W W W W W W W W W W W W U U U U	ROGDON,MA 9-2-4 8-3-3 6-1-0 2-3-0 8-5-2 2-4-3 16-5-1 6-3-2 7-1-0 9-6-1 10-0-3 3-4-4 9-5-1 2-2-0 5-4-2 5-2-0 3-3-1 8-2-1	SCOTT,MIKE 8-15-2 18-8-0 13-8-2 21-10-2 14-9-2 15-10-0 18-11-3 20-9-4 11-2-1 17-13-1 33-14-2 17-6-2 7-2-1 12-9-2 23-8-1 23-9-1 18-7-2 10-6-0	MITCHELL,A 8-2-0 2-7-3 0-2-1 0-0-2 6-3-0 8-5-0 0-2-1 5-9-0 4-5-1 1-1-0 1-0-0 9-9-1 1-3-0 9-9-1 1-3-0 4-2-0 0-7-1 6-6-2 4-7-0 2-1-1	ROGERS,THO 0-0-1 DNP O-0-0 DNP	VOZENILEK, 0-0-0 DNP O-0-0 DNP DNP DNP DNP O-0-0 DNP O-0-0 DNP O-0-0 DNP	ATKINS,DAR DNP DNP DNP DNP 2-3-0 0-1-0 8-5-0 0-1-0 3-3-0 13-7-1 0-2-0 0-1-0 3-3-0 13-7-1 0-2-0 0-1-0 4-3-0 2-4-0 4-2-1 0-4-0	
SOUTH CAROLINA STATE WINTHROP vs TCU vs Drexel vs Drake GREEN BAY MICHIGAN LONGWOOD GEORGE MASON at Oregon at Seattle University MD-EASTERN SHORE TOWSON at LSU MIAMI at Duke at Georgia Tech	11/13/11 11/15/11 11/18/11 11/21/11 11/21/11 11/25/11 11/29/11 12/03/11 12/06/11 12/18/11 12/27/11 12/27/11 12/30/11 01/02/12 01/07/12 01-12-12 1/19/12	75-38 69-48 55-57 49-35 60-52 68-42 70-58 86-53 68-48 67-54 83-77 69-42 57-50 57-52 52-51 58-61 70-38	W W W W W W W W W W W W U U U U U	ROGDON,MA 9-2-4 8-3-3 6-1-0 2-3-0 8-5-2 2-4-3 16-5-1 6-3-2 7-1-0 9-6-1 10-0-3 3-4-4 9-5-1 2-2-0 5-4-2 5-2-0 3-3-1	SCOTT,MIKE 8-15-2 18-8-0 13-8-2 21-10-2 14-9-2 15-10-0 18-11-3 20-9-4 11-2-1 17-13-1 33-14-2 17-6-2 7-2-1 12-9-2 23-8-1 23-9-1 18-7-2	MITCHELL,A 8-2-0 2-7-3 0-2-1 0-0-2 6-3-0 8-5-0 0-2-1 5-9-0 4-5-1 1-1-0 1-0-0 9-9-1 1-3-0 4-2-0 0-7-1 6-6-2 4-7-0	ROGERS,THO 0-0-1 DNP DNP <	VOZENILEK, 0-0-0 DNP O-0-0 DNP DNP DNP DNP DNP DNP ONP DNP ONP	ATKINS,DAR DNP DNP DNP DNP DNP 0.1-0 8-5-0 0-1-0 3-3-0 13-7-1 0-2-0 0-1-0 4-3-0 2-4-0 4-2-1	

2011-12 Virginia Basketball Virginia Team Game-by-Game Comparison (as of Jan 28, 2012) All games

Opponent	1st	2nd	Score	Mar	Total FG	FG Pct	3-Pointers	3FG Pct	Free Throws	FT Pct	Rebo	unds	Assist	T/Over	Block	Steal	Fouls
SOUTH CAROLINA STATE	33/18	42/20	75-38	+37	25-51/13-51	.490/.255	8-19/3-16	.421/.188	17-23/9-20	.739/.450	44/29	+15	18/6	14/15	2/3	9/7	17/21
WINTHROP	25/22	44/26	69-48	+21	22-46/17-42	.478/.405	6-18/5-13	.333/.385	19-19/9-19	1000/.474	33/20	+13	13/5	9/10	3/2	2/3	16/18
TCU	23/29	32/28	55-57	(2)	15-40/19-43	.375/.442	6-15/5-13	.400/.385	19-29/14-17	.655/.824	28/30	(2)	11/8	19/21	1/0	7/3	18/23
Drexel	28/14	21/21	49-35	+14	14-39/14-54	.359/.259	3-12/3-21	.250/.143	18-21/4-6	.857/.667	31/37	(6)	9/6	8/14	4/2	5/4	16/20
Drake	26/15	34/37	60-52	+8	20-38/16-41	.526/.390	0-5/2-10	.000/.200	20-23/18-23	.870/.783	23/24	(1)	8/6	16/16	1/1	10/9	21/20
GREEN BAY	33/23	35/19	68-42	+26	23-45/15-50	.511/.300	2-8/2-11	.250/.182	20-29/10-12	.690/.833	37/26	+11	11/3	13/15	7/1	7/9	18/22
MICHIGAN	24/23	46/35	70-58	+12	22-53/22-50	.415/.440	9-25/10-22	.360/.455	17-22/4-7	.773/.571	36/26	+10	16/8	8/11	3/3	7/5	12/20
LONGWOOD	43/24	43/29	86-53	+33	29-56/20-53	.518/.377	6-19/3-19	.316/.158	22-34/10-13	.647/.769	44/23	+21	20/7	10/15	5/1	11/7	13/21
GEORGE MASON	33/22	35/26	68-48	+20	26-43/19-40	.605/.475	7-14/2-8	.500/.250	9-17/8-16	.529/.500	24/23	+1	10/6	14/20	7/1	10/8	17/17
Oregon	28/30	39/24	67-54	+13	25-55/23-54	.455/.426	6-15/3-15	.400/.200	11-13/5-14	.846/.357	39/25	+14	12/11	8/6	0/0	2/4	19/14
Seattle University	36/38	47/39	83-77	+6	26-47/29-63	.553/.460	4-11/8-22	.364/.364	27-38/11-15	.711/.733	31/32	(1)	12/11	14/14	2/1	5/11	17/29
MD-EASTERN SHORE	30/20	39/22	69-42	+27	30-60/15-54	.500/.278	6-20/4-18	.300/.222	3-6/8-9	.500/.889	41/29	+12	22/4	10/12	5/1	5/3	11/11
TOWSON	24/16	33/34	57-50	+7	16-46/20-45	.348/.444	7-19/5-18	.368/.278	18-26/5-10	.692/.500	32/29	+3	9/5	10/13	2/6	7/2	12/20
LSU	26/26	31/26	57-52	+5	21-47/21-48	.447/.438	6-10/5-18	.600/.278	9-13/5-8	.692/.625	32/26	+6	11/10	15/16	0/6	12/5	14/16
MIAMI	26/17	26/34	52-51	+1	21-55/18-51	.382/.353	4-13/5-17	.308/.294	6-10/10-13	.600/.769	33/37	(4)	10/5	7/12	1/1	5/4	15/14
Duke	32/28	26/33	58-61	(3)	24-61/24-46	.393/.522	3-16/5-20	.188/.250	7-9/8-19	.778/.421	35/30	+5	16/11	9/11	1/6	4/3	18/16
Georgia Tech	35/17	35/21	70-38	+32	28-58/14-48	.483/.292	5-16/1-15	.313/.067	9-13/9-19	.692/.474	45/22	+23	14/4	8/6	5/4	3/5	16/17
VIRGINIA TECH	19/23	26/24	45-47	(2)	15-46/19-42	.326/.452	1-14/5-13	.071/.385	14-22/4-7	.636/.571	34/27	+7	4/10	12/13	1/2	5/5	13/19
BOSTON COLLEGE	31/23	35/26	66-49	+17	27-53/18-45	.509/.400	4-10/7-20	.400/.350	8-8/6-9	1000/.667	30/24	+6	16/8	8/15	2/4	10/5	12/13
NC State	38/31	23/29	61-60	+1	19-43/23-57	.442/.404	7-15/2-15	.467/.133	16-23/12-21	.696/.571	25/42	(17)	8/12	11/11	2/2	5/10	14/17

Note: Game totals are displayed in the format TEAM/OPPONENT for each category

2011-12 Virginia Basketball Virginia Game-by-Game Highs (as of Jan 28, 2012) All games

Opponent	Date	Score	Points	Rebounds	Assists	Steals	Blocked shots
SOUTH CAROLINA STATE	11/13/11	75-38	13-KT Harrell Joe Harris	15-Mike Scott	4-Joe Harris Malcolm Brogdon	2-Doug Browman KT Harrell	1-Angus Mitchell Jontel Evans
WINTHROP	11/15/11	69-48	18-Mike Scott	8-Mike Scott	4-KT Harrell	1-Jontel Evans Malcolm Brogdon	1-Mike Scott Assane Sene Akil Mitchell
vs TCU	11/18/11	55-57	13-Joe Harris Mike Scott	8-Mike Scott	3-Jontel Evans Joe Harris	3-Mike Scott	1-KT Harrell
rs Drexel	11/19/11	49-35	21-Mike Scott	10-Mike Scott	2-Jontel Evans Akil Mitchell Mike Scott	2-Sammy Zeglinski	4-Assane Sene
s Drake	11/21/11	60-52	18-Joe Harris	9-Mike Scott	2-Malcolm Brogdon Mike Scott Joe Harris	3-Assane Sene Sammy Zeglinski	1-KT Harrell
GREEN BAY	11/25/11	68-42	15-Mike Scott	10-Mike Scott	5-Jontel Evans	2-Sammy Zeglinski	2-Malcolm Brogdon
AICHIGAN	11/29/11	70-58	18-Joe Harris Mike Scott	11-Mike Scott	6-Sammy Zeglinski	4-Joe Harris	1-Assane Sene Mike Scott Joe Harris
ONGWOOD	12/03/11	86-53	20-Mike Scott	9-Akil Mitchell Mike Scott	7-Sammy Zeglinski	3-Sammy Zeglinski Jontel Evans	3-Darion Atkins
GEORGE MASON	12/06/11	68-48	18-Sammy Zeglinski	5-Akil Mitchell Assane Sene	4-Jontel Evans	4-Sammy Zeglinski	4-Assane Sene
at Oregon	12/18/11	67-54	17-Mike Scott	13-Mike Scott	5-Jontel Evans	1-Joe Harris Jontel Evans	None
at Seattle University	12/21/11	83-77	33-Mike Scott	14-Mike Scott	3-Sammy Zeglinski Malcolm Brogdon	2-Jontel Evans Joe Harris	1-Mike Scott Assane Sene
MD-EASTERN SHORE	12/27/11	69-42	17-Mike Scott	9-Akil Mitchell	6-Sammy Zeglinski	4-Jontel Evans	2-Joe Harris Darion Atkins
TOWSON	12/30/11	57-50	20-Sammy Zeglinski	7-Joe Harris	5-Jontel Evans	2-Sammy Zeglinski	1-Assane Sene Akil Mitchell
at LSU	01/02/12	57-52	17-Sammy Zeglinski	9-Mike Scott	5-Jontel Evans	3-Sammy Zeglinski Jontel Evans	None
/IAMI	01/07/12	52-51	23-Mike Scott	8-Mike Scott	4-Jontel Evans	2-Jontel Evans	1-Darion Atkins
t Duke	01-12-12	58-61	23-Mike Scott	9-Mike Scott	6-Jontel Evans	2-Sammy Zeglinski	1-Darion Atkins
it Georgia Tech	1/19/12	70-38	18-Mike Scott	7-Akil Mitchell Mike Scott	5-Jontel Evans	2-Jontel Evans	2-Darion Atkins
/IRGINIA TECH	01/22/12	45-47	10-Mike Scott Joe Harris Jontel Evans	7-Joe Harris Sammy Zeglinski	1-Joe Harris Sammy Zeglinski Akil Mitchell Malcolm Brogdon	3-Jontel Evans	1-Joe Harris
BOSTON COLLEGE	01/26/12	66-49	18-Mike Scott	7-Malcolm Brogdon	6-Jontel Evans	4-Sammy Zeglinski	1-Mike Scott Akil Mitchell
at NC State	01/28/12	61-60	18-Mike Scott	5-Mike Scott Joe Harris	3-Sammy Zeglinski	1-Paul Jesperson Akil Mitchell Sammy Zeglinski Malcolm Brogdon Jontel Evans	1-Mike Scott Joe Harris

2011-12 Virginia Basketball Virginia Team Game-by-Game (as of Jan 28, 2012) All games

TEAM STATISTICS

			I	Tatal	I		1	F	1		Dahara	1 .	I							
	. .			Total		3-Point		Free th			Rebou									
Opponent	Date	Score		fg-fga	pct	3fg-fga	pct	ft-fta	pct	off	def	tot	avg	pf	а		blk	stl	pts	avg
SOUTH CAROLINA STAT	11/13/11	75-38	W	25-51	.490	8-19	.421	17-23	.739	10	34	44	44.0	17	18	14	2	9	75	75.0
WINTHROP	11/15/11	69-48	W	22-46	.478	6-18	.333	19-19	1.000	6	27	33	38.5	16	13	9	3	2	69	72.0
vs TCU	11/18/11	55-57	L	15-40	.375	6-15	.400	19-29	.655	9	19	28	35.0	18	11	19	1	7	55	66.3
vs Drexel	11/19/11	49-35	W	14-39	.359	3-12	.250	18-21	.857	5	26	31	34.0	16	9	8	4	5	49	62.0
vs Drake	11/21/11	60-52	W	20-38	.526	0-5	.000	20-23	.870	5	18	23	31.8	21	8	16	1	10	60	61.6
GREEN BAY	11/25/11	68-42	W	23-45	.511	2-8	.250	20-29	.690	9	28	37	32.7	18	11	13	7	7	68	62.7
MICHIGAN	11/29/11	70-58	W	22-53	.415	9-25	.360	17-22	.773	10	26	36	33.1	12	16	8	3	7	70	63.7
LONGWOOD	12/03/11	86-53	W	29-56	.518	6-19	.316	22-34	.647	13	31	44	34.5	13	20	10	5	11	86	66.5
GEORGE MASON	12/06/11	68-48	W	26-43	.605	7-14	.500	9-17	.529	6	18	24	33.3	17	10	14	7	10	68	66.7
at Oregon	12/18/11	67-54	W	25-55	.455	6-15	.400	11-13	.846	9	30	39	33.9	19	12	8	0	2	67	66.7
at Seattle University	12/21/11	83-77	W	26-47	.553	4-11	.364	27-38	.711	10	21	31	33.6	17	12	14	2	5	83	68.2
MD-EASTERN SHORE	12/27/11	69-42	W	30-60	.500	6-20	.300	3-6	.500	11	30	41	34.2	11	22	10	5	5	69	68.2
TOWSON	12/30/11	57-50	W	16-46	.348	7-19	.368	18-26	.692	13	19	32	34.1	12	9	10	2	7	57	67.4
at LSU	01/02/12	57-52	W	21-47	.447	6-10	.600	9-13	.692	9	23	32	33.9	14	11	15	0	12	57	66.6
MIAMI	01/07/12	52-51	W	21-55	.382	4-13	.308	6-10	.600	11	22	33	33.9	15	10	7	1	5	52	65.7
at Duke	01-12-12	58-61	L	24-61	.393	3-16	.188	7-9	.778	15	20	35	33.9	18	16	9	1	4	58	65.2
at Georgia Tech	1/19/12	70-38	W	28-58	.483	5-16	.313	9-13	.692	12	33	45	34.6	16	14	8	5	3	70	65.5
VIRGINIA TECH	01/22/12	45-47	L	15-46	.326	1-14	.071	14-22	.636	13	21	34	34.6	13	4	12	1	5	45	64.3
BOSTON COLLEGE	01/26/12	66-49	W	27-53	.509	4-10	.400	8-8	1.000	5	25	30	34.3	12	16	8	2	10	66	64.4
at NC State	01/28/12	61-60	W	19-43	.442	7-15	.467	16-23	.696	5	20	25	33.8	14	8	11	2	5	61	64.2
Virginia		1285		448-982	.456	100-294	.340	289-398	.726	186	491	677	33.8	309	250	223	54	131	1285	64.2
Opponents		1012		379-977	.388	85-324	.262	169-277	.610	155	406	561	28.1	368	146	266	47	112	1012	50.6

Games played: 20 Points/game: 64.2 FG Pct: 45.6 3FG Pct: 34.0 FT Pct: 72.6 Rebounds/game: 33.8 Assists/game: 12.5 Turnovers/game: 11.2 Assist/turnover ratio: 1.1 Steals/game: 6.6 Blocks/game: 2.7

2011-12 Virginia Basketball Virginia Overall Team Statistics (as of Jan 28, 2012) All games

TEAM STATISTICS	VA	OPP
SCORING	1285	1012
Points per game	64.2	50.6
Scoring margin	+13.7	-
FIELD GOALS-ATT	448-982	379-977
Field goal pct	.456	.388
3 POINT FG-ATT	100-294	85-324
3-point FG pct	.340	.262
3-pt FG made per game	5.0	4.3
FREE THROWS-ATT	289-398	169-277
Free throw pct	.726	.610
F-Throws made per game	14.5	8.5
REBOUNDS	677	561
Rebounds per game	33.8	28.1
Rebounding margin	+5.8	-
ASSISTS	250	146
Assists per game	12.5	7.3
TURNOVERS	223	266
Turnovers per game	11.2	13.3
Turnover margin	+2.2	-
Assist/turnover ratio	1.1	0.5
STEALS	131	112
Steals per game	6.6	5.6
BLOCKS	54	47
Blocks per game	2.7	2.4
WINNING STREAK	2	-
Home win streak	1	-
ATTENDANCE	106463	55649
Home games-Avg/Game	11-9678	6-8888
Neutral site-Avg/Game	-	3-774

Score by Periods	1st	2nd	Totals
Virginia	593	692	1285
Opponents	459	553	1012

2011-12 Virginia Basketball Virginia Combined Team Statistics (as of Jan 28, 2012) Conference games

	Ē	ECORD:			ov	ERA	LL	н	OME		Α	WAY			NEU	TRA	L	-				
		LL GAMES				4-2			2-1			2-1			-	-0						
		ONFERENC				4-2			2-1			2-1				-0						
	Ν	ION-CONFE	RENC	E		0-0			0-0			0-0			0	-0						
					Total		3-Poi	nt	F-Thro	w		Rebou	inds									
##	Player	gp-gs	min	avg	fg-fga	fg%	3fg-fga	3fg%	ft-fta	ft%	off	def	tot	avg	pf	dq	а	to	blk	stl	pts	avg
23	Mike Scott	6-6	199	33.2	42-83	.506	1-4	.250	25-31	.806	13	26	39	6.5	8	0	7	7	2	2	110	18.3
12	Joe Harris	6-6	176	29.3	24-50	.480	7-17	.412	8-13	.615	9	20	29	4.8	13	0	8	9	3	2	63	10.5
13	Sammy Zeglinsk	i 6-6	206	34.3	13-45	.289	10-33	.303	5-6	.833	1	21	22	3.7	12	0	14	11	0	7	41	6.8
01	Jontel Evans	6-6	180	30.0	16-45	.356	1-4	.250	4-11	.364	3	10	13	2.2	11	0	22	13	0	12	37	6.2
22	Malcolm Brogdor	n 6-0	141	23.5	13-36	.361	3-14	.214	5-7	.714	4	15	19	3.2	5	0	7	7	1	3	34	5.7
25	Akil Mitchell	6-3	115	19.2	11-24	.458	0-0	.000	4-5	.800	11	16	27	4.5	16	0	7	3	1	3	26	4.3
05	Assane Sene	3-3	60	20.0	4-6	.667	0-0	.000	3-4	.750	2	7	9	3.0	9	0	0	2	1	0	11	3.7
32	Darion Atkins	6-0	64	10.7	7-12	.583	0-0	.000	5-6	.833	8	9	17	2.8	10	0	1	0	4	2	19	3.2
02	Paul Jesperson	6-0	50	8.3	4-13	.308	2-11	.182	0-0	.000	0	4	4	0.7	4	0	1	3	0	1	10	1.7
00	Doug Browman	2-0	5	2.5	0-0	.000	0-0	.000	1-2	.500	1	2	3	1.5	0	0	1	0	0	0	1	0.5
30	Thomas Rogers	1-0	2	2.0	0-1	.000	0-1	.000	0-0	.000	0	1	1	1.0	0	0	0	0	0	0	0	0.0
31	Vozenilek,Rob	1-0	2	2.0	0-1	.000	0-0	.000	0-0	.000	0	0	0	0.0	0	0	0	0	0	0	0	0.0
	Team										9	10	19									
	Total	6	1200		134-316	.424	24-84	.286	60-85	.706	61	141	202	33.7	88	0	68	55	12	32	352	58.7
	Opponents	6	1200		116-289	.401	25-100	.250	49-88	.557	50	132	182	30.3	96	2	50	68	19	32	306	51.0
	AM STATISTICS			VA	OF				Date	Op	pone	ent							Scor	e		Att.
	ORING			352	30			*	01/07/12	ML	AMI						W		52-5	1	11	283
	oints per game			58.7	51	.0		*	01-12-12	at	Duke						L		58-6	1	93	314
	coring margin			-7.7		-			1/19/12			gia Te					W		70-3			885
	ELD GOALS-ATT		134-		116-28				01/22/12			IA TE					L		45-4			021
	ield goal pct			424	.4(01/26/12			N CO	LLEG	E			W		66-4			827
31	POINT FG-ATT			-84	25-10			*	01/28/12	at	NC S	tate					W		61-6	0	170	027

* = Conference game # - Paradise Jam (St. Thomas, USVI)

TILLD GUALS-ATT			134-310	110-207
Field goal pct			.424	.401
3 POINT FG-ATT			24-84	25-100
3-point FG pct			.286	.250
3-pt FG made per gam	е		4.0	4.2
FREE THROWS-ATT			60-85	49-88
Free throw pct			.706	.557
F-Throws made per ga	me		10.0	8.2
REBOUNDS			202	182
Rebounds per game			33.7	30.3
Rebounding margin			+3.3	-
ASSISTS			68	50
Assists per game			11.3	8.3
TURNOVERŠ			55	68
Turnovers per game			9.2	11.3
Turnover margin			+2.2	-
Assist/turnover ratio			1.2	0.7
STEALS			32	32
Steals per game			5.3	5.3
BLOCKS			12	19
Blocks per game			2.0	3.2
ATTENDANCE			35131	32226
Home games-Avg/Gan	ne	ć	3-11710	3-10742
Neutral site-Avg/Game			-	0-0
Score by Periods	1st	2nd	Totals	
Virginia	181	171	352	
Opponents	139	167	306	

2011-12 Virginia Basketball Virginia Season Box Score (as of Jan 28, 2012) All games

RECORD:	OVERALL	HOME	AWAY	NEUTRAL
ALL GAMES	17-3	10-1	5-1	2-1
CONFERENCE	4-2	2-1	2-1	0-0
NON-CONFERENCE	13-1	8-0	3-0	2-1

					Total		3-Poir	nt	F-Thro	w		Rebou	inds									
##	Player	gp-gs	min	avg	fg-fga	fg%	3fg-fga	3fg%	ft-fta	ft%	off	def	tot	avg	pf	dq	а	to	blk	stl	pts	avg
23	Mike Scott	20-20	606	30.3	120-209	.574	4-11	.364	90-112	.804	54	111	165	8.3	34	0	31	36	6	12	334	16.7
12	Joe Harris	20-20	604	30.2	83-177	.469	29-79	.367	50-63	.794	18	65	83	4.2	36	0	31	26	6	16	245	12.3
13	Sammy Zeglinski	18-15	550	30.6	52-136	.382	39-100	.390	21-26	.808.	4	50	54	3.0	30	0	47	29	1	29	164	9.1
22	Malcolm Brogdon	20-0	434	21.7	41-115	.357	15-50	.300	34-42	.810	11	52	63	3.2	23	0	31	32	3	8	131	6.6
01	Jontel Evans	20-20	579	29.0	48-110	.436	4-9	.444	21-36	.583	6	32	38	1.9	40	0	70	45	3	36	121	6.1
05	Assane Sene	17-17	355	20.9	30-59	.508	0-0	.000	24-35	.686	21	42	63	3.7	51	0	6	18	15	6	84	4.9
24	KT Harrell	11-5	208	18.9	17-54	.315	4-21	.190	14-20	.700	0	11	11	1.0	10	0	10	13	4	6	52	4.7
25	Akil Mitchell	20-3	367	18.4	31-61	.508	0-0	.000	13-27	.481	22	55	77	3.9	44	0	16	12	6	8	75	3.8
32	Darion Atkins	15-0	142	9.5	17-27	.630	0-0	.000	11-17	.647	17	23	40	2.7	19	0	2	1	9	6	45	3.0
02	Paul Jesperson	9-0	69	7.7	6-19	.316	3-15	.200	0-0	.000	0	4	4	0.4	6	0	1	5	0	1	15	1.7
34	James Johnson	6-0	37	6.2	0-3	.000	0-0	.000	9-16	.563	2	6	8	1.3	8	0	2	3	0	0	9	1.5
00	Doug Browman	7-0	23	3.3	3-5	.600	2-4	.500	1-2	.500	1	3	4	0.6	6	0	2	0	0	3	9	1.3
11	Rob Vozenilek	5-0	11	2.2	0-2	.000	0-0	.000	1-2	.500	0	0	0	0.0	0	0	0	0	0	0	1	0.2
21	Angus Mitchell	2-0	2	1.0	0-0	.000	0-0	.000	0-0	.000	0	0	0	0.0	0	0	0	0	1	0	0	0.0
30	Thomas Rogers	5-0	13	2.6	0-5	.000	0-5	.000	0-0	.000	0	2	2	0.4	2	0	1	1	0	0	0	0.0
	Team										30	35	65					2				
	Total	20	4000		448-982	.456	100-294	.340	289-398	.726	186	491	677	33.8	309	0	250	223	54	131	1285	64.2
	Opponents	20	4000		379-977	.388	85-324	.262	169-277	.610	155	406	561	28.1	368	9	146	266	47	112	1012	50.6

Score by Periods	1st	2nd	Totals
Virginia	593	692	1285
Opponents	459	553	1012