

2011-12 CAVALIER MEN'S BASKETBALL GAME NOTES

2011-12 Schedule/Results

11/13	SC STATE	[ESPN3]	
11/15	WINTHROP	[RSN ^]	
11/18	vs.TCU ¹		L 55-57
11/19	vs. Drexel 1		W 49-35
11/21	vs. Drake 1		W 60-52
11/25	GREEN BAY	[ESPNU]	
11/29	#14 MICHIGAN ²	[ESPN2 ^]	
12/3	LONGWOOD	[RSN ^]	
12/6	GEORGE MASON		W 68-48
12/18	at Oregon	[FSN]	
12/21	at Seattle [ROO]	「Sports NW]	W 83-77
12/27	MD-EASTERN SHOP	RE [ACCDN]	W 69-42
12/30	TOWSON	[ESPN3]	
1/2	at LSU	[CSS^]	W 57-52
1/7	MIAMI*	[ESPNU^]	
1/12	at #8 Duke *	[ESPN^]	
1/19	at Georgia Tech *	[ACCN%^]	W 70-38
1/22	VIRGINIA TECH *	[ESPNU]	L 45-47
1/26	BOSTON COLLEGE	* [ESPNU]	W 66-49
1/28	at NC State *	[ESPN2^]	W 61-60
1/31	CLEMSON *	[ESPN2 ^]	
2/4	at #21 Florida State *	* [ACCN%^]	L 55-58
2/8	WAKE FOREST *	[RSN^]	W 68-44
2/11	at #5 N. Carolina *	[ACCN%^]	L 52-70
2/14	at Clemson *	[ESPNU]	L 48-60
2/18	MARYLAND *	[ACCN%^]	W 71-44
2/21	at Virginia Tech *	[ESPNU^]	W 61-59
2/25	#7 N. CAROLINA *	[ESPN ^]	L 51-54
3/1	#22 FLORIDA ST. *	[ESPN2 ^]	L 60-63
3/4	at Maryland *	[ACCN^]	W 75-72 ot
3/9	-	SPN2/ACCN^]	2:00 pm
3/10	-	SPN/ACCN^]	1:00 pm
3/11	ACC Final 3 @ [E	SPN/ACCN^]	1:00 pm

* ACC game

- 1 Paradise Jam; St. Thomas, U.S. Virgin Islands
- 2 Big Ten/ACC Challenge
- ${\it 3\ ACC\ Tournament;\ Atlanta,\ Ga.}$

[ACCDN] - ACC Digital Network

[ACCN] - ACC Network (% denotes split broadcast)

[RSN] - Regional Sports Networks

^ also available online on ESPN3

@ if advance

All Times Eastern Rankings are Associated Press

Games #31+ • March 9-11, 2012

Philips Arena • Atlanta, Ga.

***24 Virginia Cavaliers** (22-8, 9-7 ACC) at **59th Annual ACC Tournament**



THIS WEEK

- Virginia travels to Atlanta for the 59th Annual ACC Tournament
- The Cavaliers are the No. 4 seed in the tournament, their highest seed since 2007 (No. 2)
- UVa received a first round bye in the ACC Tournament for the second time (2007) since the conference expanded in 2004-05
- With a win on Friday, UVa would reach the ACC semifinals for the first time since 1995 (longest semifinal drought in the conference)

ACC TOURNAMENT HISTORY

- The Cavaliers have an all-time record of 31-57 in the ACC Tournament
- Virginia won the 1976 ACC Tournament
- The Cavaliers are 3-5 in ACC Tournament games in Atlanta
- UVa reached the ACC final in Atlanta in 1983
- Last year the Cavaliers fell to Miami in the first round, 69-62 in overtime

REGULAR SEASON HIGHLIGHTS

- The Cavaliers' 22 regular-season wins were their most since 25 in 1982-83
- Virginia had nine ACC wins for the first time since having 11 in 2006-07
- The Cavaliers have seven true road wins for the first time since 1986-87
- UVa had four ACC road wins for the first time since five in 1994-95
- Virginia had nine regular-season road/neutral wins for the first time since 10 in 1990-91
- UVa was ranked for 11 consecutive weeks in the AP poll, its longest streak since 2000-01

HOOS IN ATLANTA

- Virginia is 1-0 all-time at Philips Arena (won 70-38 at Georgia Tech this season)
- UVa has won its last four road games against the Yellow Jackets
- Virginia was 7-3 at the Omni (located on the same ground as Philips Arena)
- Both of Virginia's trips to the Final Four, in 1981 and 1984, came after winning NCAA Regionals in Atlanta at the Omni

Possible Starting Lineup

G • 12 g	1 games t	Jontel Evans his season with at least fiv	Jr. e assists	7.3 ppg	2.0 rpg	3.8 apg
G • Sco	12 red in d	Joe Harris ouble figures in 20 games	So. this seasor	11.2 ppg	3.9 rbg	1.8 apg
G • 5th	13 in UVa	Sammy Zeglinski history with 198 career 3-	Sr. pointers	8.8 ppg	3.4 rbg	2.6 apg
F • AC	23 C active	Mike Scott leader in points and rebo	Sr. unds	17.9 ppg	8.3 rbg	1.2 apg
F	25 reer-hia	Akil Mitchell h 10 points vs. Boston Coll	So. leae and W	3.9 ppg	4.1 rbg	0.8 apg

Email: rmurray@virginia.edu

Email: skirkland@virginia.edu

Cell: (434) 981-4942

Cell: (434) 825-5241

Virginia Athletics Media Relations •154 John Paul Jones Arena, PO Box 400853, Charlottesville, VA 22904 • Office: (434) 982-5500 • Fax: (434) 982-5525

Office: (434) 982-5530

Office: (434) 982-5535



National Rankings

ASSOCIATED PRESS

1.	Kentucky	30-1
2.	Syracuse	30-1
3.	Kansas	26-5
4.	North Carolina	27-4
5.	Missouri	27-4
6.	Duke	26-5
7.	Ohio State	25-6
8.	Michigan State	24-7
9.	Marquette	25-6
10.		23-8
11.	Murray State	30-1
12.		25-6
13.		22-7
14.	Wisconsin	23-8
15.		24-7
16.		27-5
	Florida State	21-9
18.		24-6
19.		28-5
20.	UNLV	25-7
21.	Temple	24-6
22.	Florida	22-9
23.	Notre Dame	21-10
24.	Gonzaga	25-5
25.	Iowa State	22-9

Receiving Votes: Saint Mary's, Louisville, **Drexel**, New Mexico, **VIRGINIA**, Memphis, VCU, Vanderbilt, Cincinnati, Long Beach State, Kansas State, Harvard, Saint Louis.

ESPN/USA TODAY COACHES

1.	Kentucky	30-1
2.	Syracuse	30-1
3.	Kansas	26-5
4.	North Carolina	27-4
5.	Missouri	27-4
6.	Duke	26-5
7.	Ohio State	25-6
8.	Michigan State	24-7
9.	Marquette	25-6
10.		30-1
11.	Baylor	25-6
12.	Wisconsin	23-8
13.	Michigan	23-8
14.		22-7
15.	Indiana	24-7
	Wichita State	27-5
17.	Florida State	21-9
18.		26-5
19.		22-9
	UNLV	25-7
21.	San Diego State	24-6
22.		28-5
23.	Notre Dame	21-10
24.	Temple	24-6
25.	Gonzaga	25-5

Receiving Votes: Louisville, New Mexico, Memphis, Iowa State, **Drexel**, **ViRGINIA**, Kansas State, Mississippi State, Saint Louis, VCU, Nevada, Harvard, Montana, Middle Tennessee.

2011-12 Opponents in Bold

UP FIRST

- Virginia will play either NC State or Boston College in the quarterfinals on Friday
- The Cavaliers won the only regular season meeting with both teams this season
- UVa is 58-80 all-time against NC State (2-12 at the ACC Tournament)
- UVa is 8-6 all-time against Boston College (1-1 at the ACC Tournament)

70 IS A MAGIC NUMBER

- Under Tony Bennett, Virginia is 25-2 when scoring at least 70 points
- The Cavaliers are 28-37 over the past three seasons when scoring under 70 points

60 IS THE NEW 70

- This season, Virginia is 18-1 when scoring at least 60 points
- The Cavaliers are 4-7 this season when scoring under 60 points

HOLDING FOES UNDER 50

- Virginia has held 11 opponents this season under 50 points, the most by an ACC team in the shot clock era
- The 11 games of holding opponents under 50 points are the most for the Cavaliers in a season since holding 16 opponents under 50 points in 1945-46
- Virginia has accomplished the feat 18 times in the Tony Bennett era
- The Cavaliers held three consecutive ACC opponents under 50 points (Georgia Tech, Virginia Tech, Boston College), marking the first time in the shot clock era (second overall) an ACC team has held three consecutive conference opponents under 50 points (UNC accomplished the feat in the '82 ACC Tournament)

CAVALIERS GET DEFENSIVE

- Virginia ranks among the national leaders in numerous defensive categories
- The Cavaliers lead the nation in points allowed per possession
- UVa is second in the nation in scoring defense and assists allowed per game, and

NATIONAL DEFENSIVE RANKINGS				
Points/Game	53.2	2nd		
Points/Possession	0.87	1st		
3-point % Defense	29.4%	14th		
FG % Defense	39.1%	19th		
Assists/Game	8.0	2nd		
Assist/TO Ratio	0.62	9th		
Assist Percentage	41.5%	6th		

also ranks in the top 10 nationally in opponents' assist percentage and opponents' assist-to-turnover ratio

- The Cavaliers held each of their first 10 opponents under 60 points, their longest streak since 17 straight games from the end of the 1947-48 season (last eight games) to the start of the 1948-49 season (first nine games)
- It is the third-longest streak in ACC history (longest in the shot clock era)
- \bullet Virginia held Drexel to 35 points, the second lowest scoring total by a UVa opponent in the shot clock era
- South Carolina State's 25.5% shooting (13-51) was the lowest percentage allowed by UVa since Liberty shot 22.6% (12-53) against UVa in the 2005-06 season opener
- Virginia has held five opponents under 30% shooting this season (only accomplished the feat twice in the previous three seasons combined)
- It is the first time UVa has held multiple opponents under 30% shooting in the same season since 2005-06 (three times)

ONE AND DONE...

- Virginia ranks fourth nationally in defensive rebounding percentage at 74.4%
- The Cavaliers have allowed points on just 44.3 percent of their opponents' possessions this season (third nationally)
- Opponents are averaging 7.5 second chance points a game this season
- UVa has held 23 of 30 opponents to single digit second chance points
- Virginia has held three opponents, Longwood, Virginia Tech (both meetings), to zero second chance points



MIKE SCOTT NAMED ALL-ACC

- Mike Scott was named a first-team All-ACC selection
- He was the second-leading vote getter in this year's balloting
- Scott is first Cavalier to be named first-team All-ACC since Sean Singletary in 2008
- Scott joins Singletary as the only Cavaliers to be first-team All-ACC in the past 20 years

SCOTT NAMED ACC PLAYER OF THE WEEK FOUR TIMES

- Mike Scott led the league with four ACC Player of the Week awards this season
- The four awards are a Virginia single-season record, surpassing the previous record of three by Barry Parkhill (1971-72), Ralph Sampson (1982-83), Bryant Stith (1989-90) and Norman Nolan (1997-98)
- Scott was named ACC Player of the Week on Dec. 19, Dec. 26, Jan. 9 and Mar. 5
- With his awards on Dec. 19 and Dec. 26 he became the first Cavalier to be honored in consecutive weeks since Sean Singletary in January 2007

SCOTT NAMED AN ALL-AMERICAN

- Mike Scott was named a third-team All-American by the Sporting News
- He is the first Cavalier honored by the publication since Ralph Sampson in 1983
- It is the first All-American honor of Scott's career

MIKE SCOTT DOES IT ALL

- Mike Scott ranks in the top 10 in the ACC in scoring (2nd), rebounding (T-5th), field goal percentage (1st), free throw percentage (5th), and defensive rebounds (3rd)
- He is the only player in the ACC to rank in the top five of scoring, rebounding, field goal percentage and free throw percentage

MIKE SCOTT'S HOT SHOOTING

- Mike Scott tied a UVa record for best perfect shooting game by going 9-for-9 from the floor against Wake Forest (eight of nine baskets were jumpers outside the paint)
- It was the best perfect game by an ACC player since Corey Raji of BC went 12-for-12 vs. Maine on Dec. 23, 2008

MIKE SCOTT DOMINATES IN COLLEGE PARK

- Mike Scott had a career-high 35 points, along with 11 rebounds, in Virginia's 75-72 overtime win at Maryland in the regular-season finale on March 4
- Scott's 35 points were the most by a Cavalier since Sean Singletary scored 41 points at Miami on Mar. 1, 2008
- Scott's 35 points are the most by an ACC player this season
- It was the first "30-10" game by a UVa player in an ACC game since Norman Nolan had 31 points and 12 rebounds against Wake Forest on Jan. 4, 1998
- Combined with his 28 points vs. Florida State on March 1, Scott becomes the first Cavalier to have consecutive 25-point games against ACC competition since J.R. Reynolds in 2006-07 (40 vs. Wake Forest, 29 at NC State)

SCOTT DOUBLING IT UP

- Mike Scott enters the tournament with 33 career double-doubles (3rd in UVa history)
- He has nine double-doubles this season
- His 33 career double-doubles are 2nd among all active ACC players
- Scott has five "20-10" games this season (nine in his career)

SCOTT JOINS 1500-900 CLUB

- Mike Scott enters the tournament as the ACC active leader in points (1,500) and rebounds (928)
- \bullet He is the 33rd player in ACC history to record at least 1,500 career points and 900 career rebounds
- He joins Ralph Sampson, Junior Burrough and Travis Watson as the only Cavaliers to accomplish the feat

UVa Career Record Book

12. John Crotty (1988-91) 1,646 13. Bob McCarty (1954-56) 1,625 14. Travis Watson (2000-03) 1,546 15. Richard Morgan (1986-89) 1,540 16. Mike Scott (2008-pres.) 1,500

REBOUNDS

1.	Ralph Sampson (1980-83)	1,511
2.	Travis Watson (2000-03)	1,115
3.	Junior Burrough (1992-95)	929
4.	Mike Scott (2008-pres.)	928
5.	Bryant Stith (1989-92)	859

DOUBLE-DOUBLES

1.	Ralph Sampson (1980-83)	84
2.	Travis Watson (2000-03)	54
3.	Mike Scott (2008-pres.)	33
4.	Scott McCandlish (1970-72)	29
5.	Norman Nolan (1995-98)	26
6.	Norm Carmichael (1967-69)	25
	Bill Gerry (1969-71)	25
	Junior Burrough (1992-95)	25

3-POINTERS

5.	Sammy Zeglinski (2008-pres.)	198
4.	J.R. Reynolds (2004-07)	221
3.	Sean Singletary (2005-08)	222
2.	Harold Deane (1994-97)	237
1.	Curtis Staples (1995-98)	413

BLOCKS

1.	Ralph Sampson (1980-83)	462
2.	Chris Alexander (1993-96)	148
3.	Travis Watson (2000-03)	130
4.	Kris Hunter (1997-99)	126
5.	Jason Clark (2002-05)	112
6.	Steve Castellan (1976-79)	108
	Assane Sene (2009-pres.)	108
8.	Chris Williams (1999-02)	97
9.	Junior Burrough (1992-95)	96
	Tunii Sorove (2005-09)	96

ASSISTS 1 John Crotty (1088-01)

JIIII CIULLY (1300-31)	003
eff Jones (1979-82)	598
ean Singletary (2005-08)	587
onald Hand (1998-01)	529
thell Wilson (1981-84)	493
larold Deane (1994-97)	468
ohn Johnson (1985-88)	426
ory Alexander (1992-95)	401
arry Parkhill (1971-73)	369
R. Ŕeynolds (2004-07)	317
ornel Parker (1991-94)	313
ammy Zeglinski (2008-pres)	306
֡	eff Jones (1979-82) ean Singletary (2005-08) conald Hand (1998-01) conald Hand (1998-01) conald Deane (1981-84) corold Deane (1994-97) corold Deane (1992-95) cory Alexander (1992-95) arry Parkhill (1971-73) R. Reynolds (2004-07) cornel Parker (1991-94) ammy Zeglinski (2008-pres)

683

STEALS

SIE	ALS	
1.	Othell Wilson (1981-84)	222
2.	Sean Singletary (2005-08)	200
3.	Jeff Jones (1979-82)	189
	Chris Williams (1999-02)	189
5.	Harold Deane (1994-97)	179
	Donald Hand (1998-01)	179
7.	Bryant Stith (1989-92)	177
8.	Richard Morgan (1986-89)	160
9.	Adam Hall (1999-02)	157
10.	Bobby Stokes (1976-79)	154
11.	Sammy Zeglinski (2008-pres.)	152



Double Time

DOUBLE-DOUBLES

	2011-12	Career
Mike Scott	9	33
Assane Sene	-	1

DOUBLE-FIGURE SCORING GAMES

	2011-12	Career
Mike Scott	27	78
Sammy Zeglinski	12	47
Joe Harris	20	36
Jontel Evans	11	16
Malcolm Brogdon	5	5
Assane Sene	1	5
Akil Mitchell	2	2
Darion Atkins	1	1

20-POINT SCORING GAMES

	2011-12	<u> Career</u>
Mike Scott	10	16
Sammy Zeglinski	2	5
Joe Harris	-	1

30-POINT SCORING GAMES

	2011-12	Career	
Mike Scott	2	2	

DOUBLE-FIGURE REBOUNDING GAMES

	2011-12	Career
Mike Scott	10	38
Assane Sene	-	9
Akil Mitchell	1	1
loe Harris	_	1

DOUBLE-FIGURE ASSIST GAMES

	2011-12	Career
Jontel Evans	-	1

On The Line

CONSECUTIVE MADE FREE THROWS

	Season	Caree
Current	High	<u>High</u>
4	17	17
3	12	20
3	7	9
3	6	6
2	12	12
	13	16
	7	7
	4	4
	1	1
	1	1
	3 3 3	Current High 4 17 3 12 3 7 3 6 2 12 - 13 - 7 - 4

AND ONES*

	2011-12	Career
Scott	13	26
Harris	5 (1)	7 (1)
Evans	3	6
Brogdon	2	2
Sene	1	4
Zealinski	-	4(1)

(#) - number of four-point plays

*Times making a basket when fouled and making the ensuing free throw too

EVANS HONORED FOR DEFENSE

- Jontel Evans was named to the ACC All-Defensive Team
- He ranks fourth in the ACC at 1.6 steals per game

EVANS DISHES IT OUT

- Jontel Evans ranks fifth in the ACC at 3.8 assists/game
- Evans has had 12 games this season with at least five assists

ZEGLINSKI FROM LONG RANGE

- Sammy Zeglinski enters the tournament with 198 career 3-pointers, which ranks fifth in school history
- He has made at least three 3-pointers in 11 games this season, including six games with four 3-pointers

BENNETT HONORED

- Tony Bennett was named the District III Coach of the Year by the U.S. Basketball Writers Association
- It is the second district honor of Bennett's career (was the 2007 District IX Coach of the Year at Washington State)

CLOSE LOSSES

- Six of Virginia's eight losses this season have been by a single possession, and in five of the games the Cavaliers had the final shot to win or tie
- In the 57-55 loss to TCU in the Paradise Jam, Joe Harris' 3-pointer to win the game missed as time expired
- In the 61-58 loss at Duke, Mike Scott and Jontel Evans each had opportunities from 3-point range in the closing seconds to force overtime
- In the 58-55 loss at Florida State, the Cavaliers had a chance for a desperation three from midcourt to force overtime
- In the 54-51 loss to North Carolina, Jontel Evans had a chance from near midcourt to hit a three that would have forced overtime
- In the 63-60 loss to Florida State, the Cavaliers had a chance for a desperation three from midcourt to force overtime

BIG ACC WINS

- Virginia defeated Georgia Tech 70-38, Wake Forest 68-44 and Maryland 71-44
- It marks the first time UVa has defeated three ACC opponents by at least 20 points in a season since 2000-01
- Before this season, UVa hadn't beaten an ACC opponent by 20-plus since 2005-06

NOTABLE WIN IN ATLANTA

- Virginia's 70-38 win at Georgia Tech on Jan. 19 was notable for several reasons
- The 32-point margin of victory was UVa's largest in an ACC game since a 104-72 win over NC State on Jan. 29, 1991 at University Hall
- It was the Cavaliers' largest margin of victory in an ACC road game since a 33-point win (107-74) at Wake Forest on Mar. 2, 1983
- The Yellow Jackets' 38 points were the fewest allowed by UVa in an ACC game since a 61-37 win over Clemson on Jan. 11, 1995 at University Hall
- Georgia Tech shot 29.2% (14-48) from the floor, the first time UVa held an ACC opponent under 30% since Wake Forest (29.0%, 20-69) on Feb. 24, 1996

ROAD WARRIORS

- Virginia is 7-4 this season in true road games
- Dating back to last season, UVa has won nine of its last 13 true road games
- •The Cavaliers have won seven road games in a season for the first time since 1986-87
- It is the first time since 1994-95 that Virginia has a winning record in true road games (6-4 in 1994-95)



AT HOME AT JOHN PAUL JONES ARENA

- Virginia is 13-3 this season at John Paul Jones Arena
- Virginia has won 13 home regular-season games in a season for the first time since 2006-07 (16-1 at home that season)
- The Cavaliers are 35-15 at home under Tony Bennett

THEY CALL THEM FREE THROWS FOR A REASON

- UVa set a school record by going 19-for-19 from the free throw line against Winthrop
- The previous school record was 16-for-16 against South Carolina on Jan. 8, 1965
- It was the best free throw performance by an ACC team since Wake Forest shot an ACC-record 32-for-32 against North Carolina in 2005
- Virginia also went perfect from the line vs. BC (8-8) and at Clemson (1-1)
- It is the first time in school history that UVa has had three perfect games from the line in the same season

HARRELL AND JOHNSON DECIDE TO TRANSFER

- Sophomore guard KT Harrell (Dec. 23) and redshirt freshman forward James Johnson (Dec. 24) announced they were transferring
- Harrell appeared in 11 games (starting five) and averaged 4.7 ppg this season
- Johnson appeared in six games and averaged 1.5 ppg this season

FOUR SIGN WITH VIRGINIA

- UVa signed four players to National Letters of Intent for the 2012 recruiting class
- The four players are 6-6 wing Justin Anderson of Spotsylvania, Va.; 6-0 guard Teven Jones of Kannapolis, N.C.; 6-8 forward Evan Nolte of Alpharetta, Ga.; and 6-11 post player Mike Tobey of Monroe, N.Y.

JONES JOINS CAVALIERS

- Teven Jones, who signed with Virginia in November, enrolled at UVa for the start of the spring semester
- Jones, who was attending Fishburne Military Academy, will practice with the Cavaliers for the remainder of the season, but will not play in games
- He will still have four years of eligibility at Virginia beginning with the 2012-13 season

Head Coach Tony Bennett

THIRD SEASON AT VIRGINIA

Alma Mater: Green Bay '92 Hometown: Green Bay, Wisc.

CAREER RECORD

at Virginia 53-39 3 seasons at Washington State 69-33 3 seasons CAREER 122-72 6 seasons

AT VIRGINIA

- First coach in UVa history to win his first three ACC games
- Recorded his 100th career win at Maryland in the 2010-11 regular season finale

AT WASHINGTON STATE

- 2007 National Coach of the Year
- Led the Cougars to the 2007 and 2008 NCAA Tournaments
- 2008 NCAA Sweet Sixteen
- Led WSU to the highest ranking in school history (No. 4)

PLAYING CAREER

- Played for his father, Dick Bennett, at Green Bay
- Two-time Mid-Continent Conference Player of the Year • Finished career as the all-time leading scorer in conference history
- with 2,285 points
 Still the NCAA career 3-point percentage leader at 49.7 percent
- 1992 Frances Pomeroy Naismith Award (best senior player under six-feet tall)
- 1992 GTE Academic All-American of the Year
- Played three seasons in the NBA with Charlotte Hornets (1992-95)
- One of 19 active Division I head coaches who played in the NBA

2011-12 Accolades Mike Scott

- 1st Team All-ACC
- Sporting News 3rd Team All-American
- College Sports Madness 4th Team All-American
- USBWA All-District III
- Four-time ACC Player of the Week (Dec. 19, Dec. 26, Jan. 9 and Mar. 5)
- Wooden Award Midseason Top 25 list
- Oscar Robertson Trophy Midseason Watch List
- Sporting News 2nd Team Midseason All-American
- Paradise Jam All-Tournament Team
- Preseason All-ACC

Jontel Evans

- ACC All-Defensive Team
- ACC Fan's Guide All-Defensive Team

Tony Bennett

• USBWA District III Coach of the Year





No.	Player	Pos.	Yr.	Ht.	Hometown	PPG	RBG	Other	Minutes
0 •Sho	Doug Browman (Brow-man) oting 60% (3-5) from 3-point range this season	G	Jr.	5-11	Midlothian, Va.	1.2	0.4	0.5 apg	3.3
1	Jontel Evans ames this season with at least five assists	G	Jr.	5-11	Hampton, Va.	7.3	2.0	3.8 apg	30.2
2	Paul Jesperson eer-high seven points at Virginia Tech	G	Fr.	6-6	Merrill, Wis.	1.5	8.0	0.3 apg	10.0
4	Ryan Wright k-on transfer from Hamilton College, must sit out of go	G ames du	So. le to NC.	5-10 AA trans	Upper Marlboro, Md. fer rules		-	-	
• Has	Assane Sene (Uh-Sahn Sen) not played since suffering ankle injury at Ga. Tech on J	C lan. 19,	Sr. will not	7-0 play in a	Saint-Louis, Senegal ny more games because of		3.7 ıles viola	0.9 blk	20.9
11 ∙ Join	Rob Vozenilek (Voze-en-ah-leck) ed the program as a walk-on prior to the season	G	Fr.	6-2	Richmond, Va.	0.1	0.0		2.4
1 2 • Scor	Joe Harris red in double figures in 20 games this season	G	So.	6-6	Chelan, Wash.	11.2	3.9	1.8 apg	30.0
13 ∙5th i	Sammy Zeglinski (Zuh-glin-ski) in UVa history with 198 career 3-pointers	G	Sr.	6-1	Philadelphia, Pa.	8.8	3.4	2.6 apg	31.9
2 1 • Join	Angus Mitchell ed the program as a walk-on prior to the season	F	Jr.	6-6	Houston, Texas	0.0	0.0	0.3 blk	1.5
22 • Out	Malcolm Brogdon for the remainder of the season with a broken bone in	G his left i	Fr. foot	6-5	Norcross, Ga.	6.7	2.8	1.4 apg	22.4
2 3 • ACC	Mike Scott active leader in career points and rebounds	F	Sr.	6-8	Chesapeake, Va.	17.9	8.3	1.2 apg	31.0
25 ∙Had	Akil Mitchell (Ah-keel) I a career-high 10 points vs. Boston College and Wake I	F Forest	So.	6-8	Charlotte, N.C.	3.9	4.1	0.8 apg	21.2
30 ∙ Join	Thomas Rogers ed the program as a walk-on	G	So.	6-6	Farmville, Va.	0.0	0.4	0.1 apg	2.7
32 • Post	Darion Atkins (Derry-on) red career-highs of 13 pts and seven rebs. vs. UMES	F	Fr.	6-8	Clinton, Md.	2.4	2.5	0.8 blk	10.7

Head Coach: Associate Head Coach: Assistant Coaches:

Director of Basketball Operations: Asst. Dir. of Operations/Video Coordinator: Strength and Conditioning Coach: Athletic Trainer:

Tony Bennett (Green Bay '92 / third season at Virginia) **Ritchie McKay** (Seattle Pacific '87 / third season at Virginia) Ron Sanchez (SUNY-Oneonta '97 / third season at Virginia) **Jason Williford** (Virginia '95 / third season at Virginia) **Brad Soucie** (Christian Heritage '91 / third season at Virginia) **Ronnie Wideman** (Washington State '06 / third season at Virginia)

Mike Curtis (Virginia '98 / third season at Virginia) Ethan Saliba (Kansas '79 / 29th year at Virginia)

Bios of Players Not in the Factbook

#21 ANGUS MITCHELL

Jr • F • 6-6 • 205 • Houston, Texas (St. John's School)

WORTH NOTING

- Joined the team as a walk-on prior to the start of the 2011-12 season • Earned All-Conference honors in basketball at St.
- John's School

HIGH SCHOOL

- Lettered three times in basketball at St. John's School for head coach Harold Baber
- Team captain and earned All-Conference honors · Lettered twice in football and once in baseball
- Tight end in football and earned honorable mention All-Conference honors
- Outfielder in baseball

PERSONAL

- Angus Parker Mitchell
- Parents are Michele Follen and Rod Mitchell
- One younger brother (Calum), two older brothers (Clay and Brad) and an older sister (Larkin)
- His father played football at Harvard
- National Merit semifinalist and an AP Scholar with Distinction
 On the Dean's List every semester at UVa
- Math and computer science major

#4 RYAN WRIGHT

So • G • 5-10 • 150 • Upper Marlboro, Md. (Bullis School)

WORTH NOTING

- Joined the team as a walk-on prior to the start of the 2011-12 season
- Transferred to Virginia from Hamilton College (Clinton, N.Y.) where he played basketball last season Can practice with the team, but can not play in games
- for Virginia this season because of NCAA transfer rules

HAMILTON COLLEGE (2010-11)

· Lettered for head coach Tobin Anderson as a starting guard Named to the Liberty League All-Tournament Team and the Liberty League All-Rookie Team

HIGH SCHOOL

- Lettered three times in basketball for head coach Bruce Kelley at the Bullis School
- Earned All-Interstate Athletic Conference honors and was a member of the Montgomery County All-Gazette Team • Received the Bullis School Coach's Award

PERSONAL

- Ryan Jordan Wright
- Parents are Rhonda and Marcellus Wright
- One older sister (Shatice) and one younger sister (Sydni) Bullis Upper School President as a senior

#11 ROB VOZENILEK

Fr • G • 6-2 • 185 • Richmond, Va. (St., Christopher's)

WORTH NOTING

 Joined the team as a walk-on prior to the start of the 2011-12 season

HIGH SCHOOL

- Lettered three times in basketball at St. Christopher's School for head coach Hamill Jones
- Earned All-Conference honors, was the team's Most
- Valuable Player and was a team captain
 Lettered three times in football and lacrosse
- Scholar Athlete of the Year finalist by the Richmond Times-Dispatch

PERSONAL

- William Robert Vozenilek
- Parents are Betty Baugh and Tom Vozenilek
 Two older brothers (Harrison and Alec), one younger brother (Charlie) and one younger sister (B.B.)
- · His brother Alec is a member of the Virginia football team, his mother played tennis at North Carolina and his father played tennis at Pacific Lutheran
- Earned high honors academically as a junior and senior at St. Christopher's School where he was a Student Council Representative and a Class Vice-President



The Last Time

VIRGINIA INDIVIDUALS

- Scored 30 points: Mike Scott (35) at Maryland (3/4/12)
- Scored 40 points: Sean Singletary (41) at Miami (3/1/08)
- **Two players with 20 points:** Mike Scott (35) and Sammy Zeglinski (20) at Maryland (3/4/12)
- Three players with 20 points: Chris Williams (27), Roger Mason, Jr. (22) and Donald Hand (20) vs. Duke (1/5/00)
- Four players with 20 points: Chris Williams (23), Donald Hand (22), Adam Hall (21), and Travis Watson (20) vs. Georgetown (3/15/00)
- A player with back-to-back 25-point games: Mike Scott, 28 vs. Florida State (3/1/12), 35 at Maryland (3/4/12)
- One player scored in double figures: Mike Scott (23)
 vs. Miami (1/7/12)
- No players scored in double figures: vs. Maryland (1/27/11)
- Five players scored in double figures: Mike Scott (19), Joe Harris (11), Malcolm Brogdon (10), Jontel Evans (10), Akil Mitchell (10), vs. Wake Forest (2/8/12)
- Six players scored in double figures: Sean Singletary (27), Adrian Joseph (13), Jamil Tucker (13), Mamadi Diane (12), Calvin Baker (11), Laurynas Mikalauskas (11), vs. Maryland (3/9/08)
- Seven players scored in double figures: Cornel Parker (20), Junior Burrough (15), Ted Jeffries (14), Cory Alexander (13), Jason Williford (12), Yuri Barnes (11) and Doug Smith (11) vs. Clemson (1/13/93)
- Had 15 rebounds: Mike Scott (15) vs. SC State (11/13/11)
- Had 20 rebounds: Travis Watson (20) vs. Wofford (1/2/03)
- Had 25 rebounds: Bob Mortell (25) vs. Washington & Lee (2/27/60)
- **Two players with 10 rebounds:** Sylven Landesberg (11) and Mike Scott (10) at Maryland (1/20/09)
- Three players with 10 rebounds: Yuri Barnes (13), Jason Willford (12) and Junior Burrough (11) vs. Rice (12/4/93)
- **Double-Double:** Mike Scott (35 pts, 11 rebs) at Maryland
- Two players had a double-double: Adrian Joseph (23 pts, 11 rebs) and Mike Scott (10 pts, 13 rebs) at Penn (11/23/07)
- Three players had a double-double: Jason Williford (10 pts, 15 rebs), Ted Jeffries (23 pts, 10 rebs), and Cornel Parker (11 pts, 11 rebs) at William & Mary (1/25/93)
- **Double-Double with points and assists:** Sean Singletary (22 pts, 10 assts) vs. Old Dominion (3/24/08)
- Triple-Double: Ralph Sampson (15 pts, 22 rebs, 10 blks)
 vs. Old Dominion (12/29/79)
- Four Double-Doubles in a row: Mike Scott [5 in a row] (27 pts, 15 rebs) vs. Oklahoma (11/23/10), (16 pts, 10 rebs) vs. Wichita State (11/24/10), (17 pts, 12 rebs) at Minnesota (11/29/10), (21 pts, 13 rebs) at Virginia Tech (12/5/10), (10 pts, 13 rebs) vs. Radford (12/7/10)
- 20 points and 20 rebounds: Travis Watson (21 pts, 20 rebs) vs. Wofford (1/2/03)
- 10 assists: Jontel Evans (10) vs. Howard (1/4/11)
- 5 Blocked Shots: Assane Sene (5) at Boston College (1/19/11)
- 5 Steals: Sammy Zeglinski (5) vs. Florida State (1/24/09)
- Led UVa in Points, Rebounds and Assists: Joe Harris (10 pts, 7 rebs, 1 asst) vs. Virginia Tech (1/22/12)
- Hit a last second shot to win a game: Sean Singletary vs. Duke (2/1/07) [jumper with one second in OT]; J.R. Reynolds vs. Loyola Marymount (12/23/04) [layup with 1.5 seconds in regulation]
- Played every minute: Sylven Landesberg (45) vs. Clemson (2/15/09)
- Played 40 or more minutes: Mike Scott (44), Sammy Zeglinski (44), Jontel Evans (42) at Maryland (3/4/12)

VIRGINIA TEAM

- Won in Overtime: at Maryland, 75-72 (3/4/12)
- Lost in Overtime: vs. Miami, 62-69 (3/10/11)
- Played Two Overtimes: vs. Maryland, L 89-92 (2/19/05)
- Played Three Overtimes: vs. Georgetown, L 111-115 (3/15/00)
- **Shot 70 percent for a Half:** 70.8% (17-24) vs. Wake Forest 1st Half (2/8/12)
- **Shot 60 percent in a Game:** 60.5% (26-43) vs. George Mason (12/6/11)
- Shot less than 30 percent in a Game: 28.6% (16-56) vs. Duke (2/16/11)
- **Shot 90 percent from the free throw line:** 100.0 % (1-1) at Clemson (2/14/12)
- Shot 50 percent from 3-point line: 60.0% (6-10) vs. Maryland (2/18/12)
- Shot less than 30 percent in a half: 22.2% (4-18) in 2nd Half at NC State (1/28/12)
- Shot less than 20 percent in a half: 16.7% (4-24) in 2nd Half vs. Radford (12/7/10)
- Shot 55 percent or better and lost: 56.9% (29-51) vs. Duke (3/14/03)
- Attempted 50 FTs: 52 (made 34) vs. Howard (12/12/94)
- Made 30 FTs: 31 (36 att.) vs. Tennessee (3/18/07)
- Made 10 3-pt FGs: 10 vs. NC State (3/1/11)
- Failed to make a 3-pt FG: vs. Drake (11/21/11)
- Had 50 rebounds: 50 vs. North Carolina (1/15/09)
- Had 25 assists: 27 vs. Howard (11/21/01)
- Had 15 steals: 16 vs. NC State (2/24/08)
- **Had 10 blocks:** 10 at Virginia Tech (1/10/09)
- Scored 50 pts in a half: 58 at Minnesota, 2nd half (11/29/10)
- Scored 60 pts in a half: 60 vs. Gonzaga, 1st half (1/3/07)
- Scored 70 pts in a half: 70 vs. Coastal Carolina, 2nd half (11/20/00)
- Scored 100 pts (ACC): 103 vs. Maryland (1/16/07)
- Scored 100 pts (non-conf): 107 vs. VMI (11/16/08)
- Scored under 20 pts in 1st half: 19 vs. Va Tech (1/22/12)
- Scored under 20 pts in 2nd half: 16 vs. BC (2/26/11)
- Scored under 50 pts in a game: 48 at Clemson (2/14/12)

OPPONENT INDIVIDUALS

- Scored 30 points: Greivis Vasquez (30), Maryland (2/15/10)
- Scored 35 points: J.J. Redick (40), Duke (1/28/06)
- Scored 40 points: J.J. Redick (40), Duke (1/28/06)
- Scored 50 points: Len Chappell (50), Wake (2/12/62)
- **Two players with 20 points:** Kyle Singler (21) and Jon Scheyer (20), Duke (2/28/10)
- Three players with 20 points: Seth Curry (26), Kyle Ohman (26), Anthony Smith (21), Liberty (11/25/08)
- **Two players with 30 points:** Trevor Powell (31) and Tony Smith (31), Marquette (2/3/90)
- No players scored in double figures: George Mason (12/6/11)
- Five players scored in double figures: Isaiah Thomas (18), C.J. Wilcox (17), Abdul Gaddy (12), Terrence Ross (12), Justin Holiday (11), Washington (11/22/10)
- Six players scored in double figures: C.J. Harris (15), Ari Stewart (12), Travis McKie (12), J.T. Terrell (11), Ty Walker (11), Gary Clark (10), at Wake Forest (1/29/11)
- Seven players scored in double figures: Stanley Burrell (15), Drew Lavender (13), C.J. Anderson (12), B.J. Raymond (12), Josh Duncan (11), Charles Bronson (11), and Jason Love (10), at Xavier (1/3/08)
- **Double-Double:** Sean Mosley (17 pts, 10 rebs), Maryland (3/4/12)

- **Double-Double with points and assists:** Eric Hayes (10 pts, 11 assts), at Maryland (1/20/09)
- Two players had a double-double: Harrison Barnes (14 pts, 11 rebs) and John Henson (10 pts, 10 rebs), at North Carolina (2/11/12)
- Had 15 rebounds: Richard Howell (18), NC State (1/28/12)
- Had 20 rebounds: Tim Duncan (23), Wake (2/22/97)
- Had 10 assists: Eric Hayes (11), at Maryland (1/20/09)
- **5 Blocked Shots:** Robert Nwankwo (5), Towson (12/30/11)
- 5 Steals: Allen Tate (5), at Seattle (12/21/11)
- **Hit a last second shot to win a game:** Ian Miller of Florida State (3/1/12) [0.8 seconds in regulation]

OPPONENT TEAM

- Shot less than 30 percent in a Game: 26.9% (14-52), Maryland (2/18/12)
- Shot less than 30 percent in a Game (ACC): 26.9% (14-52), Maryland (2/18/12)
- Shot 60 percent in a Game: 63.8% (37-58), at Xavier (1/3/08)
- Shot 55 percent or better and lost: 55.3% (26-47), Cleveland State (11/25/09)
- Scored 100 pts: 106, Washington (11/22/10)
- Scored 60 pts in a half: 60, at Miami, 2nd half (3/1/08)
- Scored under 20 pts in 1st half: 19, Wake (2/8/12)
- Scored under 20 pts in 2nd half: 13, Maryland (2/18/12)
- Scored under 50 pts in a game: 44, Maryland (2/18/12)
- Had 25 assists: 27, at Xavier (1/3/08)
- Had 15 steals: 15, VMI (11/16/08)
- Had 10 blocks: 10 at Maryland (3/5/11)
- Failed to make a 3-pt FG: vs. Arizona State (11/27/99)







VIRGINIA AT THE ACC TOURNAMENT

OPPONENT	Record	1st Rd.	Qtrs.	Semis	Final
Boston College	1-1 (.500)	1-1			
Clemson	6-1 (.857)	1-0	3-1	2-0	
Duke	3-15 (.167)	0-2	2-10	1-3	
Florida State	0-0 (.000)				
Georgia Tech	4-5 (.444)	0-1	3-3	1-0	0-1
Maryland	4-4 (.500)		3-2	1-2	
Miami	1-1 (.500)	1-1			
North Carolina	3-11 (.214)		2-4	0-4	1-3
NC State	2-12 (.143)		2-7	0-4	0-1
Virginia Tech	1-0 (1.000)	1-0			
Wake Forest	6-6 (.500)		5-5	1-1	
South Carolina (former member)	0-1 (.000)		0-1		
TOTALS	31-57 (.352)	4-5	20-33	6-14	1-5

OPPONENT	LAST MEETING	LAST WIN
Boston College	2010 - W 68-62 - 1st Rd.	2010 - W 68-62 - 1st Rd.
Clemson	2004 - W 83-79 (ot) - 1st Rd.	2004 - W 83-79 (ot) - 1st Rd.
Duke	2010 - L 57-46 - Qtr.	1994 - W 66-61 - Semi.
Florida State	none	
Georgia Tech	2008 - L 94-76 - 1st Rd.	1995 - W 77-67 - Qtr.
Maryland	1994 - W 69-63 - Qtr.	1994 - W 69-63 - Qtr.
Miami	2011 - L 62-69 (ot) - 1st Rd.	2005 - W 66-65 - 1st. Rd.
North Carolina	2006 - L 79-67 - Qtr.	1990 - W 92-85 (ot) - Qtr.
NC State	2007 - L 79-71 - Qtr.	1986 - W 64-62 - Qtr.
Virginia Tech	2006 - W 60-56 - 1st Rd.	2006 - W 60-56 - 1st Rd.
Wake Forest	1996 - L 70-60 - Qtr.	1993 - W 61-57 - Qtr.

OPPONENT	SERIES STREAK AT ACC TOURNAMENT

Boston College	W1
Clemson	W4
Duke	L6
Florida State	
Georgia Tech	L2
Maryland	W1
Miami	L1
North Carolina	L5
NC State	L3
Virginia Tech	W1
Wake Forest	L2

VIRGINIA'S ACC TOURNAMENT RECORD	
No. 4 seed	5-6
In Atlanta	3-5
As the higher seed	13-8
As the lower seed	18-49

LAST TOURNAMENT WIN

Overall...

(9) Virginia def. (8) Boston College 68-62 2010 - 1st Round - Greensboro, N.C.

In Atlanta..

(3) Virginia def. (6) Clemson 90-73 1989 - Quarterfinal - Omni

As the lower seed...

(9) Virginia def. (8) Boston College 68-62 2010 - 1st Round - Greensboro, N.C.

Quarterfinal...

(4) Virginia def. (5) Georgia Tech 77-67 1995 - Greensboro, N.C.

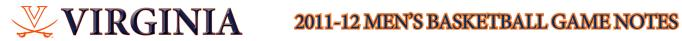
Semifinal...

(4) Virginia def. (1) Duke 66-61 1994 - Charlotte, N.C.

(6) Virginia def. (1) North Carolina 67-62 1976 - Landover, Md.

LOST TO EVENTUAL CHAMPION

2010 Duke	Lost in Quarterfinals
2005 Duke	Lost in Quarterfinals
2003 Duke	Lost in Quarterfinals
1999 Duke	Lost in First Round
1997 North Carolina	Lost in Quarterfinals
1996 Wake Forest	Lost Quarterfinals
1995 Wake Forest	Lost in Semifinals
1994 North Carolina	Lost in Final
1991 North Carolina	Lost in Semifinals
1990 Georgia Tech	Lost in Final
1988 Duke	Lost in Quarterfinals
1986 Duke	Lost in Semifinals
1985 Georgia Tech	Lost in Quarterfinals
1983 NC State	Lost in Final
1982 North Carolina	Lost in Final
1977 North Carolina	Lost in Final
1974 NC State	Lost in Semifinals
1973 NC State	Lost in Semifinals
1970 NC State	Lost in Semifinals
1965 NC State	Lost in Quarterfinals
1963 Duke	Lost in Quarterfinals
1962 Wake Forest	Lost in Quarterfinals
1959 NC State	Lost in Semifinals
1958 Maryland	Lost in Quarterfinals



Voar (Sood)

First Pound

Comifinals

Finale

ACC TOURNAMENT HISTORY

Year (Seed)	Quarterfinals	Semifinals	Finals	Finals					
1954 (8)	L - Duke 68-96								
1955 (6)	W - Maryland 68-67 (ot)	L - Duke 77-90 (ot)							
1956 (7)	L - North Carolina 77-81		Virginia ACC Tournament Co	achina Doc	oude.				
1957 (7)	L - Maryland 69-72		Bus Male (1954-57)	<u>acning keca</u> 1-4	.200				
958 (5)	L - Maryland 66-70		Billy McCann (1958-63)	1-4	.200				
959 (5)	W - Maryland 66-65	L - NC State 63-66	Bill Gibson (1964-74)	5-11	.313				
960 (8)	L - North Carolina 62-81		Terry Holland (1975-90)	15-15	.500				
961 (7)	L - Duke 54-89		Jeff Jones (1991-98)	5-8	.385				
962 (8)	L - Wake Forest 58-81		Pete Gillen (1999-2005)	2-7	.222				
963 (8)	L - Duke 70-89		Dave Leitao (2006-2009)	1-4	.200				
964 (7)	L - Wake Forest 60-79		Tony Bennett (2010-pres.)	1-2	.333				
965 (7)	L - NC State 69-106								
966 (7)	L - NC State 77-86								
967 (7)	L - Duke 78-99								
968 (5)	L - South Carolina 78-101								
969 (6)	L - Duke 86-99								
970 (7)	W - North Carolina 95-93	L - NC State 66-67							
971 (5)	W - Wake Forest 85-84	L - North Carolina 68-78							
972 (3)	W - Wake Forest 74-65	L - Maryland 57-62							
973 (5)	W - Duke 59-55	L - NC State 51-63							
974 (4)	W - Clemson 68-63	L - NC State 66-87							
975 (5)	L - NC State 85-91								
976 (6)	W - NC State 75-63	W - Maryland 73-65	W - North Carol	ina 67-62					
977 (7)	W - Wake Forest 59-57	W - Clemson 72-60	L - North Carolin	a 69-75					
978 (4)	L - Wake Forest 61-72								
979 (3)	L - NC State 78-82								
980 (5)	L - Clemson 49-57								
981 (1)	W - Georgia Tech 76-47	L - Maryland 62-85							
982 (2)	W - Clemson 56-54	W - Wake Forest 51-49 (ot)	L - North Carolin	a 45-47					
983 (2)	W - Duke 109-66	W - Georgia Tech 96-67	L - NC State 78-8	1					
984 (6)	L - Wake Forest 51-63								
985 (8)	L - Georgia Tech 48-55								
986 (5)	W - NC State 64-62	L - Duke 70-75							
987 (4)	W - Georgia Tech 55-54	L - North Carolina 82-84 (2 ot)							
988 (6)	L - Duke 48-60								
989 (3)	W - Clemson 90-73	L - Duke 58-69							
990 (5)	W - North Carolina 92-85 (ot)	W - Clemson 69-66	L - Georgia Tech	61-70					
991 (6)	W - Wake Forest 70-66	L - North Carolina 71-76							

rear (Seea)	FIRST KOUNG	Quarterrinais	Semitinais	Finais
1992 (5)		L - Georgia Tech 56-68		
1993 (5)		W - Wake Forest 61-57	L - North Carolina 56-74	
1994 (4)		W - Maryland 69-63	W - Duke 66-61	L - North Carolina 66-73
1995 (4)		W - Georgia Tech 77-67	L - Wake Forest 68-77	
1996 (7)		L - Wake Forest 60-70		
1997 (6)		L - North Carolina 68-78		
1998 (9)	L - Duke 41-63			
1999 (9)	L - Duke 67-104			
2000 (3)		L - NC State 65-76		
2001 (4)		L - Georgia Tech 69-74		
2002 (5)		L - NC State 72-92		
2003 (6)		L - Duke 76-83		
2004 (7)	W - Clemson 83-79 (ot)	L - Duke 74-84		
2005 (11)	W - Miami 66-65	L - Duke 64-76		
2006 (7)	W - Virginia Tech 60-56	L - North Carolina 79-67		
2007 (2)		L - NC State 71-79		
2008 (10)	L - Georgia Tech 94-76			
2009 (11)	L - Boston College 76-63			
2010 (9)	W - Boston College 68-62	L - Duke 57-46		
2011 (8)	L - Miami 69-62 (ot)			

Ouartorfinals

ACC TOURNAMENT SUPERLATIVES

HIGHS 109# vs. Duke (1983) 43 vs. Duke (1983) (109-66) 40 vs. Duke (1983) (40-71) 91 vs. Duke (1954) (19-91) 66.7 vs. North Carolina (1982) (22-33) 11 vs. North Carolina (1997) (11-32) 32 vs. North Carolina (1997) (11-32) 100.0* vs. Georgia Tech (1983) (5-5) 66.7 vs. North Carolina (1987) (2-3) 58.3 vs. Duke (2003) (7-12)

35 vs. Clemson (1989) (35-47)

47 vs. North Carolina (1970) (31-47) 47 vs. Clemson (1989) (35-47) 89.7 vs. North Carolina (2006) (26-29) 7-7 vs. Wake Forest (1982) 27 vs. Georgia Tech (1992) 54 vs. North Carolina (1970) +17 vs. Georgia Tech (1995) (44-27) 33 vs. N.C. State (1979) 5 vs. N.C. State (1979) 21 vs. Clemson (1989) 29 vs. N.C. State (1976) 8 vs. Maryland (1994) 16 vs. Georgia Tech (1981) VIRGINIA **Points**

Margin of Victory Field Goals Made Field Goals Attempted Field Goal Pct. 3-Point FG Made

3-Point FG Attempted 3-Point FG Pct. *

(since 3-point line adopted nationally) (min. 10 3FGA)

Free Throws Made

Free Throws Attempted

Free Throw Pct. (min. 10 FTA) **Best Perfect FT game Offensive Rebounds** Rebounds **Rebound Margin Personal Fouls** Disqualifications **Assists Turnovers Blocked Shots**

Steals

LOWS 41 vs. Duke (1998)

1 on five occasions (last: vs. Miami, 2005)

16 vs. Duke (1998) (16-47)

33 vs. North Carolina (1982) (22-33)

20.9 vs. Duke (1954) (19-91)

1 vs. Georgia Tech (1987) (1-6)

3 vs. North Carolina (1987) (2-3)

16.7 vs. Georgia Tech (1987) (1-6)

16.7 vs. Georgia Tech (1987)

20.0 vs. Georgia Tech (1990) (5-25)

20.0 vs. Duke (1994) (2-10)

1# vs. North Carolina (1982) (1-1)

1# vs. Wake Forest (1984) (1-3)

1# vs. North Carolina (1982) (1-1)

25.0# vs. Wake Forest (1962) (4-16)

5 vs. Wake Forest (1996)

14 vs. North Carolina (1982)

-35 vs. North Carolina (1960) (62-27)

11 vs. Duke (1973); vs. Boston College (2010)

0 - many times

2 vs. N.C. State (1965)

4 vs. Maryland (1972); vs. North Carolina (1997)

0 - 11 times

1 vs. North Carolina (1976),

1 vs. North Carolina (1982),

1 vs. Duke (1998)

OPPONENTS HIGHS LOWS

106, N.C. State (1965)

37, N.C. State (1965) (106-69) 37, Duke (1999) (104-67)

45, N.C. State (1965) (45-80) 99, Duke (1954) (41-99)

61.9, N.C. State (2000) (25-41)

13, N.C. State (2002) (13-18) 13, Ga. Tech (2008) (13-24)

29, Miami (2011) (10-29)

72.2, N.C. State (2002) (13-18)

72.2, N.C. State (2002) (13-18)

35, North Carolina (1956) (35-44) 44, North Carolina (1956) (35-44)

88.9, Maryland (1972) (24-27)

7-7, Duke (1973) 23, Duke (2005)

65, Duke (1954)

+35, North Carolina (1960) (62-27)

35, Clemson (1989) 4, N.C. State (1976)

22, Georgia Tech (2008)

27, Georgia Tech (1987) 13, Georgia Tech (1992) 17, Wake Forest (1984)

Margin of Victory

Field Goals Made **Field Goals Attempted** FG Pct. 3-Point FG Made

3-Point FG Attempted 3-Point FG Pct. (min. 10 3FGA)

Free Throws Made Free Throws Attempted

Free Throw Pct. (min. 10 FTA) **Best Perfect FT game Offensive Rebounds** Rebounds **Rebound Margin Personal Fouls** Disqualifications Assists

> Turnovers **Blocked Shots** Steals

47, Georgia Tech (1981) 47, North Carolina (1982)

1, N.C. State (1970) (67-66)

18, Duke (1988) (18-45)

36, Maryland (1972) (20-64)

31.3, Miami (2005) (20-64)

0, Georgia Tech (1987) (0-3)

3, Georgia Tech (1987) (0-3)

0.0, Georgia Tech (1987) (0-3)

18.2, Clemson (1990) (2-11)

18.2, Virginia Tech (2006) (2-11)

4, Clemson (1982) (4-6)

6, Clemson (1982) (4-6)

6, North Carolina (1982) (5-6)

38.9 N.C. State (1976) (7-18)

4, Wake Forest (1993)

17, Wake Forest (1982)

-17, Georgia Tech (1995) (44-27)

8, North Carolina (1982)

0, many times

4, Duke (1967)

4, Wake Forest (1978)

3, North Carolina (1982)

0, five times

1, Boston College (2010)

[#] ACC Tournament record

^{*} recorded using experimental distance of 17'9" during 1983 season only



ACC TOURNAMENT INDIVIDUAL SUPERLATIVES

Virginia		Opponent
42, Buzzy Wilkinson vs. Duke (1954)	Points	41, Charlie Scott, North Carolina (1970)
19, Gus Gerard vs. Clemson (1974)	Rebounds	19, Jay Buckley, Duke (1963)
13, Buzzy Wilkinson vs. Duke (1954) (13-44)	Field Goals Made	16, David Thompson, N.C. State (1974) (16-26)
13, Junior Burrough vs. Georgia Tech (1995) (13-23)		
44#&, Buzzy Wilkinson vs. Duke (1954) (13-44)	Field Goals Attempted	30, Charlie Scott, North Carolina (1970) (12-30)
90.9, Anthony Oliver vs. No. Carolina (1990) (10-11)	FG Pct. (min. 10 FGA)	90.0, Frank Christie, Wake Forest (1964) (9-10)
90.9, Anthony Oliver vs. No. Carolina (1990) (10-11)	FG Pct. (min. 10 FGM)	71.4, Randy Denton, Duke (1969) (10-14)
		71.4, Frank Johnson, Wake Forest (1978) (10-14)
6-6, Otis Fulton vs. North Carolina (1976)	Best Perfect FG game	6-6, Dave Chadwick, North Carolina (1971)
6, Curtis Staples vs. Wake Forest (1996) (6-11)	3-Point FG Made	8*, Mark Price, Georgia Tech (1983) (8-11)
		6, Randolph Childress, Wake Forest (1995) (6-15)
		6, Anthony Morrow, Georgia Tech (2008) (6-9)
14, Curtis Staples vs. North Carolina (1997) (5-14)	3-Point FG Attempted	15, Randolph Childress, Wake Forest (1995) (6-15)
71.4, Court. Alexander vs. No. Carolina (1997) (5-7)	3FG Pct. (min. 5 3FGA)	80.0, Illian Evtimov, N.C. State (2002) (4-5)
71.4, J.R. Reynolds vs. Miami (2005) (5-7)		80.0, Maurice Miller, Georgia Tech (2008) (4-5)
4-4*, Othell Wilson vs. Georgia Tech (1983)	Best Perfect 3FG game	4-4, Archie Miller, N.C. State (2002)
3-3, Chris Williams vs. N.C. State (2002)		4-4, Daniel Ewing, Duke (2004)
16, Buzzy Wilkinson vs. Duke (1954) (16-22)	Free Throws Made	17, Charlie Scott, North Carolina (1970) (17-21)
22#, Buzzy Wilkinson vs. Duke (1954) (16-22)	Free Throws Attempted	21, Charlie Scott, North Carolina (1970) (17-21)
100.0, Mike Owens vs. No. Carolina (1977) (10-10)	FT Pct. (min. 10 FTA)	91.7, Rakim Sanders, Boston College (2009) (11-12)
100.0, Sean Singletary vs. No. Carolina (2006) (12-12)		
12-12, Sean Singletary vs. North Carolina (2006)	Best Perfect FT game	8-8, seven times, last: Randolph Childress, WFU ('95)
12, John Johnson vs. North Carolina (1987)	Assists	11, King Rice, North Carolina (1990)
11, Chip Case vs. North Carolina (1970)	Turnovers	9, Stu Lyon, Georgia Tech (1981)
5, Tunji Soroye vs. Duke (2005)	Blocked Shots	7, Matt Geiger, Georgia Tech (1992)
7&, Othell Wilson vs. Wake Forest (1984)	Steals	9^#, Justin Gainey, N.C. State (2000)
10&, Bryant Stith vs. Georgia Tech (1992) (13 tot.)	Offensive Rebounds	8, Dale Davis, Clemson (1989) (15 tot.)
50, John Johnson vs. North Carolina (1987)	Minutes Played	48, Joe Wolf, North Carolina (1987)

* recorded using experimental distance of 17'9" during 1983 season only # ACC Tournament record & school record ^UVa opponent

VIRGINIA'S TOP-10 PERFORMANCES

Points

	<u></u>	
1.	Buzzy Wilkinson vs. Duke 1954	42
2.	Junior Burrough vs. Georgia Tech 1995	36
3.	Buzzy Wilkinson vs. Duke 1955	32
	Bryant Stith vs. North Carolina 1990	32
	J.R. Reynolds vs. Miami 2005	32
6.	Wally Walker vs. N.C. State 1975	31
	Junior Burrough vs. Wake Forest 1995	31
8.	Buzzy Wilkinson vs. Maryland 1955	30
	Gus Gerard vs. Clemson 1974	30
10.	Jim Connelly vs. Duke 1967	29
	Sean Singletary vs. North Carolina 2006	29

<u> (et</u>	<u>oounds</u>	
1.	Gus Gerard vs. Clemson 1974	19
2.	Ralph Sampson vs. Clemson 1980	18
3.	Herb Busch vs. Maryland 1957	17
	John Gidding vs. Duke 1969	17
5.	Scott McCandlish vs. Wake Forest 1972	16
6.	Rich Katstra vs. Wake Forest 1964	15
	Mike Wilkes vs. South Carolina 1968	15
	Scott McCandlish vs. North Carolina 1970	15
	Norman Nolan vs. Duke 1998	15
١0.	Five with	14
	Last: Steve Castellan vs. N.C. State 1979	

OPPONENT'S TOP-10 PERFORMANCES

Points

1.	Charlie Scott, North Carolina 1970	41
2.	David Thompson, N.C. State 1975	38
3.	David Thompson, N.C. State 1974	37
4.	Lennie Rosenbluth, North Carolina 1956	35
	Bob Verga, Duke 1967	35
6.	Ronnie Mayer, Duke 1955	34
7.	Mark Price, Georgia Tech 1983	33
8.	Archie Miller, N.C. State, 2002	32
	Daniel Ewing, Duke, 2003	32
10.	Skip Harlicka, South Carolina 1968	31

Rebounds

102	Journal	
1.	Jay Buckley, Duke 1963	19
2.	Art Heyman, Duke 1963	18
3.	Doug Moe, North Carolina 1960	17
4.	Len Chappell, Wake Forest 1962	16
5.	Carroll Youngkin, Duke 1961	15
	Dale Davis, Clemson 1989	15
	Rick Fox, North Carolina 1991	15
	Tim Duncan, Wake Forest 1996	15
9.	Nine with	14
	Last: Anthony King, Miami 2005	



Junior • Guard • 5-11 • 176 • Midlothian, Va. • Montrose Christian

2011-12 SEASON:

2011-12 GAME-BY-GAME:

FG-FGA

1-2

0-0

0-0

1-2

1-1

0-0

0-0

0-0

0-0

3FG-3FGA

1-2

0-0

0-0

0 - 1

1-1

0-0

0-0

0-0

0-0

FT-FTA

0-0

0-0

0-0

0-0

0-0

1-2

0-0

0-0

0-0

0-0

Off-Def

0-1

0-0

0-0

0-0

0-0

1-2

0-0

0-0

0-0

0-0

Total

0

0

0

3

0

0

0

0

TO

0

0 0

0 0 0

0

0 0 0 0

0 0

0 0 0 0 2 2 0

1 0 0

0

1 0 0 0 0 4 1

0 0 0 0 0 Min Pts

3

0

0

0

2 6 2

0 3

1

GP-GS

1-0

2-0

DNP DNP

DNP

3-0

DNP

4-0

DNP

DNP

DNP

5-0

DNP

DNP

DNP

DNP

6-0

DNP

7-0

DNP

DNP

DNP

8-0

DNP

DNP

9-0

DNP DNP

DNP

10-0

Opponent

Winthrop

SC State

vs. TCU

vs. Drexel

vs. Drake

Green Bay

Michigan

Longwood

at Oregon

at Seattle

UMES

Towson

at LSU

Miami

at Duke

at Georgia Tech

Boston College

Virginia Tech

at NC State

at Florida St

Wake Forest

at N.Carolina

at Clemson

Maryland

N.Carolina

Florida State

at Maryland

at Virginia Tech

Clemson

George Mason

- Had three points and two assists vs. Maryland
- Had one point, three rebounds and one assist at Georgia Tech
- Had three points vs. Maryland-Eastern Shore
- Had two points, an assist and a steal vs. Longwood
- Had three points (first career points), two steals and a rebound vs. South Carolina State
- In his third season as a walk-on member of the team

SINGLE GAME BESTS

POINTS

Season: 3 on three occasions Career: 3 on three occasions ACC: 3 vs. Maryland (2/18/12)

REBOUNDS

3 at Georgia Tech (1/19/12) Season: 3 at Georgia Tech (1/19/12) Career: ACC: 3 at Georgia Tech (1/19/12)

FG MADE

1 on four occasions Season: Career: 1 on four occasions ACC: 1 vs. Maryland (2/18/12)

FG ATTEMPTS

2 vs. SCSU (11/13/11), Longwood (12/3/11) 2 vs. SCSU (11/13/11), Longwood (12/3/11) 1 vs. Maryland (2/18/12) Season: Career:

ACC:

3 PT FG MADE Season: 1 on

1 on three occasions Career: 1 on three occasions ACC: 1 vs. Maryland (2/18/12)

3 PT FG ATTEMPTS Season: 2 vs. SC St

2 vs. SC State (11/13/11) 2 vs. SC State (11/13/11) Career: ACC: 1 vs. Maryland (2/18/12)

FT MADE

1 at Georgia Tech (1/19/12) Season: 1 at Georgia Tech (1/19/12) Career: ACC: 1 at Georgia Tech (1/19/12)

FT ATTEMPTS

2 at Georgia Tech (1/19/12) 2 at Georgia Tech (1/19/12) Season: Career: ACC: 2 at Georgia Tech (1/19/12)

ASSISTS

2 vs. Maryland (2/18/12) 2 vs. Maryland (2/18/12) 2 vs. Maryland (2/18/12) Season: Career: ACC:

TURNOVERS

vs. Wake Forest (2/8/12) Season: 1 vs. Hampton (12/23/09), WF (2/8/12) Career: ACC: 1 vs. Wake Forest (2/8/12)

BLOCKS

Season: Career: ACC:

STEALS Season:

2 vs. SC State (11/13/11) Career: 2 vs. SC State (11/13/11)

ACC:

MINUTES Season: 6 on three occasions Career: 6 on three occasions 6 vs. Wake Forest (2/8/12) ACC:

CAREE	CAREER STATISTICS															
Year	G-GS	Min-Avg.	FG-FGA	Pct.	3FG-3FGA	Pct.	FT-FTA	Pct.	Off-Def.	Reb-Avg.	PF-DQ	Ast	TO	Blk	Stl	Pts-Avg
2009-10	4-0	7-1.8	0-0	.000	0-0	.000	0-0	.000	0-1	1-0.3	2-0	0	1	0	0	0-0.0
ACC	1-0	1-1.0	0-0	.000	0-0	.000	0-0	.000	0-0	0-0.0	0-0	0	0	0	0	0-0.0
2010-11	0-0	0-0.0										-	-	-	-	
ACC	0-0	0-0.0										-	-	-	-	
2011-12	10-0	33-3.3	4-6	.667	3-5	.600	1-2	.500	1-3	4-0.4	6-0	5	1	0	3	12-1.2
ACC	5-0	15-3.0	1-1	1.000	1-1	1.000	1-2	.500	1-2	3-0.6	0-0	4	1	0	0	4-0.8
CAREER	14-0	40-2.9	4-6	.667	3-5	.600	1-2	.500	1-4	5-0.4	8-0	5	2	0	3	12-0.9
ACC	6-0	16-2.7	1-1	1.000	1-1	1.000	1-2	.500	1-2	3-0.5	0-0	4	1	0	0	4-0.7



Junior • Guard • 5-11 • 188 • Hampton, Va. • Bethel

2011-12 SEASON:

- 2012 ACC All-Defensive Team and Fans Guide ACC All-Defensive Team
- Had six points, six assists and tied a career high with four steals at Maryland
- Had 10 points and four assists vs. #22 Florida State
- Had 13 points, five rebounds and three assists vs. #7 North Carolina
- Had 13 points and five assists at Virginia Tech
- Tied a career high with 17 points at Clemson on 8-11 FGs
- Had 12 points, along with five assists at #5 North Carolina
- Had 10 points, four assists, four rebounds and no turnovers vs. Wake Forest
- Had eight points and five assists at #21 Florida State
- Had four points and six assists vs. Clemson
- Had 10 points, six assists and three steals vs. Boston College
- Had 10 points vs. Virginia Tech

2011 12 CAME DV CAME.

- Had six points, a season-high five rebounds and five assists at Georgia Tech
- Had a season-high six assists at #8 Duke
- Had four points, five assists and three steals at LSU
- Had four assists and a career-high four steals vs. Maryland-Eastern Shore
- Had 12 points, five assists and four rebounds at Oregon
- Had 11 points, four assists, three steals and three rebounds vs. George Mason
- Had seven points and four assists vs. #14 Michigan
- Had seven points and five assists vs. Green Bay
- Scored a career-high 17 points (5-6 FG, 2-2 3FG, 5-5 FT) vs. Winthrop
- Had eight points (4-5 FG), three assists and three rebounds vs. South Carolina State

2011-12	! GAM	E-BY-G <i>I</i>	AME:										
<u>Opponent</u>	GP-GS	FG-FGA	3FG-3FGA	FT-FTA	Off-Def	Total	Α	TO	Blk	Stl	PF	Min	<u>Pts</u>
SC State	1-1	4-5	0-0	0-0	0-3	3	3	1	1	0	2	29	8
Winthrop	2-2	5-6	2-2	5-5	1-1	2	1	2	0	1	4	23	17
vs. TCU	3-3	1-4	1-2	0-1	1-1	2	3	5	0	2	2	25	3
vs. Drexel	4-4	0-0	0-0	0-0	0-2	2	2	2	0	1	4	18	0
vs. Drake	5-5	0-2	0-1	1-2	0-0	0	1	3	0	1	3	33	1
Green Bay	6-6	2-4	0-0	3-3	0-0	0	5	3	1	1	0	26	7
Michigan	7-7	3-7	0-0	1-2	0-2	2	4	1	0	1	2	29	7
Longwood	8-8	2-5	0-0	0-0	0-1	1	4	1	1	3	1	22	4
George Mason		5-7	0-0	1-3	0-3	3	4	4	0	3	2	36	11
at Oregon	10-10	5-9	0-0	2-3	0-4	4	5	3	0	1	3	33	12
at Seattle	11-11	4-7	0-0	0-0	0-2	2	2	3	0	2	3	29	8
UMES	12-12	1-2	0-0	0-0	0-2	2	4	1	0	4	0	24	2
Towson	13-13	0-3	0-0	0-1	0-0	0	5	1	0	1	2	35	0
at LSU	14-14	0-4	0-0	4-5	1-1	2	5	2	0	3	1	37	4
Miami	15-15	3-7	0-1	0-0	1-1	2	4	2	0	2	3	30	6
at Duke	16-16	0-6	0-1	0-0	1-0	1	6	0	0	1	1	31	0
at Georgia Tech		3-8	0-0	0-0	0-5	5	5	2	0	2	1	25	6
Virginia Tech	18-18	4-12	1-2	1-5	1-1	2	0	3	0	3	4	30	10
Boston College		5-9	0-0	0-0	0-1	1	6	2	0	3	1	32	10
at NC State	20-20	1-3	0-0	3-6	0-2	2	1	4	0	1	1	32	5
Clemson	21-21	2-4	0-0	0-0	0-3	3	6	5	0	1	4	24	4
at Florida St	22-22	4-7	0-0	0-0	0-1	1	5	4	0	2	2	36	8
Wake Forest	23-23	5-9	0-0	0-0	0-4	4	4	0	0	1	1	29	10
at N.Carolina	24-24	4-11	0-0	4-4	0-1	1	5	4	0	0	0	37	12
at Clemson	25-25	8-11	0-0	1-1	0-4	4	3	3	1	1	4	33	17
Maryland	26-26	1-4	0-0	2-2	0-0	0	4	4	0	0	3	26	4
at Virginia Tech	27-27	4-4	1-1	4-6	0-1	1	5	4	0	1	5	29	13
N.Carolina	28-28	6-13	0-1	1-3	1-4	5	3	0	1	2	2	35	13
Florida State	29-29	4-8	0-0	2-3	0-1	1	4	1	0	0	2	37	10
at Maryland	30-30	3-8	0-1	0-2	0-2	2	6	2	0	4	0	42	6

SINGLE GAME BESTS

POINTS

17 vs. Winth (11/15/11), at Clem (2/14/12) 17 vs. Winth (11/15/11), at Clem (2/14/12) Season: Career: ACC:

17 at Clemson (2/14/12)

REBOUNDS

5 at GT (1/19/12), vs. UNC (2/25/12) 7 vs. Miami (1/16/10) Season: Career:

ACC: 7 vs. Miami (1/16/10)

FG MADE

8 at Clemson (2/14/12) Career: 8 at Clemson (2/14/12) 8 at Clemson (2/14/12) ACC:

FG ATTEMPTS

Season: 13 vs. North Carolina (2/25/12) Career: 14 at Boston College (1/19/11) ACC: 14 at Boston College (1/19/11)

3 PT FG MADE Season: 2 vs. 2 vs. Winthrop (11/15/11) Career: 2 vs. Winthrop (11/15/11) 1 on six occasions

3 PT FG ATTEMPTS Season: 2 on three

2 on three occasions 3 vs. Virginia Tech (2/19/11) Career: ACC: 3 vs. Virginia Tech (2/19/11)

FT MADE

Season: 5 vs. Winthrop (11/15/11) 5 vs. Winthrop (11/15/11) 4 at UNC (2/11/12), at VT (2/21/12) Career: ACC:

FT ATTEMPTS Season: 6 at 6 at NCSU (1/28/12), at VT (2/21/12) Career: 8 vs. Wichita State (11/24/10)

ACC: 6 on three occasions

ASSISTS Season:

6 on four occasions Career: 10 vs. Howard (1/4/11) ACC: 7 at Georgia Tech (2/23/11)

TURNOVERSSeason: 5 v

5 vs. TCU (11/18/11), Clemson (1/31/12)

Career: 6 vs. Washington (11/22/10)

ACC: 5 at FSU (2/12/11), vs. Clemson (1/31/12)

BLOCKS

Season: Career: 1 on five occasions 1 on eight occasions ACC: 1 on three occasions

Season: Career: 4 vs. UMES, at Md (3/4/12) 4 vs. UMES, at Md (3/4/12) 4 at Maryland (3/4/12) ACC:

MINUTES Season:

42 at Maryland (3/4/12) Career: 42 at Maryland (3/4/12) ACC: 42 at Maryland (3/4/12)

CAREER STATISTICS																
Year	G-GS	Min-Avg.	FG-FGA	Pct.	3FG-3FGA	Pct.	FT-FTA	Pct.	Off-Def.	Reb-Avg.	PF-DQ	Ast	TO	Blk	Stl	Pts-Avg
2009-10	31-11	512-16.5	31-84	.369	2-12	.167	9-16	.563	6-40	46-1.5	55-1	60	27	1	34	73-2.4
ACC	16-10	287-17.9	14-53	.264	0-7	.000	6-12	.500	5-18	23-1.4	34-1	31	13	1	19	34-2.1
2010-11	31-27	846-27.3	71-182	.390	5-14	.357	31-52	.596	13-60	73-2.4	72-0	109	58	2	40	178-5.7
ACC	16-14	432-27.0	39-108	.361	4-9	.444	11-18	.611	6-31	<i>37-2.3</i>	39-0	52	25	0	18	93-5.8
2011-12	30-30	907-30.2	89-189	.471	5-12	.417	35-57	.614	7-53	60-2.0	63-1	115	72	5	48	218-7.3
ACC	16-16	508-31.8	57-124	.460	2-7	.286	18-32	.563	4-31	35-2.2	34-1	67	40	2	24	134-8.4
CAREER	92-68	2265-24.6	191-455	.420	12-38	.316	75-125	.600	26-153	179-1.9	190-2	284	157	8	122	469-5.1
ACC	48-40	1227-25.6	110-285	.386	6-23	.261	35-62	.565	15-80	95-2.0	107-2	150	78	3	61	261-5.4



Freshman • Guard • 6-6 • 197 • Merrill, Wis. • Merrill

2011-12 SEASON:

- Had three points vs. #7 North Carolina
- Had seven points, three rebounds and three assists at Virginia Tech
- Had three points and three rebounds vs. Maryland
- Had three rebounds and his first career block vs. Wake Forest
- Had six points and two rebounds at Georgia Tech
- Had two points at #8 Duke

---- -- -- --- --- ---

- Had two points vs. Miami
- Made collegiate debut vs. Maryland-Eastern Shore, scoring five points

2011-12	GAM	E-BY-G <i>F</i>	AME:										
Opponent	GP-GS	FG-FGA	3FG-3FGA	FT-FTA	Off-Def	Total	Α	TO	Blk	Stl	PF	Min	<u>Pts</u>
SC State	DNP												
Winthrop	DNP												
vs. TCU	DNP												
vs. Drexel	DNP												
vs. Drake	DNP												
Green Bay	DNP												
Michigan	DNP												
Longwood	DNP												
George Mason	DNP												
at Oregon	DNP												
at Seattle	DNP												
UMES	1-0	2-6	1-4	0-0	0-0	0	0	1	0	0	2	15	5
Towson	2-0	0-0	0-0	0-0	0-0	0	0	0	0	0	0	3	0
at LSU	3-0	0-0	0-0	0-0	0-0	0	0	1	0	0	0	1	0
Miami	4-0	1-2	0-1	0-0	0-0	0	0	0	0	0	0	4	2
at Duke	5-0	1-2	0-1	0-0	0-0	0	0	0	0	0	1	10	2
at Georgia Tech	6-0	2-5	2-5	0-0	0-2	2	0	2	0	0	2	14	6
Virginia Tech	7-0	0-1	0-1	0-0	0-0	0	0	0	0	0	0	4	0
Boston College	8-0	0-1	0-1	0-0	0-1	1	0	1	0	0	1	10	0
at NC State	9-0	0-2	0-2	0-0	0-1	1	1	0	0	1	0	8	0
Clemson	10-0	0-0	0-0	0-0	0-0	0	0	0	0	0	0	5	0
at Florida St	11-0	0-1	0-1	0-0	0-0	0	0	1	0	0	0	3	0
Wake Forest	12-0	0-1	0-1	0-0	0-3	3	0	0	1	1	2	13	0
at N.Carolina	13-0	0-2	0-2	0-0	0-0	0	0	0	0	0	0	5	0
at Clemson	14-0	0-1	0-1	0-0	0-0	0	0	0	0	0	0	4	0
Maryland	15-0	1-2	1-1	0-0	0-3	3	0	0	0	0	1	17	3
at Virginia Tech	16-0	3-5	1-2	0-0	1-2	3	3	1	0	0	2	28	7
N.Carolina	17-0	1-5	1-3	0-0	0-0	0	0	0	0	0	3	19	3
Florida State	18-0	0-0	0-0	0-0	0-1	1	0	1	0	1	3	9	0
at Maryland	19-0	0-1	0-1	0-0	0-2	2	1	0	0	0	0	18	0

SINGLE GAME BESTS

POINTS Season:

7 at Virginia Tech (2/21/12) Career: 7 at Virginia Tech (2/21/12) ACC: 7 at Virginia Tech (2/21/12)

REBOUNDS Season: 3 on three occasions Career: 3 on three occasions ACC: 3 on three occasions

FG MADE Season: 3 at Virginia Tech (2/21/12) 3 at Virginia Tech (2/21/12) Career: ACC: 3 at Virginia Tech (2/21/12)

FG ATTEMPTS

6 vs. Md-Eastern Shore (12/27/11) 6 vs. Md-Eastern Shore (12/27/11) Season: Career:

ACC: 5 on three occasions

3 PT FG MADE Season: 2 at 0 2 at Georgia Tech (1/19/12) 2 at Georgia Tech (1/19/12) Career: ACC: 2 at Georgia Tech (1/19/12)

Season: 5 at Georg Career: 5 at Georg 5 at Georgia Tech (1/19/12) 5 at Georgia Tech (1/19/12) ACC: 5 at Georgia Tech (1/19/12)

FT MADE

Season: Career: ACC:

FT ATTEMPTS

Season: Career: ACC:

ASSISTS Season: Career: 3 at Virginia Tech (2/21/12) 3 at Virginia Tech (2/21/12) 3 at Virginia Tech (2/21/12) ACC:

TURNOVERS

2 at Georgia Tech (1/19/12) Career: 2 at Georgia Tech (1/19/12) ACC: 2 at Georgia Tech (1/19/12)

BLOCKS

Season: 1 vs. Wake Forest (2/8/12) Career: 1 vs. Wake Forest (2/8/12) ACC: 1 vs. Wake Forest (2/8/12)

STEALS Season: 1 on three occasions Career: 1 on three occasions ACC: 1 on three occasions

MINUTES

Season: Career: 28 at Virginia Tech (2/21/12) 28 at Virginia Tech (2/21/12) 28 at Virginia Tech (2/21/12) ACC:

CAREE	R STAT	ISTICS														
Year	G-GS	Min-Avg.	FG-FGA	Pct.	3FG-3FGA	Pct.	FT-FTA	Pct.	Off-Def.	Reb-Avg.	PF-DQ	Ast	TO	Blk	Stl	Pts-Avg
2011-12	19-0	190-10.0	11-37	.297	6-27	.222	0-0	.000	1-15	16-0.8	17-0	5	8	1	3	28-1.5
ACC	16-0	171-10.7	9-31	.290	5-23	.217	0-0	.000	1-15	16-1.0	15-0	5	6	1	3	23-1.4
CAREER	19-0	190-10.0	11-37	.297	6-27	.222	0-0	.000	1-15	16-0.8	17-0	5	8	1	3	28-1.5
ACC	16-0	171-10.7	9-31	.290	5-23	.217	0-0	.000	1-15	16-1.0	15-0	5	6	1	3	23-1.4

ASSANE SENE





Senior • Center • 7-0 • 239 • Saint-Louis, Senegal • South Kent Prep

2011-12 SEASON:

- Will not play in games again this season even if physically able because of a violation of team rules
- Suffered a fracture in his right ankle at Georgia Tech on Jan. 19 and underwent surgery on Jan. 20
- Ranks T-6th in Virginia history with 108 career blocks
- Had six points and four rebounds at #8 Duke
- Had five points, five rebounds and four blocks vs. George Mason
- Had nine points and five rebounds vs. Longwood
- Had eight points and four rebounds vs. Green Bay
- Had four points, five rebounds and four blocks vs. Drexel
- Had 10 points (3-4 FG, 4-4 FT) and three rebounds vs. Winthrop
- Had seven points and five rebounds vs. South Carolina State

3FG-3FGA

0-0

0-0

0-0

0-0

0-0

0-0

0-0

0-0

0-0

0-0

0-0

0-0

0-0

0-0

0-0

0-0

0-0

FT-FTA

1-1

4-4

3-4

0-0

1-2

2-2

0-0

5-6

1-2

0-0

1-6

0-0

3-4

0-0

1-2

2-2

Off-Def

1-4

0-3

2-2

2-3

1-0

0 - 4

2-2

1-4

3-2

2-3

0 - 3

1-2

4-1

0-2

1-1

0-4

1-2

Total

5

3

4

4

5

5

3

5

4

TO Blk

0

0 0 0 4 20

0

0

0

0 3 3

0

4

0 0 3 20

0 0 4 23 6

0 2

0

0

0 4

0 3

0 2 18 3

0

0 3 18 3

4

4

2 20 9

4 31

2

0

0

0

0

0 0

0

0

0

0 0 0 0 3 24 3

0

Min Pts

19

26

19

33

18 14

19 0

20

13 2

10

5

7

8

5

SINGLE GAME BESTS

POINTS

Season: 10 vs. Winthrop (11/15/11)

Career: 15 at Wake (1/29/11), at Md. (3/5/11) ACC: 15 at Wake (1/29/11), at Md. (3/5/11)

REBOUNDS

 Season:
 5 on six occasions

 Career:
 15 vs. Maryland (1/27/11)

 ACC:
 15 vs. Maryland (1/27/11)

FG MADE

Season: 3 on four occasions Career: 7 at Maryland (3/5/11) ACC: 7 at Maryland (3/5/11)

FG ATTEMPTS

Season: 6 vs. SC State (11/13/11)
Career: 10 at Wake Forest (1/29/11)
ACC: 10 at Wake Forest (1/29/11)

3 PT FG MADE Season: --

Career: --ACC: --

3 PT FG ATTEMPTS Season: --

Career: --

FT MADE

Season: 5 vs. Longwood (12/3/11)
Career: 7 at Minnesota (11/29/10)
ACC: 3 on three occasions

FT ATTEMPTS

Season: 6 vs. Longwood (12/3/11), at Seattle (12/21/11)
Career: 8 at Minn (11/29/10), at Wake (1/29/11)

ACC: 8 at Wake Forest (1/29/11)

ASSISTS

Season: 1 on six occasions
Career: 2 vs. Auburn (12/20/08)
ACC: 1 on four occasions

TURNOVERS

 Season:
 3 at LSU (1/2/12)

 Career:
 6 vs. Maryland (1/27/11)

 ACC:
 6 vs. Maryland (1/27/11)

BLOCKS

Season: 4 vs. Drexel (11/19/11), GMU (12/6/11) Career: 5 vs. Hampton (12/23/09), at BC (1/19/11)

ACC: 5 at Boston College (1/19/11)

STEALS Season:

Season: 3 vs. Drake (11/21/11) Career: 3 vs. Drake (11/21/11)

ACC: 2 at FSU (2/12/11), at GT (2/23/11)

MINUTES

Season: 33 vs. Drexel (11/19/11)
Career: 34 at Maryland (3/5/11)
ACC: 34 at Maryland (3/5/11)

Winthrop	2-2	3-4
vs. TCU	3-3	1-2
vs. Drexel	4-4	2-5
vs. Drake	5-5	3-5
Green Bay	6-6	3-4
Michigan	7-7	0-1
Longwood	8-8	2-3
George Mason	9-9	2-4
at Oregon	10-10	2-5
at Seattle	11-11	1-2
UMES	12-12	2-4
Towson	13-13	0-3
at LSU	14-14	2-5
Miami	15-15	1-3
at Duke	16-16	2-2
at Georgia Tech	17-17	1-1

2011-12 GAME-BY-GAME:

FG-FGA

3-6

GP-GS

1-1

Opponent

SC State

Longwood	8-8
George Mason	9-9
at Oregon	10-10
at Seattle	11-11
UMES	12-12
Towson	13-13
at LSU	14-14
Miami	15-15
at Duke	16-16
at Georgia Tech	17-17
Virginia Tech	DNP
Boston College	DNP
at NC State	DNP
Clemson	DNP
at Florida St	DNP
Wake Forest	DNP
at N.Carolina	DNP
at Clemson	DNP
Maryland	DNP
at Virginia Tech	DNP
N.Carolina	DNP
Florida State	DNP

at Maryland

DNP

CAREER STATISTICS

~~~~																
Year	G-GS	Min-Avg.	FG-FGA	Pct.	3FG-3FGA	Pct.	FT-FTA	Pct.	Off-Def.	Reb-Avg.	PF-DQ	Ast	TO	Blk	Stl	Pts-Avg
2008-09	22-16	381-17.3	25-65	.385	0-0	.000	6-21	.286	36-65	101-4.6	61-2	6	18	35	0	56-2.5
ACC	14-12	245-17.5	15-42	.357	0-0	.000	1-8	.125	24-36	60-4.3	35-1	0	12	20	0	31-2.2
2009-10	25-5	316-12.6	14-42	.333	0-0	.000	11-18	.611	27-63	90-3.6	50-1	4	13	19	4	39-1.6
ACC	14-2	176-12.6	4-15	.267	0-0	.000	4-5	.800	13-33	46-3.3	32-0	2	9	5	2	12-0.9
2010-11	31-27	697-22.5	59-112	.527	0-0	.000	39-70	.557	62-109	171-5.5	91-1	3	35	39	10	157-5.1
ACC	16-16	437-27.3	45-75	.600	0-0	.000	22-46	.478	38-71	109-6.8	51-1	2	25	27	7	112-7.0
2011-12	17-17	355-20.9	30-59	.508	0-0	.000	24-35	.686	21-42	63-3.7	51-0	6	18	15	6	84-4.9
ACC	3-3	60-20.0	4-6	.667	0-0	.000	3-4	.750	2-7	9-3.0	9-0	0	2	1	0	11-3.7
CAREER	95-65	1749-18.4	128-278	.460	0-0	.000	80-144	.556	146-279	425-4.5	253-4	19	84	108	20	336-3.5
ACC	47-33	918-19.5	68-138	.493	0-0	.000	30-63	.476	77-147	224-4.8	127-2	4	48	53	9	166-3.5



### Sophomore • Guard • 6-6 • 211 • Chelan, Wash. • Chelan

#### 2011-12 SEASON:

- Suffered a fractured bone in his left hand at UNC on Feb. 11, but it will be protected when he plays and he will be closely monitored
- Has scored in double figures in 20 games this season
- Had 12 points, five rebounds, three assists and a career-high three blocks vs. #7 North Carolina
- Had 11 points (3-4 3FG) vs. Wake Forest
- Had 16 points and five rebounds at #21 Florida State
- Had a season high and matched his ACC career high with 19 points (5-6 3FG) vs. Clemson
- Had 12 points and five rebounds at NC State
- Had 10 points and seven rebounds vs. Virginia Tech
- Had 16 points, five rebounds and three assists at Georgia Tech
- Had 14 points and five rebounds at #8 Duke
- Had 14 points and five rebounds at LSU
- Had 17 points and seven rebounds vs. Towson
- Had 14 points at Seattle
- Had 15 points and five rebounds at Oregon
- Had 11 points and four rebounds vs. George Mason
- Had 13 points vs. Longwood
- Had 18 points, seven rebounds and tied a career high with four steals vs. #14 Michigan
- Had 18 points vs. Drake
- Had 12 points vs. Drexel
- Had 13 points, six rebounds and three assists vs. TCU
- Had 13 points, six rebounds and four assists vs. South Carolina State

2011-12													
<u>Opponent</u>	GP-GS	FG-FGA	3FG-3FGA	FT-FTA	Off-Def	Total	Α	TO	Blk	Stl	PF	Min	Pts
SC State	1-1	4-10	3-8	2-2	1-5	6	4	1	0	1	0	26	13
Winthrop	2-2	2-10	2-8	0-0	0-2	2	2	1	0	0	2	35	6
vs. TCU	3-3	3-9	2-6	5-6	0-6	6	3	0	0	0	2	26	13
vs. Drexel	4-4	3-6	1-3	5-5	0-1	1	1	1	0	1	2	30	12
vs. Drake	5-5	6-11	0-2	6-6	0-1	1	2	3	0	1	2	35	18
Green Bay	6-6	2-3	1-1	3-4	2-4	6	1	0	0	1	1	29	8
Michigan	7-7	5-12	3-7	5-5	1-6	7	0	1	1	4	2	36	18
Longwood	8-8	5-10	0-4	3-3	0-1	1	1	1	0	0	1	24	13
George Mason	9-9	5-6	1-2	0-1	0-4	4	2	3	0	0	3	22	11
at Oregon	10-10	6-13	2-4	1-1	1-4	5	0	1	0	1	1	35	15
at Seattle	11-11	4-8	1-4	5-6	0-1	1	2	2	0	2	4	33	14
UMES	12-12	4-9	2-5	0-0	0-2	2	3	0	2	0	0	27	10
Towson	13-13	5-11	2-5	5-9	3-4	7	0	0	0	1	2	35	17
at LSU	14-14	5-9	2-3	2-2	1-4	5	2	3	0	2	1	35	14
Miami	15-15	1-5	1-2	0-1	0-2	2	0	3	0	1	3	29	3
at Duke	16-16	5-11	1-4	3-4	3-2	5	2	0	0	0	2	25	14
at Georgia Tech		7-10	1-1	1-2	1-4	5	3	1	1	0	2	27	16
Virginia Tech	18-18	4-8	0-3	2-4	4-3	7	1	3	1	1	2	37	10
Boston College		3-7	2-3	0-0	0-5	5	1	1	0	0	4	26	8
at NC State	20-20	4-9	2-4	2-2	1-4	5	1	1	1	0	0	32	12
Clemson	21-21	7-9	5-6	0-0	1-2	3	3	1	0	0	2	36	19
at Florida St	22-22	5-12	3-8	3-4	1-4	5	2	3	0	1	4	33	16
Wake Forest	23-23	4-8	3-4	0-0	0-3	3	2	1	0	1	2	22	11
at N.Carolina	24-24	2-9	2-5	2-4	2-3	5	2	2	0	1	2	35	8
at Clemson	25-24	1-5	0-4	0-0	1-1	2	0	3	0	0	3	21	2
Maryland	26-25	3-7	0-1	0-0	1-3	4	0	0	0	0	2	17	6
at Virginia Tech		1-4	0-3	0-0	0-1	1	3	3	0	2	2	32	2
N.Carolina	28-27	5-10	2-5	0-1	2-3	5	3	0	3	0	0	28	12
Florida State	29-28	2-8	2-3	3-4	1-0	1	5	5	1	1	3	35	9
at Maryland	30-29	2-7	1-1	2-2	2-4	6	2	0	1	0	5	37	7

### **SINGLE GAME BESTS**

**POINTS** 

Season: 19 vs. Clemson (1/31/12) Career: 24 at Minnesota (11/29/10)

ACC: 19 vs. NCSU (3/1/11), Clemson (1/31/12)

**REBOUNDS** 

7 on three occasions Season:

Career: 10 vs. Boston College (2/26/11) ACC: 10 vs. Boston College (2/26/11)

**FG MADE** 

7 at GT (1/19/12), vs. Clemson (1/31/12) 8 vs. Wash (11/22/10), at Minn (11/29/10) Season: Career: ACC: 7 at GT (1/19/12), vs. Clemson (1/31/12)

**FG ATTEMPTS** 

Season:

13 at Oregon (12/18/11) 14 vs. Radford (12/7/10), at FSU (2/12/11) Career:

ACC: 14 at Florida State (2/12/11)

**3 PT FG MADE** Season: 5 vs.

5 vs. Clemson (1/31/12) 5 vs. Howard (1/4/11), Clemson (1/31/12) Career:

ACC: 5 vs. Clemson (1/31/12)

3 PT FG ATTEMPTS Season: 8 on three

8 on three occasions Career: 10 vs. Radford (12/7/10)

9 at FSU (2/12/11), at GT (2/23/11) ACC:

**FT MADE** 

6 vs. Drake (11/21/11) Season: 7 vs. NC State (3/1/11) Career: ACC: 7 vs. NC State (3/1/11)

**FT ATTEMPTS** 

9 vs. Towson (12/30/11) 9 vs. Towson (12/30/11) Season: Career: ACC: 7 vs. NC State (3/1/11)

**ASSISTS** 

5 vs. Florida State (3/1/12) 5 vs. Florida State (3/1/12) Season: Career: 5 vs. Florida State (3/1/12) ACC:

**TURNOVERS** 

5 vs. Florida State (3/1/12) Career: 5 vs. Florida State (3/1/12) ACC: 5 vs. Florida State (3/1/12)

**BLOCKS** 

Season: 3 vs. North Carolina (2/25/12) 3 vs. North Carolina (2/25/12) Career: ACC: 3 vs. North Carolina (2/25/12)

STEALS Season:

4 vs. Michigan (11/29/11)

Career: 4 vs. Miami (3/10/11), Michigan (11/29/11) ACC: 3 at Miami (2/5/11), vs. VT (2/19/11)

**MINUTES** 

37 vs. VT (1/22/12), at Md (3/4/12) Season: Career: 41 at Miami (2/5/11)

41 at Miami (2/5/11) ACC:

CAREE	R STAT	ISTICS														
Year	G-GS	Min-Avg.	FG-FGA	Pct.	3FG-3FGA	Pct.	FT-FTA	Pct.	Off-Def.	Reb-Avg.	PF-DQ	Ast	TO	Blk	Stl	Pts-Avg
2010-11	31-25	910-29.4	107-256	.418	65-156	.417	44-58	.759	35-100	135-4.4	69-2	39	49	11	27	323-10.4
ACC	16-13	512-32.0	55-140	.393	39-93	.419	30-39	.769	18-63	81-5.1	35-2	22	25	6	13	179-11.2
2011-12	30-29	900-30.0	115-256	.449	47-119	.395	60-78	.769	29-89	118-3.9	61-1	53	44	11	22	337-11.2
ACC	16-15	472-29.5	56-129	.434	<i>25-57</i>	.439	18-28	.643	20-44	64-4.0	38-1	30	27	8	8	155-9.7
CAREER	61-54	1810-29.7	222-512	.434	112-275	.407	104-136	.765	64-189	253-4.1	130-3	92	93	22	49	660-10.8
ACC	32-28	984-30.8	111-269	413	64-150	427	48-67	716	38-107	145-4 5	73-3	52	52	14	21	334-104





Senior • Guard • 6-1 • 184 • Philadelphia, Pa. • The William Penn Charter School

#### 2011-12 SEASON:

- · Missed the first two games this season due to injury
- One of two fifth-year seniors on the team (Mike Scott)
- Enters the ACC Tournament 5th in school history with 198 career 3-pointers
- Has scored in double figures in 12 games this season
- Had 20 points and six rebounds at Maryland
- Had 11 points vs. #7 North Carolina
- Had 13 points, six rebounds and three assists at Virginia Tech
- Had 11 points and four rebounds vs. Maryland
- Had six assists at Clemson
- Had 12 points (4-5 3FG) at NC State
- Had 10 points at Georgia Tech

2011 12 CAME DV CAME.

- Had 17 points and three steals at LSU
- Had 20 points and five rebounds vs. Towson
- Had six assists vs. Maryland-Eastern Shore
- Had 11 points at Seattle
- Had nine points and four assists at Oregon
- Had 18 points (6-11 FG, 4-6 3FG) and four steals vs. George Mason
- Had 14 points, seven assists, five rebounds and three steals vs. Longwood
- Had 11 points and six assists vs. #14 Michigan
- · Had eight points and five rebounds vs. Drexel

2011-12	GAM	E-BY-G <i>F</i>	AME:										
Opponent	GP-GS	FG-FGA	3FG-3FGA	FT-FTA	Off-Def	Total	Α	TO	Blk	Stl	PF	Min	Pts
SC State	DNP												
Winthrop	DNP												
vs. TCU	1-0	2-2	2-2	0-1	0-0	0	1	1	0	0	0	21	6
vs. Drexel	2-0	2-7	1-4	3-4	0-5	5	0	2	0	2	0	22	8
vs. Drake	3-0	1-3	0-1	2-3	0-3	3	1	1	0	3	4	19	4
Green Bay	4-1	1-4	0-2	0-0	0-1	1	1	1	0	2	2	21	2
Michigan	5-2	3-10	3-10	2-2	0-1	1	6	1	0	1	1	34	11
Longwood	6-3	5-10	4-9	0-0	1-4	5	7	2	0	3	3	28	14
George Mason	7-4	6-11	4-6	2-2	0-2	2	1	1	1	4	0	32	18
at Oregon	8-5	3-10	3-8	0-0	0-3	3	4	1	0	0	2	34	9
at Seattle	9-6	3-5	3-5	2-2	0-3	3	3	3	0	1	3	37	11
UMES	10-7	1-5	1-5	0-0	0-2	2	6	0	0	1	1	27	3
Towson	11-8	6-12	4-8	4-4	2-3	5	2	3	0	2	0	35	20
at LSU	12-9	6-12	4-7	1-2	0-2	2	1	2	0	3	2	34	17
Miami	13-10	2-8	2-7	0-0	0-2	2	2	0	0	0	1	35	6
at Duke	14-11	0-8	0-5	0-0	0-3	3	5	3	0	2	1	37	0
at Georgia Tech		4-8	2-6	0-0	0-3	3	1	1	0	0	3	29	10
Virginia Tech	16-13	0-7	0-6	5-6	1-6	7	1	1	0	0	2	37	5
Boston College	17-14	3-8	2-4	0-0	0-3	3	2	2	0	4	3	32	8
at NC State	18-15	4-6	4-5	0-0	0-4	4	3	4	0	1	2	36	12
Clemson	19-16	2-8	1-7	0-1	0-4	4	4	1	0	1	1	36	5
at Florida St	20-17	2-7	1-5	0-0	0-2	2	3	2	0	1	3	37	5
Wake Forest	21-18	1-4	0-2	2-2	0-4	4	4	0	0	2	0	22	4
at N.Carolina	22-19	1-7	1-6	0-0	2-4	6	1	2	0	0	4	35	3
at Clemson	23-20	1-5	1-5	0-0	0-4	4	6	2	0	2	2	38	3
Maryland	24-21	3-7	2-5	3-4	0-4	4	1	2	0	2	2	30	11
at Virginia Tech	25-22	5-9	3-7	0-0	0-6	6	3	1	0	2	5	27	13
N.Carolina	26-23	4-12	3-10	0-0	0-3	3	1	1	1	0	0	36	11
Florida State	27-24	3-8	2-6	0-0	0-1	1	1	4	1	3	1	39	8
at Maryland	28-25	6-14	4-9	4-6	0-6	6	2	4	0	1	3	44	20

### **SINGLE GAME BESTS**

**POINTS** 

Season: 20 vs. Towson (12/30/11), at Md (3/4/12) Career: 25 at Maryland (3/5/11)

ACC: 25 at Maryland (3/5/11)

**REBOUNDS** 

7 vs. Virginia Tech (1/22/12) Season:

8 on three occasions Career:

ACC: 8 at NCSU (1/9/10), at Clemson (2/20/10)

**FG MADE** 

6 on four occasions Season:

8 vs. Liberty (11/25/08), vs. BC (3/11/10) 7 at FSU (2/12/11), at Md. (3/5/11) Career: ACC:

**FG ATTEMPTS** 

14 at Maryland (3/4/12) Season: 16 at Florida State (2/12/11) 16 at Florida State (2/12/11) Career: ACC:

**3 PT FG MADE** Season: 4 on

4 on six occasions 6 vs. Liberty (11/25/08), at Md. (3/5/11) Career:

ACC: 6 at Maryland (3/5/11)

3 PT FG ATTEMPTS Season: 10 on three 10 on three occasions 11 at Florida State (2/12/11)

Career: ACC: 11 at Florida State (2/12/11)

**FT MADE** 

5 vs. Virginia Tech (1/22/12) Season: Career: 5 at Md (3/5/11), vs. VT (1/22/12) ACC: 5 at Md (3/5/11), vs. VT (1/22/12)

**FT ATTEMPTS** 

6 vs. VT (1/22/12), at Md (3/4/12) Season: Career: 8 vs. Florida State (1/24/09) ACC: 8 vs. Florida State (1/24/09)

**ASSISTS** 

Season: Career: 7 vs. Longwood (12/3/11) 8 at Virginia Tech (1/10/09) 8 at Virginia Tech (1/10/09) ACC:

**TURNOVERS** 

4 on three occasions 6 vs. Clemson (2/15/09) Career: 6 vs. Clemson (2/15/09) ACC:

**BLOCKS** 

1 on three occasions Season: Career: 3 at Miami (2/5/11) ACC: 3 at Miami (2/5/11)

STEALS Season:

4 vs. GMU (12/6/11), BC (1/26/12) Career: 5 vs. Florida State (1/24/09) ACC: 5 vs. Florida State (1/24/09)

**MINUTES** 

Season: Career: 44 at Maryland (3/4/12) 44 at Maryland (3/4/12) 44 at Maryland (3/4/12) ACC:

CAREE	R STAT	ISTICS														
Year	G-GS	Min-Avg.	FG-FGA	Pct.	3FG-3FGA	Pct.	FT-FTA	Pct.	Off-Def.	Reb-Avg.	PF-DQ	Ast	TO	Blk	Stl	Pts-Avg
2007-08	8-0	62-7.8	3-12	.250	1-7	.143	0-2	.000	3-6	9-1.1	8-0	15	9	1	3	7-0.9
ACC																
2008-09	28-15	669-23.9	82-213	.385	33-105	.314	20-35	.571	9-57	66-2.4	68-2	84	70	2	36	217-7.8
ACC	16-7	362-22.6	32-101	.317	12-56	.214	6-16	.375	6-27	33-2.1	33-0	44	37	0	18	82-5.1
2009-10	31-29	899-29.0	94-252	.373	61-162	.377	27-34	.794	12-107	119-3.8	63-0	80	57	8	38	276-8.9
ACC	16-14	461-28.8	38-128	.297	24-83	.289	15-18	.833	6-61	67-4.2	30-0	41	23	3	14	115-7.2
2010-11	24-11	614-25.6	63-177	.356	46-119	.387	16-28	.571	10-64	74-3.1	44-1	54	29	4	32	188-7.8
ACC	16-9	444-27.8	45-123	.366	34-78	.436	13-19	.684	8-44	52-3.3	33-1	42	18	3	22	137-8.6
2011-12	28-25	894-31.9	80-217	.369	57-162	.352	30-39	.769	6-88	94-3.4	51-1	73	48	3	43	247-8.8
ACC	16-16	550-34.4	41-126	.325	28-95	.295	14-19	.737	3-59	62-3.9	33-1	40	30	2	21	124-7.8
CAREER	119-80	3138-26.4	322-871	.370	198-555	.357	93-138	.674	40-322	362-3.0	234-4	306	213	18	152	935-7.9
ACC	64-46	1817-284	156-478	326	98-312	314	48-72	667	23-191	214-33	129-2	167	108	8	75	458-72



Freshman • Guard • 6-5 • 215 • Norcross, Ga. • Greater Atlanta Christian School

#### 2011-12 SEASON:

- Missed the last two games of the regular season and will miss the remainder of the season with a broken bone in his left foot
- Had 14 points (5-6 FG) vs. Maryland
- Had nine points and three assists at Clemson in his first career start
- Had six points and four rebounds at #5 North Carolina
- Had 10 points (4-5 FG, 2-3 3FG) and two assists vs. Wake Forest
- Had 10 points at #21 Florida State
- Had seven points at NC State
- Had six points, a career-high seven rebounds, three assists and two steals vs. Boston College
- Had eight points vs. Virginia Tech
- Had five points at #8 Duke
- Had five points, four rebounds and two assists in ACC debut vs. Miami
- Had nine points and five rebounds vs. Towson
- Had 10 points (8-9 FTs, including 6-6 in final 2:04) and three assists at Seattle
- Had nine points and six rebounds at Oregon
- Had seven points vs. George Mason
- Had six points and three rebounds vs. Longwood
- Had 16 points (5-7 FG, 3-4 3FG) and five rebounds vs. #14 Michigan
- Had two points, four rebounds, three assists and two blocks vs. Green Bay
- Had eight points and five rebounds vs. Drake
- Had eight points, three assists and three rebounds vs. Winthrop
- Had nine points, four assists and two rebounds vs. South Carolina State in collegiate debut

2011-12	GAM	E-BY-G	AME:										
Opponent	GP-GS	FG-FGA	3FG-3FGA	FT-FTA	Off-Def	Total	Α	TO	Blk	Stl	PF	Min	Pts
SC State	1-0	2-3	1-2	4-4	0-2	2	4	2	0	1	0	22	9
Winthrop	2-0	2-6	2-5	2-2	2-1	3	3	2	0	1	3	30	8
vs. TCU	3-0	1-4	1-3	3-4	0-1	1	0	4	0	0	2	16	6
vs. Drexel	4-0	1-3	0-1	0-0	1-2	3	0	1	0	1	0	18	2
vs. Drake	5-0	3-7	0-0	2-2	0-5	5	2	1	0	1	2	29	8
Green Bay	6-0	0-3	0-1	2-2	0-4	4	3	2	2	0	1	19	2
Michigan	7-0	5-7	3-4	3-6	2-3	5	1	2	0	0	1	24	16
Longwood	8-0	2-7	1-3	1-2	0-3	3	2	1	0	0	1	20	6
George Mason	9-0	3-8	1-4	0-0	0-1	1	0	1	0	0	2	17	7
at Oregon	10-0	4-8	1-3	0-0	1-5	6	1	1	0	0	1	24	9
at Seattle	11-0	1-5	0-1	8-9	0-0	0	3	1	0	0	2	18	10
UMES	12-0	1-7	1-4	0-0	0-4	4	4	3	0	0	1	23	3
Towson	13-0	2-9	1-5	4-4	1-4	5	1	2	0	0	1	20	9
at LSU	14-0	1-2	0-0	0-0	0-2	2	0	2	0	1	1	13	2
Miami	15-0	2-5	1-1	0-0	2-2	4	2	2	0	0	1	21	5
at Duke	16-0	2-7	1-3	0-0	1-1	2	0	1	0	0	1	17	5
at Georgia Tech	17-0	1-5	0-2	1-2	1-2	3	1	0	1	0	0	18	3
Virginia Tech	18-0	2-5	0-2	4-5	0-2	2	1	2	0	0	2	25	8
Boston College	19-0	3-7	0-2	0-0	0-7	7	3	1	0	2	0	32	6
at NC State	20-0	3-7	1-4	0-0	0-1	1	0	1	0	1	1	28	7
Clemson	21-0	1-4	0-1	0-0	1-1	2	1	0	0	0	1	22	2
at Florida St	22-0	4-9	2-3	0-0	1-0	1	0	2	0	1	4	22	10
Wake Forest	23-0	4-5	2-3	0-0	0-1	1	2	3	0	1	2	25	10
at N.Carolina	24-0	2-6	0-2	2-3	0-4	4	0	2	0	0	2	24	6
at Clemson	25-1	4-8	1-4	0-0	0-2	2	3	4	0	2	2	34	9
Maryland	26-1	5-6	2-2	2-2	0-3	3	1	0	0	1	1	27	14
at Virginia Tech	27-1	1-2	0-1	0-1	0-0	0	0	0	0	1	2	13	2
N.Carolina Florida State at Maryland	28-1 DNP DNP	1-4	0-2	2-2	1-1	2	0	1	0	0	1	25	4

### **SINGLE GAME BESTS**

**POINTS** 

Season: 16 vs. Michigan (11/29/11) Career: 16 vs. Michigan (11/29/11) ACC: 14 vs. Maryland (2/18/12)

**REBOUNDS** 

7 vs. Boston College (1/26/12) Season: 7 vs. Boston College (1/26/12) Career: ACC: 7 vs. Boston College (1/26/12)

**FG MADE** 

5 vs. Michigan (11/29/11), Md. (2/18/12) 5 vs. Michigan (11/29/11), Md. (2/18/12) Season: Career: ACC: 5 vs. Maryland (2/18/12)

**FG ATTEMPTS** 

9 vs. Towson (12/30/11), at FSU (2/4/12) 9 vs. Towson (12/30/11), at FSU (2/4/12) Season: Career: 9 at Florida State (2/4/12) ACC:

**3 PT FG MADE** Season: 3 vs. 3 vs. Michigan (11/29/11) Career: 3 vs. Michigan (11/29/11) ACC: 2 on three occasions

3 PT FG ATTEMPTS Season: 5 vs. Winth

5 vs. Winthrop (11/15/11), Towson (12/30/11) 5 vs. Winthrop (11/15/11), Towson (12/30/11) Career: ACC: 4 at NC State (1/28/12), at Clem (2/14/12)

**FT MADE** 

8 at Seattle (12/21/11) Season: 8 at Seattle (12/21/11) Career: ACC: 4 vs. Virginia Tech (1/22/12)

**FT ATTEMPTS** 

9 at Seattle (12/21/11) 9 at Seattle (12/21/11) Season: Career: ACC: 5 vs. Virginia Tech (1/22/12)

**ASSISTS** 

4 vs. SCSU (11/13/11), UMES (12/27/11) 4 vs. SCSU (11/13/11), UMES (12/27/11) 3 vs. BC (1/26/12), at Clem (2/14/12) Season: Career: ACC:

**TURNOVERS** 

4 vs. TCU (11/18/11) , at Clem (2/14/12) 4 vs. TCU (11/18/11) , at Clem (2/14/12) Season: Career:

ACC: 4 at Clemson (2/14/12)

**BLOCKS** 

2 vs. Green Bay (11/25/11) Season: 2 vs. Green Bay (11/25/11) Career: ACC: 1 at Georgia Téch (1/19/12)

STEALS Season: 2 vs. BC (1/26/12), at Clem (2/14/12) 2 vs. BC (1/26/12), at Clem (2/14/12) Career: ACC: 2 vs. BC (1/26/12), at Clem (2/14/12)

**MINUTES** 

34 at Clemson (2/14/12) Season: Career: 34 at Clemson (2/14/12) ACC: 34 at Clemson (2/14/12)

CAREE	R STAT	ISTICS														
Year	G-GS	Min-Avg.	FG-FGA	Pct.	3FG-3FGA	Pct.	FT-FTA	Pct.	Off-Def.	Reb-Avg.	PF-DQ	Ast	TO	Blk	Stl	Pts-Avg
2011-12	28-1	626-22.4	63-159	.396	22-68	.324	40-50	.800	14-64	78-2.8	38-0	38	44	3	14	188-6.7
ACC	14-1	333-23.8	35-80	.438	10-32	.313	11-15	.733	7-27	34-2.4	20-0	14	19	1	9	91-6.5
CAREER	28-1	626-22.4	63-159	.396	22-68	.324	40-50	.800	14-64	78-2.8	38-0	38	44	3	14	188-6.7
ACC	14-1	333-23.8	35-80	.438	10-32	.313	11-15	.733	7-27	34-2.4	20-0	14	19	1	9	91-6.5



Senior • Forward • 6-8 • 237 • Chesapeake, Va. • Hargrave Military Academy

#### 2011-12 SEASON:

- First-team All-ACC
- 3rd-Team Sporting News All-American
- USBWA All-District III
- Wooden Award Midseason Top 25 list and Oscar Robertson Trophy Midseason Watch List
- ACC's leading active scorer (1,500 pts) and rebounder (928 rebs)
- Ranks 4th in Virginia history in career rebounding and 16th in career scoring
- His 33 career double-doubles rank 3rd in UVa history
- Four-time ACC Player of the Week (Dec. 19, Dec. 26, Jan. 9, Mar. 5)
- Seven of his 10 20-point games this season came against ACC opponents
- Had a career-high 35 points along with 11 rebounds at Maryland
- Had 28 points and 10 rebounds vs. #22 Florida State
- Had 20 points and nine rebounds at Virginia Tech
- Had 25 points and seven rebounds, vs. Maryland
- Had 19 points vs. Wake, tying the UVa record for best perfect game shooting (9-9 FG)
- Had 23 points and 10 rebounds vs. Clemson
- Had 23 points and nine rebounds at #8 Duke
- Had 23 points along with eight rebounds vs. Miami
- Had 33 points and 14 rebounds at Seattle
- Had 17 points and 13 rebounds at Oregon
- Had 20 points, nine rebounds and tied a career high with four assists vs. Longwood
- Had 18 points, 11 rebounds and three assists vs. #14 Michigan
- Had 21 points and 10 rebounds vs. Drexel

**2011-12 GAME-BY-GAME:** 

	OAIIII	- 0: 0/	*1141F*										
Opponent	GP-GS	FG-FGA	3FG-3FGA	FT-FTA	Off-Def	Total	Α	TO	Blk	Stl	PF	Min	Pts
SC State	1-1	3-9	0-0	2-4	7-8	15	2	1	0	1	2	24	8
Winthrop	2-2	6-9	0-0	6-6	1-7	8	0	2	1	0	1	30	18
vs. TCU	3-3	5-10	0-0	3-6	3-5	8	2	3	0	3	2	35	13
vs. Drexel	4-4	6-14	1-2	8-10	1-9	10	2	0	0	0	1	34	21
vs. Drake	5-5	4-6	0-1	6-6	2-7	9	2	4	0	0	3	35	14
Green Bay	6-6	6-9	0-0	3-5	3-7	10	0	2	1	1	0	27	15
Michigan	7-7	6-11	0-1	6-7	3-8	11	3	2	1	1	0	30	18
Longwood	8-8	6-6	1-1	7-8	5-4	9	4	2	0	0	0	24	20
George Mason	9-9	3-3	1-1	4-6	1-1	2	1	3	0	1	4	27	11
at Oregon	10-10	5-7	0-0	7-7	5-8	13	1	1	0	0	3	28	17
at Seattle	11-11	12-14	0-0	9-11	6-8	14	2	3	1	0	2	37	33
UMES	12-12	8-12	0-0	1-1	2-4	6	2	2	0	0	2	15	17
Towson	13-13	3-7	0-1	1-2	1-1	2	1	2	0	1	4	26	7
at LSU	14-14	5-9	0-0	2-2	1-8	9	2	2	0	2	2	35	12
Miami	15-15	9-20	0-1	5-7	3-5	8	1	0	0	1	2	33	23
at Duke	16-16	10-19	1-2	2-3	3-6	9	1	2	0	1	0	34	23
at Georgia Tech		7-13	0-1	4-4	3-4	7	2	1	0	0	2	27	18
Virginia Tech	18-18	4-9	0-0	2-2	2-4	6	0	3	0	0	0	36	10
Boston College	19-19	7-11	0-0	4-4	0-4	4	2	1	1	0	1	33	18
at NC State	20-20	5-11	0-0	8-11	2-3	5	1	0	1	0	3	36	18
Clemson	21-21	8-11	0-0	7-8	1-9	10	0	2	3	1	1	34	23
at Florida St	22-22	6-8	0-1	4-4	2-9	11	0	7	0	1	2	32	16
Wake Forest	23-23	9-9	0-0	1-2	0-5	5	1	1	0	2	0	26	19
at N.Carolina	24-24	9-17	0-1	0-0	1-5	6	0	1	0	0	3	27	18
at Clemson	25-25	6-11	1-2	0-0	0-8	8	0	2	0	0	3	34	13
Maryland	26-26	10-20	0-0	5-5	2-5	7	1	1	1	0	1	32	25
at Virginia Tech		9-16	1-1	1-1	2-7	9	0	3	0	0	0	35	20
N.Carolina	28-28	3-13	0-2	0-0	0-7	7	0	1	2	0	4	22	6
Florida State	29-29	9-15	0-0	10-11	3-7	10	1	3	1	1	1	38	28
at Maryland	30-30	11-20	0-1	13-18	1-10	11	2	3	1	0	2	44	35

### **SINGLE GAME BESTS**

**POINTS** 

Season: 35 at Maryland (3/4/12) Career: 35 at Maryland (3/4/12) ACC: 35 at Maryland (3/4/12)

**REBOUNDS** 

15 vs. SC State (11/13/11) Season: 18 vs. VMI (11/16/08) Career: ACC: 13 at VT (2/13/10), at VT (12/5/10)

**FG MADE** 

12 at Seattle (12/21/11) Season: 12 at Seattle (12/21/11) Career: ACC: 11 at Maryland (3/4/12)

**FG ATTEMPTS** 

20 on three occasions 20 on three occasions Season: Career: ACC: 20 on three occasions

**3 PT FG MADE** Season: 1 on 1 on six occasions

2 vs. Georgia Tech (3/13/08) Career: ACC: 2 vs. Georgia Tech (3/13/08)

3 PT FG ATTEMPTS Season: 2 on four of

2 on four occasions Career: 2 on seven occasions ACC: 2 on six occasions

**FT MADE** 

13 at Maryland (3/4/12) Season:

13 vs. Okla (11/23/10), at Md (3/4/12) Career:

ACC: 13 at Maryland (3/4/12)

**FT ATTEMPTS** 

18 at Maryland (3/4/12) 18 at Maryland (3/4/12) Season: Career: ACC: 18 at Maryland (3/4/12)

**ASSISTS** 

4 vs. Longwood (12/3/11)

Season: Career: 4 at Syr (11/28/08), vs. Longwood (12/3/11) ACC: 3 on three occasions

**TURNOVERS** 

7 at Florida State (2/4/12) Career: 7 at Florida State (2/4/12) 7 at Florida State (2/4/12) ACC:

**BLOCKS** 

Season: 3 vs. Clemson (1/31/12)

3 on three occasions Career:

3 vs. Duke (3/5/08), Clemson (1/31/12) ACC:

STEALS Season:

3 vs. TCU (11/18/11) Career: 3 on five occasions

ACC: 3 vs. FSU (1/24/09), vs. Clemson (2/15/09)

**MINUTES** 

44 at Maryland (3/4/12) Season: Career: 44 at Maryland (3/4/12) ACC: 44 at Maryland (3/4/12)

CAREE	KSIAI	ISTICS														
Year	G-GS	Min-Avg.	FG-FGA	Pct.	3FG-3FGA	Pct.	FT-FTA	Pct.	Off-Def.	Reb-Avg.	PF-DQ	Ast	TO	Blk	Stl	Pts-Avg
2007-08	32-21	579-18.1	63-143	.441	4-10	.400	52-74	.703	67-101	168-5.3	69-1	15	25	12	20	182-5.7
ACC	16-14	310-19.4	30-77	.390	1-4	.250	20-33	.606	30-50	80-5.0	39-1	6	15	5	8	81-5.1
2008-09	28-19	774-27.6	111-204	.544	2-6	.333	63-85	.741	95-113	208-7.4	68-2	21	49	9	24	287-10.3
ACC	16-7	431-26.9	59-110	.536	2-2	1.000	39-52	.750	45-50	95-5.9	41-1	11	30	5	14	159-9.9
2009-10	28-25	768-27.4	143-283	.505	3-7	.429	46-64	.719	64-137	201-7.2	54-1	35	46	8	17	335-12.0
ACC	16-15	417-26.1	73-161	.453	3-6	.500	25-30	.833	33-62	95-5.9	26-0	18	27	4	11	174-10.9
2010-11	10-9	337-33.7	53-110	.482	1-1	1.000	52-59	.881	38-64	102-10.2	16-0	16	24	7	3	159-15.9
ACC	1-1	38-38.0	9-14	.643	1-1	1.000	2-3	.667	4-9	13-13.0	0-0	2	1	1	0	21-21.0
2011-12	30-30	930-31.0	200-349	.573	6-19	.316	131-161	.814	66-183	249-8.3	51-0	36	60	14	17	537-17.9
ACC	16-16	523-32.7	122-223	.547	3-12	.250	66-80	.825	25-98	123-7.7	25-0	12	31	10	7	313-19.6
CAREER	128-104	3388-26.5	570-1089	.523	16-43	.372	344-443	.777	330-598	928-7.3	258-4	123	204	50	81	1500-11.7
ACC	65-53	1719-26.4	293-585	.501	10-25	.400	152-198	.768	137-269	406-6.2	131-2	49	104	25	40	748-11.5



Sophomore • Forward • 6-8 • 234 • Charlotte, N.C. • Charlotte Christian School

#### 2011-12 SEASON:

- Had seven points and four rebounds at Maryland
- Had three points, two rebounds and two assists vs. #22 Florida State
- Had four points and three rebounds at Virginia Tech
- Had three points and a career-high 10 rebounds vs. Maryland
- Had four points and six rebounds at Clemson
- Tied a career high with 10 points, along with six rebounds and a career-high four assists vs.
- Had eight points and seven rebounds vs. Clemson in a career-high 35 minutes
- Had a career-high 10 points, along with five rebounds vs. Boston College
- Had four points and seven rebounds at Georgia Tech
- Had six points and six rebounds at #8 Duke
- Had seven rebounds vs. Miami

2011-12 GAME-RV-GAME

- Had four points and two rebounds at LSU
- Had nine points and nine rebounds vs. Maryland-Eastern Shore
- Had four points and five rebounds vs. George Mason
- Had five points and nine rebounds vs. Longwood
- Had eight points and five rebounds vs. Green Bay
- Had six points and three rebounds vs. Drake
- Had two points, seven rebounds and three assists vs. Winthrop
- Had eight points and two rebounds vs. South Carolina State

2011-12	GAMI	=-RA-G <i>F</i>	AIVIE:										
<u>Opponent</u>	GP-GS	FG-FGA	3FG-3FGA	FT-FTA	Off-Def	Total	Α	TO	Blk	Stl	PF	Min	Pts
SC State	1-0	3-4	0-0	2-4	1-1	2	0	2	0	1	4	22	8
Winthrop	2-0	1-1	0-0	0-0	2-5	7	3	1	1	0	2	20	2
vs. TCU	3-0	0-1	0-0	0-1	0-2	2	1	1	0	2	4	26	0
vs. Drexel	4-0	0-0	0-0	0-0	0-0	0	2	1	0	0	1	10	0
vs. Drake	5-0	3-4	0-0	0-0	1-2	3	0	0	0	0	4	14	6
Green Bay	6-0	3-5	0-0	2-3	0-5	5	0	2	1	0	1	19	8
Michigan	7-0	0-1	0-0	0-0	0-2	2	1	0	0	0	1	15	0
Longwood	8-0	2-4	0-0	1-3	2-7	9	0	0	1	0	0	16	5
George Mason	9-0	2-3	0-0	0-1	1-4	5	1	0	1	0	2	21	4
at Oregon	10-0	0-2	0-0	1-2	0-1	1	0	1	0	0	4	15	1
at Seattle	11-0	0-0	0-0	1-2	0-0	0	0	0	0	0	1	13	1
UMES	12-0	4-6	0-0	1-2	2-7	9	1	1	0	0	1	21	9
Towson	13-0	0-0	0-0	1-2	1-2	3	0	0	1	1	0	22	1
at LSU	14-0	2-6	0-0	0-2	1-1	2	0	0	0	1	3	18	4
Miami	15-0	0-3	0-0	0-0	2-5	7	1	0	0	1	1	15	0
at Duke	16-0	3-4	0-0	0-0	3-3	6	2	1	0	0	4	15	6
at Georgia Tech		2-4	0-0	0-1	3-4	7	0	1	0	0	2	22	4
Virginia Tech	18-1	1-3	0-0	0-0	1-0	1	1	0	0	1	3	25	2
Boston College	19-2	4-7	0-0	2-2	2-3	5	2	0	1	0	2	22	10
at NC State	20-3	1-3	0-0	2-2	0-1	1	1	1	0	1	4	16	4
Clemson	21-4	2-5	0-0	4-6	1-6	7	1	2	0	0	1	35	8
at Florida St	22-5	0-0	0-0	0-0	0-3	3	1	1	1	3	1	28	0
Wake Forest	23-6	4-10	0-0	2-2	2-4	6	4	3	0	1	4	35	10
at N.Carolina	24-7	1-2	0-0	1-2	0-5	5	1	1	2	2	4	26	3
at Clemson	25-8	2-3	0-0	0-0	2-4	6	0	3	0	0	0	27	4
Maryland	26-9	1-5	0-0	1-2	2-8	10	0	0	0	2	1	28	3
at Virginia Tech	27-10	2-2	0-0	0-2	1-2	3	0	0	0	2	3	25	4
N.Carolina	28-11	0-2	0-0	0-0	0-1	1	0	1	0	0	4	17	0
Florida State	29-12	1-2	0-0	1-2	1-1	2	2	1	0	1	3	29	3
at Maryland	30-13	2-2	0-0	3-6	2-2	4	0	1	0	0	5	18	7

### **SINGLE GAME BESTS**

**POINTS** 

10 vs. BC (1/26/12), vs. WF (2/8/12) 10 vs. BC (1/26/12), vs. WF (2/8/12) Season: Career: 10 vs. BC (1/26/12), vs. WF (2/8/12) ACC:

**REBOUNDS** 

10 vs. Maryland (2/18/12) Season: 10 vs. Maryland (2/18/12) Career: ACC: 10 vs. Maryland (2/18/12)

**FG MADE** 

4 on three occasions Season: 4 on four occasions Career:

ACC: 4 vs. BC (1/26/12), vs. WF (2/8/12)

**FG ATTEMPTS** 

10 vs. Wake Forest (2/8/12) Season: 10 vs. Wake Forest (2/8/12) Career: ACC: 10 vs. Wake Forest (2/8/12)

3 PT FG MADE Season: --

1 vs. North Carolina (1/8/11) Career: ACC: 1 vs. North Carolina (1/8/11)

3 PT FG ATTEMPTS Season: --

Career: 1 on eight occasions ACC: 1 on five occasions

**FT MADE** 

4 vs. Clemson (1/31/12) Season: Career: 4 vs. Clemson (1/31/12) ACC: 4 vs. Clemson (1/31/12)

**FT ATTEMPTS** 

6 vs. Clem (1/31/12), at Md (3/4/12) 6 vs. Clem (1/31/12), at Md (3/4/12) Season: Career: ACC: 6 vs. Clem (1/31/12), at Md (3/4/12)

**ASSISTS** 

Season: Career: 4 vs. Wake Forest (2/8/12) 4 vs. Wake Forest (2/8/12) 4 vs. Wake Forest (2/8/12) ACC:

**TURNOVERS** 

3 vs. WF (2/8/12), at Clem (2/14/12) 3 vs. WF (2/8/12), at Clem (2/14/12) Career: 3 vs. WF (2/8/12), at Clem (2/14/12) ACC:

**BLOCKS** 

2 at North Carolina (2/11/12) Season: 2 vs. NC State (3/1/11), at UNC (2/11/12) 2 vs. NC State (3/1/11), at UNC (2/11/12) Career: ACC:

STEALS Season: 3 at Florida State (2/4/12) Career: 3 on four occasions ACC: 3 on three occasions

**MINUTES** 

35 vs. Clem (1/31/12), WF (2/8/12) 35 vs. Clem (1/31/12), WF (2/8/12) 35 vs. Clem (1/31/12), WF (2/8/12) Season: Career: ACC:

CAREE	R STAT	ISTICS														
Year	G-GS	Min-Avg.	FG-FGA	Pct.	3FG-3FGA	Pct.	FT-FTA	Pct.	Off-Def.	Reb-Avg.	PF-DQ	Ast	TO	Blk	Stl	Pts-Avg
2010-11	29-1	438-15.1	27-80	.338	1-8	.125	15-29	.517	22-64	86-3.0	51-1	24	17	6	18	70-2.4
ACC	16-0	254-15.9	15-43	.349	1-5	.200	12-18	.667	11-25	36-2.3	30-1	12	9	4	11	43-2.7
2011-12	30-13	635-21.2	46-94	.489	0-0	.000	25-49	.510	33-91	124-4.1	70-1	25	25	9	19	117-3.9
ACC	16-13	383-23.9	26-57	.456	0-0	.000	16-27	.593	22-52	74-4.6	42-1	16	16	4	14	68-4.3
CAREER	59-14	1073-18.2	73-174	.420	1-8	.125	40-78	.513	55-155	210-3.6	121-2	49	42	15	37	187-3.2
ACC	32-13	637-19.9	41-100	.410	1-5	.200	28-45	.622	33-77	110-3.4	72-2	28	25	8	25	111-3.5



Sophomore • Guard • 6-6 • 209 • Farmville, Va. • Fork Union Military Academy

#### 2011-12 SEASON:

**2011-12 GAME-BY-GAME:** 

- Had his first career assist vs. South Carolina State
- In his second season as a walk-on member of the team

### **SINGLE GAME BESTS**

POINTS Season:

Career: ACC:

REBOUNDS Season: 1 on three occasions Career: 1 on three occasions

1 at GT (1/19/12), vs. Md. (2/18/12)

FG MADE Season: Career: ACC:

**FG ATTEMPTS** 

Season: 2 vs. Green Bay (11/25/11)
Career: 2 vs. Howard (1/4/11), Green Bay (11/25/11)
ACC: 1 at GT (1/19/12), vs. WF (2/8/12)

3 PT FG MADE Season: --

Career: ACC:

**Season:** 2 vs. Green Bay (11/25/11) **Career:** 2 vs. Howard (1/4/11), Green Bay (11/25/11) **ACC:** 1 at GT (1/19/12), vs. WF (2/8/12)

FT MADE Season: Career:

**FT ATTEMPTS** 

Season: Career: ACC:

ASSISTS
Season: 1 vs. SC State (11/13/11)
Career: 1 vs. SC State (11/13/11) ACC:

**TURNOVERS** 

Season: 1 vs. SC State (11/13/11)
Career: 1 vs. SC State (11/13/11) Career:

**BLOCKS** 

ACC:

Season: Career: ACC:

STEALS Season: Career:

**MINUTES** 

Season: Career:

4 vs. SC State (11/13/11) 4 vs. Howard (1/4/11), SC State (11/13/11) 3 vs. WF (2/8/12), Md (2/18/12)

ACC:

Opponent	GP-GS	FG-FGA	3FG-3FGA	FT-FTA	Off-Def	Total	Α	TO	Blk	Stl	PF	Min	Pts
SC State	1-0	0-1	0-1	0-0	0-0	0	1	1	0	0	1	4	0
Winthrop	DNP												
vs. TCU	DNP												
vs. Drexel	DNP												
vs. Drake	DNP												
Green Bay	2-0	0-2	0-2	0-0	0-1	1	0	0	0	0	1	2	0
Michigan	DNP												
Longwood	3-0	0-0	0-0	0-0	0-0	0	0	0	0	0	0	2	0
George Mason	DNP												
at Oregon	DNP												
at Seattle	DNP												
UMES	4-0	0-1	0-1	0-0	0-0	0	0	0	0	0	0	3	0
Towson	DNP												
at LSU	DNP												
Miami	DNP												
at Duke	DNP												
at Georgia Tech	5-0	0-1	0-1	0-0	0-1	1	0	0	0	0	0	2	0
Virginia Tech	DNP												
Boston College	DNP												
at NC State	DNP												
Clemson	DNP												
at Florida St	DNP												
Wake Forest	6-0	0-1	0-1	0-0	0-0	0	0	0	0	0	1	3	0
at N.Carolina	DNP												
at Clemson	DNP												
Maryland	7-0	0-0	0-0	0-0	0-1	1	0	0	0	0	0	3	0
at Virginia Tech	DNP												
N.Carolina	DNP												
Florida State	DNP												
at Maryland	DNP												

CAREE	R STAT	ISTICS														
Year	G-GS	Min-Avg.	FG-FGA	Pct.	3FG-3FGA	Pct.	FT-FTA	Pct.	Off-Def.	Reb-Avg.	PF-DQ	Ast	TO	Blk	Stl	Pts-Avg
2010-11	6-0	8-1.3	0-2	.000	0-2	.000	0-0	.000	0-0	0-0.0	0-0	0	0	0	0	0-0.0
ACC	2-0	2-1.0	0-0	.000	0-0	.000	0-0	.000	0-0	0-0.0	0-0	0	0	0	0	0-0.0
2011-12	7-0	19-2.7	0-6	.000	0-6	.000	0-0	.000	0-3	3-0.4	3-0	1	1	0	0	0-0.0
ACC	3-0	8-2.7	0-2	.000	0-2	.000	0-0	.000	0-2	2-0.7	1-0	0	0	0	0	0-0.0
CAREER	13-0	27-2.1	0-8	.000	0-8	.000	0-0	.000	0-3	3-0.2	3-0	1	1	0	0	0-0.0
ACC	5-0	10-20	0-2	000	0-2	000	0-0	000	0-2	2-0.4	1-0	0	0	0	0	0-0.0



Freshman • Forward • 6-8 • 222 • Clinton, Md. • Landon School

#### 2011-12 SEASON:

- Had two points and six rebounds vs. #7 North Carolina
- Had two points and two blocks vs. Maryland
- Had two points, four rebounds and two blocks at #5 North Carolina
- Had four points, four rebounds, two blocks and two steals vs. Wake Forest
- Had four points, two rebounds and two blocks vs. Clemson
- Had three points at NC State
- Had six points and three rebounds vs. Boston College
- Had four points, two rebounds and two blocks at Georgia Tech
- Had two points and four rebounds at #8 Duke
- Had four points and three rebounds vs. Miami in his ACC debut
- Had 13 points, seven rebounds and two blocks vs. Maryland-Eastern Shore
- Had three points and three rebounds at Seattle
- Had eight points, five rebounds, three blocks and two steals vs. Longwood
- Made collegiate debut vs. Green Bay and had two points and three rebounds
- Was suspended for the first three games of the season (SC State, Winthrop, TCU) for a violation of team rules

2011-12	GAM	E-BY-GA	AME:										
Opponent	GP-GS	FG-FGA	3FG-3FGA	FT-FTA	Off-Def	Total	Α	TO	Blk	Stl	PF	Min	<u>Pts</u>
SC State	DNP												
Winthrop	DNP												
vs. TCU	DNP												
vs. Drexel	DNP												
vs. Drake	DNP												
Green Bay	1-0	1-1	0-0	0-0	2-1	3	0	1	0	1	4	13	2
Michigan	2-0	0-0	0-0	0-0	0-1	1	0	0	0	0	0	3	0
Longwood	3-0	2-3	0-0	4-6	1-4	5	0	0	3	2	1	13	8
George Mason	4-0	0-0	0-0	0-0	0-0	0	0	0	0	0	0	1	0
at Oregon	5-0	0-0	0-0	0-0	0-1	1	0	0	0	0	1	7	0
at Seattle	6-0	1-3	0-0	1-2	2-1	3	0	0	0	0	0	8	3
UMES	7-0	6-7	0-0	1-3	3-4	7	1	0	2	0	2	20	13
Towson	8-0	0-1	0-0	0-0	1-1	2	0	0	0	1	0	6	0
at LSU	9-0	0-0	0-0	0-0	0-1	1	0	0	0	0	1	7	0
Miami	10-0	2-2	0-0	0-0	1-2	3	0	0	1	0	1	9	4
at Duke	11-0	1-2	0-0	0-0	3-1	4	0	0	1	0	4	8	2
at Georgia Tech	12-0	1-2	0-0	2-2	0-2	2	1	0	2	1	2	17	4
Virginia Tech	13-0	0-1	0-0	0-0	1-3	4	0	0	0	0	0	6	0
Boston College	14-0	2-3	0-0	2-2	2-1	3	0	0	0	1	0	12	6
at NC State	15-0	1-2	0-0	1-2	1-0	1	0	0	0	0	3	12	3
Clemson	16-0	2-2	0-0	0-0	1-1	2	0	0	2	0	2	8	4
at Florida St	17-0	0-1	0-0	0-0	0-0	0	0	0	0	1	1	9	0
Wake Forest	18-0	2-5	0-0	0-2	2-2	4	1	0	2	2	3	14	4
at N.Carolina	19-0	1-1	0-0	0-0	2-2	4	0	0	2	0	4	11	2
at Clemson	20-0	0-0	0-0	0-0	0-0	0	0	1	0	0	2	9	0
Maryland	21-0	1-1	0-0	0-0	0-1	1	0	0	2	1	2	11	2
at Virginia Tech	22-0	0-0	0-0	0-0	0-1	1	0	0	2	0	0	11	0
N.Carolina	23-0	1-1	0-0	0-0	1-5	6	0	0	0	1	3	18	2
Florida State	24-0	1-3	0-0	0-0	0-1	1	0	0	0	1	4	13	2
at Maryland	25-0	0-1	0-0	0-0	0-3	3	0	2	0	0	5	22	0

### **SINGLE GAME BESTS**

**POINTS** 

Season: 13 vs. Md-Eastern Shore (12/27/11) Career: 13 vs. Md-Eastern Shore (12/27/11) ACC: 6 vs. Boston College (1/26/12)

**REBOUNDS** 

Season: 7 vs. Md-Eastern Shore (12/27/11) 7 vs. Md-Eastern Shore (12/27/11) Career: ACC: 6 vs. North Carolina (2/25/12)

**FG MADE** 

6 vs. Md-Eastern Shore (12/27/11) Season: 6 vs. Md-Eastern Shore (12/27/11) Career:

ACC: 2 on four occasions

**FG ATTEMPTS** 

7 vs. Md-Eastern Shore (12/27/11) Season: 7 vs. Md-Eastern Shore (12/27/11) Career: ACC: 5 vs. Wake Forest (2/8/12)

3 PT FG MADE Season: --

Career: ACC:

3 PT FG ATTEMPTS Season: --

Career: ACC:

**FT MADE** 

4 vs. Longwood (12/3/11) Season: Career: 4 vs. Longwood (12/3/11) ACC: 2 at GT (1/19/12), vs. BC (1/26/12)

**FT ATTEMPTS** 

6 vs. Longwood (12/3/11) 6 vs. Longwood (12/3/11) Season: Career: ACC: 2 on four occasions

**ASSISTS** 

Season: Career: 1 on three occasions 1 on three occasions 1 at GT (1/19/12), vs. WF (2/8/12) ACC:

**TURNOVERS** 

Season: 2 at Maryland (3/4/12) Career: 2 at Maryland (3/4/12) 2 at Maryland (3/4/12) ACC:

**BLOCKS** 

Season: 3 vs. Longwood (12/3/11) Career: 3 vs. Longwood (12/3/11) ACC: 2 on six occasions

STEALS Season: 2 vs. Longwood (12/3/11), WF (2/8/12) Career: 2 vs. Longwood (12/3/11). WF (2/8/12)

ACC: 2 vs. Wake Forest (2/8/12)

**MINUTES** 

Season: Career: 22 at Maryland (3/4/12) 22 at Maryland (3/4/12) 22 at Maryland (3/4/12) ACC:

CAREE	R STAT	ISTICS														
Year	G-GS	Min-Avg.	FG-FGA	Pct.	3FG-3FGA	Pct.	FT-FTA	Pct.	Off-Def.	Reb-Avg.	PF-DQ	Ast	TO	Blk	Stl	Pts-Avg
2011-12	25-0	268-10.7	25-42	.595	0-0	.000	11-19	.579	23-39	62-2.5	45-1	3	4	19	12	61-2.4
ACC	16-0	190-11.9	15-27	.556	0-0	.000	5-8	.625	14-25	39-2.4	36-1	2	3	14	8	35-2.2
CAREER	25-0	268-10.7	25-42	.595	0-0	.000	11-19	.579	23-39	62-2.5	45-1	3	4	19	12	61-2.4
ACC	16-0	190-11.9	15-27	.556	0-0	.000	5-8	.625	14-25	39-2.4	36-1	2	3	14	8	35-2.2



TCU VIRGINIA 57 55

28

32

29 23 Officials:

Technicals: none Attendance: n/a

Bryan Kersey, Clarence Armstrong, Donnie Eppler

## 2011-12 MEN'S BASKETBALL GAME NOTES

/IRGINIA S.C. STATE		75 38				13, 201 ones A		· Cł	narlotte	esville, Va.	VIRGINIA WINTHROP		69 48				15, 2 ones			• Ch	arlot	tesville,
OUTH CAROL	.INA S	TATE (	1-1)								WINTHROP (C	)-2)										
layer	FG	3FG	FT	0-D		PF Pts			Blk Stl		Player	FG	3FG	FT		Reb		ts		TO_	Blk S	
anders (F)	5-10	2-4	1-4	1-2	3	3 13		4	1 1	33	Morgan (F)	0-2	0-0	1-2	0-1	1	5	1	0	1	1 0	15
int (F)	0-4	0-3	0-0	2-2	4	5 0		1	0 1	18	Jerome (F)	2-4	0-0	0-3	1-5	6	2	4	4		0 1	31
artin (F)	0-10	0-5	2-4	1-5	6	3 2		0	0 0	34	Valentine (C)	2-5	0-0	0-0	0-4	4	4	4	0	2	1 1	27
II (C)	4-8	0-1	2-5	2-0	2	3 10		2	0 1	18	Middleton (G)	5-10	1-3	5-8	0-2	2		16	1		0 0	31
ombs (G)	3-8	0-1	4-7	2-1	3	1 10	3	3	0 2	39	Jones (G)	4-8	2-3	2-2	0-3	3	0	12	0	2	0 1	35
oon	0-0	0-0	0-0	0-0	0	1 0	0	0	0 1	4	Henry	0-0	0-0	0-2	0-0	0	0	0	0	0	0 0	1
rber	1-7	1-2	0-0	0-2	2	1 3	1	1	0 0	23	Gamble	0-1	0-1	0-0	0-0	0	0	0	0	0	0 0	3
ooten '	0-3	0-0	0-0	0-1	1	2 0	0	3	2 1	12	Smith	3-6	2-5	0-0	0-1	1	2	8	0	0	0 0	15
idovic	0-1	0-0	0-0	0-3	3	2 0	0	1	0 0	19	King	0-0	0-0	0-0	0-0	0	0	0	0	0	0 0	2
idovic				1-4	5		ľ				Bourne	1-4	0-0	0-0	1-0	1	1	2	0		0 0	25
TALS	13-51 .255	3-16 . <i>188</i>	9-20 . <i>450</i>	9-20	29	21 38	6	15	3 7	200	Diop Brown	0-0 0-2	0-0 0-1	1-2 0-0	0-0 0-0	0	1 2	1	0		0 0 0 0	10 5
IRGINIA (1-0,										1	TOTALS	17-42		9-19	0-2 <b>2-18</b>	<u>2</u>	18 4	48	5	10	2 3	200
ayer	<b>FG</b> 3-9	<b>3FG</b> 0-0	<b>FT</b>	0-D					<b>Blk Stl</b> 0 1			.405	.385	.474								
ott (F)		0-0	2-4 1-1	7-8 1-4	15 5	2 8		1	0 1	24	VIRGINIA (2-0	2)										
ne (C)	3-6 4-5	0-0	0-0	0-3	3	2 7 2 8	0	1	1 0	19	Player	″) ∣FG	3FG	FT	<b>∩</b> _D	Reb	PF P	te !	٨	TΩ	Blk S	l   Min
ans (G)								1		29		6-9	0-0	6-6	<b>ט-ט</b> 1-7			18	<b>A</b>			
nrris (G)	4-10	3-8	2-2	1-5	6	0 13		1	0 1	26	Scott (F)					8				2	1 0	30
arrell (G)	5-11	3-6	0-0	0-4	4	0 13		3	0 2	31	Sene (C)	3-4	0-0	4-4	0-3	3		10	0	1	1 0	26
owman	1-2	1-2	0-0	0-1	1	2 3		0	0 2	6	Evans (G)	5-6	2-2	5-5	1-1	2		17	1		0 1	23
zenilek	0-0	0-0	0-0	0-0	0	0 0		0	0 0	3	Harris (G)	2-10	2-8	0-0	0-2	2	2	6	2		0 0	35
ı. Mitchell	0-0	0-0	0-0	0-0	0	0 0		0	1 0	1	Harrell (G)	3-9	0-3	2-2	0-2	2	1	8	4		0 0	30
ogdon	2-3	1-2	4-4	0-2	2	0 9		2	0 1	22	Browman	0-0	0-0	0-0	0-0	0	0	0	0		0 0	1
k. Mitchell	3-4	0-0	2-4	1-1	2	4 8	0	2	0 1	22	Brogdon	2-6	2-5	2-2	2-1	3	3	8	3		0 1	30
gers	0-1	0-1	0-0	0-0	0	1 0		1	0 0	4	Ak. Mitchell	1-1	0-0	0-0	2-5	7	2	2	3		1 0	20
nnson	0-0	0-0	6-8	0-3	3	4 6	1	1	0 0	13	Johnson	0-1	0-0	0-0	0-1	1	1	0	0	0	0 0	5
TALS	25-51 .490	8-19 .421	17-23 .739	10-34	<u>3</u>	17 75	18	14	2 9	200	TOTALS	22-46 .478	6-18 .333	19-19 1.000	0-5 <b>6-27</b>	<u>5</u>	16 (	69	13	9	3 2	200
C. STATE RGINIA	18 33	20 42	38 75	Officia Techni		none	uckie,	Berna	rd Clintor	, Earl Robinson	WINTHROP VIRGINIA	22 25	26 44	48 69		nicals:	Tim N none 7,983		r, Jeri	ry Hea	ater, Wi	lliam Hum
				Atten																		
		57 55		loven	nber	18, 201 tness C		er•S	t. Thon	nas, USVI	VIRGINIA DREXEL		49 35				19, 20 ness		nter	• St	.Tho	mas, US
IRGINIA				loven	nber			er • S	t. Thon	nas, USVI	DREXEL  DREXEL (1-2)		35	S	ports	& Fit	ness	Cer				
VIRGINIA CU (3-0) layer	FG	<b>55</b> 3FG	FT S	loven ports	nber & Fit	PF Pts	ente	TO	Blk Stl		DREXEL  DREXEL (1-2) Player	FG	<b>35</b> 3FG	S FT	ports 0-D	& Fit	ness PF P	Cer ts	A	T0	Blk St	l Min
VIRGINIA CU (3-0) layer	<b>FG</b> 1-3	<b>3FG</b> 0-0	<b>FT</b> 0-0	Joven ports	nber & Fit	PF Pts	A 0		<b>Blk Stl</b> 0 0	<b>Min</b>   24	DREXEL (1-2) Player McCoy (F)	<b>FG</b> 1-5	35 3FG 0-0	<b>FT</b> 2-2	<b>0-D</b> 1-5	<b>Reb</b> 6	PF P	Cer ts	<b>A</b>	<b>TO</b>	<b>Blk S</b> 1	I   Min   27
CU (3-0) layer cKinney (F)	FG	<b>55</b> 3FG	FT S	loven ports	nber & Fit	PF Pts	A 0	TO	Blk Stl	Min	DREXEL  DREXEL (1-2) Player	FG	<b>35</b> 3FG	S FT	ports 0-D	& Fit	PF P	Cer ts	<b>A</b>	<b>TO</b>	Blk St	l Min
CU (3-0) ayer cKinney (F) een (F)	<b>FG</b> 1-3	<b>3FG</b> 0-0	<b>FT</b> 0-0	Joven ports	nber & Fit	PF Pts	<b>A</b> 0 0	<b>T0</b>	<b>Blk Stl</b> 0 0	<b>Min</b>   24	DREXEL (1-2) Player McCoy (F)	<b>FG</b> 1-5	35 3FG 0-0	<b>FT</b> 2-2	<b>0-D</b> 1-5	<b>Reb</b> 6	<b>PF P</b> 1 3	<b>ts</b>   4   10	<b>A</b> 0 1	<b>TO</b> 1 0	<b>Blk S</b> 1	I   Min   27
CU (3-0) ayer cKinney (F) een (F) orns (G)	<b>FG</b> 1-3 3-8	3FG 0-0 2-4	FT 0-0 2-2	loven ports   <b>0-D</b>   1-2   0-0	nber & Fit	PF Pts 4 2 4 10	<b>A</b>   0   0   4	<b>TO</b> 5 1	<b>Blk Stl</b> 0 0 0 0	<b>Min</b>	DREXEL (1-2) Player McCoy (F) Givens (F) Massenat (G) Lee (G)	<b>FG</b>   1-5   5-10	3FG 0-0 0-0 2-6 1-9	<b>FT</b> 2-2 0-1	<b>0-D</b> 1-5 4-6 2-2 2-3	<b>Reb</b> 6 10 4 5	PF P  1 3 3 4	<b>ts</b>   4   10   12   5	<b>A</b> 0 1 2 2	1 0 4 3	<b>Blk St</b> 0 0 1 0	27 36 36 35
CU (3-0) ayer cKinney (F) een (F) orns (G) itler (G)	<b>FG</b> 1-3 3-8 6-10	3FG 0-0 2-4 2-5	FT 0-0 2-2 2-4	<b>0-D</b>   1-2	nber & Fit   Reb   3   0   1	PF Pts 4 2 4 10 2 16	<b>A</b>   0   0   4   1	<b>TO</b> 5 1 4	Blk Stl 0 0 0 0 0 0	Min 24 20 30	DREXEL (1-2) Player McCoy (F) Givens (F) Massenat (G)	FG 1-5 5-10 4-12	3FG 0-0 0-0 2-6	FT 2-2 0-1 2-2	<b>0-D</b> 1-5 4-6 2-2	<b>Reb</b> 6 10 4	PF P  1 3 3	<b>ts</b>   4   10   12   5	<b>A</b> 0 1 2 2	1 0 4 3	Blk St 0 0 1 0 0 0	27 36 36
CU (3-0) layer cKinney (F) een (F) orns (G) utler (G) dot (G)	<b>FG</b> 1-3 3-8 6-10 0-2	3FG 0-0 2-4 2-5 0-0	FT 0-0 2-2 2-4 0-0	<b>0-D</b>   1-2   0-0   0-1   1-7	Reb 3 0 1 8	PF Pts 4 2 4 10 2 16 3 0	<b>A</b>   0   0   4   1	<b>T0</b> 5 1 4 1	Blk Stl 0 0 0 0 0 0 0 1	24 20 30 30	DREXEL (1-2) Player McCoy (F) Givens (F) Massenat (G) Lee (G) Thomas (G) Younger	FG 1-5 5-10 4-12 2-11 1-9 0-3	3FG 0-0 0-0 2-6 1-9 0-5 0-1	FT 2-2 0-1 2-2 0-1 0-0 0-0	0-D 1-5 4-6 2-2 2-3 1-3 0-0	Reb 6 10 4 5 4 0	PF P  1 3 3 4 4 1	<b>ts</b>   4   10   12   5   2   0	<b>A</b> 0 1 2 2 0 1	1 0 4 3 3 2	Blk St 0 0 0 1 0 0 0 0 0 0 0 1 0 3	27 36 36 35 27 21
CCU (3-0) layer (F) reen (F) roms (G) utler (G) add t (G) ay ossland	FG 1-3 3-8 6-10 0-2 4-4	3FG 0-0 2-4 2-5 0-0 0-0	FT 0-0 2-2 2-4 0-0 4-4	<b>0-D</b>   1-2	Reb 3 0 1 8 5	PF Pts 4 2 4 10 2 16 3 0 3 12	<b>A</b>   0   0   4   1   0   0   0	5 1 4 1	Blk Stl 0 0 0 0 0 0 0 1 0 1	<b>Min</b>   24   20   30   30   29   1	DREXEL (1-2) Player McCoy (F) Givens (F) Massenat (G) Lee (G) Thomas (G)	<b>FG</b>	3FG 0-0 0-0 2-6 1-9 0-5	FT 2-2 0-1 2-2 0-1 0-0	0-D 1-5 4-6 2-2 2-3 1-3	Reb 6 10 4 5 4	PF P  1 3 3 4	<b>ts</b>   4   10   12   5   2   0	<b>A</b> 0 1 2 2 0 1	1 0 4 3 3 2	Blk S1 0 0 1 0 0 0 0 0 0 0	27 36 36 35 27
CU (3-0) layer cKinney (F) een (F) norns (G) utler (G)	FG 1-3 3-8 6-10 0-2 4-4 0-0 1-1	3FG 0-0 2-4 2-5 0-0 0-0 0-0	FT 0-0 2-2 2-4 0-0 4-4 0-0 0-0	<b>0-D</b>   1-2	Reb 3 0 1 8 5	PF Pts 4 2 4 10 2 16 3 0 3 12 0 0	<b>A</b>   0   0   4   1   0   0   0   0	5 1 4 1 1 0	Blk Stl 0 0 0 0 0 0 0 1 0 1 0 0 0 0 0 0	<b>Min</b> 24 20 30 30 29 1 12	DREXEL (1-2) Player McCoy (F) Givens (F) Massenat (G) Lee (G) Thomas (G) Younger	FG 1-5 5-10 4-12 2-11 1-9 0-3	3FG 0-0 0-0 2-6 1-9 0-5 0-1	FT 2-2 0-1 2-2 0-1 0-0 0-0	0-D 1-5 4-6 2-2 2-3 1-3 0-0	Reb 6 10 4 5 4 0	PF P  1 3 3 4 4 1	<b>ts</b>   4   10   12   5   2   0	<b>A</b> 0 1 2 2 0 1	1 0 4 3 3 2	Blk St 0 0 0 1 0 0 0 0 0 0 0 1 0 3	27 36 36 35 27 21
CU (3-0) ayer ctkinney (F) eeen (F) orns (G) ttler (G) dot (G) yy syssland	FG 1-3 3-8 6-10 0-2 4-4 0-0 1-1 1-5	3FG 0-0 2-4 2-5 0-0 0-0 0-0 1-1 0-1	FT 0-0 2-2 2-4 0-0 4-4 0-0 0-0 2-2	<b>0-D</b>   1-2	Reb 3 0 1 8 5 0 2	PF Pts 4 2 4 10 2 16 3 0 0 3 12 0 0 0 1 3 1 4	0 0 4 1 0 0 0	5 1 4 1 0 2 2	Blk Stl 0 0 0 0 0 0 0 1 0 1 0 0 0 0 0 0 0 0 0 0	Min 24 20 30 30 30 29 1 12 19	DREXEL (1-2) Player McCoy (F) Givens (F) Massenat (G) Lee (G) Thomas (G) Younger	FG 1-5 5-10 4-12 2-11 1-9 0-3	3FG 0-0 0-0 2-6 1-9 0-5 0-1 0-0	FT 2-2 0-1 2-2 0-1 0-0 0-0	0-D 1-5 4-6 2-2 2-3 1-3 0-0 2-3	Reb 6 10 4 5 4 0 5 3	PF P  1 3 3 4 4 1	ts   4   10   12   5   2   0   2	<b>A</b> 0 1 2 2 0 1 0 0	1 0 4 3 3 2	Blk 51 0 0 0 1 0 0 0 0 0 0 0 1 0 3 1 0	27 36 36 35 27 21
IRGINIA  CU (3-0) ayer  LKinney (F) een (F) orns (G) tler (G) dot (G) y y sossland lds derson	FG 1-3 3-8 6-10 0-2 4-4 0-0 1-1	3FG 0-0 2-4 2-5 0-0 0-0 0-0 1-1	FT 0-0 2-2 2-4 0-0 4-4 0-0 0-0	<b>0-D</b>   1-2	Reb 3 0 1 8 5 0 2 4	PF Pts 4 2 4 10 2 16 3 0 0 3 12 0 0 0 1 3 1 4	A   0   0   4   1   0   0   0   1   1   1	5 1 4 1 1 0 2	Blk Stl 0 0 0 0 0 0 0 1 0 1 0 0 0 0 0 0 0 0 0 0	<b>Min</b> 24 20 30 30 29 1 12	DREXEL (1-2) Player McCoy (F) Givens (F) Massenat (G) Lee (G) Thomas (G) Younger Ruffin	FG 1-5 5-10 4-12 2-11 1-9 0-3 1-4	3FG 0-0 0-0 2-6 1-9 0-5 0-1 0-0	FT 2-2 0-1 2-2 0-1 0-0 0-0 0-0	0-D 1-5 4-6 2-2 2-3 1-3 0-0 2-3 3-0	Reb 6 10 4 5 4 0 5 3	PF P  1 3 3 4 4 1 4	ts   4   10   12   5   2   0   2	<b>A</b> 0 1 2 2 0 1 0 0	1 0 4 3 3 2 0 1	Blk 51 0 0 0 1 0 0 0 0 0 0 0 1 0 3 1 0	27 36 36 35 27 21 18
IRGINIA  CU (3-0) ayer  seen (F) corns (G) tler (G) dot (G) y y syssland elds derson lliams	FG 1-3 3-8 6-10 0-2 4-4 0-0 1-1 1-5 2-5 1-5	3FG 0-0 2-4 2-5 0-0 0-0 0-0 1-1 0-1 0-1 0-1	FT 0-0 2-2 2-4 0-0 4-4 0-0 0-0 2-2 2-3 2-2	1-2 0-0 0-1 1-7 2-3 0-0 0-2 1-3 0-3 0-1 1-2	nber & Fit  Reb 3 0 1 8 5 0 2 4 3 1 3	PF Pts 4 2 4 10 2 16 3 0 0 3 12 0 0 0 1 3 1 4 1 6	A   0   0   4   1   0   0   0   1   1   1   1	5 1 4 1 1 0 2 2 2 1 2	Blk Stl 0 0 0 0 0 0 0 1 0 1 0 0 0 0 0 0 0 1 0 1	Min 24 20 30 30 29 1 12 19 19	DREXEL  DREXEL (1-2) Player McCoy (F) Givens (F) Massenat (G) Lee (G) Thomas (G) Younger Ruffin  TOTALS  VIRGINIA (3-1	FG   1-5   5-10   4-12   2-11   1-9   0-3   1-4   14-54   .259	35 3FG 0-0 0-0 2-6 1-9 0-5 0-1 0-0	FT 2-2 0-1 2-2 0-1 0-0 0-0 0-0 0-0	0-D 1-5 4-6 2-2 2-3 1-3 0-0 2-3 3-0 15-22	Reb 6 10 4 5 4 0 5 3 3 37	PF P 1 3 4 4 1 4 20 3	ts   4   110   112   5   2   0   2   2   35	<b>A</b> 0 1 2 2 0 1 0 6	<b>T0</b> 1 0 4 4 3 3 2 0 1 1 14	Blk St 0 0 0 1 0 0 0 0 0 0 1 0 3 1 0	27 36 36 35 27 21 18
IRGINIA  CU (3-0) ayer  Kinney (F) een (F) orns (G) tler (G) dot (G) y ossland lds derson lliams	FG 1-3 3-8 6-10 0-2 4-4 0-0 1-1 1-5 2-5 1-5	3FG 0-0 2-4 2-5 0-0 0-0 0-0 1-1 0-1 0-1	FT 0-0 2-2 2-4 0-0 4-4 0-0 0-0 2-2 2-3 2-2	1-2 0-0 0-1 1-7 2-3 0-0 0-2 1-3 0-3 0-1 1-2	nber & Fit  Reb 3 0 1 8 5 0 2 4 3 1 3	PF Pts 4 2 4 10 2 16 3 0 3 12 0 0 0 1 3 1 4 4 1 6 4 4 4	A   0   0   4   1   0   0   0   1   1   1   1	5 1 4 1 1 0 2 2 2 1 2	Blk Stl 0 0 0 0 0 0 0 1 0 1 0 0 0 0 0 0 0 1 0 1	24 20 30 30 30 29 1 12 19 19	DREXEL  DREXEL (1-2) Player McCoy (F) Givens (F) Massenat (G) Lee (G) Thomas (G) Younger Ruffin  TOTALS  VIRGINIA (3-1 Player	FG   1-5   5-10   4-12   2-11   1-9   0-3   1-4   14-54   .259	3FG 0-0 0-0 2-6 1-9 0-5 0-1 0-0 3-21 .143	FT 2-2 0-1 2-2 0-1 0-0 0-0 0-0 4-6 .667	0-D 1-5 4-6 2-2 2-3 1-3 0-0 2-3 3-0 15-22	Reb 6 10 4 5 4 0 5 3 3 37 Reb	PF P  1 3 4 4 1 4  20 3	ts   4   10   112   5   2   0   2   2   35	A 0 1 2 2 2 0 1 0 6	T0 1 0 4 3 3 2 0 1 14	Blk S1 0 0 0 1 0 0 0 0 0 0 0 1 0 3 1 0 2 4	27 36 36 35 27 21 18 200
IRGINIA  CU (3-0) ayer  Kinney (F) een (F) orns (G) tler (G) dot (G) y y sossland lds derson lliams	1-3 3-8 6-10 0-2 4-4 0-0 1-1 1-5 2-5 1-5	3FG 0-0 2-4 2-5 0-0 0-0 0-0 1-1 0-1 0-1 0-1	FT 0-0 2-2 2-4 0-0 4-4 0-0 0-0 2-2 2-3 2-2	1-2 0-0 0-1 1-7 2-3 0-0 0-2 1-3 0-3 0-1 1-2	nber & Fit  Reb 3 0 1 8 5 0 2 4 3 1 3	PF Pts 4 2 4 10 2 16 3 0 3 12 0 0 0 1 3 1 4 4 1 6 4 4 4	A   0   0   4   1   0   0   0   1   1   1   1	5 1 4 1 1 0 2 2 2 1 2	Blk Stl 0 0 0 0 0 0 0 1 0 1 0 0 0 0 0 0 0 1 0 1	24 20 30 30 30 29 1 12 19 19	DREXEL  DREXEL (1-2) Player McCoy (F) Givens (F) Massenat (G) Lee (G) Thomas (G) Younger Ruffin  TOTALS  VIRGINIA (3-1	FG   1-5   5-10   4-12   2-11   1-9   0-3   1-4   14-54   .259	35 3FG 0-0 0-0 2-6 1-9 0-5 0-1 0-0	FT 2-2 0-1 2-2 0-1 0-0 0-0 0-0 0-0	0-D 1-5 4-6 2-2 2-3 1-3 0-0 2-3 3-0 15-22	Reb 6 10 4 5 4 0 5 3 3 37	PF P  1 3 4 4 1 4  20 3	ts   4   110   112   5   2   0   2   2   35	<b>A</b> 0 1 2 2 0 1 0 6	<b>T0</b> 1 0 4 3 3 2 0 1 14	Blk S1 0 0 0 1 0 0 0 0 0 0 1 0 3 1 0 2 4	27 36 36 35 27 21 18
IRGINIA  CU (3-0) ayer  CKinney (F) een (F) orns (G) ttler (G) dot (G) y y sossland elds iderson illiams  DTALS  IRGINIA (2-1)	1-3 3-8 6-10 0-2 4-4 0-0 1-1 1-5 2-5 1-5	3FG 0-0 2-4 2-5 0-0 0-0 0-0 1-1 0-1 0-1 0-1	FT 0-0 2-2 2-4 0-0 4-4 0-0 0-0 2-2 2-3 2-2	1-2 0-0 0-1 1-7 2-3 0-0 0-2 1-3 0-3 0-1 1-2	Reb 3 0 1 8 5 0 2 4 3 1 3 3 3 0	PF Pts 4 2 4 10 2 16 3 0 3 12 0 0 0 1 3 1 4 4 1 6 4 4 4	A   0   0   4   1   0   0   0   1   1   1   1     8	<b>T0</b> 5 1 4 1 1 0 2 2 1 2 <b>21</b>	Blk Stl 0 0 0 0 0 0 0 1 0 1 0 0 0 0 0 0 0 1 0 1	Min 24 20 30 30 30 29 1 12 19 16	DREXEL  DREXEL (1-2) Player  McCoy (F) Givens (F) Massenat (G) Lee (G) Thomas (G) Younger Ruffin  TOTALS  VIRGINIA (3-1 Player Scott (F)	FG   1-5   5-10   4-12   2-11   1-9   0-3   1-4   14-54   .259     FG   6-14	3FG 0-0 0-0 2-6 1-9 0-5 0-1 0-0 3-21 .143	FT 2-2 0-1 2-2 0-1 0-0 0-0 0-0 0-0 4-6 .667	0-D 1-5 4-6 2-2 2-3 1-3 0-0 2-3 3-0 15-22	Reb   6   10   4   5   4   0   5   3   37     Reb   10	PF P  1 3 4 4 1 4 20 3	ts   4   110   112   5   2   0   2   2   35   1	<b>A</b> 0 1 2 2 0 1 0 6	10044333220011114	Blk S1 0 0 0 0 0 0 0 0 1 0 3 1 0 0 0 2 4 Blk S1 0 0	1 Min 27 36 36 35 27 21 18 200
CU (3-0) ayer cen (F) een (F) een (F) orns (G) ttler (G) dot (G) yy sossland elds iderson illiams  DTALS  CIRGINIA (2-1) ayer	FG 1-3 3-8 6-10 0-2 4-4 0-0 1-1 1-5 2-5 1-5	3FG 0-0 2-4 2-5 0-0 0-0 0-0 1-1 0-1 0-1 5-13 .385	FT 0-0 2-2 2-4 0-0 4-4 0-0 0-0 2-2 2-3 2-2 14-17 .824	<b>0-D</b>   1-2	Reb 3 0 1 8 5 0 2 4 3 1 3 3 3 0	PF Pts 4 2 4 10 2 16 3 0 0 1 3 12 0 0 0 1 3 1 4 1 6 4 4 23 57	A   0   0   4   1   0   0   0   1   1   1   8   8     A     A	<b>T0</b> 5 1 4 1 1 0 2 2 1 2 <b>21</b>	BJk Stl 0 0 0 0 0 0 0 0 0 1 0 0 0 0 0 0 0 0 0	Min 24 20 30 30 30 29 1 12 19 16	DREXEL  DREXEL (1-2) Player  McCoy (F) Givens (F) Massenat (G) Lee (G) Thomas (G) Younger Ruffin  TOTALS  VIRGINIA (3-1 Player Scott (F) Sene (C)	FG   1-5   5-10   4-12   2-11   1-9   0-3   1-4   14-54   .259       FG   6-14   2-5	3FG 0-0 0-0 2-6 1-9 0-5 0-1 0-0 3-21 .143 3FG 1-2 0-0	FT 2-2 0-1 2-2 0-1 0-0 0-0 0-0 4-6 .667 FT 8-10 0-0	0-D 1-5 4-6 2-2 2-3 1-3 0-0 2-3 3-0 15-22	Reb   6   10   4   5   4   0   0   5   3   37     Reb   10   5	PF P 1 3 4 4 4 1 4 4 4 4 4 4 4 4 4 4 4 4 4 4	Cer 4 110 112 5 2 0 2 2 85 1 4 1 1 1 1 1 1 1 1 1 1 1 1 1 1 1 1 1	0 1 2 2 0 0 1 0 6	10 4 3 3 2 0 1 14	Blk S1 0 0 0 1 0 0 0 0 0 0 1 0 3 1 0 2 4  Blk S1 0 0 4 0	27 36 36 36 35 27 21 18 200
CU (3-0) ayer ckinney (F) eeen (F) orns (G) itler (G) dot (G) yy syssland elds iderson illiams  DTALS  IRGINIA (2-1) ayer ott (F)	FG 1-3 3-8 6-10 0-2 4-4 0-0 1-1 1-5 2-5 1-5 19-43 .442  FG 5-10	3FG 0-0 2-4 2-5 0-0 0-0 0-0 1-1 0-1 0-1 5-13 .385 3FG 0-0	FT 0-0 2-2 2-4 0-0 4-4 0-0 0-0 2-2 2-3 2-2 14-17 .824	<b>0-D</b>   1-2   0-0   0-1   1-7   2-3   0-0   0-2   1-3   0-3   0-1   1-2   6-24   0-D   3-5	Reb 3 0 1 8 5 0 2 4 4 3 1 3 3 3 3 3 6 Reb	PF Pts  2 13 57  PF Pts  2 13	A   0   0   4   1   0   0   0   1   1   1   1   8   8     A   2   2	5 1 4 1 0 2 2 2 2 1 2 2 21	Bik Sti	Min   24   20   30   30   30   29   1   12   19   16   200     Min   35	DREXEL  DREXEL (1-2) Player McCoy (F) Givens (F) Massenat (G) Lee (G) Thomas (G) Younger Ruffin  TOTALS  VIRGINIA (3-1 Player Scott (F) Sene (C) Evans (G)	1-5 5-10 4-12 2-11 1-9 0-3 1-4 14-54 .259	3FG 0-0 0-0 2-6 1-9 0-5 0-1 0-0 3-21 .143 3FG 1-2 0-0 0-0	FT   2-2   0-1   2-2   0-1   0-0   0-0   0-0     FT   8-10   0-0   0-0   0-0   0-0   0-0   0-0   0-0   0-0   0-0   0-0   0-0   0-0   0-0   0-0   0-0   0-0   0-0   0-0   0-0   0-0   0-0   0-0   0-0   0-0   0-0   0-0   0-0   0-0   0-0   0-0   0-0   0-0   0-0   0-0   0-0   0-0   0-0   0-0   0-0   0-0   0-0   0-0   0-0   0-0   0-0   0-0   0-0   0-0   0-0   0-0   0-0   0-0   0-0   0-0   0-0   0-0   0-0   0-0   0-0   0-0   0-0   0-0   0-0   0-0   0-0   0-0   0-0   0-0   0-0   0-0   0-0   0-0   0-0   0-0   0-0   0-0   0-0   0-0   0-0   0-0   0-0   0-0   0-0   0-0   0-0   0-0   0-0   0-0   0-0   0-0   0-0   0-0   0-0   0-0   0-0   0-0   0-0   0-0   0-0   0-0   0-0   0-0   0-0   0-0   0-0   0-0   0-0   0-0   0-0   0-0   0-0   0-0   0-0   0-0   0-0   0-0   0-0   0-0   0-0   0-0   0-0   0-0   0-0   0-0   0-0   0-0   0-0   0-0   0-0   0-0   0-0   0-0   0-0   0-0   0-0   0-0   0-0   0-0   0-0   0-0   0-0   0-0   0-0   0-0   0-0   0-0   0-0   0-0   0-0   0-0   0-0   0-0   0-0   0-0   0-0   0-0   0-0   0-0   0-0   0-0   0-0   0-0   0-0   0-0   0-0   0-0   0-0   0-0   0-0   0-0   0-0   0-0   0-0   0-0   0-0   0-0   0-0   0-0   0-0   0-0   0-0   0-0   0-0   0-0   0-0   0-0   0-0   0-0   0-0   0-0   0-0   0-0   0-0   0-0   0-0   0-0   0-0   0-0   0-0   0-0   0-0   0-0   0-0   0-0   0-0   0-0   0-0   0-0   0-0   0-0   0-0   0-0   0-0   0-0   0-0   0-0   0-0   0-0   0-0   0-0   0-0   0-0   0-0   0-0   0-0   0-0   0-0   0-0   0-0   0-0   0-0   0-0   0-0   0-0   0-0   0-0   0-0   0-0   0-0   0-0   0-0   0-0   0-0   0-0   0-0   0-0   0-0   0-0   0-0   0-0   0-0   0-0   0-0   0-0   0-0   0-0   0-0   0-0   0-0   0-0   0-0   0-0   0-0   0-0   0-0   0-0   0-0   0-0   0-0   0-0   0-0   0-0   0-0   0-0   0-0   0-0   0-0   0-0   0-0   0-0   0-0   0-0   0-0   0-0   0-0   0-0   0-0   0-0   0-0   0-0   0-0   0-0   0-0   0-0   0-0   0-0   0-0   0-0   0-0   0-0   0-0   0-0   0-0   0-0   0-0   0-0   0-0   0-0   0-0   0-0   0-0   0-0   0-0   0-0   0-0   0-0   0-0   0-0   0-0   0-0   0-0   0-0   0-0   0-0   0-0   0-0   0-0   0-0   0-0   0-0   0-0	0-D 1-5 4-6 2-2 2-3 1-3 0-0 15-22  0-D 1-9 2-3 0-2	Reb   6   10   4   5   4   0   5   3   37   Reb   10   5   2	PF P 1 3 3 4 4 1 4 20 3	Cer ts   4 4 10 12 5 2 0 2 2 35 4 4 10 12 5 2 4 4 4 4 4 4 4 4 4 4 4 4 4	0 1 2 2 0 0 1 0 6	10 4 3 3 2 0 1 14	Blk S1 0 0 0 1 0 0 0 0 0 0 1 0 3 1 0 2 4 Blk S1 0 0 0 4 0 0 1	1 Min 27 36 36 35 27 18 200 200 34 Min 34 33 18
CU (3-0) layer ckinney (F) een (F) oorns (G) utler (G) ddot (G) utler (G) utler (G) ddot (G) utler (G) u	FG  1-3 3-8 6-10 0-2 4-4 0-0 1-1 1-5 2-5 1-5  19-43 .442 ) FG	3FG 0-0 0-0 2-4 2-5 0-0 0-0 0-0 1-1 0-1 0-1 5-13 .385	FT 0-0 2-2 2-4 0-0 4-4 0-0 0-0 2-2 2-3 2-2 14-17 .824 FT 3-6 3-4	<b>0-D</b>   1-2   0-0   0-1   1-7   2-3   0-0   0-2   1-3   0-1   1-2   6-24     <b>0-D</b>   3-5   2-2	Reb 3 0 1 8 5 0 0 2 4 4 3 1 1 3 3 3 3 0 Reb 8 8 4	PF Pts 4 2 4 10 0 0 3 12 0 0 0 1 3 4 1 6 4 4  23 57  PF Pts 2 13 4 5	A   0   0   0   4   1   0   0   0   1   1   1   1   8     A   2   0   0   0   1   1   1   1   1   1   1	5 1 4 1 0 2 2 2 2 1 2 2 21	Bik Sti	Min   24   20   30   30   30   29   1   12   19   16   200     Min   35   19	DREXEL  DREXEL (1-2) Player McCoy (F) Givens (F) Massenat (G) Lee (G) Thomas (G) Younger Ruffin  TOTALS  VIRGINIA (3-1 Player Scott (F) Sene (C) Evans (G) Harris (G) Harris (G) Harrell (G)	1-5 5-10 4-12 2-11 1-9 0-3 1-4 14-54 .259	3FG 0-0 0-0 2-6 1-9 0-5 0-1 0-0 3-21 .143 3FG 1-2 0-0 0-0 1-3	FT   2-2   0-1   2-2   0-1   0-0   0-0   0-0     4-6   .667     FT   8-10   0-0   0-0   5-5	0-D 1-5 4-6 2-2 2-3 1-3 0-0 2-3 3-0 15-22  0-D 1-9 2-3 0-2 0-1	Reb   6   10   4   5   4   0   5   5   3   37     Reb   10   5   2   1	PF P P P P P P P P P P P P P P P P P P	Cer ts   4 4 10 12 5 2 0 2 2 13 4 0 12 12 13 14 15 16 17 18 18 18 18 18 18 18 18 18 18	<b>A</b> 0 1 2 2 0 1 0 <b>6 A</b> 2 1 2 1	T0 1 0 4 4 3 3 2 0 1 1 14  T0 0 1 2 1 0	Blk St 0 0 0 0 0 0 0 0 0 0 1 0 0 0 0 0 0 0 0	27 36 36 35 27 21 18 200 200 34 38 38 38 30
IRGINIA  CU (3-0) ayer  CKinney (F) een (F) een (F) orns (G) ttler (G) dot (G) yy sossland elds iderson illiams  DTALS  IRGINIA (2-1) ayer ort (F) ne (C) ans (G)	FG 1-3 3-8 6-10 0-2 4-4 0-0 1-1 1-5 2-5 1-5  19-43 .442  FG 5-10 1-2 1-4	3FG 0-0 2-4 2-5 0-0 0-0 0-0 1-1 0-1 0-1 5-13 385  3FG 0-0 0-0 1-2	FT 0-0 2-2 2-4 0-0 0-0 0-0 2-2 2-3 2-2 2-2 14-17 .824 FT 3-6 3-4 0-1	<b>0-D</b>   1-2   0-0   0-1   1-7   2-3   0-0   0-2   1-3   0-1   1-2   <b>6-24</b>     <b>0-D</b>   3-5   2-2   1-1	Reb 3 0 1 8 5 0 2 2 4 3 3 1 3 30 8 8 4 2	PF Pts   4   2   4   10   2   16   3   12   0   0   0   1   3   1   4   4   4   23   57     PF Pts   2   13   4   5   5   2   3   3   4   5   5   2   3   3   57	A   0   0   0   4   1   0   0   0   1   1   1   1   8     A   2   0   3   3	70 5 1 4 1 1 0 2 2 2 2 1 2 2 2 2 1 2 2 5 5	Bik   Sti	Min   24   20   30   30   30   29   1   12   19   16     200     Min   35   19   25	DREXEL  DREXEL (1-2) Player  McCoy (F) Givens (F) Massenat (G) Lee (G) Thomas (G) Younger Ruffin  TOTALS  VIRGINIA (3-1 Player Scott (F) Sene (C) Evans (G) Harris (G) Harris (G) Jarglin (G) Zeglinski	1-5 5-10 4-12 2-11 1-9 0-3 1-4 14-54 .259	3FG 0-0 0-0 2-6 1-9 0-5 0-1 0-0 3-21 .143 3FG 1-2 0-0 0-0 1-3 0-2 1-4	FT 2-2 0-1 0-0 0-0 0-0 0-0 0-0 0-0 0-0 0-0 0-0	<b>O-D</b> 1-5 4-6 2-2 3 1-3 0-0 2-3 3-0 15-22 <b>O-D</b> 1-9 2-3 0-2 0-1 0-0 0-5	Reb 6 10 4 5 4 0 0 5 3 3 37 Reb 10 5 2 1 0 0 5 5	PF P P 1 3 3 4 4 4 1 1 4 4 4 4 4 2 3 3 0	Cer ts   4 4 10 12 5 2 0 2 2 12 4 0 11 2 8	<b>A</b> 0 1 2 2 0 1 0 <b>6 A</b> 2 1 1 0 0	T0 1 0 4 3 3 2 0 1 14  T0 0 1 2 1 0 2	Bik 51 0 0 0 1 0 0 0 0 0 0 0 0 0 1 0 3 1 0 2 4  Bik 51 0 0 0 4 0 0 1 0 1 0 0 1 0 0 2	27 36 36 35 27 21 18 200 200 34 33 18 30 33 22
IRGINIA  CU (3-0) ayer  Kinney (F) een (F) orns (G) tiler (G) dot (G) y y y ssland lds derson lliams  ITALS  IRGINIA (2-1) ayer  out (F) ne (C) out (G) rris (G)	1-3 3-8 6-10 0-2 4-4 0-0 1-1 1-5 2-5 1-5 19-43 .442 ) FG 5-10 1-2 1-4 3-9	3FG 0-0 0-0 2-4 2-5 0-0 0-0 0-0 0-1 0-1 0-1 5-13 .385  3FG 0-0 0-0 1-2 2-6	FT 0-0 0-0 2-2 2-4 0-0 0-0 2-2 2-3 2-2 14-17 .824 FT 3-6 3-4 0-1 5-6	<b>0-D</b>   1-2   0-0   0-1   1-7   2-3   0-0   0-2   1-3   0-3   0-1   1-2   <b>6-24</b>     <b>0-D</b>   3-5   2-2   1-1   0-6	nber & Fit 3 0 1 8 8 5 0 2 4 3 3 1 3 30 Reb 8 4 2 2 6	PF Pts   4	A   0   0   4   1   0   0   0   1   1   1   1   8   8     A   2   0   3   3   3   3   3	70 5 1 4 1 1 0 2 2 2 2 1 2 2 2 2 1 2 5 0 0	Blk Stl 0 3 0 0 0 0 0 0 0 0 0 0 0 0 0 0 0 0 0 0 0 0 0 0 0 0 0 0 0 0 0 3	Min   24   20   30   30   30   29   1   12   19   16     200     Min   35   19   25   26	DREXEL  DREXEL (1-2) Player McCoy (F) Givens (F) Massenat (G) Lee (G) Thomas (G) Younger Ruffin  TOTALS  VIRGINIA (3-1 Player Scott (F) Sene (C) Evans (G) Harris (G) Harris (G) Harris (G) Zeglinski Brogdon	1-5 5-10 4-12 2-11 1-9 0-3 1-4 14-54 .259 FG 6-14 2-5 0-0 3-6 0-4 2-7 1-3	3FG 0-0 0-0 0-0 2-6 1-9 0-5 0-1 0-0 3-21 .143 3FG 1-2 0-0 0-0 1-3 0-2 1-4 0-1	FT   2-2   0-1   2-2   0-1   2-2   0-1   2-2   0-1   2-2   0-1   0-0   0-0   0-0   0-0   0-0   0-0   0-0   5-5   2-2   2-3   3-4   0-0   0-0   0-0   0-0   0-0   0-0   0-0   0-0   0-0   0-0   0-0   0-0   0-0   0-0   0-0   0-0   0-0   0-0   0-0   0-0   0-0   0-0   0-0   0-0   0-0   0-0   0-0   0-0   0-0   0-0   0-0   0-0   0-0   0-0   0-0   0-0   0-0   0-0   0-0   0-0   0-0   0-0   0-0   0-0   0-0   0-0   0-0   0-0   0-0   0-0   0-0   0-0   0-0   0-0   0-0   0-0   0-0   0-0   0-0   0-0   0-0   0-0   0-0   0-0   0-0   0-0   0-0   0-0   0-0   0-0   0-0   0-0   0-0   0-0   0-0   0-0   0-0   0-0   0-0   0-0   0-0   0-0   0-0   0-0   0-0   0-0   0-0   0-0   0-0   0-0   0-0   0-0   0-0   0-0   0-0   0-0   0-0   0-0   0-0   0-0   0-0   0-0   0-0   0-0   0-0   0-0   0-0   0-0   0-0   0-0   0-0   0-0   0-0   0-0   0-0   0-0   0-0   0-0   0-0   0-0   0-0   0-0   0-0   0-0   0-0   0-0   0-0   0-0   0-0   0-0   0-0   0-0   0-0   0-0   0-0   0-0   0-0   0-0   0-0   0-0   0-0   0-0   0-0   0-0   0-0   0-0   0-0   0-0   0-0   0-0   0-0   0-0   0-0   0-0   0-0   0-0   0-0   0-0   0-0   0-0   0-0   0-0   0-0   0-0   0-0   0-0   0-0   0-0   0-0   0-0   0-0   0-0   0-0   0-0   0-0   0-0   0-0   0-0   0-0   0-0   0-0   0-0   0-0   0-0   0-0   0-0   0-0   0-0   0-0   0-0   0-0   0-0   0-0   0-0   0-0   0-0   0-0   0-0   0-0   0-0   0-0   0-0   0-0   0-0   0-0   0-0   0-0   0-0   0-0   0-0   0-0   0-0   0-0   0-0   0-0   0-0   0-0   0-0   0-0   0-0   0-0   0-0   0-0   0-0   0-0   0-0   0-0   0-0   0-0   0-0   0-0   0-0   0-0   0-0   0-0   0-0   0-0   0-0   0-0   0-0   0-0   0-0   0-0   0-0   0-0   0-0   0-0   0-0   0-0   0-0   0-0   0-0   0-0   0-0   0-0   0-0   0-0   0-0   0-0   0-0   0-0   0-0   0-0   0-0   0-0   0-0   0-0   0-0   0-0   0-0   0-0   0-0   0-0   0-0   0-0   0-0   0-0   0-0   0-0   0-0   0-0   0-0   0-0   0-0   0-0   0-0   0-0   0-0   0-0   0-0   0-0   0-0   0-0   0-0   0-0   0-0   0-0   0-0   0-0   0-0   0-0   0-0   0-0   0-0   0-0   0-0   0-0   0-0   0-0   0-0   0-0   0-0   0-0   0-0   0-0   0-0   0-0   0-0   0-0   0	0-D 1-5 4-6 2-2 2-3 1-3 0-0 2-3 3-0 15-22	Reb 6 10 4 5 4 0 0 5 3 3 37 Reb 10 5 2 1 0 0 5 3	PF P 1 3 3 4 4 4 1 4 1 4 2 3 3 0 0 0	ts   4   110   112   5   2   0   2   2   12   4   0   112   2   8   2   2	<b>A</b> 0 1 2 2 0 1 0 <b>6 A</b> 2 1 1 0 0 0	TO 1 0 4 3 3 3 2 0 0 1 14 TO 0 1 2 1 0 0 2 1 1	Blk 51 0 0 0 1 0 0 0 0 0 0 0 1 0 3 1 0 2 4  Blk S1 0 0 0 4 0 0 1 0 0 1 0 0 1 0 0 0 0 1 0 1 0 0 1 0 0 0 0 1	200 Min 34 33 33 32 2 18
IRGINIA  CU (3-0) ayer  Kinney (F) een (F) orns (G) tiler (G) dot (G) y y y y y y y y s s s land lids derson liliams  V TALS  IRGINIA (2-1) ayer ott (F) ee (C) ens (G) rris (G) rris (G) rris (G)	FG 1-3 3-8 6-10 0-2 4-4 0-0 1-1 1-5 2-5 1-5 19-43 .442  FG 5-10 1-2 1-4 3-9 2-8	3FG 0-0 2-4 2-5 0-0 0-0 0-0 0-0 1-1 0-1 0-1 0-1 5-13 .385 3FG 0-0 0-0 0-0 1-2 2-6 0-2	FT 0-0 0-0 2-2 2-4 0-0 0-0 2-2 2-3 2-2 14-17 .824 FT 3-6 3-4 0-1 5-6 5-6 5-6	<b>0-D</b>   1-2   0-0   0-1   1-7   2-3   0-0   0-2   1-3   0-3   0-1   1-2   6-24     <b>0-D</b>   3-5   2-2   1-1   0-6   0-6   0-2	nber & Fit  Reb 3 0 1 8 5 0 2 4 4 3 1 3 3 3 3 3 3 3 3 3 3 3 3 3 3 3 3	PF Pts 4 2 4 10 0 0 0 1 3 12 0 0 0 1 3 12 0 4 4 10 1 6 4 1 6 4 23 57  PF Pts 2 13 4 5 2 3 2 13 2 13	A   0   0   4   1   0   0   0   1   1   1   1     8     A   2   0   3   3   3   1	T0 5 1 4 1 1 0 2 2 2 1 2 T0 3 2 5 0 3	Bik Sti	Min   24   20   30   30   30   29   1   12   19   16     200     Min   35   19   25   26   32	DREXEL  DREXEL (1-2) Player McCoy (F) Givens (F) Massenat (G) Lee (G) Thomas (G) Younger Ruffin  TOTALS  VIRGINIA (3-1 Player Scott (F) Sene (C) Evans (G) Harris (G)	1-5 5-10 4-12 2-11 1-9 0-3 1-4 14-54 .259 ) FG 6-14 2-5 0-0 3-6 0-4 2-7 1-3 0-0	356  3FG 0-0 0-0 0-0 2-6 1-9 0-5 0-1 0-0 3-21 .143  3FG 1-2 0-0 0-0 1-3 0-2 1-4 0-1 0-0	FT 2-2 0-1 2-2 0-1 0-0 0-0 0-0 0-0 5-5 2-2 3-4 0-0 0-0 0-0 0-0 0-0	0-D 1-5 4-6 2-2 2-3 1-3 0-0 2-3 3-0 15-22  0-D 1-9 2-3 0-2 0-1 0-0 0-5 1-2 0-0	Reb   6   10   4   5   4   4   0   5   3   37   Reb   10   5   2   1   0   5   5   3   0	PF P P 1 3 3 4 4 4 1 4 2 20 3 3 0 0 0 1 1	ts   4   110   112   5   2   0   0   2   2   1   4   0   112   2   8   2   0   0   12   2   8   2   0   0   12   12   14   15   15   15   15   15   15   15	A 0 1 2 2 2 0 1 0 0 6 6 A 2 1 1 0 0 0 2 2	TO 1 0 4 3 3 3 2 0 0 1 14 TO 0 1 2 1 0 0 2 1 1 1	Bik Si 0 0 0 0 0 0 0 0 0 0 0 0 1 0 3 1 0  2 4  Bik Si 0 0 1 0 1 0 1 0 0 1 0 0 1 0 0 0 0 0 1 0 0 0 0 0 0 0 0 0 0 0 0 0 0 0 0 0 0 0 0 0 0 0 0 0 0 0 0 0 0 0 0 0 0 0 0 0 0 0 0 0 0 0 0 0 0 0 0 0 0 0 0 0 0 0 0 0	200 Min 27 36 36 35 27 21 18 200 200 33 33 22 28 18 10
IRGINIA  CU (3-0)  ayer  Kinney (F)  been (F)  oms (G)  tler (G)  dot (G)  //  //  //  //  //  //  //  //  //	FG 1-3 3-8 6-10 0-2 4-4 0-0 1-1 1-5 2-5 1-5  19-43 .442  ) FG 5-10 1-2 1-4 3-9 2-8 2-2	3FG 0-0 0-0 2-4 2-5 0-0 0-0 0-0 1-1 0-1 0-1 5-13 .385  3FG 0-0 0-0 1-2 2-6 0-2 2-2	FT 0-0 0-0 2-2 2-4 0-0 0-0 2-2 2-3 2-2 14-17 .824 FT 3-6 3-4 0-1 5-6 5-6 0-1	<b>0-D</b>   1-2   0-0   0-1   1-7   2-3   0-0   0-2   1-3   0-3   0-1   1-2   6-24     <b>0-D</b>   3-5   2-2   1-1   0-6   0-2   0-0   0-0   0-0   0-0   0-0	nber & Fit  Reb 3 0 1 8 5 0 2 4 4 3 1 3 3 30 8 8 4 2 6 6 2 0 0	PF Pts  2 13 4 5 2 13 2 13 2 9 0 6	A   0   0   4   1   0   0   0   1   1   1   1   8     A   2   0   3   3   3   1   1   1   1	T0 5 1 4 1 1 0 2 2 2 1 2 21  T0 3 2 5 0 3 1	Bik Sti	Min   24   20   30   30   30   29   1   12   19   16     200     Min   35   19   25   26   32   21	DREXEL  DREXEL (1-2) Player McCoy (F) Givens (F) Massenat (G) Lee (G) Thomas (G) Younger Ruffin  TOTALS  VIRGINIA (3-1 Player Scott (F) Sene (C) Evans (G) Harris (G) Harris (G) Harris (G) Zeglinski Brogdon	1-5 5-10 4-12 2-11 1-9 0-3 1-4 14-54 .259 FG 6-14 2-5 0-0 3-6 0-4 2-7 1-3	3FG 0-0 0-0 0-0 2-6 1-9 0-5 0-1 0-0 3-21 .143 3FG 1-2 0-0 0-0 1-3 0-2 1-4 0-1	FT   2-2   0-1   2-2   0-1   2-2   0-1   2-2   0-1   2-2   0-1   0-0   0-0   0-0   0-0   0-0   0-0   0-0   5-5   2-2   2-3   3-4   0-0   0-0   0-0   0-0   0-0   0-0   0-0   0-0   0-0   0-0   0-0   0-0   0-0   0-0   0-0   0-0   0-0   0-0   0-0   0-0   0-0   0-0   0-0   0-0   0-0   0-0   0-0   0-0   0-0   0-0   0-0   0-0   0-0   0-0   0-0   0-0   0-0   0-0   0-0   0-0   0-0   0-0   0-0   0-0   0-0   0-0   0-0   0-0   0-0   0-0   0-0   0-0   0-0   0-0   0-0   0-0   0-0   0-0   0-0   0-0   0-0   0-0   0-0   0-0   0-0   0-0   0-0   0-0   0-0   0-0   0-0   0-0   0-0   0-0   0-0   0-0   0-0   0-0   0-0   0-0   0-0   0-0   0-0   0-0   0-0   0-0   0-0   0-0   0-0   0-0   0-0   0-0   0-0   0-0   0-0   0-0   0-0   0-0   0-0   0-0   0-0   0-0   0-0   0-0   0-0   0-0   0-0   0-0   0-0   0-0   0-0   0-0   0-0   0-0   0-0   0-0   0-0   0-0   0-0   0-0   0-0   0-0   0-0   0-0   0-0   0-0   0-0   0-0   0-0   0-0   0-0   0-0   0-0   0-0   0-0   0-0   0-0   0-0   0-0   0-0   0-0   0-0   0-0   0-0   0-0   0-0   0-0   0-0   0-0   0-0   0-0   0-0   0-0   0-0   0-0   0-0   0-0   0-0   0-0   0-0   0-0   0-0   0-0   0-0   0-0   0-0   0-0   0-0   0-0   0-0   0-0   0-0   0-0   0-0   0-0   0-0   0-0   0-0   0-0   0-0   0-0   0-0   0-0   0-0   0-0   0-0   0-0   0-0   0-0   0-0   0-0   0-0   0-0   0-0   0-0   0-0   0-0   0-0   0-0   0-0   0-0   0-0   0-0   0-0   0-0   0-0   0-0   0-0   0-0   0-0   0-0   0-0   0-0   0-0   0-0   0-0   0-0   0-0   0-0   0-0   0-0   0-0   0-0   0-0   0-0   0-0   0-0   0-0   0-0   0-0   0-0   0-0   0-0   0-0   0-0   0-0   0-0   0-0   0-0   0-0   0-0   0-0   0-0   0-0   0-0   0-0   0-0   0-0   0-0   0-0   0-0   0-0   0-0   0-0   0-0   0-0   0-0   0-0   0-0   0-0   0-0   0-0   0-0   0-0   0-0   0-0   0-0   0-0   0-0   0-0   0-0   0-0   0-0   0-0   0-0   0-0   0-0   0-0   0-0   0-0   0-0   0-0   0-0   0-0   0-0   0-0   0-0   0-0   0-0   0-0   0-0   0-0   0-0   0-0   0-0   0-0   0-0   0-0   0-0   0-0   0-0   0-0   0-0   0-0   0-0   0-0   0-0   0-0   0-0   0-0   0-0   0-0   0-0   0-0   0-0   0-0   0-0   0-0   0-0   0	0-D 1-5 4-6 2-2 2-3 1-3 0-0 0-D 15-22  0-D 1-9 2-3 0-1 0-0 0-5 1-2 0-0 0-0 0-0	Reb   6   10   5   4   0   5   3   37     Reb   1   0   5   5   3   0   0   0	PF P 1 3 3 4 4 4 1 4 1 4 2 3 3 0 0 0	ts   4   110   112   5   2   0   0   2   2   1   4   0   112   2   8   2   0   0   12   2   8   2   0   0   12   12   14   15   15   15   15   15   15   15	A 0 1 2 2 2 0 1 0 0 6 6 A 2 1 1 0 0 0 2 2	TO 1 0 4 3 3 3 2 0 0 1 14 TO 0 1 2 1 0 0 2 1 1 1	Blk 51 0 0 0 1 0 0 0 0 0 0 0 1 0 3 1 0 2 4  Blk S1 0 0 0 4 0 0 1 0 0 1 0 0 1 0 0 0 0 1 0 1 0 0 1 0 0 0 0 1	200 Min 34 33 33 32 2 18
IRGINIA  CU (3-0)  ayer  Kinney (F)  even (F)  orns (G)  toler (G)  dot (G)  /  sssland  lids  derson  lliams  TALS  REGINIA (2-1)  ayer  toler (C)  en (C)  en (C)  en (G)  firs (G)  rris (G)	FG 1-3 3-8 6-10 0-2 4-4 0-0 1-1 1-5 2-5 1-5  19-43 .442 ) FG 5-10 1-2 1-4 3-9 2-8 2-2 1-4	3FG 0-0 2-4 2-5 0-0 0-0 1-1 0-1 0-1 0-1 5-13 .385  3FG 0-0 0-0 1-2 2-6 0-2 2-2 1-3	FT 0-0 0 2-2 2-4 0-0 4-4 0-0 0-0 2-2 3-3 2-2 14-17 .824  FT 3-6 3-4 0-1 5-6 0-1 3-4	<b>0-D</b>   1-2   0-0   0-1   1-7   2-3   0-0   0-2   1-3   0-3   0-1   1-2   6-24     <b>0-D</b>   3-5   2-2   1-1   0-6   0-2   0-0   0-1   0-1	Reb 3 0 1 8 5 0 2 4 4 3 3 1 3 3 0 8 8 4 2 6 6 2 0 1 1	PF Pts 2 3 57  PF Pts 2 13 2 2 3 2 13 2 9 0 6 2 6 2 6	A   0   0   4   1   0   0   0   1   1   1   1     8     A   2   0   3   3   1   1   0   0   0   0   1   1   1   0   0	T0 5 1 4 1 1 0 2 2 2 1 2 1 2 1 4 4 4 4 4 4 4 4 4 4 4 4	Bik Sti	Min   24   20   30   30   30   29   1   12   19   16     200     Min   35   19   25   26   32   21   16	DREXEL  DREXEL (1-2) Player  McCoy (F) Givens (F) Massenat (G) Lee (G) Thomas (G) Younger Ruffin  TOTALS  VIRGINIA (3-1 Player Scott (F) Sene (C) Evans (G) Harris (G) Harris (G) Harrell (G) Zeglinski Brogdon Ak. Mitchell Johnson	1-5 5-10 4-12 2-11 1-9 0-3 1-4 14-54 .259 ) FG 6-14 2-5 0-0 3-6 0-4 2-7 1-3 0-0 0-0	355  3FG 0-0 0-0 0-0 2-6 1-9 0-5 0-1 0-0 3-21 .143 3FG 1-2 0-0 0-0 1-3 0-2 1-4 0-1 0-0 0-0 0-0	FT 2-2 0-1 0-0 0-0 0-0 0-0 0-0 0-0 0-0 0-0 0-0	0-D 1-5 4-6 2-2 2-3 1-3 0-0 15-22  0-D 1-9 2-3 0-2 0-1 0-0 0-5 1-2 0-0 0-0 1-4	Reb   6   10   4   5   4   0   5   3   37     Reb   10   5   2   1   0   5   3   0   0   5   5   3   0   0   5   5   5   6   0   5   5   6   0   0   5   5   6   0   0   5   5   6   0   0   5   5   6   0   0   5   5   6   0   0   5   6   0   0   5   6   0   0   5   0   0   0   5   0   0   0	PF P P 1 3 3 4 4 4 1 4 4 2 3 3 0 0 0 1 1 1	ts   4   10   112   5   2   0   2   2   335   12   2   8   2   0   0   0	A 0 1 2 2 0 0 1 0 6 6 A 2 1 1 0 0 0 2 0 0	TO 1 0 4 3 3 2 0 1 14  TO 0 2 1 1 0 0	Blk S1	200 Amin   27   36   36   35   27   21   18   200   200   21   34   33   18   30   33   22   18   10   2
RGINIA  CU (3-0) syer  Kinney (F) een (F) rns (G) ler (G) rssland ds derson liams  TALS  RGINIA (2-1) syer tt (F) ne (C) ns (G) rell (G)	FG 1-3 3-8 6-10 0-2 4-4 0-0 1-1 1-5 2-5 1-5  19-43 .442  ) FG 5-10 1-2 1-4 3-9 2-8 2-2	3FG 0-0 0-0 2-4 2-5 0-0 0-0 0-0 1-1 0-1 0-1 5-13 .385  3FG 0-0 0-0 1-2 2-6 0-2 2-2	FT 0-0 0-0 2-2 2-4 0-0 0-0 2-2 2-3 2-2 14-17 .824 FT 3-6 3-4 0-1 5-6 5-6 0-1	<b>0-D</b>   1-2   0-0   0-1   1-7   2-3   0-0   0-2   1-3   0-3   0-1   1-2   6-24     <b>0-D</b>   3-5   2-2   1-1   0-6   0-2   0-0   0-0   0-0   0-0   0-0	nber & Fit  Reb 3 0 1 8 5 0 2 4 4 3 1 3 3 30 8 8 4 2 6 6 2 0 0	PF Pts  2 13 4 5 2 13 2 13 2 9 0 6	A   0   0   4   1   0   0   0   1   1   1   1     8     A   2   0   3   3   1   1   0   0   0   0   1   1   1   0   0	T0 5 1 4 1 1 0 2 2 2 1 2 21  T0 3 2 5 0 3 1	Bik Sti	Min   24   20   30   30   30   29   1   12   19   16     200     Min   35   19   25   26   32   21	DREXEL  DREXEL (1-2) Player McCoy (F) Givens (F) Massenat (G) Lee (G) Thomas (G) Younger Ruffin  TOTALS  VIRGINIA (3-1 Player Scott (F) Sene (C) Evans (G) Harris (G)	1-5 5-10 4-12 2-11 1-9 0-3 1-4 14-54 .259 ) FG 6-14 2-5 0-0 3-6 0-4 2-7 1-3 0-0	356  3FG 0-0 0-0 0-0 2-6 1-9 0-5 0-1 0-0 3-21 .143  3FG 1-2 0-0 0-0 1-3 0-2 1-4 0-1 0-0	FT 2-2 0-1 2-2 0-1 0-0 0-0 0-0 0-0 5-5 2-2 3-4 0-0 0-0 0-0 0-0 0-0	0-D 1-5 4-6 2-2 2-3 1-3 0-0 2-3 3-0 15-22  0-D 1-9 2-3 0-2 0-1 0-0 0-5 1-2 0-0 0-0 1-4	Reb   6   10   4   5   4   0   5   3   37     Reb   10   5   2   1   0   5   3   0   0   5   5   3   0   0   5   5   5   6   0   5   5   6   0   0   5   5   6   0   0   5   5   6   0   0   5   5   6   0   0   5   5   6   0   0   5   6   0   0   5   6   0   0   5   0   0   0   5   0   0   0	PF P P 1 3 3 4 4 4 1 4 2 20 3 3 0 0 0 1 1	ts   4   10   112   5   2   0   2   2   335   12   2   8   2   0   0   0	A 0 1 2 2 0 0 1 0 6 6 A 2 1 1 0 0 0 2 0 0	TO 1 0 4 3 3 2 0 1 14  TO 0 2 1 1 0 0	Bik Si 0 0 0 0 0 0 0 0 0 0 0 0 1 0 3 1 0  2 4  Bik Si 0 0 1 0 1 0 1 0 0 1 0 0 1 0 0 0 0 0 1 0 0 0 0 0 0 0 0 0 0 0 0 0 0 0 0 0 0 0 0 0 0 0 0 0 0 0 0 0 0 0 0 0 0 0 0 0 0 0 0 0 0 0 0 0 0 0 0 0 0 0 0 0 0 0 0 0	200 Min 34 Min 34 33 38 30 33 22 18 10

DREXEL VIRGINIA 14 28 21 21 35 49

Technicals:

Attendance: n/a

none

Joe Lindsay, Bernard Clinton, Bob Testa



VIRGINIA DRAKE		60 52		Nover Sports					r • Si	t. Tho	mas, USVI	VIRGINIA GREEN BAY		68 42				25, 201 ones Ar		ı•Ch	narlot	tesvill	le,∖
<i>VIRGINIA (4-1</i> Player	)   FG	3FG	FT	0-D	Reb	∣ PF	Pts	ΙΔ	TO	Blk St	I ∣ Min	GREEN BAY (2 Player	?-4) ⊢FG	3FG	FT	0-D	Reb	PF Pts	A	то	Blk S	tl ∣Mir	n
Scott (F) Sene (C) Evans (G) Harris (G) Harrell (G) Zeglinski Brogdon Ak. Mitchell Johnson	4-6 3-5 0-2 6-11 0-0 1-3 3-7 3-4 0-0	0-1 0-0 0-1 0-2 0-0 0-1 0-0 0-0	6-6 1-2 1-2 6-6 0-0 2-3 2-2 0-0 2-2	2-7 1-0 0-0 0-1 0-0 0-3 0-5 1-2 0-0	9 1 0 1 0 3 5 3	3 3 3 2 0 4 2 4	14 7 1 18 0 4 8 6	2 0 1 2 0 1 2 0	4 1 3 3 3 1 1 0 0	0 0 0 3 0 1 0 1 1 1 0 3 0 1 0 0	35 18 33 35 13 19 29 14	Turrier (F) Brown (C) Armstead (G) Baker (G) Sykes (G) Johnson Humphrey Williams Cerroni	0-2 3-10 0-3 3-8 3-6 4-6 0-0 2-6 0-2 0-2	0-0 0-1 0-1 1-1 0-1 1-2 0-0 0-1 0-1 0-0	2-2 3-3 0-1 0-0 5-6 0-0 0-0 0-0 0-0	1-1 1-2 0-1 2-1 1-1 0-1 0-1 1-3 0-0 1-1	2 3 1 3 2 1 1 4 0 2	4 2 4 9 2 0 0 7 2 11 2 9 0 0 1 4 2 0 2 0	1 0 0 0 0 0 0	2 2 2 3 1 2 0 1 0	0 1 1 3 0 0 0 0 0 0 0 1 0 0 0 2 0 1	11 25 15 27 26 19 27 27	15 17 16 19 12 12
TOTALS	20-38 .526	0-5 .000	20-23 .870	1-0 <b>5-18</b>	1 3 <b>23</b>	21	60	8	16	1 10	200	Mays Cougill Heuer	0-3 0-2	0-1 0-2	0-0 0-0	0-3 0-0 2-2	3	2 0 1 0	2 0	1	0 0 0 0 1	26	
DRAKE (3-2)	.520	.000	.070	I		l		1			ı	TOTALS	15-50 .300	2-11 .182	10-12 .833		<u>4</u> <b>26</b>	22 42	3	15	1 9	200	0
Player	FG	3FG	FT	0-D	Reb	PF	Pts	Α	TO	Blk St	I Min					1			1			1	
Clarke (F)	0-2	0-0	0-0	2-1	3	3	0	1	3	0 3	26	VIRGINIA (5-1											
Woods (F)	0-3	0-0	2-2	1-2	3	4	2	0	2	1 0	20	Player	FG	3FG	FT		Reb				Blk S	tl Mir	
Simons (F)	4-12	0-4	6-6	0-3	3	1	14	2	0	0 0	38	Scott (F)	6-9	0-0	3-5	3-7	10	0 15	0	2	1 1	27	
Madison (G)	2-5	0-0	5-6	2-3	5	2	9	1	1	0 1	26	Sene (C)	3-4	0-0	2-2	0-4	4	4 8	0	0	1 0	14	
Rice (G)	4-8	1-4	3-4	0-2	2	5	12	0	3	0 3	23	Evans (G)	2-4	0-0	3-3	0-0	0	0 7	5	3	1 1	26	
Hawley	2-3	1-2	0-0	0-2	2	0	5	0	2	0 0	17	Harris (G)	2-3	1-1	3-4	2-4	6	1 8		0	0 1	29	
Alexander	1-3	0-0	0-0	0-1	1	2	2	1	1	0 1	21	Zeglinski (G)	1-4	0-2	0-0	0-1	1	2 2			0 2	2	
Jeffers	2-2	0-0	2-4	0-0	0	1	6	li	1	0 0	14	Browman	0-0	0-0	0-0	0-0	0	2 0	0	0	0 0		2
Smith	1-3	0-0	0-1	0-1	1	2	2	0	2	0 1	15	Vozenilek	0-1	0-0	1-2	0-0	0	0 1	0	0	0 0		2
Jillul	1 7	0 0	0 1	4-0	4	4		"	1	0 1	15	Brogdon	0-3	0-1	2-2	0-4	4	1 2	3	2	2 0	19	
TOTALS	16-41	2-10	18-23			20	52	6	16	1 9	200	Harrell	5-8	1-2	3-4	0-0	0	1 14		1	1 1	19	
IUIALS				9-15	24	20	32	0	10	1 9	200	Ak. Mitchell	3-5	0-0	2-3	0-5	5	1 8	0	2	1 0	19	
	.390	.200	.783									Rogers	0-2	0-2	0-0	0-1	1	1 0	0	0	0 0		2
												Atkins	1-1	0-0	0-0	2-1	3	4 2	0	1	0 1	1	
		2.4		0.55								Johnson	0-1	0-0	1-4	2-1	3	1 1	0	1	0 0	-   '	7
VIRGINIA Drake	26 15	34 37	60 52	Offici Techr	ıals: nicals:	Sea		I, Lou	ie And	drakakos	, Donnie Eppley	TOTALS	23-45	2-8	20-29	0-0 <b>9-28</b>	<del>0</del> <b>37</b>	18 68	11	13	7 7	200	0
DRAKE	13	31	32		ndance:							IOMES	.511	.250	.690	720	<i>.</i>	10 00					
												GREEN BAY	23	19	42	Officia	١ς٠	Tim Nest	or Ro	ernard	l Clinton	Sean H	hill
												VIRGINIA	33	35	68	Techni		none	01, 00	.iiiuiu	Cimicon	, scall iii	un
																		9,113					
VIRGINIA		70		Nover		, 20	201	1				VIRGINIA		86		2000	hor	3, 2011					
#14 MICHIG	AN	<b>58</b>				,			• Cł	narlot	tesville, Va.	LONGWOOD	)	53				ones Ai	rena	a • Cl	harlot	tesvill	le,۱
	-2)											LONGWOOD											
MICHIGAN (5-		256	FT	0-D	Reb	PF		Α	T0	Blk St		Player	FG	3FG	FT		Reb				Blk S	tl Mir	
	FG	3FG																					
MICHIGAN (5- Player Smotrycz (F)		2-2	0-0	0-5	5	5	10	0	1	0 1	22	van der Kooij (F)	3-8	1-4	0-0	1-0	1	2 7	0	0	0 0	-	
Player	FG				5 5	5 2	10 5	0	1	0 1 2 1	22 21	Carter (C)	7-14	1-3	2-3	0-5	1 5	4 17	1	3	0 1	3	34
Player Smotrycz (F)	<b>FG</b> 4-4	2-2	0-0	0-5								Carter (C) Bowman (G)	7-14 2-4	1-3 0-1	2-3 2-3	0-5 0-2	2	4 17 3 6	1 3	3	0 1 0 2	3,	34 32
Player Smotrycz (F) Morgan (F)	<b>FG</b> 4-4 2-3	2-2 0-0	0-0 1-2	0-5 1-4	5	2	5	0	3	2 1	21	Carter (C)	7-14	1-3	2-3	0-5		4 17	1	3	0 1	3.	34 32 22

VIRGINIA #14 MICHIO	SAN	70 58		ohn P					• Cl	har	lotte	sville,
<i>MICHIGAN (!</i> Player	5-2)   FG	3FG	FT	0-D	Reb	DE	Pts	A	TO	RII	k Stl	Min
Smotrycz (F)	4-4	2-2	0-0	0-5	5	5	10	0	1	0	1	22
Morgan (F)	2-3	0-0	1-2	1-4	5	2	5	0	3	2	i	21
Novak (G)	5-8	2-3	0-0	0-3	3	3	12	0	0	0	2	36
Burke (G)	4-10	1-4	2-2	0-3	4	1	11	4	3	0	1	33
Hardaway (G)	2-9	1-3	0-0	0-4	0	3	5	2	2	0	0	25
Douglass	3-9	1-3 2-6	1-1	1-4	5	2	9	1	0	0	0	28
Brundidge	0-0	0-0	0-0	0-0	0	0	0	0	0	0	0	1
Akunne	1-1	1-1	0-0	0-0	1	1	3	0	0	0	0	3
	0-2	0-2	0-0	0-0	0		0	1	0	0	0	14
Vogrich Horford	0-2	0-2	0-0	0-0	0	0	0	0	1	0	0	6
	1 '				-					-	-	
McLimans	1-1	1-1	0-0	0-1	1	0	3	0	0	1	0	6
Christian	0-1	0-0	0-2	0-0 1-1	0	2	U	0	ı	0	0	)
TOTALS	22-50 .440	10-22 .455	4-7 .571	3-23	26	20	58	8	11	3	5	200
VIRGINIA (6-										-		
Player	FG	3FG	FT		Reb		Pts	Α	T0		k Stl	Min
Scott (F)	6-11	0-1	6-7	3-8	11	0	18	3	2	1	1	30
Sene (C)	0-1	0-0	0-0	2-2	4	3	0	1	0	1	0	19
Evans (G)	3-7	0-0	1-2	0-2	2	2	.7	4	1	0	1	29
Harris (G)	5-12	3-7	5-5	1-6	7	2	18	0	1	1	4	36
Zeglinski (G)	3-10	3-10	2-2	0-1	1	1	11	6	1	0	1	34
Brogdon	5-7	3-4	3-6	2-3	5	1	16	1	2	0	0	24
Harrell	0-4	0-3	0-0	0-0	0	2	0	0	1	0	0	10
Ak. Mitchell	0-1	0-0	0-0	0-2	2	1	0	1	0	0	0	15
Atkins	0-0	0-0	0-0	0-1 2-1	1	0	0	0	0	0	0	3
TOTALS	22-53 .415	9-25 .360	17-22 .773	10-26		12	70	16	8	3	7	200

MICHIGAN	23	35	58
VIRGINIA	24	46	70

Officials: Karl Hess, Bryan Kersey, Brian Dorsey Technicals: none Attendance: 10,564

VIRGINIA LONGWOOD		86 53		ecer		,		ona		225	lotto	sville, V
LONGWOOL	,	33	)(	OHIH	aui	JOHE	5 AI	ena	• (1	ıaı	iotte	sville, v
LONGWOOD	(3-6)											
Player	FG	3FG	FT	0-D	Reb	PF	Pts	Α	T0	BII	k Stl	Min
van der Kooij (F)	3-8	1-4	0-0	1-0	1	2	7	0	0	0	0	21
Carter (C)	7-14	1-3	2-3	0-5	5	4	17	1	3	0	1	34
Bowman (G)	2-4	0-1	2-3	0-2	2	3	6	3	4	0	2	32
Washington (G)	2-7	1-5	0-0	1-4	5	1	5	1	3	0	1	22
Carey (G)	2-7	0-2	2-2	0-1	1	1	6	1	1	0	1	28
Taylor	2-4	0-0	1-1	0-0	0	1	5	0	2	0	1	7
Shockley	0-0	0-0	0-0	0-1	1	0	0	0	1	0	0	2
Robinson	1-5	0-3	2-2	0-3	3	5	4	1	0	0	0	14
Parker	0-1	0-1	0-0	0-0	0	0	0	0	0	0	0	15
Dublin	0-1	0-0	1-2	0-1	1	2	1	0	0	0	0	6
Havenstein	1-2	0-0	0-0	0-1	1	2	2	0	0	1	1	19
				1-2	3				1			
TOTALS	20-53	3-19	10-13	3-20	23	21	53	7	15	1	7	200
	.377	.158	.769									
VIRGINIA (7-	1)											
Player	1 FG	3FG	FT	0-D	Reb	PF	Pts	Α	TO	BII	k Stl	Min
Scott (F)	6-6	1-1	7-8	5-4	9	0	20	4	2	0	0	24
Sene (C)	2-3	0-0	5-6	1-4	5	2	9	0	1	0	1	20
Evans (G)	2-5	0-0	0-0	0-1	1	1	4	4	1	1	3	22
Harris (G)	5-10	0-4	3-3	0-1	1	1	13	1	1	0	0	24
Zoglincki (C)	5 10	4.0	0.0	1 /	Ė	2	1/	-	2	۸	2	20

ru	oru	П	ע־ט	nen	PF	rts	A	IU	DII	เวน	IVIIII
6-6	1-1	7-8	5-4	9	0	20	4	2	0	0	24
2-3	0-0	5-6	1-4	5	2	9	0	1	0	1	20
2-5	0-0	0-0	0-1	1	1	4	4	1	1	3	22
5-10	0-4	3-3	0-1	1	1	13	1	1	0	0	24
5-10	4-9	0-0	1-4	5	3	14	7	2	0	3	28
1-2	0-1	0-0	0-0	0	2	2	1	0	0	1	6
0-0	0-0	0-0	0-0	0	0	0	0	0	0	0	2
0-0	0-0	0-0	0-0	0	0	0	0	0	0	0	1
2-7	1-3	1-2	0-3	3	1	6	2	1	0	0	20
2-5	0-1	1-4	0-1	1	1	5	0	1	0	1	16
2-4	0-0	1-3	2-7	9	0	5	0	0	1	0	16
0-0	0-0	0-0	0-0	0	0	0	0	0	0	0	2
2-3	0-0	4-6	1-4	5	1	8	0	0	3	2	13
0-1	0-0	0-2	0-1	1	1	0	1	1	0	0	6
			3-1	4							
29-56	6-19	22-34	13-31	44	13	86	20	10	5	11	200
.518	.316	.647									
	6-6 2-3 2-5 5-10 5-10 1-2 0-0 0-0 2-7 2-5 2-4 0-0 2-3 0-1	6-6 1-1 2-3 0-0 2-5 0-0 5-10 0-4 5-10 4-9 1-2 0-1 0-0 0-0 0-0 0-0 2-7 1-3 2-5 0-1 2-4 0-0 0-0 0-0 2-3 0-0 0-1 0-0	6-6 1-1 7-8 2-3 0-0 5-6 2-5 0-0 0-0 5-10 0-4 3-3 5-10 4-9 0-0 1-2 0-1 0-0 0-0 0-0 0-0 0-0 0-0 0-0 2-7 1-3 1-2 2-5 0-1 1-4 2-4 0-0 1-3 0-0 0-0 0-0 2-3 0-0 4-6 0-1 0-0 0-2	6-6 1-1 7-8 5-4 2-3 0-0 5-6 1-4 2-5 0-0 0-0 0-1 5-10 0-4 3-3 0-1 5-10 4-9 0-0 1-4 1-2 0-1 0-0 0-0 0-0 0-0 0-0 0-0 0-0 0-0 0-0 0-0 2-7 1-3 1-2 0-3 2-5 0-1 1-4 0-1 2-4 0-0 1-3 2-7 0-0 0-0 0-0 0-0 2-3 0-0 4-6 1-4 0-1 0-0 0-2 0-1 3-1 29-56 6-19 22-34 13-31	6-6 1-1 7-8 5-4 9 2-3 0-0 5-6 1-4 5 2-5 0-0 0-0 0-1 1 5-10 0-4 3-3 0-1 1-4 5 1-2 0-1 0-0 0-0 0-1 1 5-10 4-9 0-0 1-4 5 1-2 0-1 0-0 0-0 0-0 0 0-0 0-0 0-0 0-0 0-0 0 0-7 1-3 1-2 0-3 3 2-5 0-1 1-4 0-1 1 2-4 0-0 1-3 2-7 9 0-0 0-0 0-0 0-0 0-0 0 2-3 0-0 4-6 1-4 5 0-1 0-0 0-2 0-1 1 3-1 4  29-56 6-19 22-34 13-31 44	6-6 1-1 7-8 5-4 9 0 2-3 0-0 5-6 1-4 5 2 2-5 0-0 0-0 0-1 1 1 5-10 0-4 3-3 0-1 1 1 5-10 4-9 0-0 1-4 5 3 1-2 0-1 0-0 0-0 0 0 0-0 0-0 0-0 0-0 0 0 0-0 0-0	6-6         1-1         7-8         5-4         9         0         20           2-3         0-0         5-6         1-4         5         2         9           2-5         0-0         0-0         0-1         1         1         4           5-10         0-4         3-3         0-1         1         1         13           5-10         4-9         0-0         1-4         5         3         14           1-2         0-1         0-0         0-0         0         0         2         2           0-0         0-0         0-0         0-0         0         0         0         0           0-0         0-0         0-0         0-0         0         0         0         0           0-0         0-0         0-0         0-0         0         0         0         0           2-7         1-3         1-2         0-3         3         1         6           2-5         0-1         1-4         0-1         1         1         5           2-4         0-0         1-3         2-7         9         0         5           0-0         0	6-6 1-1 7-8 5-4 9 0 20 4 2-3 0-0 5-6 1-4 5 2 9 0 2-5 0-0 0-0 0-1 1 1 4 4 5-10 0-4 3-3 0-1 1 1 13 1 5-10 4-9 0-0 1-4 5 3 14 7 1-2 0-1 0-0 0-0 0 0 2 2 1 0-0 0-0 0-0 0-0 0 0 0 0 0 0-0 0-0 0-0 0	6-6         1-1         7-8         5-4         9         0         20         4         2           2-3         0-0         5-6         1-4         5         2         9         0         1           2-5         0-0         0-0         0-1         1         1         4         4         1           5-10         0-4         3-3         0-1         1         1         13         1         7         2           1-2         0-1         0-0         0-0         0         0         2         2         1         0           0-0         0-0         0-0         0-0         0         0         0         0         0         0         0         0         0         0         0         0         0         0         0         0         0         0         0         0         0         0         0         0         0         0         0         0         0         0         0         0         0         0         0         0         0         0         0         0         0         0         0         0         0         0         0         0	6-6 1-1 7-8 5-4 9 0 20 4 2 0 2-3 0-0 5-6 1-4 5 2 9 0 1 0 2-5 0-0 0-0 0-1 1 1 4 4 1 1 5-10 0-4 3-3 0-1 1 1 13 1 1 0 5-10 4-9 0-0 1-4 5 3 14 7 2 0 1-2 0-1 0-0 0-0 0 0 2 2 1 0 0 0-0 0-0 0-0 0-0 0 0 0 0 0 0 0 0 0-0 0-0	6-6         1-1         7-8         5-4         9         0         20         4         2         0         0           2-3         0-0         5-6         1-4         5         2         9         0         1         0         1           2-5         0-0         0-0         0-1         1         1         4         4         1         1         3           5-10         0-4         3-3         0-1         1         1         13         1         1         0         0           5-10         4-9         0-0         1-4         5         3         14         7         2         0         3           1-2         0-1         0-0         0-0         0         0         0         0         0         0         0         0         0         0         0         0         0         0         0         0         0         0         0         0         0         0         0         0         0         0         0         0         0         0         0         0         0         0         0         0         0         0         0         0

LONGWOOD         24         29         53           VIRGINIA         43         43         86	
-----------------------------------------------------------------------------------------------	--

Officials: Bernard Clinton, Bob Testa, Brian Shey Technicals: none Attendance: 8,352



VIRGINIA 68 December 6, 2011 **GEORGE MASON 48** John Paul Jones Arena • Charlottesville, Va. **GEORGE MASON (6-3)** <u>Player</u> 1-2 1-4 Morrison (F) 4-10 0 Pearson (F) 0-2 0-2Allen (G) 0-2 0-1 0-0 0-3 Wright (G) 3-8 1-2 0-0 1-1 3-5 Vaughns (G) Bennett 0-0 0-0 0-0 Copes 3-3 0-0 1-4 Arledge 0-0 3-4 Gray 0-0 0-0 0-0 0 Edwards 0-0 TOTALS 19-40 2-8 8-16 6-17 23 17 .475 .250 .500 VIRGINIA (8-1) Player 0-D Reb Scott (F) 4-6 Sene (C) 0-0 5-7 5-6 1-3 Evans (G) 0-0 0-3 Harris (G) 0-4 6-11 3-8 0 Zeglinski (G) 4-6 0-2Brogdon 0-0 0-1 0-1 Harrell 0-1 1-2 0-1 0 2-3 0-1 Mitchell 0-0 1-4 0-0 0 Atkins 0-0 0-0 0 0-0 TOTALS 26-43 7-14 9-17 6-18 24 17 68

.605

22

33

**GEORGE MASON** 

VIRGINIA

SEATTLE

38

39 77

.500 .529

26

35 68

48

Officials: Les Jones, James Luckie, John Cahill Technicals: Attendance: 8,954

TO Blk Stl Min

0

29

29

29

27

21

17

19

200

Min

31

36

22 32 17

13

21

0

0

0

0

TO Blk Stl

0

0 0

0

10 200

9

0

0 0

11

18

0

0

0 0 0

0

10 14 7

0

0

0

6

VIRGINIA OREGON		67 54		December Matthew K	,		• Eı	ıge	ne,	Ore.
VIRGINIA (9- Player	1)   FG	3FG	FT	O-D Reb	PF Pts	A	TO	RIL	Stl	Min
Scott (F) Sene (C) Evans (G) Harris (G) Zeglinski (G) Brogdon Harrell Ak. Mitchell Atkins	5-7 2-5 5-9 6-13 3-10 4-8 0-1 0-2 0-0	0-0 0-0 0-0 2-4 3-8 1-3 0-0 0-0	7-7 0-0 2-3 1-1 0-0 0-0 0-0 1-2 0-0	5-8 13 2-3 5 0-4 4 1-4 5 0-3 3 1-5 6 0-0 0 0-1 1 0-1 1	3 17 4 4 3 12 1 15 2 9 1 9 0 0 4 1 1 0	1 1 5 0 4 1 0	1 0 3 1 1 1 0 1 0	0 0 0 0 0 0 0	0 0 1 1 0 0 0 0	28 20 33 35 34 24 4 15 7
TOTALS  OREGON (6-3	25-55 .455	6-15 .400	11-13 .846		19 67	12	8	0	2	200
Player	FG	3FG	FT	0-D Reb	PF Pts	Α	TO	RII	Stl	Min
Ashaolu (F) Singler (F) Woods (C) Sim (G) Loyd (G) Kingma Jacob Emory Joseph	1-3 2-11 3-4 4-10 0-1 1-3 4-6 1-4 7-12	0-0 0-3 0-0 1-4 0-1 0-1 0-0 0-1 2-5	0-0 0-0 3-8 0-0 1-2 0-0 0-1 1-2 0-1	1-0 1 1-3 4 2-1 3 0-5 5 0-4 4 0-0 0 1-2 3 1-2 3 0-2 2 0-0 0	4 2 0 4 3 9 1 9 1 1 1 2 3 8 1 3 0 16	1 0 1 1 4 1 0 2	2 0 1 1 1 0 0 1	0 0 0 0 0 0 0	0 0 1 1 2 0 0 0	15 32 22 31 21 8 20 22 29
TOTALS	23-54 .426	3-15 .200	5-14 .357	6-19 25	14 54	11	6	0	4	200
VIRGINIA OREGON	28 30	39 24	67 54	Officials: Technicals:	Tony Pad none 8 750	illa, Ch	ris R	asta	tter, N	lichael I

#24 VIRGIN SEATTLE	IA	83 77		ecember eyArena •	•		sh.			
VIRGINIA (10 Player	<b>)-1)</b> ⊢FG	3FG	FT	O-D Reb	PF Pts	A	TO	RII	Stl	Min
Scott (F)	12-14	0-0	9-11	6-8 14	2 33	2	3	1	0	37
Sene (C)	1-2	0-0	1-6	0-3 3	2 3	0	1	i	0	18
Evans (G)	4-7	0-0	0-0	0-3 3	3 8	2	3	0	2	29
Harris (G)	4-8	1-4	5-6	0-1 1	4 14	2	2	0	2	33
Zeglinski (G)	3-5	3-5	2-2	0-3 3	3 11	3	3	0	1	37
Brogdon	1-5	0-1	8-9	0-0 0	2 10	3	1	0	0	18
Harrell	0-3	0-1	0-0	0-1 1	0 0	0	0	0	0	7
Ak. Mitchell	0-0	0-0	1-2	0-0 0	1 1	0	0	0	0	13
Atkins	1-3	0-0	1-2	2-1 3	0 3	0	0	0	0	8
7.111113				2-2 4		"	1	Ŭ	Ü	"
TOTALS	26-47	4-11	27-38	10-21 31	17 83	12	14	2	5	200
	.553	.364	.711							
SEATTLE (2-8		256			DE D.				6.1	
Player (C)	<b>FG</b> 12-17	<b>3FG</b> 1-4	<b>FT</b> 4-8	O-D Reb	PF Pts	A	TO		Stl	Min
Broussard (F)				6-2 8	2 29	0	2	0	2	31
Trent (F)	4-13 1-4	2-4 0-0	2-2 2-2	2-1 3 1-3 4	3 12 5 4	0	1	0	1	16
Wallace (F) Obasi (G)	0-0	0-0	0-0	0-1 1	3 0	1	1	0	0	18
Carter (G)	6-16	0-0 4-11	1-1	1-5 6	4 17	1	3	0	1	26
Tate	1-1	0-0	0-0	0-1 1	5 2	0	1	0	5	12
Burrell	2-4	0-0	2-2	1-1 2	1 6	6	0	0	0	26
Green	1-2	0-0	0-0	1-0 1	0 2	0	1	1	0	9
Rasmussen	1-3	1-3	0-0	1-1 2	0 3	1	2	Ó	1	18
Diop	1-2	0-0	0-0	0-1 1	2 2	2	1	0	0	11
Gilmore	0-1	0-0	0-0	0-0 0	4 0	0	0	0	0	3
Flora	0-0	0-0	0-0	0-0 0	0 0	0	0	0	0	2
				2-1 3		ľ	1		•	~
TOTALS	29-63	8-22	11-15	15-17 32	29 77	11	14	1	11	200
	.460	.364	.733							
VIRGINIA	36	47	83	Officials:	Randy M	cCall.	Shaw	n Le	hiah.	Rick Ra
CEATTLE	20	20	77	Tochnicale						

Technicals:

Attendance: 3,541

Scott, Tate, SU coach Dollar

A	69	L	Decer	nber	27, 2	201	l				
	42	J	ohn f	Paul J	lone	s Ar	ena	٠Cł	narl	otte	sville,
				D. I.		D4 -			DII.	<b>C4</b> I	
	0-0	3-3	4-3	<b>Reb</b> 7			1 1	1	()	0	<b>Min</b> 32
2-3	0-0	0-0	1-1	2	1	4	0	2	0	0	13
2-7	0-1	0-0	0-3	3	0	4	0		0	0	28
0-8	0-5	0-0	1-0	1	3	0	2		0	1	28
4-13	3-6	0-0		4		11			0		26
							1	0		0	26
								-			8
											9
									-		4
1-6	0-0	3-4		,	0	5	0	1	1	1	26
15-54	4-18	8-9			11	42	4	12	1	3	200
FG	3FG	FT	0-D	Reb			A	<u>T0</u>			Min
											15 20
											24
											27
											27
											3
				0				1			15
0-0	0-0	0-0	0-0	Ö	0	Õ	Ö	Ó	Ö	Ö	2
1-7	1-4	0-0	0-4	4	1	3	4	3	0	0	23
4-6	0-0	1-2	2-7	9	1	9	1	1	0	0	21
0-1	0-1	0-0	0-0	0	0	0	0	0	0	0	3
6-7	0-0	1-3	3-4	7	2	13	1	0	2	0	20
30-60	6-20	3-6	3-3 11-30		11	69	22	10	5	5	200
	<b>ASTER FG</b> 2-3 2-7 0-8 4-13 0-6 0-1 1-2 2-2-2 1-6 <b>15-54</b>	FG   3FG   3-6   0-0   2-3   0-0   2-7   0-1   0-8   0-5   4-13   3-6   0-6   0-4   0-1   0-1   1-2   1-1   2-2   0-0   1-6   0-0   1-7   1-7   1-4   0-0   0-0   1-7   1-4   0-0   0-1   0-1   0-1   0-1   0-1   0-1   0-1   0-1   0-1   0-1   0-1   0-1   0-0   0-0   0-1   0-1   0-0   0-0   0-0   0-0   0-0   0-0   0-0   0-0   0-0   0-0   0-0   0-0   0-0   0-0   0-0   0-0   0-0   0-0   0-0   0-0   0-0   0-0   0-0   0-0   0-0   0-0   0-0   0-0   0-0   0-0   0-0   0-0   0-0   0-0   0-0   0-0   0-0   0-0   0-0   0-0   0-0   0-0   0-0   0-0   0-0   0-0   0-0   0-0   0-0   0-0   0-0   0-0   0-0   0-0   0-0   0-0   0-0   0-0   0-0   0-0   0-0   0-0   0-0   0-0   0-0   0-0   0-0   0-0   0-0   0-0   0-0   0-0   0-0   0-0   0-0   0-0   0-0   0-0   0-0   0-0   0-0   0-0   0-0   0-0   0-0   0-0   0-0   0-0   0-0   0-0   0-0   0-0   0-0   0-0   0-0   0-0   0-0   0-0   0-0   0-0   0-0   0-0   0-0   0-0   0-0   0-0   0-0   0-0   0-0   0-0   0-0   0-0   0-0   0-0   0-0   0-0   0-0   0-0   0-0   0-0   0-0   0-0   0-0   0-0   0-0   0-0   0-0   0-0   0-0   0-0   0-0   0-0   0-0   0-0   0-0   0-0   0-0   0-0   0-0   0-0   0-0   0-0   0-0   0-0   0-0   0-0   0-0   0-0   0-0   0-0   0-0   0-0   0-0   0-0   0-0   0-0   0-0   0-0   0-0   0-0   0-0   0-0   0-0   0-0   0-0   0-0   0-0   0-0   0-0   0-0   0-0   0-0   0-0   0-0   0-0   0-0   0-0   0-0   0-0   0-0   0-0   0-0   0-0   0-0   0-0   0-0   0-0   0-0   0-0   0-0   0-0   0-0   0-0   0-0   0-0   0-0   0-0   0-0   0-0   0-0   0-0   0-0   0-0   0-0   0-0   0-0   0-0   0-0   0-0   0-0   0-0   0-0   0-0   0-0   0-0   0-0   0-0   0-0   0-0   0-0   0-0   0-0   0-0   0-0   0-0   0-0   0-0   0-0   0-0   0-0   0-0   0-0   0-0   0-0   0-0   0-0   0-0   0-0   0-0   0-0   0-0   0-0   0-0   0-0   0-0   0-0   0-0   0-0   0-0   0-0   0-0   0-0   0-0   0-0   0-0   0-0   0-0   0-0   0-0   0-0   0-0   0-0   0-0   0-0   0-0   0-0   0-0   0-0   0-0   0-0   0-0   0-0   0-0   0-0   0-0   0-0   0-0   0-0   0-0   0-0   0-0   0-0   0-0   0-0   0-0   0-0   0-0   0-0   0-0   0-0   0-0   0-0   0-0   0-0   0-0	ASTERN SHORE (3 FG 3FG FT 3-6 0-0 3-3 2-3 0-0 0-0 2-7 0-1 0-0 0-8 0-5 0-0 0-6 0-4 0-0 0-1 0-1 2-2 1-1 1-0 2-2 0-0 0-0 1-6 0-0 3-4  15-54 4-18 8-9 .278 .222 .889  1) FG 3FG FT 8-12 0-0 1-1 2-4 0-0 0-0 1-2 0-0 0-0 1-5 1-5 1-5 0-0 1-1 1 1-1 0-0 2-6 1-4 0-0 0-0 0-0 0-0 1-7 1-4 0-0 0-0 0-0 0-0 1-7 1-4 0-0 0-1 0-1 0-0	ASTERN SHORE (3-10) FG 3FG FT 0-D 3-6 0-0 3-3 4-3 2-3 0-0 0-0 1-1 2-7 0-1 0-0 0-3 0-8 0-5 0-0 1-0 4-13 3-6 0-0 3-1 0-6 0-4 0-0 0-2 0-1 1-2 1-1 0-0 0-0 1-2 1-1 0-0 0-0 1-2 1-1 0-0 0-0 1-6 0-0 3-4 0-7 1-6 0-0 3-4 0-7 1-7 1-1 0-0 0-0 1-2 1-1 0-0 0-0 1-2 1-1 0-0 0-0 1-2 1-1 0-0 0-0 1-2 1-1 0-0 0-0 1-2 1-1 0-0 0-0 1-2 1-1 0-0 0-0 1-2 1-1 0-0 0-0 1-2 1-1 0-0 0-0 1-2 1-1 0-0 0-0 1-2 1-1 1 1-1 0-0 0-0 1-2 1-1 1-1 1-1 0-0 0-0 1-7 1-4 0-0 0-0 1-7 1-4 0-0 0-0 1-7 1-4 0-0 0-0 1-7 1-4 0-0 0-0 1-7 1-4 0-0 0-0 1-7 1-4 0-0 0-0 1-7 1-4 0-0 0-0 1-7 1-4 0-0 0-0 1-7 1-4 0-0 0-0 1-7 1-4 0-0 0-0 1-7 1-4 0-0 0-0 1-7 1-4 0-0 0-0 1-7 1-4 0-0 0-0 1-7 1-4 0-0 0-0 1-7 1-4 0-0 0-0 1-7 1-4 0-0 0-0 1-7 1-4 0-0 0-0 1-7 1-4 0-0 0-0 1-7 1-4 0-0 0-0 1-7 1-4 0-0 0-0 1-7 1-4 0-0 0-0 1-7 1-4 0-0 0-0 1-7 1-4 0-0 0-0 1-7 1-4 0-0 0-0 1-7 1-4 0-0 0-0	ASTERN SHORE (3-10) FG 3FG FT 0-D Reb 3-6 0-0 3-3 4-3 7 2-3 0-0 0-0 1-1 2 2-7 0-1 0-0 0-3 3 0-8 0-5 0-0 1-0 1 0-1 1 4-13 3-6 0-0 3-1 4 0-6 0-4 0-0 0-2 2 0-1 0-1 2-2 0-0 0 1-2 1-1 0-0 0-0 0-1 1 1-6 0-0 3-4 0-7 7 0-2 2 15-54 4-18 8-9 278 .222 .889  1) FG 3FG FT 0-D Reb 8-12 0-0 1-1 2-4 6 2-4 0-0 0-0 1-2 3 1-2 0-0 0-0 1-2 3 1-2 0-0 0-0 0-2 2 1-5 1-5 0-0 0-2 2 1-5 1-5 0-0 0-2 2 1-5 1-5 0-0 0-2 2 1-1 1-1 0-0 0-0 0 2-6 1-4 0-0 0-0 0 1-7 1-4 0-0 0-0 0 1-7 1-4 0-0 0-0 0 1-7 1-4 0-0 0-0 0 0-1 0-1 0-1 0-0 0 0-1 0-1 0-0 0-0 0 0-1 0-1 0-0 0-0 0 0-1 0-1 0-0 0-0 0 0-1 0-1 0-0 0-0 0 0-1 0-1 0-0 0-0 0 0-1 0-1 0-0 0-0 0 0-1 0-1 0-0 0-0 0 0-1 0-1 0-0 0-0 0 0-1 0-1 0-0 0-0 0 0-1 0-1 0-0 0-0 0 0-1 0-1 0-0 0-0 0 0-1 0-1 0-0 0-0 0 0-1 0-1 0-0 0-0 0 0-1 0-1 0-0 0-0 0 0-1 0-1 0-0 0-0 0 0-1 0-1 0-0 0-0 0 0-1 0-1 0-0 0-0 0 0-1 0-1 0-0 0-0 0 0-1 0-1 0-0 0-0 0 0-1 0-1 0-0 0-0 0 0-1 0-1 0-0 0-0 0 0-1 0-1 0-0 0-0 0 0-1 0-1 0-0 0-0 0 0-1 0-1 0-0 0-0 0 0-1 0-1 0-0 0-0 0 0-1 0-1 0-0 0-0 0 0-1 0-1 0-0 0-0 0 0-1 0-1 0-0 0-0 0 0-1 0-1 0-0 0-0 0 0-1 0-1 0-0 0-0 0 0-1 0-1 0-0 0-0 0 0-1 0-1 0-0 0-0 0 0-1 0-1 0-0 0-0 0 0-1 0-1 0-0 0-0 0 0-1 0-1 0-0 0-0 0 0-1 0-1 0-0 0-0 0 0-1 0-1 0-0 0-0 0 0-1 0-1 0-0 0-0 0 0-1 0-1 0-0 0-0 0 0-1 0-1 0-0 0-0 0 0-1 0-1 0-0 0-0 0 0-1 0-1 0-1 0-0 0-0 0 0-1 0-1 0-1 0-0 0 0-1 0-1 0-1 0-0 0 0-1 0-1 0-1 0-0 0 0-1 0-1 0-1 0-0 0 0-1 0-1 0-1 0-0 0 0-1 0-1 0-1 0-0 0 0-1 0-1 0-1 0-0 0 0-1 0-1 0-1 0-0 0 0-1 0-1 0-1 0-0 0 0-1 0-1 0-1 0-0 0 0-1 0-1 0-1 0-0 0 0-1 0-1 0-1 0-0 0 0-1 0-1 0-1 0-1 0-1 0-1 0 0-1 0-1 0-1 0-1 0-1 0-1 0 0-1 0-1 0-1 0-1 0-1 0-1 0 0-1 0-1 0-1 0-1 0-1 0-1 0 0-1 0-1 0-1 0-1 0-1 0-1 0 0-1 0-1 0-1 0-1 0-1 0-1 0 0-1 0-1 0-1 0-1 0-1 0-1 0 0-1 0-1 0-1 0-1 0-1 0-1 0-1 0 0-1 0-1 0-1 0-1 0-1 0-1 0-1 0 0-1 0-1 0-1 0-1 0-1 0-1 0-1 0-1 0 0-1 0-1 0-1 0-1 0-1 0-1 0-1 0-1 0-1 0-1	ASTERN SHORE (3-10) FG 3FG FT 0-D Reb   PF 3-6 0-0 3-3 4-3 7 2 2-3 0-0 0-0 1-1 2 1 2-7 0-1 0-0 0-3 3 0 0-8 0-5 0-0 1-0 1 3 3 0 0-8 0-5 0-0 1-0 1 3 1 4 1 0-6 0-4 0-0 0-2 2 1 0-1 0-1 2-2 0-0 0 0 1-2 1-1 0-0 0-0 0-2 2 1-2 1-1 0-0 0-0 1 1 1 1-6 0-0 3-4 0-7 7 0 1-2 1-1 0-1 0-1 1 1 1-6 0-0 3-4 0-7 7 0 1-2 1-8 8-9 9-20 29 11  FG 3FG FT 0-D Reb   PF 8-12 0-0 1-1 2-4 6 2 2-4 0-0 0-0 1-2 3 2 1-2 0-0 0-0 0-2 2 0 1-5 1-5 0-0 0-2 2 1 1-1 1-1 0-0 0-0 0-2 2 1-2 1-1 0-0 0-0 0-2 2 1-2 1-1 0-0 0-0 0-2 2 1-2 1-1 0-0 0-0 0-2 2 1-2 1-1 0-0 0-0 0-2 2 1-2 1-1 1-1 0-0 0-0 0-2 2 1-1 1-1 1-1 0-0 0-0 0-2 2 1-1 1-1 1-1 0-0 0-0 0-2 2 1-1 1-1 1-1 0-0 0-0 0-2 0 1-7 1-4 0-0 0-0 0-2 7 1-7 1-4 0-0 0-0 0-0 0 1-7 1-4 0-0 0-0 0-0 0 1-7 1-4 0-0 0-0 0 0 1-7 1-4 0-0 0-0 0 0 1-7 1-4 0-0 0-0 0 0 1-7 1-4 0-0 0-0 0 0 1-7 1-1 0-1 0-0 0-0 0 0 1-7 0-0 1-3 3-4 7 2	ASTERN SHORE (3-10) FG 3FG FT 0-D Reb PF Pts 2-3 0-0 0-0 1-1 2 1 4 2-7 0-1 0-0 0-3 3 0 0 4 0-8 0-5 0-0 1-0 1 3 0 4-13 3-6 0-0 3-1 4 1 11 0-6 0-4 0-0 0-2 2 1 0 0-1 0-1 2-2 0-0 0 0 2 3 2-2 0-0 0-0 0-1 1 1 4 1-6 0-0 3-4 0-7 7 0 5 15-54 4-18 8-9 .278 .222 .889  TO Reb PF Pts 8-12 0-0 1-1 2-2 0-0 0 0 2 3 1-2 1-1 0-0 0-0 0-1 1 1 4 1-2 1-1 0-0 0-0 0-1 1 1 4 1-3 0-0 0-1 1 1 4 1-4 0-0 0-0 0-2 2 1 1 1-5 1-5 0-0 0-2 2 1 1 1-5 1-5 0-0 0-2 2 0 1 1-5 1-5 1-5 0-0 0-2 2 0 1 1-5 1-5 1-5 0-0 0-2 2 0 1 1-5 1-5 1-5 0-0 0-2 2 0 1 1-7 1-4 0-0 0-0 0 0 2 5 0-0 0-0 0-0 0-0 0 0 0 3 1-7 1-4 0-0 0-0 0 0 0 0 0 1-7 1-4 0-0 0-0 0-0 0 0 0 1-7 1-4 0-0 0-0 0-0 0 0 0 1-7 1-4 0-0 0-0 0-0 0 0 0 1-7 1-4 0-0 0-0 0-0 0 0 0 1-7 1-4 0-0 0-0 0-0 0 0 0 1-7 1-4 0-0 0-0 0-0 0 0 0 1-7 1-4 0-0 0-0 0-0 0 0 0 1-7 1-4 0-0 0-0 0-0 0 0 0 1-7 1-4 0-0 0-0 0-0 0 0 0 1-7 1-4 0-0 0-0 0-0 0 0 0 1-7 1-4 0-0 0-0 0-0 0 0 0 1-7 1-4 0-0 0-0 0-0 0 0 0 1-7 1-4 0-0 0-0 0-0 0 0 0 1-7 1-4 0-0 0-0 0-0 0 0 0 1-7 1-4 0-0 0-0 0-0 0 0 0 1-7 1-4 0-0 0-0 0-0 0 0 0 1-7 1-4 0-0 0-0 0-0 0 0 0 1-7 1-4 0-0 0-0 0-0 0 0 0 1-7 1-4 0-0 0-0 0-0 0 0 0 1-7 1-4 0-0 0-0 0-0 0 0 0 1-7 1-4 0-0 0-0 0-0 0 0 0 1-7 1-4 0-0 0-0 0-0 0 0 0 1-7 1-7 1-4 0-0 0-0 0-0 0 0 0 1-7 1-7 1-4 0-0 0-0 0-0 0 0 0 1-7 1-7 1-4 0-0 0-0 0-0 0 0 0 1-7 1-7 1-4 0-0 0-0 0-0 0 0 0 1-7 1-7 1-4 0-0 0-0 0-0 0 0 0 1-7 1-7 1-4 0-0 0-0 0-0 0 0 0 1-7 1-7 1-4 0-0 0-0 0-0 0 0 0 0 1-7 1-7 1-4 0-0 0-0 0-0 0 0 0 0 1-7 1-7 1-4 0-0 0-0 0-0 0 0 0 0 1-7 1-7 1-4 0-0 0-0 0-0 0 0 0 0 1-7 1-7 1-4 0-0 0-0 0-0 0 0 0 0 1-7 1-7 1-4 0-0 0-0 0-0 0 0 0 0 1-7 1-7 1-4 0-0 0-0 0-0 0 0 0 0 0 1-7 1-7 1-4 0-0 0-0 0-0 0 0 0 0 1-7 1-7 1-4 0-0 0-0 0-0 0 0 0 0 0 1-7 1-7 1-4 0-0 0-0 0-0 0 0 0 0 0 1-7 1-7 1-4 0-0 0-0 0-0 0 0 0 0 0 1-7 1-7 1-4 0-0 0-0 0-0 0 0 0 0 0 1-7 1-7 1-4 0-0 0-0 0-0 0 0 0 0 0 1-7 1-7 1-4 0-0 0-0 0-0 0 0 0 0 0 1-7 1-7 1-4 0-0 0-0 0-0 0 0 0 0 0 1-7 1-7 1-4 0-0 0-0 0-0 0 0 0 0 0 1-7 1-7 1-4 0-0 0-0 0-0 0-0 0 0 0 0 1-7 1-7 1-4 0-0 0-0 0-0 0-0 0 0 0 0 1-7 1-7 1-4 0-0 0-0 0-0 0-0 0 0 0 0 1-7 1-7 1-4 0-0 0-0 0-0 0-0 0 0 0 0 1-7 1-7 1-4 0-0 0-0 0-0 0-0 0 0	ASTERN SHORE (3-10) FG 3FG FT 0-D Reb PF Pts A 3-6 0-0 3-3 4-3 7 2 9 1 2-3 0-0 0-0 1-1 2 1 4 0 2-7 0-1 0-0 0-3 3 0 4 0 2 4-13 3-6 0-0 3-1 4 1 11 0 0-6 0-4 0-0 0-2 2 1 0 1 0-1 0-1 2-2 0-0 0 0 2 3 0 1-2 1-1 0-0 0-0 0 2 3 0 1-2 1-1 0-0 0-0 0 2 3 0 1-2 1-1 0-0 0-0 1 1 1 4 0 1-6 0-0 3-4 0-7 7 0 5 0 1-5 4 4-18 8-9 9-20 29 11 42 4 1-2 1-1 0-0 0-0 0-2 2 17 0 1-5 4 4-18 8-9 9-20 29 11 42 4 1-2 1-1 2-4 6 2 17 2 2-4 0-0 0-0 1-1 2-4 6 2 17 2 2-4 0-0 0-0 1-2 3 2 4 1 1-2 0-0 0-0 1-2 3 2 4 1 1-2 0-0 0-0 0-2 2 0 10 3 1-5 1-5 0-0 0-2 2 1 3 6 1-1 1-1 0-0 0-0 0-2 2 0 10 3 1-5 1-5 0-0 0-2 2 1 3 6 1-1 1-1 0-0 0-0 0-2 2 0 10 3 1-5 1-5 0-0 0-2 2 1 3 6 1-1 1-1 0-0 0-0 0-2 2 0 10 3 1-5 1-5 0-0 0-2 2 1 3 6 1-1 1-1 1-1 0-0 0-0 0 0 2 5 0 0-0 0-0 0-0 0-0 0 0 0 0 0 1-7 1-4 0-0 0-0 0-4 4 1 3 4 4 4-6 0-0 1-2 2-7 9 1 9 1 0-1 0-1 0-1 0-0 0-0 0 0 0 0 0 1-7 1-4 0-0 0-0 0 0 0 0 0 0 1-7 1-1 0-1 0-0 0-0 0 0 0 0 0 1-7 1-1 0-1 0-0 0-0 0 0 0 0 0 1-7 1-1 1-1 0-1 0-0 0-0 0 0 0 0 0 1-7 0-0 1-3 3-4 7 2 13 1	ASTERN SHORE (3-10) FG 3FG FT 0-D Reb PF Pts A TO 2-3 0-0 0-0 1-1 2 1 4 0 2 2-7 0-1 0-0 0-3 3 0 4 0 3 0-8 0-5 0-0 1-0 1 3 0 2 3 4-13 3-6 0-0 3-1 4 1 111 0 1 0-6 0-4 0-0 0-2 2 1 0 1 0 1 0 0-1 0-1 2-2 0-0 0 0 2 3 0 0 1-2 1-1 0-0 0-0 0 2 3 0 0 1-2 1-1 0-0 0-0 0 2 3 0 0 1-2 1-1 0-0 0-0 0 2 3 0 0 1-2 1-1 0-0 0-0 0 5 0 1 1-5 4 4-18 8-9 278 .222 .889  10 FG 3FG FT 0-D Reb PF Pts A TO 8-12 0-0 1-1 2-4 6 2 17 2 2 2-4 0-0 0-0 1-2 3 2 4 1 2 1-2 0-0 0-0 0-2 2 0 0 2 1-2 0-0 0-0 0-2 2 1 0 1 0 8-12 0-0 1-1 2-4 6 2 17 2 2 1-2 0-0 0-0 0-2 2 0 0 2 1-2 1-1 0-0 0-0 0 2 0 0 1-5 1-5 0-0 0-2 2 1 3 6 0 1-5 1-5 0-0 0-2 2 1 3 6 0 1-5 1-5 0-0 0-2 2 1 3 6 0 1-5 1-5 0-0 0-2 2 1 3 6 0 1-7 1-7 1-4 0-0 0-0 0 2 5 0 1 0-1 0-1 0-1 0-0 0-0 0 0 0 0 0 0 0 1-7 1-4 0-0 0-4 4 1 3 4 3 4-6 0-0 1-1 2-2 7 9 1 9 1 1 0-1 0-1 0-1 0-0 0-0 0 0 0 0 0 0 1-7 1-1 0-1 0-1 0-0 0-0 0 0 0 0 0 0 1-7 1-1 0-1 0-0 0-0 0 0 0 0 0 0 0 1-7 1-7 1-4 0-0 0-0 0 0 0 0 0 0 0 1-7 1-7 1-4 0-0 0-0 0 0 0 0 0 0 0 1-7 1-7 1-4 0-0 0-0 0 0 0 0 0 0 0 1-7 1-7 1-4 0-0 0-0 0 0 0 0 0 0 0 1-7 1-7 1-4 0-0 0-0 0 0 0 0 0 0 0 1-7 1-7 1-4 0-0 0-0 0 0 0 0 0 0 0 1-7 1-7 1-4 0-0 0-0 0 0 0 0 0 0 0 1-7 1-7 1-4 0-0 0-0 0 0 0 0 0 0 0 1-7 1-7 1-4 0-0 0-0 0 0 0 0 0 0 0 1-7 1-7 1-4 0-0 0-0 0 0 0 0 0 0 0 1-7 1-7 1-4 0-0 0-0 0 0 0 0 0 0 0 1-7 1-7 1-4 0-0 0-0 0 0 0 0 0 0 0 1-7 1-7 1-4 0-0 0-0 0 0 0 0 0 0 0 1-7 1-7 1-4 0-0 0-0 0 0 0 0 0 0 0 1-7 1-7 1-4 0-0 0-0 0 0 0 0 0 0 0 0 1-7 1-7 1-4 0-0 0-0 0 0 0 0 0 0 0 0 1-7 1-7 1-7 1-7 1-7 1-7 1-7 1-7 1-7 1-7	ASTERN SHORE (3-10) FG 3FG FT 0-D Reb PF Pts A TO BIN 2-3 0-0 0-0 3-3 4-3 7 2 9 1 1 0 2 0 2-7 0-1 0-0 0-3 3 0 4 0 3 0 0-8 0-5 0-0 1-0 1 3 0 2 3 0 0-8 0-5 0-0 1-0 1 3 0 2 3 0 0-8 0-5 0-0 1-0 1 3 0 2 3 0 0-6 0-4 0-0 0-2 2 1 0 1 0 1 0 0-6 0-4 0-0 0-2 2 1 0 1 0 1 0 0-1 0-1 2-2 0-0 0 0 2 0 0 0 1-2 1-1 0-0 0-0 0 2 3 0 0 0 1-2 1-1 0-0 0-0 0 2 3 0 0 0 1-2 1-1 0-0 0-0 1 1 1 4 0 1 0 1-6 0-0 3-4 0-7 7 0 5 0 1 1 15-54 4-18 8-9 9-20 29 11 42 4 12 1 15-54 4-18 8-9 9-20 29 11 42 1 15-54 0-0 1-1 2-4 6 2 17 2 2 0 1-2 1-0 0-0 0-2 2 1 0 1 0 1 0 1-2 1-1 0-0 0-0 0 2 3 0 0 0 1-2 1-2 1-1 0-0 0-0 0 2 3 0 0 0 1-2 1-2 1-1 0-1 0-1 1 1 1 1 1 1 1 1 1 1 1 1 1 1	### ASTERN SHORE (3-10) ### G

Officials:

Technicals:

Attendance:

8,661

John Cahill, Sean Corbin, Patrick Adams

MD-EASTERN SHORE 20

VIRGINIA

22 42

39 69

30



#23 VIRGIN TOWSON		57 50		Oecen ohn F					۰Cl	nar	lotte	sville,
TOWSON (0- Player	13)   FG	3FG	FT	0-D	Reb	PF	Pts	Α	TO	BI	k Stl	Min
Damas (F)	5-9	2-4	1-2	1-5	6	4	13	1	2	1	0	35
Gumbs (F)	3-7	0-3	3-6	0-6	6	4	9	1	2	0	1	29
Jones (F)	2-8	0-2	0-0	4-1	5	1	4	1	1	0	0	35
Nwankwo (F)	3-3	0-0	1-2	1-4	5	1	7	0	2	5	0	34
Walden (G)	6-13	3-8	0-0	0-1	1	3	15	1	3	0	0	35
Adams	1-2	0-0	0-0	0-0	0	2	2	1	1	0	1	9
Giergen	0-1	0-1	0-0	0-1	1	1	0	0	1	0	0	10
Pressley	0-2	0-0	0-0	0-0	0	3	0	0	1	0	0	10
Flash	0-0	0-0	0-0	0-0 1-4	0 5	1	0	0	0	0	0	3
TOTALS	20-45	5-18	5-10	7-22	29	20	50	5	13	6	2	200
	.444	.278	.500									
VIRGINIA (12 Player	FG	3FG	FT	0-D	Reb		Pts	A	<u>T0</u>		k Stl	Min
Scott (F)	3-7	0-1	1-2	1-1	2	4	7	1	2	0	1	26
Sene (C)	0-3	0-0	3-4	4-1	5	3	3	0	2	1	0	18
Evans (G)	0-3	0-0	0-1	0-0	0	2	0	5	1	0	1	35
Harris (G)	5-11	2-5	5-9	3-4	7	2	17	0	0	0	1	35
Zeglinski (G)	6-12	4-8	4-4	2-3	5	-	20	2	3	0	2	35
Jesperson	0-0	0-0	0-0	0-0	0	0	0	0	0	0	0	3
Brogdon Ak. Mitchell	2-9 0-0	1-5 0-0	4-4 1-2	1-4	5	1	9	1 0	2	0	0	20 22
					2	0	0	0	0	1	1	
Atkins	0-1	0-0	0-0	1-1 0-3	3	U	U	U	U	U	1	6
TOTALS	16-46 .348	7-19 .368	18-26 . <i>692</i>	13-19	32	12	57	9	10	2	7	200
TOWSON VIRGINIA	16 24	34 33	50 57	Officia	als: nicals:	Bria		sey, B	Sob Do	nato	, Ron Ty	/burski

#21 VIRGIN LSU	IIA	57 52			ry 2, 2 laravio			bly(	ont	tor.	Rato	n Pou
		32		eleivi	lalavic	.11745	Sem	DIY	Leri	lei •	Dato	IINOU
VIRGINIA (1.		356			n.l.	D.F.	D4 -		τ.	DII		
Player	FG	3FG ()-()	7-7	<b>0-D</b>	<b>Reb</b>	<u> PF</u> 2	<b>Pts</b> 12	<b>A</b>	<u>TO</u>	() BII	k Stl	Min 35
Scott (F)	5-9 2-5	0-0	0-0	0-2	2	3	4	1	3	0	0	20
Sene (C)	0-4	0-0	0-0 4-5	1-1		) 1	4	5	2	0		37
Evans (G)				1-1	2	1	14	2	3	0	3	
Harris (G)	5-9 6-12	2-3 4-7	2-2 1-2	0-2	5	2	17		2	0	3	35 34
Zeglinski (G)				0-2	0	0		1	1	0	0	
Jesperson	0-0 1-2	0-0	0-0	0-0	2	-	0	0	2	0	-	13
Brogdon		0-0			- 1	1	4	0	0	0	1	
Ak. Mitchell	2-6	0-0	0-2	1-1	2	-		"		-	1	18
Atkins	0-0	0-0	0-0	0-1 5-2	7	1	0	0	0	0	0	7
TOTALS	21-47	6-10	9-13	9-23		14	57	11	15	0	12	200
	.447	.600	.692									
LSU (10-4)												
Player	FG	3FG	FT	0-D	Reb	PF	Pts	Α	T0	BII	k Stl	Min
O'Bryant III (F)	1-4	0-0	2-2	1-2	3	3	4	1	3	0	1	24
Hamilton (C)	9-14	0-0	3-6	4-5	9	1	21	0	4	4	2	36
Hickey (G)	3-10	2-7	0-0	0-3	3	3	8	2	1	0	1	37
Stringer (G)	3-8	2-7	0-0	0-0	0	1	8	0	2	0	0	24
Turner (G)	1-2	0-1	0-0	0-1	1	4	2	1	3	1	0	21
Bass	1-1	0-0	0-0	0-2	2	1	2	4	0	0	1	13
White	0-0	0-0	0-0	0-0	0	0	0	0	0	1	0	2
Ludwig	0-0	0-0	0-0	0-1	1	0	0	0	1	0	0	2
Courtney	1-1	1-1	0-0	0-0	0	0	3	0	0	0	0	6
Warren ´	1-3	0-0	0-0	0-4	4	3	2	0	2	0	0	18
lsaac	1-5	0-2	0-0	0-1	1	0	2	2	0	0	0	17
				1-1	2							
TOTALC	21-48	5-18	5-8	6-20	26	16	52	10	16	6	5	200
TOTALS												
IOIALS	.438	.278	.625									ı
	.438			Offici	alc·	Mil	ο Stu	art M	ika V	itte	Miko F	ados
VIRGINIA LSU		.278 31 26	.625 57 52	Offici	als:	Mik		art, M	ike K	itts,	Mike E	ades

#21 VIRGINI/ MIAMI		52 51			ry 7, 2 Paul J			ena	• Cł	narle	otte	sville,
MIAMI (9-5, 0-	1) FG	3FG	FT	0-D	Reb	DE	Pts	Α	TO	DIL	Stl	Min
<b>Player</b> Kadji (F)	5-10	1-2	3-4	4-6	10	<u> </u>	14	()	3	1 1	<u> </u>	36
Johnson (C)	3-10	0-0	1-2	6-3	9	3	7	1	2	0	0	33
Scott (G)	4-17	0-0	4-4	1-2	3	) 1	12	3	0	0	1	34
	3-12				5	3	8	1	-	-	0	
Grant (G)		2-8	0-0	1-4		3 2			2	0		35
McKInney Jones (G)	0-2	0-1	0-0	0-3	3	_	0	0	2	0	3	28
Larkin	0-1	0-1	0-0	0-4	4	1	0	0	2	0	0	12
Jones	2-2	1-1	1-1	0-1	1	1	6	0	0	0	0	10
Brown	1-3	1-2	1-2	0-1 1-0	1	0	4	0	0	0	0	12
TOTALS	18-51	5-17	10-13	13-24		14	51	5	12	1	4	200
	.353	.294	.769					I				I
<b>VIRGINIA (14-</b> Player	<i>1, 1-0)</i> ∣FG	3FG	FT	0-D	Reb	DE	Pts	Α	TO	RIL	Stl	Min
Scott (F)	9-20	0-1	<b>5-</b> 7	3-5	8 8	<u> </u>	23	1 1	0	()	<u> 1</u>	33
Sene (C)	1-3	0-0	1-2	1-1	2	3	3	0	0	0	0	24
Evans (G)	3-7	0-0	0-0	1-1	2	3	6	4	2	0	2	30
Harris (G)	1-5	1-2	0-0	0-2	2	3	3	0	3	0	1	29
	2-8	2-7	0-0	0-2	2	) 1	6	2	0	0	0	35
Zeglinski (G)				0-2		0	2	0	0	0		
Jesperson	1-2	0-1	0-0		0	-				-	0	4
Brogdon	2-5	1-1	0-0	2-2	4	1	5	2	2	0	0	21
Ak. Mitchell	0-3	0-0	0-0	2-5	7	1	0	1	0	0	1	15
Atkins	2-2	0-0	0-0	1-2 1-2	3	1	4	0	0	1	0	9
TOTALS	21-55	4-13	6-10	11-2		15	52	10	7	1	5	200

Technicals: none Attendance: 11,283

#8 DUKE #16 VIRGIN	IA	61 58		anuary 12 Cameron Ir	-	adi	um	• D	urha	m, N.
VIRGINIA (14			_							
Player	FG	3FG	FT	O-D Reb	PF Pts	Α	TO		k Stl	Min
Scott (F)	10-19	1-2	2-3	3-6 9	0 23	1	2	0	1	34
Sene (C)	2-2	0-0	2-2	0-4 4	4 6	0	2	0	0	23
Evans (G)	0-6	0-1	0-0	1-0 1	1 0	6	0	0	1	31
Harris (G)	5-11	1-4	3-4	3-2 5	2 14	2	0	0	0	25
Zeglinski (G)	0-8	0-5	0-0	0-3 3	1 0	5	3	0	2	37
Jesperson	1-2	0-1	0-0	0-0 0	1 2	0	0	0	0	10
Brogdon	2-7	1-3	0-0	1-1 2	1 5	0	1	0	0	17
Ak. Mitchell	3-4	0-0	0-0	3-3 6	4 6	2	1	0	0	15
Atkins	1-2	0-0	0-0	3-1 4 1-0 1	4 2	0	0	1	0	8
TOTALS	24-61	3-16	7-9	15-20 35	18 58	16	9	1	4	200
DUKE (14-2.	.393 <b>2-0</b> )	.188	.778							I
Player	<b>2-0)</b> FG	3FG	FT	0-D Reb	PF Pts	A	T0		k Stl	Min
<b>Player</b> Ma. Plumlee (F)	<b>2-0) FG</b> 5-6	<b>3FG</b> 0-0	<b>FT</b> 2-10	0-7 7	3 12	2	1	1	0	33
Player Ma. Plumlee (F) Kelly (F)	<b>2-0) FG</b> 5-6 3-9	<b>3FG</b> 0-0 1-3	<b>FT</b> 2-10 2-4	0-7 7 3-4 7	3 12 2 9	2	1	1	0	33 32
Player Ma. Plumlee (F) Kelly (F) Rivers (G)	<b>2-0) FG</b> 5-6 3-9 5-8	<b>3FG</b> 0-0 1-3 1-4	<b>FT</b> 2-10 2-4 0-0	0-7 7 3-4 7 1-1 2	3 12 2 9 3 11	2 2 1	1 4 2	1 3 0	0 0 1	33 32 29
Player Ma. Plumlee (F) Kelly (F) Rivers (G) Cook (G)	<b>2-0) FG</b> 5-6 3-9 5-8 1-3	<b>3FG</b> 0-0 1-3 1-4 0-2	<b>FT</b> 2-10 2-4 0-0 0-0	0-7 7 3-4 7 1-1 2 0-1 1	3 12 2 9 3 11 1 2	2 2 1 0	1 4 2 1	1 3 0 0	0 0 1 0	33 32 29 12
Player Ma. Plumlee (F) Kelly (F) Rivers (G) Cook (G) Curry (G)	<b>2-0)</b> FG 5-6 3-9 5-8 1-3 4-9	<b>3FG</b> 0-0 1-3 1-4 0-2 1-5	2-10 2-4 0-0 0-0 2-3	0-7 7 3-4 7 1-1 2 0-1 1 1-3 4	3 12 2 9 3 11 1 2 1 11	2 2 1 0 2	1 4 2 1	1 3 0 0 1	0 0 1 0 0	33 32 29 12 34
Player Ma. Plumlee (F) Kelly (F) Rivers (G) Cook (G) Curry (G) Thornton	2-0) FG 5-6 3-9 5-8 1-3 4-9 1-2	3FG 0-0 1-3 1-4 0-2 1-5 0-0	2-10 2-4 0-0 0-0 2-3 0-0	0-7 7 3-4 7 1-1 2 0-1 1 1-3 4 1-2 3	3 12 2 9 3 11 1 2 1 11 0 2	2 2 1 0 2 3	1 4 2 1 1 0	1 3 0 0 1	0 0 1 0 0	33 32 29 12 34 16
Player Ma. Plumlee (F) Kelly (F) Rivers (G) Cook (G) Curry (G) Thornton Dawkins	2-0) FG 5-6 3-9 5-8 1-3 4-9 1-2 3-7	0-0 1-3 1-4 0-2 1-5 0-0 2-6	2-10 2-4 0-0 0-0 2-3 0-0 2-2	0-7 7 3-4 7 1-1 2 0-1 1 1-3 4 1-2 3 0-1 1	3 12 2 9 3 11 1 2 1 11 0 2 1 10	2 2 1 0 2 3 1	1 4 2 1 1 0 0	1 3 0 0 1 0	0 0 1 0 0 1 0	33 32 29 12 34 16 29
Player Ma. Plumlee (F) Kelly (F) Rivers (G) Cook (G) Curry (G) Thornton Dawkins	2-0) FG 5-6 3-9 5-8 1-3 4-9 1-2	3FG 0-0 1-3 1-4 0-2 1-5 0-0	2-10 2-4 0-0 0-0 2-3 0-0	0-7 7 3-4 7 1-1 2 0-1 1 1-3 4 1-2 3 0-1 1 0-2 2	3 12 2 9 3 11 1 2 1 11 0 2	2 2 1 0 2 3	1 4 2 1 1 0	1 3 0 0 1	0 0 1 0 0	33 32 29 12 34 16
DUKE (14-2, Player Ma. Plumlee (F) Kelly (F) Rivers (G) Cook (G) Curry (G) Thornton Dawkins Mi. Plumlee	2-0) FG 5-6 3-9 5-8 1-3 4-9 1-2 3-7 2-2	3FG 0-0 1-3 1-4 0-2 1-5 0-0 2-6 0-0	FT 2-10 2-4 0-0 0-0 2-3 0-0 2-2 0-0	0-7 7 3-4 7 1-1 2 0-1 1 1-3 4 1-2 3 0-1 1	3 12 2 9 3 11 1 2 1 11 0 2 1 10	2 2 1 0 2 3 1	1 4 2 1 1 0 0	1 3 0 0 1 0	0 0 1 0 0 1 0	33 32 29 12 34 16 29
Player Ma. Plumlee (F) Kelly (F) Rivers (G) Cook (G) Curry (G) Thornton Dawkins Mi. Plumlee	2-0)   FG   5-6   3-9   5-8   1-3   4-9   1-2   3-7   2-2	3FG 0-0 1-3 1-4 0-2 1-5 0-0 2-6 0-0	PT 2-10 2-4 0-0 0-0 2-3 0-0 2-2 0-0	0-7 7 3-4 7 1-1 2 0-1 1 1-3 4 1-2 3 0-1 1 0-2 2 1-2 3	3 12 2 9 3 11 1 2 1 11 0 2 1 10 5 4	2 2 1 0 2 3 1	1 4 2 1 1 0 0 2	1 3 0 0 1 0 0	0 0 1 0 0 1 0	33 32 29 12 34 16 29
Player Ma. Plumlee (F) Kelly (F) Rivers (G) Cook (G) Curry (G) Thornton Dawkins Mi. Plumlee	2-0) FG 5-6 3-9 5-8 1-3 4-9 1-2 3-7 2-2	3FG 0-0 1-3 1-4 0-2 1-5 0-0 2-6 0-0	FT 2-10 2-4 0-0 0-0 2-3 0-0 2-2 0-0	0-7 7 3-4 7 1-1 2 0-1 1 1-3 4 1-2 3 0-1 1 0-2 2 1-2 3	3 12 2 9 3 11 1 2 1 11 0 2 1 10 5 4	2 2 1 0 2 3 1 0	1 4 2 1 1 0 0 2	1 3 0 0 1 0 0 1	0 0 1 0 0 1 0 1	33 32 29 12 34 16 29 15



TOTALS

BOSTON COLLEGE VIRGINIA

23 31

27-53 4-10 8-8 .509 .400 1.000

26

35

49 66

### 2011-12 MEN'S BASKETBALL GAME NOTES

#15 VIRGINI GEORGIA TE		70 38		anuary 19, Philips Arer		nta,	Ga.			
VIRGINIA (15 Player	-2, 2-1)   FG	3FG	FT	O-D Reb	PF Pts	Α	T0	BII	c Stl	Min
Scott (F) Sene (C) Evans (G) Harris (G) Zeglinski (G) Browman Jesperson Brogdon Ak. Mitchell Rogers Vozenilek Atkins	7-13 1-1 3-8 7-10 4-8 0-0 2-5 1-5 2-4 0-1 0-1 1-2	0-1 0-0 0-0 1-1 2-6 0-0 2-5 0-2 0-0 0-1 0-0	4-4 0-0 0-0 1-2 0-0 1-2 0-0 1-2 0-1 0-0 0-0 2-2	3-4 7 1-2 3 0-5 5 1-4 5 0-3 3 1-2 3 0-2 2 1-2 3 3-4 7 0-1 1 0-0 0 0-2 2	2 18 2 2 1 6 2 16 3 10 0 1 2 6 0 3 2 4 0 0 0 0 2 4	2 0 5 3 1 1 0 1 0 0	1 0 2 1 1 0 2 0 1 0 0 0	0 1 0 1 0 0 0 1 0 0 0	0 0 2 0 0 0 0 0 0 0	27 13 25 27 29 4 14 18 22 2 2
TOTALS	28-58 .483	5-16 .313	9-13 .692	2-2 4 <b>12-33 45</b>	16 70	14	8	5	3	200
GEORGIA TEO Player	CH (8-10 │ FG	<b>0, 1-3</b> , 3FG	) FT	O-D Reb	PF Pts	Α	TO	BII	c Stl	Min
Morris (F) Holsey (F) Miller (C) Udofia (G) Reed (G) Royal Jordan Foreman Craig Rice Hicks	2-5 4-8 1-3 3-7 0-6 1-3 0-2 0-0 0-3 3-10 0-1	0-2 0-0 0-0 1-3 0-4 0-1 0-1 0-0 0-2 0-2 0-0	2-4 4-7 0-0 2-6 0-0 0-0 0-0 0-0 0-0 1-2 0-0	0-0 0 1-1 2 0-3 3 0-5 5 0-1 1 3-0 3 0-0 0 0-2 2 0-0 0 1-3 4 0-2 2 0-0 0	1 6 2 12 0 2 2 9 0 0 2 2 2 0 3 0 0 0 3 7 2 0	0 1 1 1 0 0 0 0 0	0 0 1 0 1 1 1 0 0 1	0 1 0 0 0 1 0 0 0 1	0 1 1 1 1 1 0 0 0 0	23 17 27 30 20 25 12 6 4 25 11
TOTALS	14-48 .292	1-15 .067	9-19 . <i>474</i>	5-17 22	17 38	4	6	4	5	200
VIRGINIA GEORGIA TECH	35 17	35 21	70 38	Officials: Technicals:	Karl Hess	, Les J	ones	, Ted	Valen	tine

VIRGINIA TI	ECH	47	Jä	anua	ry 22,	201	12					
#15 VIRGIN	IA	45	J	ohn I	Paul J	one	s Ar	ena	• Cł	narl	lotte	sville, \
VIRGINIA TEC												
Player	FG	3FG	FT	0-D	Reb		Pts	Α	T0		<u> Stl</u>	Min
Davila (F)	1-2	0-0	0-0	2-3	5	3	2	1	2	0	0	22
Finney-Smith (F)	0-1	0-0	0-0	0-1	1	1	0	0	2	0	0	17
Eddie (F)	3-8	2-5	0-0	1-9	10	0	8	2	3	0	0	37
Brown (G)	2-7	0-3	0-0	0-1	1	1	4	5	3	1	2	33
Green (G)	5-11	2-4	3-5	0-2	2	4	15	2	0	1	2	35
Raines	1-4	0-0	0-0	1-1	2	3	2	0	0	0	0	9
Hudson	5-7	1-1	1-2	0-1	1	4	12	0	2	0	1	27
Rankin	1-1	0-0	0-0	0-1	1	2	2	0	1	0	0	8
Johnston	0-0	0-0	0-0	0-0	0	0	0	0	0	0	0	0+
Barksdale	1-1	0-0	0-0	0-2 0-2	2	1	2	0	0	0	0	12
TOTALS	19-42	5-13	4-7	4-23	27	19	47	10	13	2	5	200
VIRGINIA (15	│ .452 5- <b>3, 2-2</b> )	.385	.571		1			1				1
Player	FG	3FG	FT	0-D	Reb	PF	Pts	Α	TO	BII	( Stl	Min
C (E)			2-2	2-4	6		10	0	2	0	0	36
Scott (F)	4-9	0-0	2-2	2-4	0	0	10	0	3	U	U	
	1-3	0-0	0-0	1-0	1	3	2	1	0	0	1	25
Ak. Mitchell (F)	1-3 4-12	0-0 1-2	0-0 1-5	1-0 1-1	1 2	3	2 10	1 0	0	0	1	25 30
Ak. Mitchell (F) Evans (G) Harris (G)	1-3 4-12 4-8	0-0 1-2 0-3	0-0 1-5 2-4	1-0 1-1 4-3	1 2 7	3 4 2	2 10 10	1 0 1	0 3 3	0 0 1	1 3 1	25 30 37
Ak. Mitchell (F) Evans (G) Harris (G) Zeglinski (G)	1-3 4-12 4-8 0-7	0-0 1-2 0-3 0-6	0-0 1-5 2-4 5-6	1-0 1-1 4-3 1-6	1 2 7 7	3 4 2 2	2 10 10 5	1 0 1 1	0 3 3	0 0 1 0	1 3 1 0	25 30 37 37
Ak. Mitchell (F) Evans (G) Harris (G) Zeglinski (G) Jesperson	1-3 4-12 4-8 0-7 0-1	0-0 1-2 0-3 0-6 0-1	0-0 1-5 2-4 5-6 0-0	1-0 1-1 4-3 1-6 0-0	1 2 7 7 0	3 4 2 2 0	2 10 10 5 0	1 0 1 1 0	0 3 3 1 0	0 0 1 0 0	1 3 1 0 0	25 30 37 37 4
Ak. Mitchell (F) Evans (G) Harris (G) Zeglinski (G) Jesperson Brogdon	1-3 4-12 4-8 0-7 0-1 2-5	0-0 1-2 0-3 0-6 0-1 0-2	0-0 1-5 2-4 5-6 0-0 4-5	1-0 1-1 4-3 1-6 0-0 0-2	1 2 7 7 0 2	3 4 2 2 0 2	2 10 10 5 0 8	1 0 1 1 0	0 3 3 1 0 2	0 0 1 0 0	1 3 1 0 0	25 30 37 37 4 25
Ak. Mitchell (F) Evans (G) Harris (G) Zeglinski (G) Jesperson Brogdon	1-3 4-12 4-8 0-7 0-1	0-0 1-2 0-3 0-6 0-1	0-0 1-5 2-4 5-6 0-0	1-0 1-1 4-3 1-6 0-0 0-2 1-3	1 2 7 7 0 2 4	3 4 2 2 0	2 10 10 5 0	1 0 1 1 0	0 3 3 1 0	0 0 1 0 0	1 3 1 0 0	25 30 37 37 4
Ak. Mitchell (F) Evans (G) Harris (G) Zeglinski (G) Jesperson Brogdon Atkins	1-3 4-12 4-8 0-7 0-1 2-5 0-1	0-0 1-2 0-3 0-6 0-1 0-2 0-0	0-0 1-5 2-4 5-6 0-0 4-5 0-0	1-0 1-1 4-3 1-6 0-0 0-2 1-3 3-2	1 2 7 7 0 2 4 5	3 4 2 2 0 2 0	2 10 10 5 0 8 0	1 0 1 1 0 1 0	0 3 3 1 0 2 0	0 0 1 0 0 0	1 3 1 0 0 0	25 30 37 37 4 25 6
Ak. Mitchell (F) Evans (G) Harris (G) Zeglinski (G) Jesperson Brogdon Atkins	1-3 4-12 4-8 0-7 0-1 2-5 0-1	0-0 1-2 0-3 0-6 0-1 0-2 0-0	0-0 1-5 2-4 5-6 0-0 4-5 0-0	1-0 1-1 4-3 1-6 0-0 0-2 1-3	1 2 7 7 0 2 4 5	3 4 2 2 0 2	2 10 10 5 0 8 0	1 0 1 1 0	0 3 3 1 0 2	0 0 1 0 0	1 3 1 0 0	25 30 37 37 4 25
Scott (F) Ak. Mitchell (F) Evans (G) Harris (G) Zeglinski (G) Jesperson Brogdon Atkins TOTALS	1-3 4-12 4-8 0-7 0-1 2-5 0-1	0-0 1-2 0-3 0-6 0-1 0-2 0-0	0-0 1-5 2-4 5-6 0-0 4-5 0-0	1-0 1-1 4-3 1-6 0-0 0-2 1-3 3-2	1 2 7 7 0 2 4 5	3 4 2 2 0 2 0	2 10 10 5 0 8 0	1 0 1 1 0 1 0	0 3 3 1 0 2 0	0 0 1 0 0 0	1 3 1 0 0 0	25 30 37 37 4 25 6
Ak. Mitchell (F) Evans (G) Harris (G) Zeglinski (G) Jesperson Brogdon Atkins	1-3 4-12 4-8 0-7 0-1 2-5 0-1 <b>15-46</b> .326	0-0 1-2 0-3 0-6 0-1 0-2 0-0	0-0 1-5 2-4 5-6 0-0 4-5 0-0	1-0 1-1 4-3 1-6 0-0 0-2 1-3 3-2	1 2 7 7 7 0 2 4 5	3 4 2 2 0 2 0	2 10 10 5 0 8 0	1 0 1 1 0 1 0	0 3 3 1 0 2 0	0 0 1 0 0 0 0	1 3 1 0 0 0 0	25 30 37 37 4 25 6
Ak. Mitchell (F) Evans (G) Harris (G) Zeglinski (G) Jesperson Brogdon Atkins	1-3 4-12 4-8 0-7 0-1 2-5 0-1	0-0 1-2 0-3 0-6 0-1 0-2 0-0	0-0 1-5 2-4 5-6 0-0 4-5 0-0	1-0 1-1 4-3 1-6 0-0 0-2 1-3 3-2	1 2 7 7 7 0 2 4 5	3 4 2 2 0 2 0	2 10 10 5 0 8 0 <b>45</b>	1 0 1 1 0 1 0	0 3 3 1 0 2 0	0 0 1 0 0 0 0	1 3 1 0 0 0	25 30 37 37 4 25 6

#19 VIRGIN BOSTON CO		66 49		anua ohn I	•			ena	• Cl	narl	otte	sville,
BOSTON CO Player	<i>LLEGE (2</i>   FG	<b>7-13,</b> 2	2- <i>4)</i> FT	0-D	Reb	∣ PF	Pts	Α	T0	BII	c Stl	Min
Anderson (F)	4-11	1-4	3-4	1-9	10	1	12	0	0	1	0	29
Clifford (C)	4-8	0-1	0-0	1-3	4	3	8	1	4	2	1	34
Daniels (G)	2-7	0-3	0-0	0-1	1	1	4	3	4	0	1	35
Humphrey (G)	2-8	2-4	0-0	0-3	3	3	6	1	0	0	1	28
Jackson (G)	2-5	1-3	3-3	0-2	2	1	8	3	2	0	0	34
Moton	2-4	1-3	0-0	1-0	1	0	5	0	0	1	1	13
Cain Carney	0-0	0-0	0-0	0-0	0	0	0	0	0	0	0	1
Rubin	2-2	2-2	0-0	0-0	0	3	6	0	2	0	0	15
Heckmann	0-0	0-0	0-2	0-3	3	1	0	0	3	0	1	11
TOTALS	18-45 .400	7-20 .350	6-9 .667	3-21	24	13	49	8	15	4	5	200
VIRGINIA (1) Player	6-3, 3-2)   FG	3FG	FT	0-D	Reb	PF	Pts	Α	то	BII	c Stl	Min
Scott (F)	7-11	0-0	4-4	0-4	4	1	18	2	1	1	0	33
Ak. Mitchell (F)	4-7	0-0	2-2	2-3	5	2	10	2	0	1	0	22
Evans (G)	5-9	0-0	0-0	0-1	1	1	10	6	2	0	3	32
Harris (G)	3-7	2-3	0-0	0-5	5	4	8	1	1	0	0	26
Zeglinski (G)	3-8	2-4	0-0	0-3	3	3	8	2	2	0	4	32
Browman	0-0	0-0	0-0	0-0	0	0	0	0	0	0	0	1
Jesperson	0-1	0-1	0-0	0-1	1	1	0	0	1	0	0	10
Brogdon	3-7	0-2	0-0	0-7	7	0	6	3	1	0	2	32
Atkins	2-3	0-0	2-2	2-1	3 1	0	6	0	0	0	1	12

5-25 30

Officials: Technicals:

Technicals: none Attendance: 9,827

12 66 16 8 2 10 200

Bryan Kersey, Joe Lindsay, Michael Stephens

<b>FG</b> 5-11 1-3 1-3 4-9 4-6 0-2 3-7	0-0 0-0 0-0 2-4 4-5 0-2	8-11 2-2 3-6 2-2 0-0	<b>O-D</b> 2-3 0-1 0-2 1-4	<b>Reb</b> 5 1 2	3 4	<b>Pts</b> 18 4	1 1	<b>TO</b>	<b>BII</b>	<b>Stl</b>	<b>Min</b> 36
5-11 1-3 1-3 4-9 4-6 0-2 3-7	0-0 0-0 0-0 2-4 4-5 0-2	8-11 2-2 3-6 2-2	2-3 0-1 0-2	5 1	3 4	18	1	0			
1-3 1-3 4-9 4-6 0-2 3-7	0-0 0-0 2-4 4-5 0-2	2-2 3-6 2-2	0-1 0-2	1	4			-	1	0	36
1-3 4-9 4-6 0-2 3-7	0-0 2-4 4-5 0-2	3-6 2-2	0-2			4	1	4			
4-9 4-6 0-2 3-7	2-4 4-5 0-2	2-2		2			1 1	1	0	1	16
4-6 0-2 3-7	4-5 0-2		1-4		1	5	1	4	0	1	32
0-2 3-7	0-2	0-0		5	0	12	1	1	1	0	32
3-7			0-4	4	2	12	3	4	0	1	36
		0-0	0-1	1	0	0	1	0	0	1	8
1 2	1-4	0-0	0-1	1	1	7	0	1	0	1	28
1-2	0-0	1-2	1-0	1	3	3	0	0	0	0	12
			1-4	5							
19-43	7-15	16-23	5-20	25	14	61	8	11	2	5	200
.442	.467	.696									
FG	3FG	FT	0-D	Reb			Α	TO			Min
									-	-	28
	0-0										33
									0		37
						-	_		1		35
							_		-		35
					_	_			-		17
0-6	0-4	0-0		2	1	0	3	1	0	2	15
				2							
			18-24	1 42	17	60	12	11	2	10	200
	.442 , <b>4-3</b> )	.442 .467 7, 4-3) FG 3FG 4-8 0-0 5-11 0-0 4-10 0-1 3-11 2-8 6-9 0-2 1-2 0-0 0-6 0-4 23-57 2-15 .404 .133	.442 .467 .696 7, 4-3) FG 3FG FT 4-8 0-0 3-7 5-11 0-0 7-12 4-10 0-1 0-0 3-11 2-8 0-0 6-9 0-2 2-2 1-2 0-0 0-0 0-6 0-4 0-0 23-57 2-15 12-21 .404 .133 .571	19-43 7-15 16-23 5-20 .442 .467 .696  7, 4-3) FG 3FG FT 0-D 4-8 0-0 3-7 9-9 5-11 0-0 7-12 3-2 4-10 0-1 0-0 2-2 3-11 2-8 0-0 2-3 1-2 0-0 0-0 0-3 0-6 0-4 0-0 0-2 23-57 2-15 12-21 18-24	19-43 7-15 16-23 5-20 25 .442 .467 .696  7, 4-3) FG 3FG FT 0-D Reb  4-8 0-0 3-7 9-9 18 5-11 0-0 7-12 3-2 5 4-10 0-1 0-0 2-2 4 3-11 2-8 0-0 2-3 5 6-9 0-2 2-2 0-3 3 1-2 0-0 0-0 0-3 3 1-2 0-0 0-0 0-3 3 1-2 0-0 0-0 0-3 3 1-2 0-0 0-0 0-3 3 1-2 0-0 0-0 0-2 2 2-0 2 23-57 2-15 12-21 18-24 42 .404 .133 .571	19-43 7-15 16-23 5-20 25 14 .442 .467 .696	19-43 7-15 16-23 5-20 25 14 61  14-42 .467 .696	19-43 7-15 16-23 5-20 25 14 61 8  1442 .467 .696 5-20 25 14 61 8  17,4-3)  FG 3FG FT 0-D Reb PF Pts A  4-8 0-0 3-7 9-9 18 5 11 0  5-11 0-0 7-12 3-2 5 4 17 3  4-10 0-1 0-0 2-2 4 3 8 4  3-11 2-8 0-0 2-3 5 0 8 2  6-9 0-2 2-2 0-3 3 2 2 14 0  1-2 0-0 0-0 0-3 3 2 2 2 0  0-6 0-4 0-0 0-2 2 1 0 3  23-57 2-15 12-21 18-24 42 17 60 12	19-43 7-15 16-23 5-20 25 14 61 8 11  442 .467 .696 5-20 25 14 61 8 11  7, 4-3)  FG 3FG FT 0-D Reb PF Pts A TO  4-8 0-0 3-7 9-9 18 5 11 0 2  5-11 0-0 7-12 3-2 5 4 17 3 2  4-10 0-1 0-0 2-2 4 3 8 4 4 4  3-11 2-8 0-0 2-3 5 0 8 2 1  6-9 0-2 2-2 0-3 3 2 14 0 1  1-2 0-0 0-0 0-3 3 2 2 2 0 0  0-6 0-4 0-0 0-2 2 1 0 3 1  23-57 2-15 12-21 18-24 42 17 60 12 11	19-43 7-15 16-23 5-20 25 14 61 8 11 2  442 .467 .696 5-20 25 14 61 8 11 2  7, 4-3)  FG 3FG FT 0-D Reb PF Pts A TO BIB  4-8 0-0 3-7 9-9 18 5 11 0 2 0  5-11 0-0 7-12 3-2 5 4 17 3 2 1  4-10 0-1 0-0 2-2 4 3 8 4 4 0 0  3-11 2-8 0-0 2-3 5 0 8 2 1 1  6-9 0-2 2-2 0-3 3 2 14 0 1 0  1-2 0-0 0-0 0-3 3 2 2 2 0 0 0  0-6 0-4 0-0 0-2 2 1 0 3 1 0  23-57 2-15 12-21 18-24 42 17 60 12 11 2	19-43 7-15 16-23 5-20 25 14 61 8 11 2 5  14-42 .467 .696    7, 4-3)  FG 3FG FT 0-D Reb PF Pts A T0 Blk St1  4-8 0-0 3-7 9-9 18 5 11 0 2 0 3  5-11 0-0 7-12 3-2 5 4 17 3 2 1 0  4-10 0-1 0-0 2-2 4 3 8 4 4 0 2  3-11 2-8 0-0 2-3 5 0 8 2 1 1 2  6-9 0-2 2-2 0-3 3 2 14 0 1 0 1  1-2 0-0 0-0 0-3 3 2 2 2 0 0 0 0  0-6 0-4 0-0 0-3 3 2 2 2 0 0 0 0  0-6 0-4 0-0 0-2 2 1 0 3 1 0 2  23-57 2-15 12-21 18-24 42 17 60 12 11 2 10

January 28, 2012

**#19 VIRGINIA** 

61



65

61

.381

.818

### 2011-12 MEN'S BASKETBALL GAME NOTES

CLEMSON (11-10, 3-4) <u>Player</u> FG TO Blk Stl Narcisse (F 0-0 5-10 23 Booker (F) 7-4 4-4 0-116 0 0 Sapp (G) 1-5 1-2 0-2 0 0 22 Smith (G) 5-8 4-5 0-0 0 - 414 0 0 0 32 35 Young (G) 3-12 1-6 0-0 0-1

January 31, 2012

John Paul Jones Arena • Charlottesville, Va.

Hall 0-0 0-0 0-0 0-0 0 0 0 0 Baciu 3-3 0-0 0-1 0-1 17 Coleman 0-3 0-0 4-4 0-3 0 0 21 Sullivan 0-0 0-0 0-0 0 0 0 6 McDaniels 0-0 0 0 0 TOTALS 8-21 19 13 61 12 4 200 6-13

VIRGINIA (18-3, 5-2)

#16 VIRGINIA

**CLEMSON** 

Player	FG	3FG	FT	0-D	Reb	PF	Pts	A	T0	BII	Stl	Min
Scott (F)	8-11	0-0	7-8	1-9	10	1	23	0	2	3	1	34
Ak. Mitchell (F)	2-5	0-0	4-6	1-6	7	1	8	1	2	0	0	35
Evans (G)	2-4	0-0	0-0	0-3	3	4	4	6	5	0	1	24
Harris (G)	7-9	5-6	0-0	1-2	3	2	19	3	1	0	0	36
Zeglinski (G)	2-8	1-7	0-1	0-4	4	1	5	4	1	0	1	36
Jesperson	0-0	0-0	0-0	0-0	0	0	0	0	0	0	0	5
Brogdon	1-4	0-1	0-0	1-1	2	1	2	1	0	0	0	22
Atkins	2-2	0-0	0-0	1-1	2	2	4	0	0	2	0	8
				2-1	3							
TOTALS	24-43 .558	6-14 .429	11-15 .733	7-27	34	12	65	15	11	5	3	200

CLEMSON VIRGINIA 26 39 65 Officials: Ed Corbett, Sean Corbin, Joe Lindsay Technicals: none

10.919 Attendance:

#21 FLORIDA ST 58 February 4, 2012

#16 VIRGINIA 55 Donald L. Tucker Center • Tallahassee, Fla.

VIRGINIA (18-4, 5-3)

**Player** PF Pts A Ak. Mitchell (F) 0-0 0-0 0-0 0-3 0 28 Evans (G) 4-7 0-0 0-0 0-1 8 0 36 Harris (G) 3-8 3-4 1-4 0 33 Zeglinski (G) 0-0 0-2 37 0-0 Jesperson 0-1 0-1 0-0 0 0 Brogdon 4-9 2-3 10 22 Atkins 0-0 9 TOTALS 17 55 200 6-18 7-8 5-19 24 11 20 10 .333 .875

FLORIDA STATE (16-6, 7-1)

Player	FG	3FG	FT	0-D	Reb	PF	Pts	Α	TO	BII	( Stl	Min
Gibson (F)	4-6	0-1	2-3	2-3	5	1	10	1	0	2	0	21
James (F)	2-4	0-0	0-0	1-3	4	3	4	0	0	1	1	23
Loucks (G)	2-6	0-1	2-4	1-1	2	1	6	1	3	0	2	25
Dulkys (G)	2-5	1-2	1-2	0-2	2	1	6	1	5	0	0	33
Snaer (G)	3-9	2-4	0-1	1-2	3	1	8	1	5	2	2	30
White	5-6	1-1	2-4	3-2	5	2	13	0	2	0	1	28
Peterson	1-2	0-0	2-2	0-2	2	1	4	2	2	0	1	14
Miller	2-7	1-3	0-0	0-1	1	1	5	1	1	0	1	18
Kreft	1-1	0-0	0-0	0-0	0	2	2	0	1	0	2	8
				2-2	4							
TOTALS	22-46 .478	5-12 . <i>417</i>	9-16 .563	10-18	8 28	13	58	7	19	5	10	200

Attendance: 11,757

VIRGINIA 22 33 55 FLORIDA STATE 23 35 58 Officials: Karl Hess, Bernard Clinton, Tim Kelly Technicals:

**#19 VIRGINIA** February 8, 2012 68

**WAKE FOREST** 44 John Paul Jones Arena • Charlottesville, Va.

WAKE FOREST (11-13, 2-8)

Player	FG	3FG	FT	0-D	Reb	PF	Pts	A	TO	BII	( Stl	Min
Mescheriakov (F)	2-8	0-3	0-0	1-3	4	1	4	3	0	0	1	26
McKie (F)	4-7	0-1	8-11	2-4	6	0	16	0	5	1	0	31
Walker (C)	0-1	0-0	0-0	0-0	0	0	0	0	1	0	0	16
Chennault (G)	0-5	0-0	0-0	0-2	2	0	0	3	3	0	0	22
Harris (G)	2-7	2-4	4-4	0-1	1	2	10	0	2	0	0	33
Fields	0-0	0-0	0-0	0-0	0	0	0	2	0	0	0	14
Green	1-1	0-0	0-0	0-0	0	2	2	0	2	0	0	4
Fischer	3-7	2-5	0-0	0-2	2	1	8	1	2	0	0	23
Desrosiers	2-4	0-0	0-0	0-6	6	1	4	0	0	1	2	21
Godwin	0-1	0-0	0-2	0-2	2	0	0	0	0	0	1	3
Jennings	0-0	0-0	0-0	0-1	1	0	0	0	1	0	0	2
Ingle	0-0	0-0	0-0	0-0	0	0	0	0	1	0	0	2
Keenan	0-0	0-0	0-0	0-1	1	0	0	0	0	0	0	3
				1-0	1							
TOTALS	14-41 .3 <i>41</i>	4-13 .308	12-17 .706	4-22	26	7	44	9	17	2	4	200
		.วบช	./00									

VIRGINIA (19-4, 6-3)

VIII (12-	7, U-J)											
Player	FG	3FG	FT	0-D	Reb	PF	Pts	A	TO	BII	( Stl	Min
Scott (F)	9-9	0-0	1-2	0-5	5	0	19	1	1	0	2	26
Ak. Mitchell (F)	4-10	0-0	2-2	2-4	6	4	10	4	3	0	1	35
Evans (G)	5-9	0-0	0-0	0-4	4	1	10	4	0	0	1	29
Harris (G)	4-8	3-4	0-0	0-3	3	2	11	2	1	0	1	22
Zeglinski (G)	1-4	0-2	2-2	0-4	4	0	4	4	0	0	2	22
Browman	0-0	0-0	0-0	0-0	0	0	0	1	1	0	0	6
Jesperson	0-1	0-1	0-0	0-3	3	2	0	0	0	1	1	13
Vozenilek	0-2	0-0	0-0	0-0	0	0	0	0	0	0	0	3
An. Mitchell	0-0	0-0	0-0	0-0	0	0	0	0	0	0	0	2
Brogdon	4-5	2-3	0-0	0-1	1	2	10	2	3	0	1	25
Rogers	0-1	0-1	0-0	0-0	0	1	0	0	0	0	0	3
Atkins	2-5	0-0	0-2	2-2	4	3	4	1	0	2	2	14
				1-0	1							
TOTALS	29-54	5-11	5-8	5-26	31	15	68	19	9	3	11	200
	.537	.455	.625									

**WAKE FOREST** 19 25 VIRGINIA 40 28 68

Officials: Les Jones, Roger Ayers, Ted Valentine Technicals: none Attendance: 10,786

**#5 N.CAROLINA** 70 February 11, 2012 **#19 VIRGINIA 52** Dean E. Smith Center • Chapel Hill, N.C.

VIRGINIA (19-5, 6-4) Player FG O-D Reb PF Pts Min Scott (F) 9-17 0-10-0 1-5 6 18 0 0 0 Ak Mitchell 0-5 1-2 0-0 1-2 26 0 0 37 Evans (G) 4-11 ()-()4-4 0-1 12 0 35 Harris (G) 2-9 2-5 7-4 2-3 8 0 35 Zeglinski (G) 1-7 1-6 0-0 7-4 0 0 Jesperson 0-20-2 0-0 0-0 0 0 0 0 0 0 2-3 24 Brogdon 2-6 0 - 20-4 6 0 0 0 Atkins 0-0 0-0 2-2 4 2 0 0 0 11 TOTALS 20-55 3-16 9-13 8-24 32 19 52 9 12 4 3 200

**NORTH CAROLINA (21-4, 8-2)** 

.364

.188

.692

Player	FG	3FG	FT	0-D	Keb	PF	Pts	Α	10	RII	( Sti	. Min
Henson (F)	4-11	0-0	2-3	5-5	10	3	10	1	2	4	0	30
Barnes (F)	4-15	0-2	6-6	4-7	11	1	14	1	1	1	0	30
Zeller (F)	9-16	0-0	7-8	5-4	9	3	25	3	2	1	3	30
Marshall (G)	1-4	0-1	3-4	0-2	2	2	5	6	2	0	1	32
Bullock (G)	2-11	1-6	0-0	2-4	6	0	5	0	1	0	0	34
White	0-1	0-1	0-0	0-1	1	1	0	1	0	0	1	8
Watts	1-1	0-0	0-0	2-0	2	1	2	1	0	0	0	18
McAdoo	3-9	0-0	3-6	1-6	7	0	9	1	0	0	2	18
				4-0	4							
TOTALS	24-68	1-10	21-27 778	23-29	52	11	70	14	8	6	7	200

VIRGINIA 32 20 52 **NORTH CAROLINA** 35 35 70

Sean Hull, Tim Kelly, James Luckie Officials: Technicals: none Attendance: 20.496



CLEMSON #22 VIRGINIA	١	60 48		ebrua ittlejo				• C	lem	ioa	n, S.0	 C.	#22 VIRGINI MARYLAND	A	71 44			ary 1 Paul J			ena	• Ch	arlott	esville, Va.
VIRGINIA (19-	6, 6-5)	)											MARYLAND (1					_		_				
Player Scott (F) Ak. Mitchell (F) Evans (G) Zeglinski (G) Brogdon (G) Jesperson Harris Atkins	6-11 2-3 8-11 1-5 4-8 0-1 1-5 0-0	1-2 0-0 0-0 1-5 1-4 0-1 0-4 0-0	0-0 0-0 1-1 0-0 0-0 0-0 0-0 0-0	0-D 0-8 2-4 0-4 0-2 0-0 1-1 0-0 0-2	8 6 4 4 2 0 2 0	3	13 4 17 3 9 0 2 0	0 0 3 6 3 0 0	2 3 3 2 4 0 3 1	0 0 1 0 0 0 0	0 0 0 1 2 2 0 0	34 27 33 38 34 4 21 9	Player Pankey (F) Weijs (C) Faust (G) Stoglin (G) Mosley (G) Susskind Parker Richmond Barks	FG 1-4 0-0 5-12 4-17 0-4 0-0 1-4 0-1 0-1	0-0 0-0 2-5 4-9 0-1 0-0 1-2 0-0 0-0	2-4 0-0 1-2 2-2 2-2 0-0 0-0 0-0 0-0	5-3 0-0 0-3 1-3 0-3 0-1 1-6 0-1 0-0	8 0 3 4 3 1 7 7 1 0 0 0	1 2 3 2 4 0 2 1 0	9ts   4   0   13   14   2   0   3   0   0   0   2	1 0 0 0 1 0 1 0	0 0 5 2 4 0 1 0	Blk         Stl           0         0           0         0           0         1           0         2           0         0           0         0           0         0           0         0           0         0           0         0           0         0	19 7 29 29 30 2 24 3
TOTALS	22-44 .500	3-16 .188	1-1 1.000	3-25	28	16	48	12	18	1	5	200	Dillard Auslander Thomas Len	1-1 0-1 0-0 0-2	0-0 0-1 0-0 0-1	0-1 0-0 0-1 0-0	0-0 0-0 0-0	0 0 0	0 1 0 0	2 0 0 0	0 0 0	1	0 0 0 0 0 0 0 0	4 4 5 20
CLEMSON (13 Player	- <b>12, 5</b> -	<b>6)</b> 3FG	FT	0-D	Reb	PF P	ts	Δ	TO	RII	( Stl	Min	Padgett	2-5	0-0	2-4	3-2 1-2	5 3	1	6	0	0	0 0	21
Narcisse (F)	0-1 2-10	0-1 1-4	2-2 0-0	0-0 2-6	0	1 3	2 5	1 2	1 3	0	1 0	15 30	TOTALS	14-52 .269	7-19 .368	9-16 . <i>563</i>	11-2	4 35	17	44	3	15	0 4	200
Jennings (F) Booker (C) Smith (G) Young (G) Sapp Hall Baciu Coleman Sullivan McDaniels	5-9 5-9 3-6 0-1 3-5 1-2 4-7 0-0	0-0 1-4 2-4 0-0 0-0 0-0 1-2 0-0 0-0	0-0 0-1 2-2 5-7 0-0 0-1 0-0 0-0 0-0	2-0 3-1 0-2 0-3 0-0 0-1 0-1 0-2 0-0 0-1	8 4 2 3 0 1 1 2 0 1	2 2	10 13 13 0 6 2 9 0	2 4 3 0 1 0 0 0	1 2 0 0 0 0 1	2 0 0 0 0 0 0	2 4 2 0 3 1 0 0	30 29 34 35 1 16 10 23 2	VIRGINIA (20- Player Scott (F) Ak. Mitchell (F) Evans (G) Harris (G) Zeglinski (G) Browman Jesperson Vozenilek	10-20 1-5 1-4 3-7 3-7 1-1 1-2 0-1	0-0 0-0 0-0 0-1 2-5 1-1 1-1 0-0	5-5 1-2 2-2 0-0 3-4 0-0 0-0 0-0	2-5 2-8 0-0 1-3 0-4 0-0 0-3 0-0	7 10 0 4 4 0 3 0	PF I 1 1 3 2 2 0 1 1 1	25 3 4 6 11 3 3	1 0 4 0 1 2 0 0	1 0 4 0 2 0 0 0	Blk Stl 1 0 0 2 0 0 0 0 0 2 0 0 0 0 0 2 0 0 0 0 0	32 28 26 17 30 4 17 3
TOTALS	23-50 .460	5-15 .333	9-13 .692	5-18	23	9 (	60	13	9	2	14	200	An. Mitchell Brogdon Rogers Atkins	0-0 5-6 0-0 1-1	0-0 2-2 0-0 0-0	0-0 2-2 0-0 0-0	0-0 0-3 0-1 0-1	0 3 1 1 3	0 1 0 2	0 14 0 2	0 1 0 0	0	0 0 0 1 0 0 2 1	2 27 3 11
VIRGINIA CLEMSON	24 24	24 36	48 60	Officia Techn Atten		none		, Joe	Lind	lsay,	Tony G	ireene	TOTALS	26-54 .481	6-10 .600	13-15 .867	0-3 <b>5-31</b>		14	71	9	7	3 7	200
													MARYLAND VIRGINIA	31 31	13 40	44 71		ials: nicals: ndance:	none	e	sey, N	∕like E	ades, Se	an Corbin
#25 VIRGINIA VIRGINIA TEC		61 59		ebrua Cassell	•			lack	ksbi	urg	, Va.		#7 N.CAROLI #25 VIRGINI		54 51			ary 2: Paul J			ena -	• Ch	arlotte	esville, Va.
VIRGINIA (21-					D. I.	DF D			τ.	DII.	<b>C</b> 41		NORTH CARO					D.L	DF F	D4.		Τ0	DIL CAI	l Adim
Player Scott (F) Ak. Mitchell (F) Evans (G) Harris (G) Zeglinski (G) Jesperson Brogdon Atkins	9-16 2-2 4-4 1-4 5-9 3-5 1-2 0-0	3FG 1-1 0-0 1-1 0-3 3-7 1-2 0-1 0-0	1-1 0-2 4-6 0-0 0-0 0-0 0-1 0-0	2-7 1-2 0-1 0-1 0-6 1-2 0-0 0-1 0-0	9 3 1 1 6 3 0 1 0	3 5 2	20 4 13 2 13 7 2	0 0 5 3 3 0	3 0 4 3 1 1 0	0 0 0 0 0 0 0 0	0 2 1 2 2 0 1 0	35 25 29 32 27 28 13	Player Henson (F) Barnes (F) Zeller (F) Marshall (G) Bullock (G) White Hairston Watts McAdoo	FG 4-10 3-15 7-11 0-6 1-3 0-1 2-4 0-0 0-1	0-0 0-5 0-0 0-2 1-3 0-1 1-3 0-0 0-0	7-8 1-3 6-6 1-2 0-0 0-0 0-0 0-0 3-4	3-8 2-7 2-4 0-3 0-6 0-0 1-4 0-0 1-3	11 9 6 3 6 0 5 0 4	PF F  1 2 2 2 0 2 1 0 1	15 7 20 1 3 0 5 0	1 0 1 6 0 0 0	2 2 2 2 3 0 0	Bik Sti 2 0 0 0 1 0 0 1 0 1 0 0 1 0 0 0 1 0 0 0 0	Min  36 36 31 37 32 2 11 3 12
TOTALS	25-42 .595	6-15 .400	5-10 .500	4-20	24	19 6	51	14	12	2	8	200	TOTALS	17-51 .333	2-14 .143	18-23 .783	3-1 <b>12-3</b> 0	4 5 <b>48</b>	11	54	8	11	4 2	200
VIRGINIA TEC Player	H (15-1 FG	1 <b>3, 4</b> -9 3FG	9) FT	0-D	Reh ∣	PF P	ts	Δ	TO	RIk	Stl	Min	VIRGINIA (21-	7. 8-6)										
Raines (F) Finney-Smith (F) Hudson (G) Green (G) Eddie (G) Brown Rankin Barksdale	3-6 2-6 2-6 6-10 1-2 1-5 2-3 1-2	0-0 2-4 1-2 2-3 1-2 0-2 2-3 0-0	0-0 2-2 4-5 5-8 0-0 2-4 2-2 0-0	0-2 1-3 0-4 0-2 1-3 0-0 0-1 1-0 2-1	2 4 4 2 4 0 1 1 3	4 2 0	6 8 9 19 3 4 8	0 3 2 0 0 2	2 2 1 0 2 2 2 0	0 0 0 0 1 0 0	1 1 1 0 0 1 0	28 28 31 33 27 19 22 12	Player Scott (F) Ak. Mitchell (F) Evans (G) Harris (G) Zeglinski (G) Jesperson Brogdon Atkins	FG 3-13 0-2 6-13 5-10 4-12 1-5 1-4 1-1	0-2 0-0 0-1 2-5 3-10 1-3 0-2 0-0	0-0 0-0 1-3 0-1 0-0 0-0 2-2 0-0	0-D 0-7 0-1 1-4 2-3 0-3 0-0 1-1 1-5	7 1 5 5 3 0 2 6	PF F 4 4 2 0 0 0 3 1 1 3	6 0 13 12 11 3 4 2	0 0 3 3 1 0 0	1 0 0 1 0	Blk Stl 2 0 0 0 1 2 3 0 1 0 0 0 0 0 0 1 1 1	Min  22 17 35 28 36 19 25 18
TOTALS	18-40 .450	8-16 .500	15-21 .714			15 5	59	8	11	1	4	200	TOTALS	21-60 .350		3-6 .500	0-0 <b>5-24</b>	0	17				7 3	200
VIRGINIA VIRGINIA TECH	32 35	29 24	61 59	Officia Techn Atten	icals:	Jim B none 9,656		rian	Dors	ey, S	ean H	ull	NORTH CAROLINA VIRGINIA		28 21	54 51		ials: nicals: ndance:	none	e	r, Joe	Linds	say, Dwa	/ne Gladden



#22 FLORIDA ST. 63 #24 VIRGINIA 60 March 1, 2012

John Paul Jones Arena • Charlottesville, Va.

<b>FLORIDA</b>	STATE	(20-9,	11-4)
----------------	-------	--------	-------

Player	FG	3FG	FT	0-D	Reb	PF	Pts	Α	T0	BII	( Stl	Min
James (F)	3-5	0-0	1-1	2-4	6	1	7	2	1	0	0	27
Gibson (C)	5-7	0-0	2-3	0-5	5	3	12	0	5	0	1	29
Loucks (G)	0-3	0-1	1-2	0-1	1	1	1	4	3	0	2	25
Dulkys (G)	1-4	1-3	2-2	1-4	5	1	5	1	2	2	2	23
Snaer (G)	5-11	0-3	2-2	3-1	4	0	12	1	0	0	2	33
White	1-2	1-1	1-2	0-1	1	5	4	0	1	0	0	11
Peterson	2-2	0-0	0-0	0-0	0	2	4	1	1	0	0	15
Space	0-0	0-0	0-0	0-0	0	0	0	0	0	0	0	1
Miller	6-10	5-8	1-1	0-3	3	1	18	2	2	0	2	28
Kreft	0-1	0-0	0-0	0-0	0	2	0	0	3	0	0	8
				1-1	2							
TOTALS	23-45 .511	7-16 .438	10-13 .769	7-20	27	16	63	11	18	2	9	200

VIRGINIA (21-8, 8-7)

VIII OII VIIA (Z I	-0, 0-7											
Player	FG	3FG	FT	0-D	Reb	PF	Pts	A	T0	BII	k Stl	Min
Scott (F)	9-15	0-0	10-11	3-7	10	1	28	1	3	1	1	38
Ak. Mitchell (F)	1-2	0-0	1-2	1-1	2	3	3	2	1	0	1	29
Evans (G)	4-8	0-0	2-3	0-1	1	2	10	4	1	0	0	37
Harris (G)	2-8	2-3	3-4	1-0	1	3	9	5	5	1	1	35
Zeglinski (G)	3-8	2-6	0-0	0-1	1	1	8	1	4	1	3	39
Jesperson	0-0	0-0	0-0	0-1	1	3	0	0	1	0	1	9
Atkins	1-3	0-0	0-0	0-1	1	4	2	0	0	0	1	13
				1-3	4							
TOTALS	20-44	4-9	16-20	6-15	21	17	60	13	15	3	8	200
	.455	.444	.800									

FLORIDA STATE	29	34	63
VIRGINIA	20	40	60

Officials: Les Jones, Roger Ayers, Mike Eades Technicals: James (ejection) 11,807

#24 VIRGINIA MARYLAND 75 72 OT March 4, 2012

Comcast Center • College Park, Md.

<b>VIRGINIA</b>	/22-2	0-71
VIKGIIVIA	(22-0,	9-//

Player	FG	3FG	FT	0-D	Reb	PF	Pts	Α	TO	BII	Stl	Min
Scott (F)	11-20	0-1	13-18	1-10	11	2	35	2	3	1	0	44
Ak. Mitchell (F)	2-2	0-0	3-6	2-2	4	5	7	0	1	0	0	18
Evans (G)	3-8	0-1	0-2	0-2	2	0	6	6	2	0	4	42
Harris (G)	2-7	1-1	2-2	2-4	6	5	7	2	0	1	0	37
Zeglinski (G)	6-14	4-9	4-6	0-6	6	3	20	2	4	0	1	44
Browman	0-0	0-0	0-0	0-0	0	0	0	0	0	0	0	0+
Jesperson	0-1	0-1	0-0	0-2	2	0	0	1	0	0	0	18
Atkins	0-1	0-0	0-0	0-3	3	5	0	0	2	0	0	22
				2-0	2							
TOTALS	24-53	5-13	22-34	7-29	36	20	75	13	12	2	5	225
	.453	.385	.647									

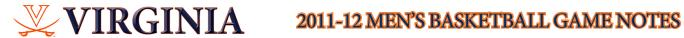
#### MARYLAND (16-14, 6-10)

Player	FG	3FG [°]	FT	0-D	Reb	PF	Pts	Α	T0	BII	Stl	Min
Mosley (F)	6-15	1-4	4-5	3-7	10	2	17	4	1	0	0	44
Padgett (F)	3-5	0-0	3-10	1-6	7	4	9	0	2	0	0	32
Weijs (C)	1-2	0-0	0-0	0-0	0	1	2	1	0	0	0	8
Faust (G)	4-7	2-3	3-4	0-3	3	4	13	0	6	0	2	39
Stoglin (G)	8-24	5-9	4-5	1-2	3	0	25	2	1	0	3	37
Parker	0-1	0-1	0-0	0-1	1	2	0	1	0	0	2	18
Dillard	0-0	0-0	0-0	0-0	0	0	0	0	0	0	0	0+
Auslander	0-0	0-0	0-0	0-1	1	3	0	0	1	0	0	2
Thomas	0-1	0-0	0-0	0-0	0	0	0	1	0	1	0	5
Len	3-5	0-0	0-0	2-4	6	4	6	1	0	2	0	34
Pankey	0-2	0-0	0-2	2-0	2	1	0	0	1	0	0	6
•				4-2	6							
TOTALS	25-62 .403	8-17 . <i>471</i>	14-26 .538	13-26	39	21	72	10	12	3	7	225

VIRGINIA	31 30 14	75
MARYLAND	22 39 11	72

Officials: Karl Hess, Sean Hull, Michael Stephens Technicals: Md coach Turgeon

Attendance: 16,497



### VIRGINIA TEAM AND INDIVIDUAL HIGHS FOR THE 2011-12 SEASON

Team			Individual		
Points:	86	vs. Longwood	Points:	35	Mike Scott at Maryland ²
FG Att:	61	at Duke (24-61)	FG Att:	20	Mike Scott on three occasions
FG Made:	30	vs. Md-Eastern Shore (30-60)	FG Made:	12	Mike Scott at Seattle (12-14)
FG %:	60.5	vs. George Mason (26-43)	FG %:*	100.0	Mike Scott vs. Wake Forest (9-9)
3-FG Att:	25	vs. Michigan (9-25)	3-FG Att:	10	Sammy Zeglinski vs. Michigan (3-10)
					Sammy Zeglinski vs. North Carolina ² (3-10)
3-FG Made:	9	vs. Michigan (9-25)	3-FG Made:	5	Joe Harris (5-6) vs. Clemson ¹
3-FG %:	60.0	at LSU (6-10)	3-FG%: **	83.3	Joe Harris (5-6) vs. Clemson ¹
		vs. Maryland¹ (6-10)			
FT Att:	38	at Seattle (27-38)	FT Att:	18	Mike Scott (13-18) at Maryland ²
FT Made:	27	at Seattle (27-38)	FT Made:	13	Mike Scott (13-18) at Maryland ²
FT %:	100.0	3 times - best vs. Winthrop (19-19)	FT %:*	100.0	Mike Scott (7-7) at Oregon
Rebounds:	45	at Georgia Tech	Rebounds:	15	Mike Scott vs. South Carolina State
Assists:	22	vs. Md-Eastern Shore	Assists:	7	Sammy Zeglinski vs. Longwood
Turnovers:	20	at Florida State ¹	Turnovers:	7	Mike Scott at Florida State ¹
Blocks:	7	on three occasions	Blocks:	4	Assane Sene vs. Drexel
					Assane Sene vs. George Mason
Steals:	12	at LSU	Steals:	4	on five occasions
Fouls:	21	vs. Drake			

### **OPPONENT TEAM AND INDIVIDUAL HIGHS FOR THE 2011-12 SEASON**

Team Points: FG Att: FG Made: FG%:	77 68 29 52.2	by Seattle by UNC¹ (24-68) by Seattle (29-63) by Duke (24-46)	Individual Points: FG Att: FG Made: FG%:*	29 24 12 83.3	Aaron Broussard (Seattle) Terrell Stoglin (8-24, Maryland²) Aaron Broussard (12-17, Seattle) Mason Plumlee (5-6, Duke)
3-FG Att:	22	by Michigan (10-22) by Seattle (8-22)	3-FG Att:	11	Okaro White (5-6, Florida State¹) Sterling Carter (4-11, Seattle)
3-FG Made:	10	by Michigan (10-22)	3-FG Made:	5	lan Miller (5-8, Florida State ² ) Terrell Stoglin (5-9, Maryland ² )
3-FG %:	50.0	by Virginia Tech ² (8-16)	3-FG%:**	80.0	Tanner Smith (4-5, Clemson ¹ )
FT Att:	27	by UNC1 (21-27)	FT Att:	12	CJ Leslie (7-12, NC State)
FT Made:	21	by UNC1 (21-27)	FT Made:	8	Travis McKie (8-11, Wake)
FT %:	88.9	by Md-Eastern Shore (8-9)	FT %:*	100.0	Ben Simons (6-6, Drake)
					Tyler Zeller (6-6, UNC2)
Rebounds:	52	by UNC ¹	Rebounds:	18	Richard Howell (NC State)
Assists:	14	by UNC ¹	Assists:	6	on three occasions
Turnovers:	21	byTCU	Turnovers:	6	Nick Faust (Maryland ² )
Blocks:	6	on four occasions	Blocks:	5	Robert Nwankwo (Towson)
Steals:	14	by Clemson ²	Steals:	5	Allen Tate (Seattle)
Fouls:	29	by Seattle			

### **VIRGINIA AND OPPONENT TEAM LOWS FOR THE 2011-12 SEASON**

Virginia Points: FG Att:	45 38	vs. Virginia Tech¹ vs. Drake (20-38)	Opponent Points: FG Att:	35 40	by Drexel by George Mason (19-40) by Virginia Tech² (18-40)
FG Made: FG %: 3-FG Att: 3-FG Made:	14 32.6 5 0	vs. Drexel (14-39) vs. Virginia Tech¹ (15-46) vs. Drake (0-5) vs. Drake (0-5)	FG Made: FG %: 3-FG Att: 3-FG Made:	13 25.5 8 1	by South Carolina State (13-51) by South Carolina State (13-51) by George Mason (2-8) by Georgia Tech (1-15) by North Carolina¹ (1-10)
3-FG%: FT Att: FT Made: FT %: Rebounds: Assists: Turnovers: Blocks: Steals: Fouls:	0.0 1 1 50.0 21 4 4 0 2	vs. Drake (0-5) at Clemson² (1-1) at Clemson² (1-1) 3 times - most attempts - at Va Tech² (5-10) vs. Florida State² vs. Virginia Tech¹ vs. North Carolina² at Oregon, at LSU vs. Winthrop, at Oregon vs. Md-Eastern Shore	3-FG %: FT Att: FT Made: FT %: Rebounds: Assists: Turnovers: Blocks: Steals: Fouls:	6.7 6 4 35.7 19 3 4 0 2	by Georgia Tech (1-15) by Drexel (4-6) on three occasions by Oregon (5-14) by Clemson ¹ by Green Bay, Maryland ¹ by Clemson ¹ on three occasions by Towson, UNC ² by Wake Forest

^{*-}min 5 made **-min 3 attempts



### THE CAVALIERS' RECORD IN 2011-12 WHEN UVa:

leads at halftime1	6-2
trails at halftime	
tied at halftime	
goes into overtime	
leads by 10 or more points	9-1
trails by 10 or more points	
shoots 50% or better	0-1
shoots less than 50%	
shoots less than 45%	
shoots less than 40%	
opponent shoots 50% or better	
opponent shoots less than 50%2	
opponent shoots less than 45%1	
opponent shoots less than 40%1	
has higher FG% than opponent	
has lower FG% than opponent	
has same FG% as opponent	
outrebounds its opponent1	
is outrebounded by opponent	
has same rebounds as opponent	0-5 0 0
has more offensive rebounds than opponent	
has fewer offensive rebounds than opponent	
has same offensive rebounds as opponent	
has fewer turnovers than opponent	
has more turnovers than opponent	
has same turnovers as opponent	
has fewer than 10 turnovers	
opponent has fewer than 10 turnovers	
shoots more FTs than opponent	
shoots fewer FTs than opponent	
shoots the same FTs as opponent	2-0
has game decided by 10 points or less	9-6
has game decided by 5 points or less	6-6
scores <60 points	
scores 60-69 points1	
scores 70-79 points	
scores 80-89 points	
scores 90+ points	
allows <60 points	
allows 60-69 points	
allows 70-79 points	
allows 80-89 points	
allows 90+ points	
wins the tip 1	
loses the tip1	2-6

### **VIRGINIA IN ITS 22 WINS:**

UVa's FG percentage	48.3 (522-1081)
UVa's FT percentage	72.6 (305-420)
UVa's 3FG percentage	37.8 (118-312)
UVa's offensive rebounds/game	8.0 (177)
UVa's rebounds/game	33.7 (741)
UVa's rebound margin/game	+5.8 (33.7-27.9)
UVa's assists/game	13.1 (289)
UVa's turnovers/game	10.6 (234)
UVa's points/game	66.7 (1467)
Opponent's FG percentage	37.4 (410-1095)
Opponent's points/game	51.2 (1127)
Opponent's turnovers/game	12.7 (280)
Opponent's FT attempts/game	14.8 (325)

### **VIRGINIA IN ITS 8 LOSSES:**

UVa's FG percentage	40.0 (158-395)
UVa's FT percentage	70.4 (76-108)
UVa's 3FG percentage	25.2 (32-127)
UVa's offensive rebounds /game	8.0 (64)
UVa's rebounds/game	28.9 (231)
UVa's rebound margin/game	4.2 (28.9-33.1)
UVa's assists/game	10.4 (83)
UVa's turnovers/game	13.6 (109)
UVa's points/game	53.0 (424)
Opponent's FG percentage	43.7 (171-391)
Opponent's 3FG percentage	
Opponent's points./game	58.8 (470)
Opponent's turnovers/game	13.8 (110)
Opponent's FT attempts/game	16.9 (135)

## **ADDITIONAL TEAM INFORMATION ...** Largest halftime lead:

Largest halftime deficit:

Largest halftime deficit overcome in a victory:

Largest halftime lead surrendered in a loss:

Largest deficit overcome in a victory:

Largest lead surrendered in a loss:

Largest deficit at any time:

Largest lead at any time:

Most consecutive points scored:

Most consecutive points allowed:

21 vs. Wake Forest (40-19)

9 vs. Florida State² (20-29)

4 vs. Clemson¹ (26-30)

4 at Duke (32-28), vs. North Carolina² (30-26) 9 at Virginia Tech² (trailed 22-31 @ 3:29, 1st Half)

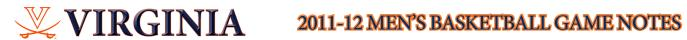
11 vs. Florida State² (led 58-47 @ 4:33, 2nd Half)

18 at North Carolina (52-70, final score)

40 vs. South Carolina State (led 75-35 @ 0:47, 2nd Half)

24 vs. South Carolina State

14 vs. TCU



### **VIRGINIA'S LEADING PERFORMERS IN 2011-12...**

OPPONENT	SCORE	POINTS	REBOUNDS	ASSISTS
South Carolina State	W 75-38	KT Harrell (13)	Mike Scott (15)	Malcolm Brogdon (4)
		Joe Harris (13)	, ,	Joe Harris (4)
Winthrop	W 69-48	Mike Scott (18)	Mike Scott (8)	KT Harrell (4)
vs. TCU	L 55-57	Joe Harris (13)	Mike Scott (8)	Jontel Evans (3)
		Mike Scott (13)	` '	Joe Harris (3)
vs. Drexel	W 49-35	Mike Scott (21)	Mike Scott (10)	Three tied (2)
vs. Drake	W 60-52	Joe Harris (18)	Mike Scott (9)	Three tied (2)
Green Bay	W 68-42	Mike Scott (15)	Mike Scott (10)	Jontel Evans (5)
#14 Michigan	W 70-58	Mike Scott (18)	Mike Scott (11)	Sammy Zeglinski (6)
J		Joe Harris (18)		
Longwood	W 86-53	Mike Scott (20)	Mike Scott (9) Akil Mitchell (9)	Sammy Zeglinski (7)
George Mason	W 68-48	Sammy Zeglinski (18)	Assane Sene (5)	Jontel Evans (4)
deorge mason	W 00 10	Sammy Zeginiski (10)	Akil Mitchell (5)	Joiner Evans (1)
at Oregon	W 67-54	Mike Scott (17)	Mike Scott (13)	Jontel Evans (5)
at Seattle	W 83-77	Mike Scott (33)	Mike Scott (14)	Malcolm Brogdon (3)
				Sammy Zeglinski (3)
Md-Eastern Shore	W 69-42	Mike Scott (17)	Akil Mitchell (9)	Sammy Zeglinski (6)
Towson	W 57-50	Sammy Zeglinski (20)	Joe Harris (7)	Jontel Evans (5)
at LSU	W 57-52	Sammy Zeglinski (17)	Mike Scott (9)	Jontel Evans (5)
Miami	W 52-51	Mike Scott (23)	Mike Scott (8)	Jontel Evans (4)
at #8 Duke	L 58-61	Mike Scott (23)	Mike Scott (9)	Jontel Evans (6)
at Georgia Tech	W 70-38	Mike Scott (18)	Mike Scott (7)	Jontel Evans (5)
J			Akil Mitchell (7)	
Virginia Tech	L 45-47	Three tied (10)	Joe Harris (7)	Four tied (1)
			Sammy Zeglinski (7)	
Boston College	W 66-49	Mike Scott (18)	Malcolm Brogdon (7)	Jontel Evans (6)
at NC State	W 61-60	Mike Scott (18)	Mike Scott (5)	Sammy Zeglinski (3)
			Joe Harris (5)	•
Clemson	W 65-61	Mike Scott (23)	Mike Scott (10)	Jontel Evans (6)
at #21 Florida State	L 55-58	Mike Scott (16)	Mike Scott (11)	Jontel Evans (5)
		Joe Harris (16)		
Wake Forest	W 68-44	Mike Scott (19)	Akil Mitchell (6)	Three tied (4)
at #5 North Carolina	L 52-70	Mike Scott (18)	Mike Scott (6)	Jontel Evans (5)
			Sammy Zeglinski (6)	
at Clemson	L 48-60	Jontel Evans (17)	Mike Scott (8)	Sammy Zeglinski (6)
Maryland	W 71-44	Mike Scott (25)	Akil Mitchell (10)	Jontel Evans (4)
at Virginia Tech	W 61-59	Mike Scott (20)	Mike Scott (9)	Jontel Evans (5)
#7 North Carolina	L 51-54	Jontel Evans (13)	Mike Scott (7)	Jontel Evans (3)
				Joe Harris (3)
#22 Florida State	L 60-63	Mike Scott (28)	Mike Scott (10)	Joe Harris (5)
at Maryland	W 75-72 ot	Mike Scott (35)	Mike Scott (11)	Jontel Evans (6)
•				

### **LED VIRGINIA IN...**

SCORING						
	'12	'11	'10	<b>'09</b>	'08	Career
Scott	23	4	9	2	-	38
Harris	6	6				12
Zeglinski	3	2	1	1	-	7
Harrell	1	5				6
Evans	3	-				3
Sene	-	2	-	-		2

REBOUNDING									
	'12	'11	'10	<b>'09</b>	<b>'08</b>	Career			
Scott	23	9	20	13	8	73			
Sene	1	12	3	5		21			
Harris	3	6				9			
Zeglinski	2	-	6	1	-	9			
Akil Mitchell	6	2				8			
Brogdon	1					1			
Harrell	-	1				1			
Evans	-	-	1			1			

'12	'11	'10	<b>'09</b>	'08	Career
19	19	7			45
8	11	11	13	-	43
6	2				8
2	-	2	3	-	7
4					4
3	1				4
1	1				2
	19 8 6 2 4 3	19 19 8 11 6 2 2 - 4 3 1	19 19 7 8 11 11 6 2 2 - 2 4 - 3	19 19 7 8 11 11 13 6 2 2 - 2 3 4 3 1	8 11 11 13 - 6 2 2 - 2 3 - 4 3 1



### **TEAM STAT BREAKDOWN...**

Stat	Overall	ACC	Non-Conf	Home	Road/Neut	Wins	Losses	Last 3	Last 5
Scoring	63.0	59.9	66.6	65.0	60.8	66.7	53.0	62.0	63.6
Орр	53.2	55.7	50.4	49.5	57.5	51.2	58.8	63.0	58.4
FG%	.461	.452	.471	.465	.456	.483	.400	.414	.458
Орр	.391	.398	.382	.373	.410	.374	.437	.411	.388
3FG%	.342	.323	.362	.354	.326	.378	.252	.333	.386
Орр	.294	.316	.268	.306	.279	.288	.310	.362	.390
3s/Game	5.0	4.6	5.4	5.4	4.5	5.4	4.0	5.0	5.4
Орр	4.7	5.0	4.3	4.9	4.4	4.8	4.4	5.7	6.4
FT%	.722	.707	.732	.718	.726	.726	.704	.683	.694
Орр	.641	.646	.635	.656	.629	.622	.689	.677	.667
FTs/Game	12.7	9.5	16.4	12.6	12.9	13.9	9.5	13.7	11.8
Орр	9.8	10.9	8.6	8.8	11.0	9.2	11.6	14.0	13.2
FTA/Game	17.6	13.4	22.4	17.5	17.7	19.1	13.5	20.0	17.0
Орр	15.3	16.9	13.5	13.4	17.5	14.8	16.9	20.7	19.8
Rebs	32.4	31.1	33.9	33.7	30.9	33.7	28.9	28.7	29.2
Орр	29.3	31.3	27.1	28.0	30.8	27.9	33.1	38.0	34.0
Off Rebs	8.0	7.3	8.9	8.4	7.6	8.0	8.0	6.0	5.4
Орр	8.4	9.1	7.5	6.8	10.2	8.0	9.3	10.7	9.6
Asst/Game	12.4	11.9	13.0	13.3	11.4	13.1	10.4	11.0	11.2
Орр	8.0	9.1	6.9	6.9	9.4	7.2	10.3	9.7	8.0
TO/Game	11.4	10.9	12.0	10.1	13.0	10.6	13.6	10.3	10.0
Орр	13.0	12.0	14.1	13.5	12.4	12.7	13.8	13.7	13.4
Asst/TO	1.08	1.09	1.08	1.32	0.88	1.24	0.76	1.06	1.12
Орр	0.62	0.76	0.48	0.51	0.75	0.57	0.75	0.71	0.60
Blk/Game	2.8	2.7	3.0	3.7	1.9	3.0	2.4	4.0	3.4
Орр	2.4	2.8	2.0	2.1	2.8	2.1	3.4	3.0	2.0
Stl/Game	6.5	5.9	7.1	6.9	6.0	6.8	5.6	5.3	6.2
Орр	5.9	6.1	5.7	5.1	6.9	5.7	6.6	6.0	5.2

<u>SPEC</u>	ALTY STATS	<u>5</u>						
VIRGIN	IA .			OPPONI	ENT			
Points in	the Paint			Points in	the Paint			
	High	Low	Average		High	Low	Average	
All:	40 (Longwood)	8 (Towson)	24.0	All:	40 (UNC1)	12 (twice)	22.3	
ACC:	30 (twice)	14 (Md¹)	22.8	ACC:	40 (UNC1)	12 (twice)	22.5	
Points O	ff Turnovers			Points O	ff Turnovers			
	High	Low	Average		High	Low	Average	
All:	27 (twice)	4 (Ga Tech)	14.2	All:	22 (FSU1)	1 (UNC ² )	10.1	
ACC:	27 (FSU ² )	4 (Ga Tech)	13.5	ACC:	22 (FSU¹)	1 (UNC²)	10.1	
2nd Cha	nce Points			2nd Cha	nce Points			
	High	Low	Average		High	Low	Average	
All:	18 (Duke)	3 (Md ² )	9.3	All:	23 (UNC1)	0 (3 times)	7.5	
ACC:	18 (Duke)	3 (Md ² )	7.9	ACC:	23 (UNC¹)	0 (twice)	8.2	
Fast Brea	ak Points			Fast Brea	ık Points			
	High	Low	Average		High	Low	Average	
All:	14 (twice)	0 (4 times)	4.8	All:	10 (Clem²)	0 (7 times)	3.0	
ACC:	8 (twice)	0 (twice)	3.9	ACC:	10 (Clem²)	0 (3 times)	3.3	
Bench P	<u>oints</u>			Bench Po	<u>oints</u>			
	High	Low	Average		High	Low	Average	
All:	33 (UMES)	0 (Md ² )	13.0	All:	29 (Oregon)	2 (3 times)	12.7	
ACC:	22 (Md1)	$0 (Md^2)$	9.8	ACC:	26 (FSU ² )	2 (NCSU)	13.2	

## 2011-12 Virginia Basketball Virginia Season Schedule/Results & Leaders (as of Mar 04, 2012) All games

RECORD:	OVERALL	HOME	AWAY	NEUTRAL
ALL GAMES	22-8	13-3	7-4	2-1
CONFERENCE	9-7	5-3	4-4	0-0
NON-CONFERENCE	13-1	8-0	3-0	2-1

Date	Opponent		Score		Att.	High Points	High Rebounds
11/13/11	SOUTH CAROLINA STATE	W	75-38		8954	(13)Joe Harris	(15)Mike Scott
						(13)KT Harrell	• •
11/15/11	WINTHROP	W	69-48		7983	(18)Mike Scott	(8)Mike Scott
11/18/11	#vs TCU		55-57	L		(13)Mike Scott	(8)Mike Scott
						(13)Joe Harris	
11/19/11	#vs Drexel	W	49-35			(21)Mike Scott	(10)Mike Scott
11/21/11	#vs Drake	W	60-52		2322	(18)Joe Harris	(9)Mike Scott
11/25/11	GREEN BAY	W	68-42		9113	(15)Mike Scott	(10)Mike Scott
11/29/11	MICHIGAN	W	70-58		10564	(18)Mike Scott	(11)Mike Scott
						(18)Joe Harris	
12/03/11	LONGWOOD	W	86-53		8352	(20)Mike Scott	(9)Mike Scott
							(9)Akil Mitchell
12/06/11	GEORGE MASON	W	68-48		8954	(18)Sammy Zeglinski	(5)Assane Sene
							(5)Akil Mitchell
12/18/11	at Oregon	W	67-54		8750	(17)Mike Scott	(13)Mike Scott
12/21/11	at Seattle University	W	83-77		3541	(33)Mike Scott	(14)Mike Scott
12/27/11	MD-EASTERN SHORE	W	69-42		8661	(17)Mike Scott	(9)Akil Mitchell
12/30/11	TOWSON	W	57-50		8751	(20)Sammy Zeglinski	(7)Joe Harris
01/02/12	at LSU	W	57-52		8810	(17)Sammy Zeglinski	(9)Mike Scott
01/07/12	*MIAMI	W	52-51		11283	(23)Mike Scott	(8)Mike Scott
01-12-12	*at Duke		58-61	L	9314	(23)Mike Scott	(9)Mike Scott
1/19/12	*at Georgia Tech	W	70-38		5885	(18)Mike Scott	(7)Mike Scott
							(7)Akil Mitchell
01/22/12	*VIRGINIA TECH		45-47	L	14021	(10)Jontel Evans	(7)Sammy Zeglinski
						(10)Joe Harris	(7)Joe Harris
						(10)Mike Scott	
01/26/12	*BOSTON COLLEGE	W	66-49		9827	(18)Mike Scott	(7)Malcolm Brogdon
01/28/12	*at NC State	W	61-60		17027	(18)Mike Scott	(5)Joe Harris
							(5)Mike Scott
01/31/12	*CLEMSON	W	65-61			(23)Mike Scott	(10)Mike Scott
02/04/12	*at Florida State		55-58	L	11757	(16)Mike Scott	(11)Mike Scott
						(16)Joe Harris	
02/08/12	*WAKE FOREST	W	68-44		10786	(19)Mike Scott	(6)Akil Mitchell
02/11/12	*at North Carolina		52-70	L	20496	(18)Mike Scott	(6)Sammy Zeglinski
							(6)Mike Scott
2/14/12	*at Clemson		48-60	L		(17)Jontel Evans	(8)Mike Scott
02/18/12	*MARYLAND	W	71-44			(25)Mike Scott	(10)Akil Mitchell
02/21/12	*at Virginia Tech	W	61-59			(20)Mike Scott	(9)Mike Scott
02/25/12	*NORTH CAROLINA		51-54	L		(13)Jontel Evans	(7)Mike Scott
03/01/12	*FLORIDA STATE		60-63	L	11807	(28)Mike Scott	(10)Mike Scott
03/04/12	*at Maryland	Wot	75-72		16497	(35)Mike Scott	(11)Mike Scott

^{* =} Conference game # - Paradise Jam (St. Thomas, USVI)

Attendance Summary	Games	Attend	Avg/Game
Home	16	168349	10522
Away	11	121733	11067
Neutral	3	2322	774
Total	30	292404	9747

### 2011-12 Virginia Basketball Virginia Points-Rebounds-Assists (as of Mar 04, 2012) All games

					· · · · · · · · · · · · · · · · · · ·					
				00	01	02	05	11	12	13
Opponent	Date	Score		BROWMAN,DO	<b>EVANS,JONT</b>	JESPERSON,	SENE, ASSAN	VOZENILEK,	HARRIS, JOE	ZEGLINSK
SOUTH CAROLINA STATE	11/13/11	75-38	W	3-1-0	8-3-3	DNP	7-5-0	0-0-0	13-6-4	DNP
WINTHROP	11/15/11	69-48	W	0-0-0	17-2-1	DNP	10-3-0	DNP	6-2-2	DNP
vs TCU	11/18/11	55-57	L	DNP	3-2-3	DNP	5-4-0	DNP	13-6-3	6-0-1
vs Drexel	11/19/11	49-35	W	DNP	0-2-2	DNP	4-5-1	DNP	12-1-1	8-5-0
vs Drake	11/21/11	60-52	W	DNP	1-0-1	DNP	7-1-0	DNP	18-1-2	4-3-1
GREEN BAY	11/25/11	68-42	W	0-0-0	7-0-5	DNP	8-4-0	1-0-0	8-6-1	2-1-1
MICHIGAN	11/29/11	70-58	W	DNP	7-2-4	DNP	0-4-1	DNP	18-7-0	11-1-6
LONGWOOD	12/03/11	86-53	W	2-0-1	4-1-4	DNP	9-5-0	0-0-0	13-1-1	14-5-7
GEORGE MASON	12/06/11	68-48	W	DNP	11-3-4	DNP	5-5-1	DNP	11-4-2	18-2-1
at Oregon	12/18/11	67-54	W	DNP	12-4-5	DNP	4-5-1	DNP	15-5-0	9-3-4
at Seattle University	12/21/11	83-77	W	DNP	8-2-2	DNP	3-3-0	DNP	14-1-2	11-3-3
MD-EASTERN SHORE	12/27/11	69-42	W	3-0-0	2-2-4	5-0-0	4-3-1	0-0-0	10-2-3	3-2-6
TOWSON	12/30/11	57-50	W	DNP	0-0-5	0-0-0	3-5-0	DNP	17-7-0	20-5-2
at LSU	01/02/12	57-52	W	DNP	4-2-5	0-0-0	4-2-1	DNP	14-5-2	17-2-1
MIAMI	01/07/12	52-51	W	DNP	6-2-4	2-0-0	3-2-0	DNP	3-2-0	6-2-2
at Duke	01-12-12	58-61	L	DNP	0-1-6	2-0-0	6-4-0	DNP	14-5-2	0-3-5
at Georgia Tech	1/19/12	70-38	W	1-3-1	6-5-5	6-2-0	2-3-0	0-0-0	16-5-3	10-3-1
VIRGINIA TECH	01/22/12	45-47	L	DNP	10-2-0	0-0-0	DNP	DNP	10-7-1	5-7-1
BOSTON COLLEGE	01/26/12	66-49	W	0-0-0	10-1-6	0-1-0	DNP	DNP	8-5-1	8-3-2
at NC State	01/28/12	61-60	W	DNP	5-2-1	0-1-1	DNP	DNP	12-5-1	12-4-3
CLEMSON	01/31/12	65-61	W	DNP	4-3-6	0-0-0	DNP	DNP	19-3-3	5-4-4
at Florida State	02/04/12	55-58	L	DNP	8-1-5	0-0-0	DNP	DNP	16-5-2	5-2-3
WAKE FOREST	02/08/12	68-44	W	0-0-1	10-4-4	0-3-0	DNP	0-0-0	11-3-2	4-4-4
at North Carolina	02/11/12	52-70	L	DNP	12-1-5	0-0-0	DNP	DNP	8-5-2	3-6-1
at Clemson	2/14/12	48-60	L	DNP	17-4-3	0-0-0	DNP	DNP	2-2-0	3-4-6
MARYLAND	02/18/12	71-44	W	3-0-2	4-0-4	3-3-0	DNP	0-0-0	6-4-0	11-4-1
at Virginia Tech	02/21/12	61-59	W	DNP	13-1-5	7-3-3	DNP	DNP	2-1-3	13-6-3
NORTH CAROLINA	02/25/12	51-54	L	DNP	13-5-3	3-0-0	DNP	DNP	12-5-3	11-3-1
FLORIDA STATE	03/01/12	60-63	L	DNP	10-1-4	0-1-0	DNP	DNP	9-1-5	8-1-1
at Maryland	03/04/12	75-72	W	0-0-0	6-2-6	0-2-1	DNP	DNP	7-6-2	20-6-2
Opponent	Date	Score		21 MITCHELL,A	22 BROGDON,MA	23 SCOTT,MIKE	25 MITCHELL,A	30 ROGERS,THO	32 ATKINS,DAR	
			14/						DNP	
SOUTH CAROLINA STATE	11/13/11	75-38	W	0-0-0	9-2-4 8-3-3	8-15-2	8-2-0 2-7-3	0-0-1		
WINTHROP	11/15/11	69-48	W	DNP	8-3-3 4 1 0	18-8-0	2-7-3	DNP	DNP	
vs TCU	11/18/11 11/19/11	55-57 49-35	L	DNP DNP	6-1-0 2-3-0	13-8-2 21-10-2	0-2-1 0-0-2	DNP DNP	DNP DNP	
vs Drexel			W		Z-3-U		U-U-Z		DNP	
vs Drake	11/21/11 11/25/11	60-52	W	DNP DNP	8-5-2 2-4-3	14-9-2 15-10-0	6-3-0 8-5-0	DNP	2-3-0	
GREEN BAY		68-42	W				8-5-0 0-2-1	0-1-0 DND		
MICHIGAN	11/29/11 12/03/11	70-58 86-53	W	DNP	16-5-1 6-3-2	18-11-3 20-9-4	0-2-1 5-9-0	DNP	0-1-0 8-5-0	
LONGWOOD			W	0-0-0	6-3-2 7-1-0			0-0-0		
GEORGE MASON	12/06/11	68-48	W	DNP	/-I-U	11-2-1	4-5-1	DNP	0-0-0	
at Oregon	12/18/11	67-54	W	DNP	9-6-1	17-13-1	1-1-0	DNP	0-1-0	
at Seattle University	12/21/11	83-77	W	DNP	10-0-3	33-14-2	1-0-0	DNP	3-3-0	
MD-EASTERN SHÖRE TOWSON	12/27/11	69-42	W	DNP	3-4-4	17-6-2 7-2-1	9-9-1 1-3-0	0-0-0	13-7-1	
	12/30/11 01/02/12	57-50	W	DNP DNP	9-5-1 2-2-0			DNP	0-2-0	
at LSU		57-52	W			12-9-2	4-2-0	DNP	0-1-0 4-3-0	
MIAMI at Duko	01/07/12 01-12-12	52-51	W	DNP	5-4-2	23-8-1 23-9-1	0-7-1	DNP		
at Duke at Georgia Tech		58-61	L	DNP	5-2-0		6-6-2	DNP	2-4-0	
	1/19/12	70-38	W	DNP	3-3-1	18-7-2	4-7-0	0-1-0	4-2-1	
VIRGINÎA TECH	01/22/12	45-47	L	DNP	8-2-1	10-6-0	2-1-1	DNP	0-4-0	
BOSTON COLLEGE	01/26/12	66-49	W	DNP	6-7-3	18-4-2	10-5-2	DNP	6-3-0	
at NC State	01/28/12	61-60	W	DNP	7-1-0	18-5-1	4-1-1	DNP	3-1-0	
CLEMSON at Florida State	01/31/12	65-61	W	DNP	2-2-1	23-10-0	8-7-1	DNP	4-2-0	
at Florida State	02/04/12	55-58	L	DNP	10-1-0	16-11-0	0-3-1	DNP	0-0-0	
WAKE FOREST at North Carolina	02/08/12 02/11/12	68-44 52-70	W	0-0-0 DNP	10-1-2 6-4-0	19-5-1 18-6-0	10-6-4 3-5-1	0-0-0 DNP	4-4-1 2-4-0	
aciyotti Carollia	02/11/1/	52-70	- 1	DINE	0-4-0	10-0-U	3-D-T	DINE	Z-4-U	

DNP

DNP

0-1-0

DNP

DNP

DNP

DNP

2-4-0

0-0-0

2-1-0

0-1-0

2-6-0 2-1-0

0-3-0

3-5-1

4-6-0

3-10-0

4-3-0

0-1-0

3-2-2

7-4-0

02/11/12

2/14/12

02/18/12

02/21/12

02/25/12

03/01/12

03/04/12

at North Carolina

at Clemson

MARYLAND

at Maryland

at Virginia Tech

NORTH CAROLINA

FLORIDA STATE

68-44 52-70

48-60

71-44

61-59

51-54

60-63

75-72 w

W

W

L

L

DNP

DNP

0-0-0

DNP

DNP

DNP

DNP

6-4-0

9-2-3

14-3-1

2-0-0

4-2-0

DNP

DNP

18-6-0

13-8-0 25-7-1

20-9-0

6-7-0

28-10-1

35-11-2

2011-12 Virginia Basketball Virginia Team Game-by-Game Comparison (as of Mar 04, 2012) All games

Opponent	1st 2nd	Score	Mar	Total FG	FG Pct	3-Pointers	3FG Pct	Free Throws	FT Pct	Rebou	unds	Assist	T/Over	Block	Steal	Fouls
SOUTH CAROLINA STATE	33/18 42/2	75-38	+37	25-51/13-51	.490/.255	8-19/3-16	.421/.188	17-23/9-20	.739/.450	44/29	+15	18/6	14/15	2/3	9/7	17/21
WINTHROP	25/22 44/2	69-48	+21	22-46/17-42	.478/.405	6-18/5-13	.333/.385	19-19/9-19	1000/.474	33/20	+13	13/5	9/10	3/2	2/3	16/18
TCU	23/29 32/2	3 55-57	(2)	15-40/19-43	.375/.442	6-15/5-13	.400/.385	19-29/14-17	.655/.824	28/30	(2)	11/8	19/21	1/0	7/3	18/23
Drexel	28/14 21/2	1 49-35	+14	14-39/14-54	.359/.259	3-12/3-21	.250/.143	18-21/4-6	.857/.667	31/37	(6)	9/6	8/14	4/2	5/4	16/20
Drake	26/15 34/3	7 60-52	+8	20-38/16-41	.526/.390	0-5/2-10	.000/.200	20-23/18-23	.870/.783	23/24	(1)	8/6	16/16	1/1	10/9	21/20
GREEN BAY	33/23 35/1	9 68-42	+26	23-45/15-50	.511/.300	2-8/2-11	.250/.182	20-29/10-12	.690/.833	37/26	+11	11/3	13/15	7/1	7/9	18/22
MICHIGAN	24/23 46/3	5 70-58	+12	22-53/22-50	.415/.440	9-25/10-22	.360/.455	17-22/4-7	.773/.571	36/26	+10	16/8	8/11	3/3	7/5	12/20
LONGWOOD	43/24 43/2	9 86-53	+33	29-56/20-53	.518/.377	6-19/3-19	.316/.158	22-34/10-13	.647/.769	44/23	+21	20/7	10/15	5/1	11/7	13/21
GEORGE MASON	33/22 35/2	68-48	+20	26-43/19-40	.605/.475	7-14/2-8	.500/.250	9-17/8-16	.529/.500	24/23	+1	10/6	14/20	7/1	10/8	17/17
Oregon	28/30 39/2	4 67-54	+13	25-55/23-54	.455/.426	6-15/3-15	.400/.200	11-13/5-14	.846/.357	39/25	+14	12/11	8/6	0/0	2/4	19/14
Seattle University	36/38 47/3	9 83-77	+6	26-47/29-63	.553/.460	4-11/8-22	.364/.364	27-38/11-15	.711/.733	31/32	(1)	12/11	14/14	2/1	5/11	17/29
MD-EASTERN SHORE	30/20 39/2	2 69-42	+27	30-60/15-54	.500/.278	6-20/4-18	.300/.222	3-6/8-9	.500/.889	41/29	+12	22/4	10/12	5/1	5/3	11/11
TOWSON	24/16 33/3	4 57-50	+7	16-46/20-45	.348/.444	7-19/5-18	.368/.278	18-26/5-10	.692/.500	32/29	+3	9/5	10/13	2/6	7/2	12/20
LSU	26/26 31/2	57-52	+5	21-47/21-48	.447/.438	6-10/5-18	.600/.278	9-13/5-8	.692/.625	32/26	+6	11/10	15/16	0/6	12/5	14/16
MIAMI	26/17 26/3	4 52-51	+1	21-55/18-51	.382/.353	4-13/5-17	.308/.294	6-10/10-13	.600/.769	33/37	(4)	10/5	7/12	1/1	5/4	15/14
Duke	32/28 26/3	3 58-61	(3)	24-61/24-46	.393/.522	3-16/5-20	.188/.250	7-9/8-19	.778/.421	35/30	+5	16/11	9/11	1/6	4/3	18/16
Georgia Tech	35/17 35/2	1 70-38	+32	28-58/14-48	.483/.292	5-16/1-15	.313/.067	9-13/9-19	.692/.474	45/22	+23	14/4	8/6	5/4	3/5	16/17
VIRGINIA TECH	19/23 26/2	4 45-47	(2)	15-46/19-42	.326/.452	1-14/5-13	.071/.385	14-22/4-7	.636/.571	34/27	+7	4/10	12/13	1/2	5/5	13/19
BOSTON COLLEGE	31/23 35/2	66-49	+17	27-53/18-45	.509/.400	4-10/7-20	.400/.350	8-8/6-9	1000/.667	30/24	+6	16/8	8/15	2/4	10/5	12/13
NC State	38/31 23/2	9 61-60	+1	19-43/23-57	.442/.404	7-15/2-15	.467/.133	16-23/12-21	.696/.571	25/42	(17)	8/12	11/11	2/2	5/10	14/17
CLEMSON	26/30 39/3	1 65-61	+4	24-43/22-54	.558/.407	6-14/8-21	.429/.381	11-15/9-11	.733/.818	34/19	+15	15/12	11/4	5/1	3/5	12/13
Florida State	22/23 33/3	5 55-58	(3)	21-45/22-46	.467/.478	6-18/5-12	.333/.417	7-8/9-16	.875/.563	24/28	(4)	11/7	20/19	1/5	10/10	17/13
WAKE FOREST	40/19 28/2	5 68-44	+24	29-54/14-41	.537/.341	5-11/4-13	.455/.308	5-8/12-17	.625/.706	31/26	+5	19/9	9/17	3/2	11/4	15/7
North Carolina	32/35 20/3	5 52-70	(18)	20-55/24-68	.364/.353	3-16/1-10	.188/.100	9-13/21-27	.692/.778	32/52	(20)	9/14	12/8	4/6	3/7	19/11
Clemson	24/24 24/3	48-60	(12)	22-44/23-50	.500/.460	3-16/5-15	.188/.333	1-1/9-13	1000/.692	28/23	+5	12/13	18/9	1/2	5/14	16/9
MARYLAND	31/31 40/1	3 71-44	+27	26-54/14-52	.481/.269	6-10/7-19	.600/.368	13-15/9-16	.867/.563	36/35	+1	9/3	7/15	3/0	7/4	14/17
Virginia Tech	32/35 29/2	4 61-59	+2	25-42/18-40	.595/.450	6-15/8-16	.400/.500	5-10/15-21	.500/.714	24/21	+3	14/8	12/11	2/1	8/4	19/15
NORTH CAROLINA	30/26 21/2	3 51-54	(3)	21-60/17-51	.350/.333	6-23/2-14	.261/.143	3-6/18-23	.500/.783	29/48	(19)	7/8	4/11	7/4	3/2	17/11
FLORIDA STATE	20/29 40/3	4 60-63	(3)	20-44/23-45	.455/.511	4-9/7-16	.444/.438	16-20/10-13	.800/.769	21/27	(6)	13/11	15/18	3/2	8/9	17/16
Maryland	31/22 30/3	9 75-72	+3	24-53/25-62	.453/.403	5-13/8-17	.385/.471	22-34/14-26	.647/.538	36/39	(3)	13/10	12/12	2/3	5/7	20/21

Note: Game totals are displayed in the format TEAM/OPPONENT for each category

### 2011-12 Virginia Basketball Virginia Game-by-Game Highs (as of Mar 04, 2012) All games

Opponent	Date	Score	Points	Rebounds	Assists	Steals	Blocked shots
SOUTH CAROLINA STATE	11/13/11	75-38	13-KT Harrell	15-Mike Scott 4-Joe Harris		2-Doug Browman KT Harrell	1-Angus Mitchell
			Joe Harris		Malcolm Brogdon		Jontel Evans
WINTHROP	11/15/11	69-48	18-Mike Scott	8-Mike Scott	4-KT Harrell	1-Jontel Evans	1-Mike Scott
						Malcolm Brogdon	Assane Sene Akil Mitchell
vs TCU	11/18/11	55-57	13-Joe Harris	8-Mike Scott	3-Jontel Evans	3-Mike Scott	1-KT Harrell
V3 100	11/10/11	00 01	Mike Scott	o wince ocott	Joe Harris	o wince ocott	T KT Harron
vs Drexel	11/19/11	49-35		10-Mike Scott	2-Jontel Evans	2-Sammy Zeglinski	4-Assane Sene
					Akil Mitchell		
					Mike Scott		
vs Drake	11/21/11	60-52	18-Joe Harris	9-Mike Scott	2-Malcolm Brogdon	3-Assane Sene	1-KT Harrell
					Mike Scott Joe Harris	Sammy Zeglinski	
GREEN BAY	11/25/11	68-42	15-Mike Scott	10-Mike Scott	5-Jontel Evans	2-Sammy Zeglinski	2-Malcolm Brogdon
MICHIGAN	11/29/11	70-58	18-Joe Harris	11-Mike Scott	6-Sammy Zeglinski	4-Joe Harris	1-Assane Sene
			Mike Scott		, ,		Mike Scott
							Joe Harris
LONGWOOD	12/03/11	86-53	20-Mike Scott	9-Akil Mitchell	7-Sammy Zeglinski	3-Sammy Zeglinski	3-Darion Atkins
CEODCE MACON	12/06/11	/0.40	10 Commun 7 o alimati	Mike Scott 5-Akil Mitchell	4 Jantal Evana	Jontel Evans	4-Assane Sene
GEORGE MASON	12/06/11	68-48	18-Sammy Zeglinski	Assane Sene	4-Jontel Evans	4-Sammy Zeglinski	4-ASSAITE SEITE
at Oregon	12/18/11	67-54	17-Mike Scott	13-Mike Scott	5-Jontel Evans	1-Joe Harris	None
						Jontel Evans	
at Seattle University	12/21/11	83-77	33-Mike Scott	14-Mike Scott	3-Sammy Zeglinski	2-Jontel Evans	1-Mike Scott
					Malcolm Brogdon	Joe Harris	Assane Sene
MD-EASTERN SHORE	12/27/11	69-42	17-Mike Scott	9-Akil Mitchell	6-Sammy Zeglinski	4-Jontel Evans	2-Joe Harris
TOWSON	12/30/11	57-50	20-Sammy Zeglinski	7-Joe Harris	5-Jontel Evans	2-Sammy Zeglinski	Darion Atkins 1-Assane Sene
10003010	12/30/11	37-30	20-Saminy Zegiinski	7-50e Hams	3-30Hiel Evalis	2-Saniny Zegiinski	Akil Mitchell
at LSU	01/02/12	57-52	17-Sammy Zeglinski	9-Mike Scott	5-Jontel Evans	3-Sammy Zeglinski	None
						Jontel Evans	
MIAMI	01/07/12	52-51	23-Mike Scott	8-Mike Scott	4-Jontel Evans	2-Jontel Evans	1-Darion Atkins
at Duke	01-12-12	58-61	23-Mike Scott	9-Mike Scott	6-Jontel Evans	2-Sammy Zeglinski	1-Darion Atkins
at Georgia Tech	1/19/12	70-38	18-Mike Scott	7-Akil Mitchell Mike Scott	5-Jontel Evans	2-Jontel Evans	2-Darion Atkins
VIRGINIA TECH	01/22/12	45-47	10-Mike Scott	7-Joe Harris	1-Joe Harris	3-Jontel Evans	1-Joe Harris
VIIVOININTTEOTI	01/22/12	T5 T1	Joe Harris	Sammy Zeglinski	Sammy Zeglinski	5 Jones Evans	1 300 Hams
			Jontel Evans	, , , , , , , , , , , , , , , , , , ,	Akil Mitchell		
					Malcolm Brogdon		
BOSTON COLLEGE	01/26/12	66-49	18-Mike Scott	7-Malcolm Brogdon	6-Jontel Evans	4-Sammy Zeglinski	1-Mike Scott
LNO CL I	04 100 14 0	(1.40	10 M" C II	E MIL C. II	0.0 7 11 11	15 11	Akil Mitchell
at NC State	01/28/12	61-60	18-Mike Scott	5-Mike Scott Joe Harris	3-Sammy Zeglinski	1-Paul Jesperson Akil Mitchell	1-Mike Scott
				JUE HAITIS		Sammy Zeglinski	Joe Harris
						Malcolm Brogdon	
						Jontel Evans	
CLEMSON	01/31/12	65-61	23-Mike Scott	10-Mike Scott	6-Jontel Evans	1-Mike Scott	3-Mike Scott
						Sammy Zeglinski	
at Florida Stata	02/04/12	EE EO	14 Joo Harris	11 Miko Coott	F. Jontol Fuene	Jontel Evans	1 Akil Mitchall
at Florida State	02/04/12	55-58	16-Joe Harris Mike Scott	11-Mike Scott	5-Jontel Evans	3-Akil Mitchell	1-Akil Mitchell
WAKE FOREST	02/08/12	68-44	19-Mike Scott	6-Akil Mitchell	4-Jontel Evans	2-Mike Scott	2-Darion Atkins
•					Akil Mitchell	Darion Atkins	

### 2011-12 Virginia Basketball Virginia Game-by-Game Highs (as of Mar 04, 2012) All games

Opponent	Date	Score	Points	Rebounds	Assists	Steals	Blocked shots
					Sammy Zeglinski	Sammy Zeglinski	
at North Carolina	02/11/12	52-70	18-Mike Scott	6-Mike Scott Sammy Zeglinski	5-Jontel Evans	2-Akil Mitchell	2-Darion Atkins Akil Mitchell
at Clemson	2/14/12	48-60	17-Jontel Evans	8-Mike Scott	6-Sammy Zeglinski	2-Sammy Zeglinski Malcolm Brogdon	1-Jontel Evans
MARYLAND	02/18/12	71-44	25-Mike Scott	10-Akil Mitchell	4-Jontel Evans	2-Sammy Zeglinski Akil Mitchell	2-Darion Atkins
at Virginia Tech	02/21/12	61-59	20-Mike Scott	9-Mike Scott	5-Jontel Evans	2-Joe Harris Akil Mitchell Sammy Zeglinski	2-Darion Atkins
NORTH CAROLINA	02/25/12	51-54	13-Jontel Evans	7-Mike Scott	3-Jontel Evans Joe Harris	2-Jontel Evans	3-Joe Harris
FLORIDA STATE	03/01/12	60-63	28-Mike Scott	10-Mike Scott	5-Joe Harris	3-Sammy Zeglinski	1-Sammy Zeglinski Mike Scott Joe Harris
at Maryland	03/04/12	75-72	35-Mike Scott	11-Mike Scott	6-Jontel Evans	4-Jontel Evans	1-Mike Scott Joe Harris

### 2011-12 Virginia Basketball Virginia Team Game-by-Game (as of Mar 04, 2012) All games

### TEAM STATISTICS

				Total	1	3-Pointe	ers	Free th	rows		Rebou	nds	- 1							
Opponent	Date	Score		fg-fga	pct	3fg-fga	pct	ft-fta	pct	off	def	tot	avg	pf	a	t/o	blk	stl	pts	avg
SOUTH CAROLINA STAT	11/13/11	75-38	W	25-51	.490	8-19	.421	17-23	.739	10	34	44	44.0	17	18	14	2	9	75	75.0
WINTHROP	11/15/11	69-48	W	22-46	.478	6-18	.333	19-19	1.000	6	27	33	38.5	16	13	9	3	2	69	72.0
vs TCU	11/18/11	55-57	L	15-40	.375	6-15	.400	19-29	.655	9	19	28	35.0	18	11	19	1	7	55	66.3
vs Drexel	11/19/11	49-35	W	14-39	.359	3-12	.250	18-21	.857	5	26	31	34.0	16	9	8	4	5	49	62.0
vs Drake	11/21/11	60-52	W	20-38	.526	0-5	.000	20-23	.870	5	18	23	31.8	21	8	16	1	10	60	61.6
GREEN BAY	11/25/11	68-42	W	23-45	.511	2-8	.250	20-29	.690	9	28	37	32.7	18	11	13	7	7	68	62.7
MICHIGAN	11/29/11	70-58	W	22-53	.415	9-25	.360	17-22	.773	10	26	36	33.1	12	16	8	3	7	70	63.7
LONGWOOD	12/03/11	86-53	W	29-56	.518	6-19	.316	22-34	.647	13	31	44	34.5	13	20	10	5	11	86	66.5
GEORGE MASON	12/06/11	68-48	W	26-43	.605	7-14	.500	9-17	.529	6	18	24	33.3	17	10	14	7	10	68	66.7
at Oregon	12/18/11	67-54	W	25-55	.455	6-15	.400	11-13	.846	9	30	39	33.9	19	12	8	0	2	67	66.7
at Seattle University	12/21/11	83-77	W	26-47	.553	4-11	.364	27-38	.711	10	21	31	33.6	17	12	14	2	5	83	68.2
MD-EASTERN SHORE	12/27/11	69-42	W	30-60	.500	6-20	.300	3-6	.500	11	30	41	34.2	11	22	10	5	5	69	68.2
TOWSON	12/30/11	57-50	W	16-46	.348	7-19	.368	18-26	.692	13	19	32	34.1	12	9	10	2	7	57	67.4
at LSU	01/02/12	57-52	W	21-47	.447	6-10	.600	9-13	.692	9	23	32	33.9	14	11	15	0	12	57	66.6
MIAMI	01/07/12	52-51	W	21-55	.382	4-13	.308	6-10	.600	11	22	33	33.9	15	10	7	1	5	52	65.7
at Duke	01-12-12	58-61	L	24-61	.393	3-16	.188	7-9	.778	15	20	35	33.9	18	16	9	1	4	58	65.2
at Georgia Tech	1/19/12	70-38	W	28-58	.483	5-16	.313	9-13	.692	12	33	45	34.6	16	14	8	5	3	70	65.5
VIRGINIA TECH	01/22/12	45-47	L	15-46	.326	1-14	.071	14-22	.636	13	21	34	34.6	13	4	12	1	5	45	64.3
BOSTON COLLEGE	01/26/12	66-49	W	27-53	.509	4-10	.400	8-8	1.000	5	25	30	34.3	12	16	8	2	10	66	64.4
at NC State	01/28/12	61-60	W	19-43	.442	7-15	.467	16-23	.696	5	20	25	33.8	14	8	11	2	5	61	64.2
CLEMSON	01/31/12	65-61	W	24-43	.558	6-14	.429	11-15	.733	7	27	34	33.9	12	15	11	5	3	65	64.3
at Florida State	02/04/12	55-58	L	21-45	.467	6-18	.333	7-8	.875	5	19	24	33.4	17	11	20	1	10	55	63.9
WAKE FOREST	02/08/12	68-44	W	29-54	.537	5-11	.455	5-8	.625	5	26	31	33.3	15	19	9	3	11	68	64.0
at North Carolina	02/11/12	52-70	L	20-55	.364	3-16	.188	9-13	.692	8	24	32	33.2	19	9	12	4	3	52	63.5
at Clemson	2/14/12	48-60	L	22-44	.500	3-16	.188	1-1	1.000	3	25	28	33.0	16	12	18	1	5	48	62.9
MARYLAND	02/18/12	71-44	W	26-54	.481	6-10	.600	13-15	.867	5	31	36	33.2	14	9	7	3	7	71	63.2
at Virginia Tech	02/21/12	61-59	W	25-42	.595	6-15	.400	5-10	.500	4	20	24	32.8	19	14	12	2	8	61	63.1
NORTH CAROLINA	02/25/12	51-54	L	21-60	.350	6-23	.261	3-6	.500	5	24	29	32.7	17	7	4	7	3	51	62.7
FLORIDA STATE	03/01/12	60-63	L	20-44	.455	4-9	.444	16-20	.800	6	15	21	32.3	17	13	15	3	8	60	62.6
at Maryland	03/04/12	75-72	Wot	24-53	.453	5-13	.385	22-34	.647	7	29	36	32.4	20	13	12	2	5	75	63.0
Virginia		1891		680-1476	.461	150-439	.342	381-528	.722	241	731	972	32.4	475	372	343	85	194	1891	63.0
Opponents		1597		581-1486	.391	140-477	.294	295-460	.641	251	628	879	29.3	501	241	390	73	178	1597	53.2

Games played: 30 Points/game: 63.0 FG Pct: 46.1 3FG Pct: 34.2 FT Pct: 72.2 Rebounds/game: 32.4 Assists/game: 12.4 Turnovers/game: 11.4 Assist/turnover ratio: 1.1 Steals/game: 6.5 Blocks/game: 2.8

### 2011-12 Virginia Basketball Virginia Overall Team Statistics (as of Mar 04, 2012) All games

TEAM STATISTICS	VA	OPP
SCORING	1891	1597
Points per game	63.0	53.2
Scoring margin	+9.8	-
FIELD GOALS-ATT	680-1476	581-1486
Field goal pct	.461	.391
3 POINT FG-ATT	150-439	140-477
3-point FG pct	.342	.294
3-pt FG made per game	5.0	4.7
FREE THROWS-ATT	381-528	295-460
Free throw pct	.722	.641
F-Throws made per game	12.7	9.8
REBOUNDS	972	879
Rebounds per game	32.4	29.3
Rebounding margin	+3.1	-
ASSISTS	372	241
Assists per game	12.4	8.0
TURNOVERS	343	390
Turnovers per game	11.4	13.0
Turnover margin	+1.6	-
Assist/turnover ratio	1.1	0.6
STEALS	194	178
Steals per game	6.5	5.9
BLOCKS	85	73
Blocks per game	2.8	2.4
WINNING STREAK	1	-
Home win streak	0	-
ATTENDANCE	168349	124055
Home games-Avg/Game	16-10522	11-11067
Neutral site-Avg/Game	-	3-774

Score by Periods	1st	2nd	OT	Totals
Virginia	881	996	14	1891
Opponents	733	853	11	1597

# 2011-12 Virginia Basketball Virginia Combined Team Statistics (as of Mar 04, 2012) Conference games

RECORD:	OVERALL	HOME	AWAY	NEUTRAL
ALL GAMES	9-7	5-3	4-4	0-0
CONFERENCE	9-7	5-3	4-4	0-0
NON-CONFERENCE	0-0	0-0	0-0	0-0

					Total		3-Poi	nt	F-Thro	W		Rebou	ınds									
##	Player	gp-gs	min	avg	fg-fga	fg%	3fg-fga	3fg%	ft-fta	ft%	off	def	tot	avg	pf	dq	a	to	blk	stl	pts	avg
23	Mike Scott	16-16	523	32.7	122-223	.547	3-12	.250	66-80	.825	25	98	123	7.7	25	0	12	31	10	7	313	19.6
12	Joe Harris	16-15	472	29.5	56-129	.434	25-57	.439	18-28	.643	20	44	64	4.0	38	1	30	27	8	8	155	9.7
01	Jontel Evans	16-16	508	31.8	57-124	.460	2-7	.286	18-32	.563	4	31	35	2.2	34	1	67	40	2	24	134	8.4
13	Sammy Zeglinski	16-16	550	34.4	41-126	.325	28-95	.295	14-19	.737	3	59	62	3.9	33	1	40	30	2	21	124	7.8
22	Malcolm Brogdon	14-1	333	23.8	35-80	.438	10-32	.313	11-15	.733	7	27	34	2.4	20	0	14	19	1	9	91	6.5
25	Akil Mitchell	16-13	383	23.9	26-57	.456	0-0	.000	16-27	.593	22	52	74	4.6	42	1	16	16	4	14	68	4.3
05	Assane Sene	3-3	60	20.0	4-6	.667	0-0	.000	3-4	.750	2	7	9	3.0	9	0	0	2	1	0	11	3.7
32	Darion Atkins	16-0	190	11.9	15-27	.556	0-0	.000	5-8	.625	14	25	39	2.4	36	1	2	3	14	8	35	2.2
02	Paul Jesperson	16-0	171	10.7	9-31	.290	5-23	.217	0-0	.000	1	15	16	1.0	15	0	5	6	1	3	23	1.4
00	Doug Browman	5-0	15	3.0	1-1	1.000	1-1	1.000	1-2	.500	1	2	3	0.6	0	0	4	1	0	0	4	0.8
21	Angus Mitchell	2-0	4	2.0	0-0	.000	0-0	.000	0-0	.000	0	0	0	0.0	0	0	0	0	0	0	0	0.0
30	Thomas Rogers	3-0	8	2.7	0-2	.000	0-2	.000	0-0	.000	0	2	2	0.7	1	0	0	0	0	0	0	0.0
31	Vozenilek,Rob	3-0	8	2.7	0-4	.000	0-0	.000	0-0	.000	0	0	0	0.0	1	0	0	0	0	1	0	0.0
	Team										17	19	36									
	Total	16	3225		366-810	.452	74-229	.323	152-215	.707	116	381	497	31.1	254	5	190	175	43	95	958	59.9
	Opponents	16	3225		318-798	.398	80-253	.316	175-271	.646	146	354	500	31.3	229	3	145	192	45	98	891	55.7

TEAM STATISTICS	VA	OPP
SCORING	958	891
Points per game	59.9	55.7
Scoring margin	+4.2	-
FIELD GOALS-ATT	366-810	318-798
Field goal pct	.452	.398
3 POINT FG-ATT	74-229	80-253
3-point FG pct	.323	.316
3-pt FG made per game	4.6	5.0
FREE THROWS-ATT	152-215	175-271
Free throw pct	.707	.646
F-Throws made per game	9.5	10.9
REBOUNDS	497	500
Rebounds per game	31.1	31.3
Rebounding margin	-0.2	-
ASSISTS	190	145
Assists per game	11.9	9.1
TURNOVERS	175	192
Turnovers per game	10.9	12.0
Turnover margin	+1.1	-
Assist/turnover ratio	1.1	8.0
STEALS	95	98
Steals per game	5.9	6.1
BLOCKS	43	45
Blocks per game	2.7	2.8
ATTENDANCE	97017	100632
Home games-Avg/Game	8-12127	8-12579
Neutral site-Avg/Game	-	0-0

Score by Periods	1st	2nd	OT	Totals
Virginia	469	475	14	958
Opponents	413	467	11	891

	Date	Opponent		Score	Att.
*	01/07/12	MIAMI	W	52-51	11283
*	01-12-12	at Duke	L	58-61	9314
*	1/19/12	at Georgia Tech	W	70-38	5885
*	01/22/12	VIRGINIA TECH	L	45-47	14021
*	01/26/12	BOSTON COLLEGE	W	66-49	9827
*	01/28/12	at NC State	W	61-60	17027
*	01/31/12	CLEMSON	W	65-61	10919
*	02/04/12	at Florida State	L	55-58	11757
*	02/08/12	WAKE FOREST	W	68-44	10786
*	02/11/12	at North Carolina	L	52-70	20496
*	2/14/12	at Clemson	L	48-60	10000
*	02/18/12	MARYLAND	W	71-44	14101
*	02/21/12	at Virginia Tech	W	61-59	9656
*	02/25/12	NORTH CAROLINA	L	51-54	14273
*	03/01/12	FLORIDA STATE	L	60-63	11807
*	03/04/12	at Maryland	Wot	75-72	16497

^{* =} Conference game # - Paradise Jam (St. Thomas, USVI)

### 2011-12 Virginia Basketball Virginia Season Box Score (as of Mar 04, 2012) All games

RECORD:	OVERALL	HOME	AWAY	NEUTRAL
ALL GAMES	22-8	13-3	7-4	2-1
CONFERENCE	9-7	5-3	4-4	0-0
NON-CONFERENCE	13-1	8-0	3-0	2-1

					Total		3-Poir	nt	F-Thro	w		Rebou	ınds									
##	Player	gp-gs	min	avg	fg-fga	fg%	3fg-fga	3fg%	ft-fta	ft%	off	def	tot	avg	pf	dq	a	to	blk	stl	pts	avg
23	Mike Scott	30-30	930	31.0	200-349	.573	6-19	.316	131-161	.814	66	183	249	8.3	51	0	36	60	14	17	537	17.9
12	Joe Harris	30-29	900	30.0	115-256	.449	47-119	.395	60-78	.769	29	89	118	3.9	61	1	53	44	11	22	337	11.2
13	Sammy Zeglinski	28-25	894	31.9	80-217	.369	57-162	.352	30-39	.769	6	88	94	3.4	51	1	73	48	3	43	247	8.8
01	Jontel Evans	30-30	907	30.2	89-189	.471	5-12	.417	35-57	.614	7	53	60	2.0	63	1	115	72	5	48	218	7.3
22	Malcolm Brogdon	28-1	626	22.4	63-159	.396	22-68	.324	40-50	.800	14	64	78	2.8	38	0	38	44	3	14	188	6.7
05	Assane Sene	17-17	355	20.9	30-59	.508	0-0	.000	24-35	.686	21	42	63	3.7	51	0	6	18	15	6	84	4.9
24	KT Harrell	11-5	208	18.9	17-54	.315	4-21	.190	14-20	.700	0	11	11	1.0	10	0	10	13	4	6	52	4.7
25	Akil Mitchell	30-13	635	21.2	46-94	.489	0-0	.000	25-49	.510	33	91	124	4.1	70	1	25	25	9	19	117	3.9
32	Darion Atkins	25-0	268	10.7	25-42	.595	0-0	.000	11-19	.579	23	39	62	2.5	45	1	3	4	19	12	61	2.4
34	James Johnson	6-0	37	6.2	0-3	.000	0-0	.000	9-16	.563	2	6	8	1.3	8	0	2	3	0	0	9	1.5
02	Paul Jesperson	19-0	190	10.0	11-37	.297	6-27	.222	0-0	.000	1	15	16	8.0	17	0	5	8	1	3	28	1.5
00	Doug Browman	10-0	33	3.3	4-6	.667	3-5	.600	1-2	.500	1	3	4	0.4	6	0	5	1	0	3	12	1.2
11	Rob Vozenilek	7-0	17	2.4	0-5	.000	0-0	.000	1-2	.500	0	0	0	0.0	1	0	0	0	0	1	1	0.1
21	Angus Mitchell	4-0	6	1.5	0-0	.000	0-0	.000	0-0	.000	0	0	0	0.0	0	0	0	0	1	0	0	0.0
30	Thomas Rogers	7-0	19	2.7	0-6	.000	0-6	.000	0-0	.000	0	3	3	0.4	3	0	1	1	0	0	0	0.0
	Team										38	44	82					2				
	Total	30	6025		680-1476	.461	150-439	.342	381-528	.722	241	731	972	32.4	475	5	372	343	85	194	1891	63.0
	Opponents	30	6025		581-1486	.391	140-477	.294	295-460	.641	251	628	879	29.3	501	10	241	390	73	178	1597	53.2

Score by Periods	1st	2nd	OT	Totals
Virginia	881	996	14	1891
Opponents	733	853	11	1597