



# 2008-09 VIRGINIA BASKETBALL



**VIRGINIA CAVALIERS (3-3)**  
**vs.**  
**LONGWOOD LANCERS (5-5)**



**Dec. 17, 2008 • John Paul Jones Arena • Charlottesville, Va.**

## GAME INFORMATION

Radio: Virginia Sports Network (Dave Koehn, Cory Alexander)  
TV: none  
Web: ACC Select

## Tonight's Game

- The Cavaliers return to action after a 15-day layoff for exams as they host Longwood
- Virginia looks to snap a three-game losing streak

## About the Cavaliers

- Virginia is 3-3 after a 66-56 loss at Minnesota on Dec. 2
- UVa is led by Sylven Landesberg, who is averaging 19.0 points per game
- Mike Scott is averaging a double-double (10.0 ppg, 10.3 rpg)

## About the Lancers

- Longwood is 5-5 this season after a 79-57 loss at Virginia Tech on Sunday
- The Lancers are led by senior guard Dana Smith who averages 16.1 ppg

## Series History

- Virginia leads the series 3-0 (all games played in Charlottesville)
- The teams are meeting for the fourth consecutive season
- The Cavaliers posted a 76-57 win last season over Longwood at John Paul Jones Arena

## Close Games

- All six of Virginia's games this season have been determined by 10 points or less
- Virginia is the only Division I team to have every game this season decided by 10 points or less
- Virginia won its first three games of the season by a combined 14 points
- It marked the first time in school history that the Cavaliers opened a season with three victories of 10 points or less
- Virginia is already halfway to its total of wins by 10 or less for all of last season (six)

## PROBABLE STARTERS/KEY RESERVES

| No. | Pos. | Yr. | Player             | PPG  | RPG  | APG | Notable                                           |
|-----|------|-----|--------------------|------|------|-----|---------------------------------------------------|
| 4   | G    | Jr. | Calvin Baker       | 9.0  | 2.3  | 3.3 | Career-high 7 assists vs. VMI                     |
| 5   | C    | Fr. | Assane Sene        | 1.5  | 2.5  | 0.5 | Made collegiate debut at Syracuse                 |
| 13  | G    | Fr. | Sammy Zeglinski    | 13.2 | 3.5  | 3.2 | Scored a career-high 24 points vs. Liberty        |
| 15  | G    | Fr. | Sylven Landesberg  | 19.0 | 5.7  | 2.5 | Two-time ACC Rookie of the Week                   |
| 32  | F    | So. | Mike Scott         | 10.0 | 10.3 | 1.5 | Two double-doubles this season                    |
| 12  | F    | Jr. | Jamil Tucker       | 7.5  | 3.8  | 0.2 | Had career high 15 pts vs. USF                    |
| 23  | G    | So. | Jeff Jones         | 6.0  | 1.6  | 1.4 | Career-high 26 pts vs. Bradley in last yrs finale |
| 24  | G/F  | Sr. | Mamadi Diane       | 5.7  | 3.3  | 1.0 | 14 pts, 7 rebs vs. VMI                            |
| 21  | C    | Sr. | Tunji Soroye       | 3.7  | 4.0  | 0.0 | 8 pts, 5 rebs, 2 blks vs. Radford                 |
| 55  | F/C  | Jr. | Jerome Meyinsse    | 3.4  | 2.8  | 0.0 | 10 pts, 8 rebs at Syracuse                        |
| 2   | G    | So. | Mustapha Farrakhan | 2.2  | 0.5  | 0.5 | Career-high 5 points vs. Liberty                  |
| 22  | F    | So. | Will Sherrill      | 0.0  | 3.0  | 0.0 | Career-high 3 rebs vs. Radford                    |
| 25  | C    | Fr. | John Brandenburg   | 0.0  | 1.0  | 0.0 | 1 reb and 1 blk in collegiate debut vs. Radford   |
| 45  | G/F  | Jr. | Solomon Tat        | 0.0  | 0.0  | 0.0 | Played in 15 games last season                    |

## SCHEDULE/RESULTS

| Date                                    | Opponent            | TV                   | Time/Res. |
|-----------------------------------------|---------------------|----------------------|-----------|
| N9                                      | SHEPHERD (ex)       |                      | W 87-52   |
| N16                                     | VMI                 | CSN                  | W 107-97  |
| N19                                     | USF                 | ACC Select           | W 77-75   |
| N21                                     | RADFORD             | ACC Select           | W 68-66   |
| N25                                     | LIBERTY             | ACC Select           | L 82-86   |
| N28                                     | at Syracuse         | TimeWarner(Syracuse) | L 70-73   |
| D2                                      | at Minnesota %      | ESPN2                | L 56-66   |
| D17                                     | LONGWOOD            | ACC Select           | 7 p.m.    |
| D20                                     | AUBURN              | CSN/FSN South        | 4 p.m.    |
| D23                                     | HAMPTON             | ACC Select           | 7 p.m.    |
| D28                                     | at Georgia Tech *   | FSN                  | 5:30 p.m. |
| J3                                      | XAVIER              | CSN                  | 2 p.m.    |
| J6                                      | BROWN               | FSN South            | 7 p.m.    |
| J10                                     | at Virginia Tech *  | RSN                  | 4 p.m.    |
| J15                                     | N. CAROLINA *       | ESPN or ESPN2        | 9 p.m.    |
| J20                                     | at Maryland *       | Raycom^              | 8 p.m.    |
| J24                                     | FLORIDA STATE *     | RSN                  | 4 p.m.    |
| F1                                      | at Duke *           | FSN                  | 2 p.m.    |
| F4                                      | BOSTON COLLEGE *    | ESPNU                | 7 p.m.    |
| F7                                      | at North Carolina * | Raycom               | 4 p.m.    |
| F10                                     | at Florida State *  | RSN                  | 7 p.m.    |
| F15                                     | CLEMSON *           | Raycom               | 1 p.m.    |
| F18                                     | VIRGINIA TECH *     | Raycom^              | 8 p.m.    |
| F21                                     | at NC State *       | Raycom               | 1 p.m.    |
| F26                                     | MIAMI *             | Raycom^              | 8 p.m.    |
| F28                                     | WAKE FOREST *       | Raycom^              | 2 p.m.    |
| M3                                      | at Clemson *        | RSN                  | 7 p.m.    |
| M7                                      | MARYLAND *          | ABC                  | 3:30 p.m. |
| M12-15 at ACC Tournament (Georgia Dome) |                     |                      |           |

All Times Eastern and subject to change

- \* ACC game
- % ACC/Big Ten Challenge

## TV Abbreviations

CSN Comcast SportsNet  
RSN Regional Sports Networks  
^ Raycom split telecast

## MEDIA INFORMATION

### Virginia Athletics Media Relations

154 John Paul Jones Arena  
PO Box 400853  
Charlottesville, VA 22904  
Office: (434) 982-5500  
Fax: (434) 982-5525

### Rich Murray Associate AD for Public Relations (Primary Men's Basketball Contact)

Office: (434) 982-5530  
Home: (434) 978-2966  
Email: rmurray@virginia.edu

### Steve Kirkland Assistant Media Relations Director (Secondary Men's Basketball Contact)

Office: (434) 982-5535  
Cell: (434) 825-5241  
Email: skirkland@virginia.edu



# 2008-09 VIRGINIA BASKETBALL

## IN THE POLLS

### ASSOCIATED PRESS (12/15)

|     |                       |             |
|-----|-----------------------|-------------|
| 1.  | <b>North Carolina</b> | <b>9-0</b>  |
| 2.  | Connecticut           | 8-0         |
| 3.  | Pittsburgh            | 10-0        |
| 4.  | Oklahoma              | 10-0        |
| 5.  | Texas                 | 8-1         |
| 6.  | <b>Duke</b>           | <b>8-1</b>  |
| 7.  | <b>Xavier</b>         | <b>9-0</b>  |
| 8.  | Gonzaga               | 7-1         |
| 9.  | Louisville            | 6-1         |
| 10. | <b>Wake Forest</b>    | <b>9-0</b>  |
| 11. | <b>Syracuse</b>       | <b>9-0</b>  |
| 12. | Notre Dame            | 7-2         |
| 13. | Purdue                | 8-2         |
| 14. | UCLA                  | 6-2         |
| 15. | Georgetown            | 7-1         |
| 16. | Tennessee             | 6-2         |
| 17. | Ohio State            | 6-0         |
| 18. | Villanova             | 10-1        |
| 19. | Michigan State        | 6-2         |
| 20. | Arizona State         | 8-1         |
| 21. | Baylor                | 8-1         |
| 22. | Davidson              | 8-1         |
| 23. | Memphis               | 5-2         |
| 24. | Marquette             | 8-1         |
| 25. | <b>Clemson</b>        | <b>10-0</b> |

### Others Receiving Votes:

Michigan, **Miami (Fla)**, Missouri, BYU, Butler, Dayton, **Florida State**, LSU, Illinois, Kansas, Wisconsin, **Maryland**, Arizona, Florida, Northwestern, Texas A&M, Saint Mary's, Temple, **Minnesota**, Navy, West Virginia.

### ESPN/USA Today (12/15)

|     |                       |             |
|-----|-----------------------|-------------|
| 1.  | <b>North Carolina</b> | <b>9-0</b>  |
| 2.  | Connecticut           | 8-0         |
| 3.  | Pittsburgh            | 10-0        |
| 4.  | Oklahoma              | 10-0        |
| 5.  | Texas                 | 8-1         |
| 6.  | <b>Duke</b>           | <b>8-1</b>  |
| 7.  | Gonzaga               | 7-1         |
|     | <b>Xavier</b>         | <b>9-0</b>  |
| 9.  | Louisville            | 6-1         |
| 10. | <b>Wake Forest</b>    | <b>9-0</b>  |
| 11. | <b>Syracuse</b>       | <b>9-0</b>  |
| 12. | UCLA                  | 6-2         |
| 13. | Georgetown            | 7-1         |
| 14. | Notre Dame            | 7-2         |
| 15. | Villanova             | 10-1        |
| 16. | Ohio State            | 6-0         |
| 17. | Arizona State         | 8-1         |
| 18. | Purdue                | 8-2         |
| 19. | Tennessee             | 6-2         |
| 20. | Davidson              | 8-1         |
| 21. | Memphis               | 5-2         |
| 22. | Michigan State        | 6-2         |
| 23. | Marquette             | 8-1         |
| 24. | Baylor                | 8-1         |
| 25. | <b>Clemson</b>        | <b>10-0</b> |

### Others Receiving Votes:

BYU, **Miami (Fla)**, Michigan, Dayton, Butler, Arizona, Missouri, Wisconsin, Kansas, Saint Mary's, Illinois State, LSU, Florida, **Maryland**.

## Difficult Schedule for the Cavaliers

- Six of Virginia's opponents are ranked (including five of the top 11) and four others are receiving votes in this week's Associated Press poll
- As of the 12/16 RPI release at CollegeRPI.com, the Cavaliers have played the nation's 23rd toughest schedule this season
- Virginia's first six opponents have a combined 39-15 record this season
- 16 of 27 regular season games will be against 2008 postseason teams (seven vs. NCAA teams, eight vs. NIT teams, one vs. CBI team)
- 22 of 27 games will be televised

## Last Time Out

- Virginia lost 66-56 at Minnesota on Dec. 2 in the ACC/Big Ten Challenge
- Jamil Tucker led Virginia with 12 points on a career-high four 3-pointers

## Cavaliers Look to Snap Streak

- Virginia enters tonight's game on a three-game losing streak
- The last time the Cavaliers lost three consecutive games to non-conference opponents was in 1988-89 (vs. Seton Hall and Mississippi State in New Orleans, at Louisville)
- That season, Virginia went on to reach the NCAA Elite Eight before falling to eventual National Champion Michigan

## Bench Production

- Virginia has gotten solid production from its bench this season, averaging 27.0 points, 13.3 rebounds and 3.7 assists per game off the bench
- Virginia had 51 points off the bench against USF, the most bench points in a game for the Cavaliers since scoring 52 off the bench against Maryland on March 1, 1986

## Landesberg Makes Immediate Impact

- Sylvan Landesberg has scored in double figures in the first six games of the season, the second longest streak by a UVa freshman to open a career
- With 28 points vs. VMI, 21 points vs. USF and 22 points vs. Radford, Landesberg became the first Cavalier freshman to open his career with three 20-point games
- He was the first Cavalier freshman since Tom Sheehey in 1983-84 to lead the team in scoring in each of the first three games of the season
- He was only the second freshman in ACC history to score at least 20 points in the first three games of his career (Georgia Tech's Kenny Anderson scored at least 20 points in his first six career games in 1989-90)
- He was the first Cavalier player to score 20 or more points in the first three games of a season since Roger Mason, Jr. in 2001-02

### Most Consecutive Double-Figure Scoring Games to Open a Career by UVa Freshmen

|    |                          |              |
|----|--------------------------|--------------|
| 18 | Jeff Lamp                | 77-78        |
| 6  | <b>Sylvan Landesberg</b> | <b>08-09</b> |
| 5  | Junior Burrough          | 91-92        |
| 4  | Travis Watson            | 99-00        |
| 4  | Gary Forbes              | 03-04        |

## Scott Averages Double-Double

- Mike Scott enters tonight's game averaging a double-double (10.0 ppg, 10.3 rpg)
- He leads the ACC in rebounding
- Scott and Georgia Tech's Gani Lawal are the only two players in the ACC averaging a double-double
- Scott is one of 26 players in the nation to be averaging a double-double

## Zeglinski Scores Big Against Liberty

- Sammy Zeglinski scored a career-high 24 points, all in the second half, against Liberty
- He shot 8-13 from the floor, including 6-10 from 3-point range
- His 24 second half points are a John Paul Jones Arena record



# 2008-09 VIRGINIA BASKETBALL

## Landesberg Named ACC Rookie of the Week ... Again

- Sylvan Landesberg was named the ACC Rookie of the Week on Nov. 24, the second consecutive week he won the honor
- He is the first Cavalier to win the award in consecutive weeks since Sean Singletary won it on Feb. 14, 2005 and Feb. 21, 2005
- He is the first player to win the award in each of the first two weeks of the season since Georgia Tech's Chris Bosh in 2002-03

## Landesberg Shines In Collegiate Debut

- Sylvan Landesberg had 28 points in the season-opener against VMI, the most by a Cavalier freshman in his debut
- The previous record was 24 points set by Jeff Lamp in his debut against James Madison on Nov. 25, 1977
- Landesberg's 28 points are tied for the second most in ACC history by a freshman in his first game
- Landesberg is one of only four Cavalier first-years to score 20 points in his first collegiate game
- His 28 points are the most by a UVa freshman in any game since Chris Williams had 34 points vs. Liberty on Dec. 8, 1998
- He is the first Cavalier freshman to lead the team in scoring in a season opener since Mamadi Diane had 17 points in the 2005-06 season opening win over Liberty

### Most Points by an ACC Freshman in his Debut

|           |                                |              |
|-----------|--------------------------------|--------------|
| 31        | J.J. Hickson (NC State)        | 07-08        |
| <b>28</b> | <b>Sylvan Landesberg (UVa)</b> | <b>08-09</b> |
| 28        | Rashad McCants (UNC)           | 02-03        |
| 24        | Jeff Lamp (UVA)                | 77-78        |
| 23        | Shavlik Randolph (Duke)        | 02-03        |

### Other Notable Virginia Debuts

|                                        |                 |
|----------------------------------------|-----------------|
| Jeff Lamp vs. JMU (77-78)              | 24 pts, 3 rebs  |
| Gary Forbes vs. Mt. St. Mary's (03-04) | 21 pts, 9 rebs  |
| Chris Williams vs. VCU (98-99)         | 20 pts, 10 rebs |
| Junior Burrough vs. W&M (91-92)        | 17 pts, 6 rebs  |
| Ralph Sampson vs. Hopkins (79-80)      | 17 pts, 8 rebs  |
| Mamadi Diane vs. Liberty (05-06)       | 17 pts, 6 rebs  |
| Travis Watson vs. Elon (99-00)         | 15 pts, 14 rebs |
| Cory Alexander vs. W&M (91-92)         | 5 pts, 4 rebs   |
| Sean Singletary vs. R. Morris (04-05)  | 6 pts, 7 assts  |
| Wally Walker vs. Wake (72-73)          | 7 pts, 3 rebs   |

## Mike Scott Opens Season With Impressive Performance

- Mike Scott set career highs with 26 points and 18 rebounds in the season opening win over VMI
- Scott tied the school record with 10 offensive rebounds, a mark previously set by Matt Blundin (vs. Clemson 1/9/90), Bryant Stith (vs. Georgia Tech 3/13/92) and Travis Watson (vs. Maryland 1/31/02)
- His 18 rebounds were the most by a Cavalier since Travis Watson had 20 rebounds vs. Wofford on Jan. 2, 2003

## Scott and Landesberg Post UVa's First 25-25 Combo in Over a Year

- Against VMI, Sylvan Landesberg (28 pts) and Mike Scott (26 points) became the first Cavaliers to score at least 25 points in the same game in over a year
- The previous game that Virginia had a pair of 25-point scorers was a 71-58 win at NC State on Jan. 24, 2007 when J.R Reynolds had 29 points and Sean Singletary had 27 points

## Tucker Steps Up

- Jamil Tucker posted a pair of career highs to open the season
- Against VMI, Tucker tied his previous career high with 14 points
- He topped that mark with a new career-high 15 points against USF
- At Minnesota, he scored a team-high 12 points on a career-high four 3-pointers

## Cavaliers 12th in ACC Preseason Poll

- The Cavaliers were projected 12th in the preseason ACC poll of media
- Sylvan Landesberg was second in the voting for Preseason ACC Rookie of the Year

## Virginia Visited Canada in August

- The Cavaliers went on a trip to Canada in August to play three games
- Virginia went 2-1 on the trip
- UVa defeated St. Lawrence College (Ont.) 107-60
- UVa defeated Concordia 85-70
- UVa lost to McGill 88-83
- Four players averaged in double figures on the trip (Calvin Baker - 16.0, Jeff Jones -13.7, Sylvan Landesberg - 12.0, Mike Scott - 10.7)

## UVa in the ACC Statistics (12/15)

### TEAM

|                       |      |      |
|-----------------------|------|------|
| Scoring Offense       | 76.7 | 5th  |
| Scoring Defense       | 77.2 | 12th |
| Scoring Margin        | -0.5 | 12th |
| Free Throw Percentage | .725 | 6th  |
| Field Goal Percentage | .427 | 11th |
| Field Goal % Defense  | .465 | 12th |
| 3-Point FG Percentage | .291 | 12th |
| 3-Point FG % Defense  | .339 | 11th |
| Rebounding            | 41.2 | 7th  |
| Rebounding Margin     | +7.5 | 5th  |
| 3-Point FG Made       | 5.3  | 10th |
| Assists               | 13.5 | 10th |
| Steals                | 7.7  | 7th  |
| Blocked Shots         | 2.5  | 12th |
| Turnover Margin       | -0.5 | 9th  |
| Assist/Turnover Ratio | 0.9  | 10th |

### INDIVIDUAL

#### Scoring

- Sylvan Landesberg 19.0 3rd

#### Rebounding

- Mike Scott 10.3 1st

#### Offensive Rebounding

- Mike Scott 5.0 1st

#### 3-Point Field Goals/Game

- Sammy Zeglinski 2.0 T-6th

#### Minutes Played

- Sylvan Landesberg 32.8 6th

## UVa in the NCAA Statistics (12/15)

### TEAM

|                       |      |      |
|-----------------------|------|------|
| Scoring Offense       | 76.7 | 64th |
| Free Throw Percentage | .725 | 68th |
| Rebounding Margin     | +7.5 | 33rd |

### INDIVIDUAL

#### Scoring

- Sylvan Landesberg 19.0 61st

#### Rebounding

- Mike Scott 10.3 22nd



# 2008-09 VIRGINIA BASKETBALL

## **CAREER RECORD WATCH**

### **BLOCKED SHOTS**

|     |                                    |           |
|-----|------------------------------------|-----------|
| 1.  | Ralph Sampson (1980-83)            | 462       |
| 2.  | Chris Alexander (1993-96)          | 148       |
| 3.  | Travis Watson (2000-03)            | 130       |
| 4.  | Kris Hunter (1997-99)              | 126       |
| 5.  | Jason Clark (2002-05)              | 112       |
| 6.  | Steve Castellani (1976-79)         | 108       |
| 7.  | Chris Williams (1999-02)           | 97        |
| 8.  | Junior Burrough (1992-95)          | 96        |
| 9.  | Colin Ducharme (1997-00)           | 88        |
| 10. | Olden Polynice (1984-86)           | 86        |
| --  | <b>Tunji Soroye (2005-present)</b> | <b>82</b> |

### **3-POINT FIELD GOALS**

|     |                                    |            |
|-----|------------------------------------|------------|
| 1.  | Curtis Staples (1995-98)           | 413        |
| 2.  | Harold Deane (1994-97)             | 237        |
| 3.  | Sean Singletary (2005-08)          | 222        |
| 4.  | J.R. Reynolds (2004-07)            | 221        |
| 5.  | John Crotty (1988-91)              | 179        |
| 6.  | Devin Smith (2003-05)              | 161        |
| 7.  | Adrian Joseph (2005-08)            | 158        |
| 8.  | Donald Hand (1998-01)              | 156        |
|     | Todd Billet (2003-04)              | 156        |
| 10. | Cory Alexander (1992-95)           | 142        |
| --  | <b>Mamadi Diane (2006-present)</b> | <b>118</b> |

## **COUNTDOWN TO 1,000**

### **CAREER POINTS**

|     |                                    |            |
|-----|------------------------------------|------------|
| 39. | Gene Engel (1961-63)               | 1,071      |
| 40. | Scott McCandlish (1970-72)         | 1,026      |
| 41. | Mac Caldwell (1963-65)             | 1,013      |
| --  | <b>Mamadi Diane (2006-present)</b> | <b>911</b> |

### **Head Coach Dave Leitao**

- 2007 ACC Coach of the Year
- First Virginia coach to win the honor since Terry Holland in 1982
- 56-45 record in his fourth season at Virginia, including a 23-25 mark in the ACC
- Overall record of 136-114 in his ninth season as a head coach

### **At Home at John Paul Jones Arena**

- Virginia has an all-time record of 32-9 at John Paul Jones Arena
- UVa was 13-7 at home during the 2007-08 season
- The Cavaliers posted a 16-1 home record in 2006-07 in the first season in John Paul Jones Arena

### **Baker, Diane, Soroye Named Virginia's Captains**

- Calvin Baker, Mamadi Diane, and Tunji Soroye are Virginia's captains for 2008-09
- This season marks the first year each player has served as a captain

### **Sene Cleared to Play**

- Freshman center Assane Sene was held out of the first three games of the season pending the resolution of his eligibility status
- "Because of a recent NCAA interpretation, there are some aspects of Assane's pre-college enrollment that must be reviewed further," Virginia Athletics Director Craig Littlepage said on Nov. 16.
- Sene was ruled eligible to play on Nov. 25
- He made his collegiate debut on Nov. 28 at Syracuse

### **Virginia Signs Two to Letters of Intent**

- The Cavaliers signed two recruits to National Letters of Intent during the November signing period
- Jontel Evans, a 5-11 guard from Hampton, Va., and Tristan Spurlock, a 6-7 forward from Woodbridge, Va., will join the Cavaliers in 2009-10

### **Up Next**

- The Cavaliers will continue their three-game homestand on Saturday as they host Auburn
- The Tigers are the first SEC team to visit Charlottesville during the regular season since Vanderbilt in December of 1995



# 2008-09 VIRGINIA BASKETBALL

## THE LAST TIME ...

### VIRGINIA INDIVIDUALS

- **Scored 30 points:** Sean Singletary (34) vs. Virginia Tech (1/16/08)
- **Scored 40 points:** Sean Singletary (41) at Miami (3/1/08)
- **Two players with 20 points:** Sylven Landesberg (28) and Mike Scott (26) vs. VMI (11/16/08)
- **Three players with 20 points:** Chris Williams (27), Roger Mason, Jr. (22) and Donald Hand (20) vs. Duke (1/5/00)
- **Four players with 20 points:** Chris Williams (23), Donald Hand (22), Adam Hall (21), and Travis Watson (20) vs. Georgetown (3/15/00)
- **A player with back-to-back 25-point games:** J.R. Reynolds (28) vs. Albany (3/16/07) and (26) vs. Tennessee (3/18/07)
- **One player scored in double figures:** Adrian Joseph (10) vs. Puerto Rico-Mayaguez (12/21/06)
- **Five players scored in double figures:** Sylven Landesberg (16), Sammy Zeglinski (14), Calvin Baker (14), Mike Scott (10) and Jerome Meyinsse (10) at Syracuse (11/28/08)
- **Six players scored in double figures:** Sean Singletary (27), Adrian Joseph (13), Jamil Tucker (13), Mamadi Diane (12), Calvin Baker (11), Laurynas Mikalauskas (11), vs. Maryland (3/9/08)
- **Seven players scored in double figures:** Cornel Parker (20), Junior Burrough (15), Ted Jeffries (14), Cory Alexander (13), Jason Williford (12), Yuri Barnes (11) and Doug Smith (11) vs. Clemson (1/13/93)
- **Had 15 rebounds:** Mike Scott (17) vs. Liberty (11/25/08)
- **Had 20 rebounds:** Travis Watson (20) vs. Wofford (1/2/03)
- **Had 25 rebounds:** Bob Mortell (25) vs. Washington & Lee (2/27/60)
- **Two players with 10 rebounds:** Mike Scott (11) and Adrian Joseph (10) vs. Longwood (12/7/07)
- **Three players with 10 rebounds:** Yuri Barnes (13), Jason Williford (12) and Junior Burrough (11) vs. Rice (12/4/93)
- **Double-Double:** Mike Scott (10 pts, 10 rebs) at Syracuse (11/28/08)
- **Two players had a double-double:** Adrian Joseph (23 pts, 11 rebs) and Mike Scott (10 pts, 13 rebs) at Penn (11/23/07)
- **Three players had a double-double:** Jason Williford (10 pts, 15 rebs), Ted Jeffries (23 pts, 10 rebs), and Cornel Parker (11 pts, 11 rebs) at William & Mary (1/25/93)
- **Double-Double with points and assists:** Sean Singletary (22 pts, 10 assts) vs. Old Dominion (3/24/08)
- **Triple-Double:** Ralph Sampson (15 pts, 22 rebs, 10 blks) vs. Old Dominion (12/29/79)
- **Four Double-Doubles in a row:** Travis Watson (29 pts, 12 rebs) at NC State (2/6/02), (20 pts, 10 rebs) vs. Clemson (2/10/02), (17 pts, 10 rebs) vs. UNC (2/12/02), (13 pts, 12 rebs) at Wake (2/17/02)
- **20 points and 20 rebounds:** Travis Watson (21 pts, 20 rebs) vs. Wofford (1/2/03)
- **10 assists:** Sean Singletary (10) vs. Old Dominion (3/24/08)
- **5 Blocked Shots:** Jason Cain (5) vs. UNC (1/19/06)
- **5 Steals:** Sean Singletary (7) vs. NC State (2/24/08)
- **Led UVA in Points, Rebounds and Assists:** Sean Singletary (20 pts, 5 rebs, 10 assts) vs. Ga. Tech (3/13/08)
- **Hit a last second shot to win a game:** Sean Singletary vs. Duke (2/1/07) [jumper with one second in OT]; J.R. Reynolds vs. Loyola Marymount (12/23/04) [layup with 1.5 seconds in regulation]
- **Played every minute:** Sean Singletary vs. Virginia Tech (2/12/05)
- **Played 40 or more minutes:** Adrian Joseph (42) at Virginia Tech (2/2/08)

### VIRGINIA TEAM

- **Won in Overtime:** vs. Duke, 68-66 (2/1/07)
- **Lost in Overtime:** at Virginia Tech, 65-72 (2/2/08)
- **Played Two Overtimes:** vs. Maryland, L 89-92 (2/19/05)
- **Played Three Overtimes:** vs. Georgetown, L 111-115 (3/15/00)
- **Shot 70 percent for a Half:** 72.2% (13-18) vs. Wake Forest 2nd Half (2/24/96)
- **Shot 60 percent in a Game:** 61.0% (36-59) vs. LIU (11/17/00)
- **Shot less than 30 percent in a Game:** 27.9% (17-61) vs. North Carolina (3/10/06)
- **Shot 90 percent from the free throw line:** 94.7% (18-19) vs. Georgia Tech (2/24/07)
- **Shot 50 percent from 3-point line:** 50.0% (9-18) at Boston College (2/17/08)
- **Shot less than 30 percent in a half:** 29.0% (9-31) in 2nd Half at Wake Forest (3/3/07)
- **Shot less than 20 percent in a half:** 18.9% (7-37) in the 1st half at Duke (1/13/01)
- **Shot 55 percent or better and lost:** 56.9% (29-51) vs. Duke (3/14/03)
- **Attempted 50 FTs:** 52 (made 34) vs. Howard (12/12/94)
- **Made 30 FTs:** 31 (36 att.) vs. Tennessee (3/18/07)
- **Made 10 3-pt FGs:** 13 vs. Liberty (11/25/08)
- **Failed to make a 3-pt FG:** at Georgia Tech (12/4/05)
- **Had 50 rebounds:** 50 vs. VMI (11/16/08)
- **Had 25 assists:** 27 vs. Howard (11/21/01)
- **Had 15 steals:** 16 vs. NC State (2/24/08)
- **Had 10 blocks:** 12 vs. Longwood (2/13/07)
- **Scored 50 pts in a half:** 50 vs. Liberty, 2nd half (11/25/08)
- **Scored 60 pts in a half:** 60 vs. Gonzaga, 1st half (1/3/07)
- **Scored 70 pts in a half:** 70 vs. Coastal Carolina, 2nd half (10/20/00)
- **Scored 100 pts (ACC):** 103 vs. Maryland (1/16/07)
- **Scored 100 pts (non-conf):** 107 vs. VMI (11/16/08)
- **Scored under 20 pts in 1st half:** 17 at Ga. Tech (12/4/05)
- **Scored under 20 pts in 2nd half:** 12 vs. UNC (2/11/98)
- **Scored under 50 pts in a game:** 49 at Stanford (3/14/06)

### OPPONENT INDIVIDUALS

- **Scored 30 points:** Chavis Holmes (31), VMI (11/16/08)
- **Scored 35 points:** J.J. Redick (40), Duke (1/28/06)
- **Scored 40 points:** J.J. Redick (40), Duke (1/28/06)
- **Scored 50 points:** Len Chappell (50), Wake (2/12/62)
- **Two players with 20 points:** Seth Curry (26), Kyle Ohman (26), Anthony Smith (21), Liberty (11/25/08)
- **Three players with 20 points:** Seth Curry (26), Kyle Ohman (26), Anthony Smith (21), Liberty (11/25/08)
- **Two players with 30 points:** Trevor Powell (31) and Tony Smith (31), Marquette (2/3/90)
- **Five players scored in double figures:** Chavis Holmes (31), Travis Holmes (20), Austin Kenon (18), Willie Bell (14) and Keith Gabriel (14), VMI (11/16/08)
- **Six players scored in double figures:** Chris Paul (21), Justin Gray (17), Eric Williams (15), Jamaal Levy (12), Taron Downey (11) and Vytas Danelius (10), Wake Forest (1/2/05)
- **Seven players scored in double figures:** Stanley Burrell (15), Drew Lavender (13), C.J. Anderson (12), B.J. Raymond (12), Josh Duncan (11), Charles Bronson (11), and Jason Love (10), at Xavier (1/3/08)
- **Double-Double:** Artsiom Parakhouski (16 pts, 12 rebs), Radford (11/21/08)

- **Two players had a double-double:** Donte Green (20 pts, 10 rebs) and Paul Harris (10 pts, 14 rebs), Syracuse (12/5/07)
- **Had 15 rebounds:** Al Thornton (16), Florida State (2/17/07)
- **Had 20 rebounds:** Tim Duncan (23), Wake (2/22/97)
- **Had 10 assists:** Cliff Hammonds (11), Clemson (2/7/08)
- **5 Blocked Shots:** Rick Jackson (5), at Syracuse (11/28/08)
- **5 Steals:** Al Nolen, Minnesota (12/2/08)
- **Hit a last second shot to win a game:** Deron Washington of Virginia Tech (1/16/08) [0.0 seconds in overtime]

### OPPONENT TEAM

- **Shot less than 30 percent in a Game:** 28.3% (17-60) Longwood (12/7/07)
- **Shot less than 30 percent in a Game (ACC):** 29.0% (20-69), Wake Forest (2/24/96)
- **Shot 60 percent in a Game:** 63.8% (37-58), at Xavier (1/3/08)
- **Shot 55 percent or better and lost:** 55.2% (32-58), Iowa State (12/31/03)
- **Scored 100 pts:** 108, at Xavier (1/3/08)
- **Scored 60 pts in a half:** 60, at Miami, 2nd half (3/1/08)
- **Scored under 20 pts in 1st half:** 18, NC State (2/24/08)
- **Scored under 20 pts in 2nd half:** 18 at Richmond (11/22/05)
- **Scored under 50 pts in a game:** 49, Longwood (2/13/07)
- **Had 25 assists:** 27, at Xavier (1/3/08)
- **Had 15 steals:** 15, VMI (11/16/08)
- **Had 10 blocks:** 10 vs. Radford (11/21/08)
- **Failed to make a 3-pt FG:** vs. Arizona State (11/27/99)



# 2008-09 VIRGINIA BASKETBALL

## 2008-09 VIRGINIA BASKETBALL ROSTER

| NO. | NAME               | POS. | HT.  | WT. | CLASS            | HOMETOWN/HIGH SCHOOL (Previous School)            |
|-----|--------------------|------|------|-----|------------------|---------------------------------------------------|
| 2   | Mustapha Farrakhan | G    | 6-4  | 179 | So.              | Harvey, Ill./Thornton Township                    |
| 4   | Calvin Baker *     | G    | 6-2  | 186 | Jr.              | Newport News, Va./Woodside (William & Mary)       |
| 5   | Assane Sene        | C    | 7-0  | 234 | Fr.              | Saint-Louis, Senegal/South Kent                   |
| 12  | Jamil Tucker       | F    | 6-9  | 241 | Jr.              | Gary, Ind./West Side                              |
| 13  | Sammy Zeglinski    | G    | 6-0  | 179 | Fr. <sup>%</sup> | Philadelphia, Pa./The William Penn Charter School |
| 15  | Sylvan Landesberg  | G    | 6-6  | 205 | Fr.              | Flushing, N.Y./Holy Cross                         |
| 21  | Tunji Soroye *     | C    | 6-11 | 252 | Sr. <sup>%</sup> | Dugbe Ibadan, Nigeria/Montrose Christian School   |
| 22  | Will Sherrill      | F    | 6-9  | 221 | So.              | New York, N.Y./Phillips Academy Andover           |
| 23  | Jeff Jones         | G    | 6-4  | 200 | So.              | Chester, Pa./Monsignor Bonner                     |
| 24  | Mamadi Diane *     | G/F  | 6-5  | 204 | Sr.              | Potomac, Md./DeMatha Catholic                     |
| 25  | John Brandenburg   | C    | 6-11 | 241 | Fr.              | Des Peres, Mo./De Smet Jesuit                     |
| 32  | Mike Scott         | F    | 6-8  | 233 | So.              | Chesapeake, Va./Hargrave Military Academy         |
| 45  | Solomon Tat        | G/F  | 6-5  | 223 | Jr.              | Jos Plateau, Nigeria/Community Christian School   |
| 55  | Jerome Meyinsse    | F/C  | 6-9  | 245 | Jr.              | Baton Rouge, La./McKinley                         |

\* Tri-Captain

% Medical Hardship waiver request approved in 2008

### HEAD COACH:

Dave Leitao

### ASSISTANT COACHES:

Bill Courtney

Drew Diener

Steve Seymour

### DIRECTOR OF BASKETBALL OPERATIONS:

Rick Brunson

### STRENGTH & CONDITIONING COACH:

Shaun Brown

### ASSISTANT DIR. OF OPERATIONS/VIDEO:

Tim Mein

### ATHLETIC TRAINER:

Ethan Saliba

### PRONUNCIATION GUIDE

Mamadi Diane

Mom-uh-dee Dee-on-ee

Mustapha Farrakhan

Moo-sta-fa Fair-uh-con

Sylvan Landesberg

Sill-ven

Dave Leitao

Lay-toe

Jerome Meyinsse

Me-yin-see

Assane Sene

Uh-sahn Sen

Tunji Soroye

Ton-jee Suh-roy-yay

Jamil Tucker

Ja-mill

Sammy Zeglinski

Zuh-glin-ski



# 2008-09 VIRGINIA BASKETBALL

## JOHN PAUL JONES ARENA RECORDS

### VIRGINIA PLAYERS

**Points:** 40, J.R. Reynolds  
vs. Wake Forest, 1/21/07

**Most 1st Half Points:** 23, Sean Singletary  
vs. Virginia Tech, 1/16/08

**Most 2nd Half Points:** 24, Sammy Zeglinski  
vs. Liberty, 11/25/08

**Rebounds:** 18, Mike Scott  
vs. VMI, 11/16/08

**Field Goals:** 12, J.R. Reynolds  
vs. Wake Forest, 1/21/07  
12, Sean Singletary  
vs. Virginia Tech, 1/16/08

**Field Goal Attempts:** 21, three times  
Last by Sean Singletary  
vs. Virginia Tech, 1/16/08

**Field Goal Pct.:** .857 (6-7), Adrian Joseph  
vs. Bradley, 3/26/08

**3-Point Field Goals:** 7, Sean Singletary  
vs. Gonzaga, 1/3/07

**3-Point FG Attempts:** 12, Sean Singletary  
vs. Gonzaga, 1/3/07  
12, Sean Singletary  
vs. Georgia Tech, 2/24/07

**3-Point FG Pct.:** .833 (5-6), Mamadi Diane  
vs. Arizona, 11/12/06

**Free Throws Made:** 14, Sean Singletary  
vs. Hampton, 12/16/06

**Free Throw Attempts:** 16, Sean Singletary  
vs. Hampton, 12/16/06

**FT Pct.:** 1.000 (12-12), Sean Singletary  
vs. UNC Asheville, 11/22/06

**Assists:** 10, three times by Sean Singletary  
last vs. Old Dominion, 3/24/08

**Steals:** 7, Sean Singletary  
vs. NC State, 2/24/08

**Blocks:** 3, Tunji Soroye  
vs. Longwood, 2/13/07  
3, Mike Scott  
vs. Duke, 3/5/08 & Richmond, 3/18/08

### VIRGINIA TEAM

**Most Points:** 108 vs. Gonzaga, 1/3/07

**Fewest Points:** 51 vs. Clemson, 2/7/08

**Most 1st Half:** 60 vs. Gonzaga, 1/3/07

**Fewest 1st Half:** 24 vs. Clemson, 2/7/08

**Most 2nd Half:** 57 vs. Arizona, 11/12/06

**Fewest 2nd Half:** 25 vs. Va. Tech, 1/16/08

**Rebounds:** 54 vs. UMES, 11/26/06

**Field Goals:** 43 vs. VMI, 11/16/08

**Field Goal Attps.:** 79 vs. VMI, 11/16/08

**Field Goal Pct.:** .547 (29-53)  
vs. Vermont, 11/11/07

**3-Pt. FG:** 18 vs. Gonzaga, 1/3/07

**3-Pt. FG Attempts:** 36 vs. Georgia Tech,  
1/27/08

**3-Point FG Pct.:** .625 (10-16)  
vs. Virginia Tech, 3/1/07

**Free Throws:** 39 vs. Maryland, 1/16/07

**FT Attempted:** 49 vs. Maryland, 1/16/07

**Free Throw Pct.:** .964 (27-28)  
vs. American, 12/28/06

**Assists:** 24 vs. Howard, 11/14/07  
24 vs. VMI, 11/16/08

**Steals:** 16 vs. NC State, 2/24/08

**Blocks:** 12 vs. Longwood, 2/13/07

**Most Turnovers:** 21 vs. Longwood, 12/7/07  
21 vs. Hampton, 12/19/07

**Least Turnovers:** 6 vs. Boston Coll., 1/19/08

### OPPONENT PLAYERS

**Points:** 32, K.C. Rivers  
Clemson, 2/7/08  
17, three times  
Last by Kyle Ohman  
Liberty, 11/25/08

**Most 1st Half Points:** 23, Al Thornton  
Florida State, 2/17/07

**Most 2nd Half Points:** 16, Al Thornton  
Florida State, 2/17/07

**Rebounds:** 12, Al Thornton  
Florida State, 2/17/07

**Field Goals:** 12, K. C. Rivers  
Clemson, 2/7/08  
23, Al Thornton  
Florida State, 2/17/07

**Field Goal Attempts:** 23, Dominique Jones  
USE, 11/19/08

**Field Goal Pct.:** .833 (5-6), Frank Hassell  
Old Dominion, (3/24/08)  
.833 (5-6), Matt Salley  
Bradley, 3/26/08

**3-Point Field Goals:** 8, K.C. Rivers  
Clemson, 2/7/08

**3-Pt. FG Attempts:** 12, Jeremy Crouch  
Bradley, 3/26/08

**3-Pt. FG Pct.:** .750 (6-8), Derek Raivio  
Gonzaga, 1/3/07  
.750 (6-8), Kyle Ohman  
Liberty, 11/25/08

**Free Throws Made:** 8, Ivan Radenovic  
Arizona, 11/12/06

**FT Attempted:** 12, Gani Lawal  
Georgia Tech, 1/27/08

**FT Pct.:** .875 (7-8), Kevin Anderson  
Richmond, 3/18/08

**Assists:** 11, Cliff Hammonds  
Clemson, 2/7/08

**Steals:** 4, six times  
Last by Willie Bell  
VMI, 11/16/08

**Blocks:** 6, Eric Hall  
Radford, 11/21/08

### OPPONENT TEAM

**Most Points:** 97, VMI, 11/16/08

**Fewest Points:** 49, Longwood, 2/13/07

**Most 1st Half:** 49, Arizona, 11/12/06

**Fewest 1st Half:** 18, NC State, 2/24/08

**Most 2nd Half:** 61, Gonzaga, 1/3/07

**Fewest 2nd Half:** 20, Longwood, 2/13/07

**Rebounds:** 47, Virginia Tech, 1/16/08

**Field Goals:** 37, VMI, 11/16/08

**Field Goal Attps.:** 79, VMI, 11/16/08

**Field Goal Pct.:** .566 (30-53)  
Liberty, 11/25/08

**3-Pt. FG:** 16, Clemson, 2/7/08

**3-Pt. FG Attempts:** 39, Hartford, 12/30/07

**3-Point FG Pct.:** .615 (16-26)  
Clemson, (2/7/08)

**Free Throws:** 25, Gonzaga, 1/3/07

**FT Attempted:** 29, Gonzaga, 1/3/07  
Georgia Tech, 1/27/08

**Free Throw Pct.:** .944 (17-18)  
American, 12/28/06

**Assists:** 22, Clemson, 2/7/08

**Steals:** 15, VMI, 11/16/08

**Blocks:** 10, Radford, 11/21/08

**Most Turnovers:** 25, NC State, 2/24/08

**Least Turnovers:** 6, Miami, 2/3/07

### RECORD AT JPJA

2006-07 to present 41 games..... 32-9

### LONGEST WIN STREAK

**12 games**  
from 1/16/07 vs. Maryland  
through 11/27/07 vs. Northwestern

### LONGEST LOSING STREAK

**3 games**  
from 1/27/08 vs. Georgia Tech  
through 2/12/08 vs. North Carolina

### MISCELLANEOUS

**Biggest Comeback:** 19 points  
vs. Arizona, 11/12/06

**Biggest Lead Given up in a Loss:** 14 points  
vs. Bradley, 3/26/08

**Largest Lead:** 45 points  
vs. Northwestern, 11/27/07

**Biggest Deficit:** 38 points  
vs. Clemson, 2/7/08

**Largest Margin of Victory:** 42 points,  
vs. Northwestern, 11/27/07

**Largest Margin of Defeat:** 31 points,  
vs. Clemson, 2/7/08

**Overtime Games (Record):** 3 (1-2)  
Last: 82-92 loss vs. Georgia Tech, 1/27/08



# 2008-09 VIRGINIA BASKETBALL

## GAME #1 • NOVEMBER 16, 2008

VMI 97  
AT VIRGINIA 107

| VMI (1-1)  |     | REB   |       |       |    |    |    |    |    |  |
|------------|-----|-------|-------|-------|----|----|----|----|----|--|
| Player     | MP  | FG    | FT    | (0-1) | A  | TO | BS | S  | TP |  |
| Bell       | 31  | 6-8   | 2-2   | 4-6   | 3  | 5  | 0  | 4  | 14 |  |
| Burks      | 20  | 0-2   | 0-0   | 1-3   | 2  | 3  | 0  | 1  | 0  |  |
| C. Holmes  | 37  | 11-20 | 6-7   | 0-5   | 3  | 2  | 0  | 2  | 31 |  |
| Kenon      | 23  | 7-13  | 2-2   | 2-5   | 2  | 1  | 0  | 1  | 18 |  |
| T. Holmes  | 30  | 7-11  | 4-4   | 2-4   | 4  | 6  | 0  | 3  | 20 |  |
| Brownfield | 8   | 0-2   | 0-0   | 0-0   | 1  | 0  | 0  | 0  | 0  |  |
| Gabriel    | 31  | 6-18  | 0-0   | 1-4   | 1  | 1  | 3  | 1  | 14 |  |
| Sparks     | 20  | 0-5   | 0-0   | 1-2   | 1  | 1  | 0  | 3  | 0  |  |
| Whiting    | 0+  | 0-0   | 0-0   | 0-0   | 0  | 0  | 0  | 0  | 0  |  |
| Team       |     |       |       | 5-6   |    |    |    |    |    |  |
| Totals     | 200 | 37-79 | 14-15 | 16-35 | 17 | 19 | 3  | 15 | 97 |  |
|            |     | .468  | .933  |       |    |    |    |    |    |  |

| VIRGINIA (1-0) |     | REB   |       |       |    |    |    |    |     |  |
|----------------|-----|-------|-------|-------|----|----|----|----|-----|--|
| Player         | MP  | FG    | FT    | (0-1) | A  | TO | BS | S  | TP  |  |
| Diane          | 27  | 6-15  | 2-3   | 5-7   | 1  | 0  | 1  | 1  | 14  |  |
| Scott          | 30  | 11-13 | 4-5   | 10-18 | 0  | 4  | 0  | 1  | 26  |  |
| Farrakhan      | 11  | 1-5   | 0-0   | 0-0   | 0  | 2  | 0  | 0  | 2   |  |
| Baker          | 21  | 2-4   | 0-0   | 1-5   | 7  | 5  | 0  | 4  | 4   |  |
| Landesberg     | 36  | 10-17 | 8-11  | 6-8   | 8  | 3  | 0  | 3  | 28  |  |
| Tucker         | 17  | 6-8   | 2-4   | 0-3   | 0  | 2  | 1  | 0  | 14  |  |
| Zeglinski      | 31  | 4-9   | 2-5   | 0-4   | 6  | 3  | 1  | 2  | 11  |  |
| Jones          | 27  | 3-8   | 0-0   | 0-3   | 2  | 1  | 1  | 1  | 8   |  |
| Team           |     |       |       | 1-2   |    |    |    |    |     |  |
| Totals         | 200 | 43-79 | 18-28 | 23-50 | 24 | 20 | 4  | 12 | 107 |  |
|                |     | .544  | .643  |       |    |    |    |    |     |  |

3-Point Field Goals: (VMI)--(9-31/.290) C. Holmes (3-7), T. Holmes (2-3), Kenon (2-7), Gabriel (2-9), Bell (0-1), Burks (0-1), Brownfield (0-1), Sparks (0-2). (UVA)--(3-16/.188) Jones (2-5), Zeglinski (1-2), Farrakhan (0-1), Baker (0-1), Tucker (0-1), Landesberg (0-2), Diane (0-4).

|               |       |    |     |
|---------------|-------|----|-----|
| VMI           | 45    | 52 | 97  |
| Virginia      | 51    | 56 | 107 |
| Attendance -- | 9,955 |    |     |

Sylvan Landesberg scored 28 points, grabbed eight rebounds and had eight assists, and Mike Scott added career highs of 26 points and 18 rebounds to lead Virginia to a season-opening 107-97 victory over VMI at John Paul Jones Arena. Mamadi Diane and Jamil Tucker each added 14 points, and Sammy Zeglinski scored 11 points for the Cavaliers.

The victory was the 11th consecutive season-opening victory for Virginia.

Landesberg's 28 points are the most by a Virginia freshman in his collegiate debut and tied for the second most by an ACC freshman in his first game.

Scott tied a school record with 10 offensive rebounds and his 18 total rebounds were the most by a Cavalier since Travis Watson had 20 rebounds against Wofford on Jan. 2, 2003.

A 28-9 run gave Virginia a 36-19 lead with 10:14 left to play in the first half, but the Keydets rallied to cut the UVA lead to 51-45 at halftime. Scott had 14 first half points for the Cavaliers, Landesberg had 13 and Tucker 10.

The game was tied 82-82 with 6:47 to play when Virginia went on a 10-2 run to take control of the game. A jumper by Scott gave Virginia the lead for good at 84-82 with 6:30 remaining and two three-pointers by Jeff Jones completed the run. VMI didn't get closer than four points the rest of the game.

The Cavaliers shot 54.4 percent (43-79) from the field, out-rebounded the Keydets 50-35 and had 24 assists. VMI shot 46.8 percent (37-79) from the field, 93.3 percent (14-15) from the free throw line and had 15 steals. Virginia shot 64.3 percent (18-28) from the free throw line.

Twinn brothers Chavis and Travis Holmes led VMI. Chavis Holmes scored a game-high 31 points and Travis Holmes had 20 points. Austin Kenon added 18 points, while Willie Bell and Keith Gabriel each scored 14 points.

"With so many possessions, it is a difficult style to play against. It affected everything that we do: our lineups, holding the big guys out because it would be very difficult for them to guard on the perimeter. They play you against yourself, and it was a difficult preparation for us -- getting us ready to go against what we do every day, so I'm just glad that fortunately we won." - Dave Leitao

## GAME #2 • NOVEMBER 19, 2008

USF 75  
AT VIRGINIA 77

| USF (1-1)     |     | REB   |      |       |    |    |    |   |    |  |
|---------------|-----|-------|------|-------|----|----|----|---|----|--|
| Player        | MP  | FG    | FT   | (0-1) | A  | TO | BS | S | TP |  |
| Williams      | 20  | 0-1   | 0-0  | 1-4   | 0  | 1  | 1  | 0 | 0  |  |
| Ajayi         | 9   | 1-4   | 0-2  | 1-2   | 0  | 0  | 0  | 0 | 2  |  |
| Howard        | 28  | 5-9   | 1-2  | 0-2   | 3  | 5  | 0  | 0 | 12 |  |
| Jones         | 38  | 10-23 | 3-4  | 3-5   | 5  | 3  | 1  | 1 | 23 |  |
| Verdejo       | 37  | 9-15  | 0-2  | 1-2   | 1  | 2  | 0  | 0 | 22 |  |
| Espinosa      | 20  | 3-4   | 0-0  | 2-6   | 2  | 1  | 2  | 0 | 6  |  |
| Leemow        | 17  | 0-2   | 0-0  | 0-1   | 2  | 0  | 0  | 0 | 0  |  |
| Rivas Sanchez | 31  | 4-7   | 2-2  | 2-9   | 0  | 2  | 0  | 1 | 10 |  |
| Team          |     |       |      | 3-8   |    |    |    |   |    |  |
| Totals        | 200 | 32-65 | 6-12 | 13-39 | 13 | 14 | 4  | 2 | 75 |  |
|               |     | .492  | .500 |       |    |    |    |   |    |  |

| VIRGINIA (2-0) |     | REB   |       |       |    |    |    |   |    |  |
|----------------|-----|-------|-------|-------|----|----|----|---|----|--|
| Player         | MP  | FG    | FT    | (0-1) | A  | TO | BS | S | TP |  |
| Diane          | 30  | 6-14  | 1-2   | 1-3   | 1  | 2  | 0  | 0 | 13 |  |
| Scott          | 32  | 4-9   | 2-2   | 4-6   | 1  | 2  | 0  | 2 | 10 |  |
| Meynsse        | 6   | 0-0   | 0-0   | 0-0   | 0  | 1  | 0  | 0 | 0  |  |
| Farrakhan      | 5   | 0-0   | 0-0   | 0-0   | 0  | 0  | 0  | 0 | 0  |  |
| Baker          | 17  | 1-5   | 1-4   | 1-1   | 2  | 1  | 0  | 0 | 3  |  |
| Tucker         | 27  | 4-8   | 5-8   | 0-7   | 1  | 0  | 1  | 1 | 15 |  |
| Zeglinski      | 22  | 2-7   | 4-4   | 1-5   | 4  | 1  | 0  | 1 | 9  |  |
| Landesberg     | 31  | 8-15  | 4-6   | 1-4   | 0  | 1  | 0  | 3 | 21 |  |
| Soroye         | 15  | 1-1   | 1-2   | 3-6   | 0  | 1  | 2  | 1 | 3  |  |
| Jones          | 15  | 1-8   | 0-0   | 0-0   | 1  | 0  | 0  | 0 | 3  |  |
| Team           |     |       |       | 6-7   |    |    |    |   |    |  |
| Totals         | 200 | 27-67 | 18-28 | 17-39 | 10 | 10 | 3  | 8 | 77 |  |
|                |     | .403  | .643  |       |    |    |    |   |    |  |

3-Point Field Goals: (USF)--(5-15/.333) Verdejo (4-7), Howard (1-2), Leemow (0-2), Jones (0-4). (UVA)--(5-19/.263) Tucker (2-3), Landesberg (1-2), Zeglinski (1-3), Jones (1-5), Scott (0-1), Baker (0-1), Diane (0-4).

|               |       |    |    |
|---------------|-------|----|----|
| USF           | 34    | 41 | 75 |
| Virginia      | 34    | 43 | 77 |
| Attendance -- | 8,810 |    |    |

Sylvan Landesberg scored on a layup with 13 seconds left in the game to give Virginia the lead for good at 76-75 and then added a free throw six seconds later to account for the final margin of victory as the Cavaliers defeated the University of South Florida 77-75 at John Paul Jones Arena.

Landesberg finished with a team-high 21 points and also had four rebounds and three steals. He is the first Virginia freshman since Gary Forbes in 2003-04 to lead the team in scoring in each of the first two games of the season.

Jamil Tucker added a career-high 15 points for the Cavaliers and led the team with seven rebounds. Mamadi Diane added 13 points, while Mike Scott scored 10 points and had six rebounds.

USF jumped out to a 10-2 lead 5:01 into the game, but UVA battled back and to tie the game 34-34 at halftime. Dominique Jones scored 13 points in the first half for USF and Diane had 10 first half points for the Cavaliers.

Virginia trailed by as many as six points in the second half (61-55 with 9:06 to play) before rallying for the victory. Landesberg and Tucker each scored 12 points in the second half to lead UVA.

The Cavaliers shot 40.3 percent (27-67) from the field, including 26.3 percent (5-19) from three-point range, and 64.3 percent (18-28) from the free throw line. Virginia had eight steals and turned the ball over only 10 times in the game. USF shot 49.2 percent (32-65) from the field, including 33.3 percent (5-15) from three-point range, and 50 percent (6-12) from the free throw line. The Bulls turned the ball over 14 times.

Jones finished with a game-high 23 points to lead USF and Jesus Verdejo scored 22 points. Chris Howard scored 12 points for the Bulls and Alex Rivas Sanchez added 10 points and nine rebounds.

"Without playing particularly well today, we still were able to win. And were able to do a little bit 'guttier'. In the last five minutes, we were finally getting some stops that we weren't successful in stringing together in the previous 35 (minutes). We had some timely plays on the offensive end and a couple of mishaps that we didn't pay prices for." - Dave Leitao

## GAME #3 • NOVEMBER 21, 2008

RADFORD 66  
AT VIRGINIA 68

| RADFORD (2-1) |     | REB   |       |       |   |    |    |   |    |  |
|---------------|-----|-------|-------|-------|---|----|----|---|----|--|
| Player        | MP  | FG    | FT    | (0-1) | A | TO | BS | S | TP |  |
| Lynch-Flohr   | 27  | 6-12  | 3-6   | 1-2   | 1 | 1  | 1  | 0 | 15 |  |
| Parakhouski   | 26  | 6-16  | 4-9   | 6-12  | 0 | 1  | 0  | 2 | 16 |  |
| McDuffy       | 35  | 4-8   | 2-2   | 0-3   | 1 | 2  | 1  | 0 | 13 |  |
| Johnson       | 34  | 2-7   | 1-2   | 0-2   | 2 | 4  | 1  | 0 | 6  |  |
| Thomas        | 37  | 3-11  | 4-4   | 2-6   | 3 | 3  | 1  | 1 | 10 |  |
| Austin        | 5   | 0-1   | 0-2   | 0-0   | 0 | 1  | 0  | 0 | 0  |  |
| McFarlin      | 1   | 0-0   | 0-0   | 0-0   | 0 | 0  | 0  | 0 | 0  |  |
| Martin        | 9   | 0-1   | 0-0   | 0-1   | 0 | 1  | 0  | 0 | 0  |  |
| Hall          | 26  | 3-6   | 0-0   | 3-9   | 0 | 2  | 6  | 0 | 6  |  |
| Team          |     |       |       | 2-5   |   |    |    |   |    |  |
| Totals        | 200 | 24-62 | 14-25 | 14-40 | 7 | 15 | 10 | 3 | 66 |  |
|               |     | .387  | .560  |       |   |    |    |   |    |  |

| VIRGINIA (3-0) |     | REB   |       |       |   |    |    |   |    |  |
|----------------|-----|-------|-------|-------|---|----|----|---|----|--|
| Player         | MP  | FG    | FT    | (0-1) | A | TO | BS | S | TP |  |
| Diane          | 24  | 1-9   | 1-2   | 3-5   | 1 | 0  | 0  | 0 | 3  |  |
| Scott          | 27  | 2-7   | 1-3   | 2-5   | 1 | 0  | 0  | 0 | 5  |  |
| Soroye         | 24  | 3-5   | 2-2   | 2-5   | 0 | 0  | 2  | 2 | 8  |  |
| Baker          | 18  | 2-7   | 5-6   | 0-0   | 1 | 2  | 0  | 1 | 9  |  |
| Landesberg     | 34  | 9-15  | 3-4   | 1-4   | 0 | 4  | 0  | 1 | 22 |  |
| Farrakhan      | 4   | 0-2   | 0-0   | 0-1   | 0 | 1  | 0  | 0 | 0  |  |
| Tucker         | 16  | 2-6   | 0-0   | 3-6   | 0 | 2  | 0  | 1 | 4  |  |
| Zeglinski      | 26  | 4-8   | 3-3   | 0-5   | 1 | 2  | 0  | 1 | 11 |  |
| Sherrill       | 5   | 0-2   | 0-0   | 2-3   | 0 | 1  | 0  | 0 | 0  |  |
| Jones          | 13  | 1-3   | 4-4   | 0-2   | 0 | 1  | 0  | 0 | 6  |  |
| Brandenburg    | 5   | 0-0   | 0-0   | 0-1   | 0 | 0  | 1  | 0 | 0  |  |
| Tat            | 1   | 0-0   | 0-0   | 0-0   | 0 | 0  | 0  | 0 | 0  |  |
| Meynsse        | 3   | 0-1   | 0-0   | 0-0   | 0 | 1  | 0  | 0 | 0  |  |
| Team           |     |       |       | 3-6   |   |    |    |   |    |  |
| Totals         | 200 | 24-65 | 19-24 | 16-43 | 4 | 14 | 3  | 6 | 68 |  |
|                |     | .369  | .792  |       |   |    |    |   |    |  |

3-Point Field Goals: (Rad)--(4-12/.333) McDuffy (3-6), Johnson (1-3), Thomas (0-3). (UVA)--(1-9/.111) Landesberg (1-2), Scott (0-1), Zeglinski (0-1), Jones (0-1), Diane (0-2), Baker (0-2).

|               |        |    |    |
|---------------|--------|----|----|
| Radford       | 29     | 37 | 66 |
| Virginia      | 27     | 41 | 68 |
| Attendance -- | 10,311 |    |    |

Sylvan Landesberg scored a game-high 22 points and made two free throws with 29 seconds left to play to give Virginia the lead for good at 67-66 and the Cavaliers went on to a 68-66 victory over Radford at John Paul Jones Arena.

Landesberg finished with a game-high total of 22 points and he also had four rebounds. He scored 18 of his points in the second half.

Sammy Zeglinski was the only other player to score in double figures for UVA with 11 points and he had five rebounds. Calvin Baker added nine points for the Cavaliers and Tunji Soroye added eight points, five rebounds and blocked two shots. Baker scored five of UVA's last seven points in the final 2:35 of the game.

Radford led 29-27 at halftime with Joey Lynch-Flohr's nine points leading the Highlanders. Zeglinski had nine first half points for the Cavaliers. Neither team led by more than four points in the second half before Virginia came from behind in the closing minute for the victory.

UVA shot 36.9 percent (24-65) from the field, including just 11.1 percent (1-9) from three-point range, and 79.2 percent (19-24) from the free throw line. The Cavaliers out-rebounded the Highlanders 43-40. Radford shot 38.7 percent (24-62) from the field, including 4-12 from three-point range, and 56.0 percent (14-25) from the free throw line. The Highlanders blocked 10 of the Cavaliers' shots in the game.

Artsiom Parakhouski had a double-double for Radford with 16 points and 12 rebounds. Lynch-Flohr finished with 15 points, while Martell McDuffy scored 13 points and Kenny Thomas 10 for the Highlanders.

"By chance today, we made a play or two at the end or they didn't execute a play or two at the end, and we were fortunate to win. For the second consecutive game, we haven't exactly played the game we've intended to from day one in practice. If we don't make a decision to turn the corner, both psychologically and physically, these nights that we eek out wins are going to turn to losses, and unfortunately they're going to start stringing together." - Dave Leitao



# 2008-09 VIRGINIA BASKETBALL

## GAME #4 • NOVEMBER 25, 2008

**LIBERTY** 86  
**AT VIRGINIA** 82

| LIBERTY (2-1) |     | FG    |       | FT   | REB   |    | A | TO | BS | S  | TP |
|---------------|-----|-------|-------|------|-------|----|---|----|----|----|----|
| Player        | MP  |       |       |      | (O-T) |    |   |    |    |    |    |
| An. Smith     | 38  | 8-14  | 3-4   | 0-4  | 6     | 2  | 0 | 0  | 0  | 0  | 21 |
| Ohman         | 38  | 9-12  | 2-2   | 0-3  | 1     | 0  | 0 | 0  | 2  | 0  | 26 |
| Floyd         | 24  | 2-5   | 4-6   | 0-4  | 1     | 3  | 0 | 0  | 0  | 0  | 8  |
| Sanders       | 37  | 1-2   | 0-0   | 1-4  | 8     | 0  | 0 | 0  | 0  | 0  | 2  |
| Curry         | 38  | 9-17  | 4-6   | 1-3  | 1     | 3  | 0 | 1  | 0  | 1  | 26 |
| Stephene      | 13  | 1-3   | 0-0   | 0-2  | 4     | 1  | 0 | 0  | 0  | 0  | 3  |
| Spencer       | 5   | 0-0   | 0-0   | 0-0  | 0     | 0  | 0 | 0  | 0  | 0  | 0  |
| Au. Smith     | 4   | 0-0   | 0-0   | 0-0  | 0     | 1  | 0 | 0  | 0  | 0  | 0  |
| Weaver        | 3   | 0-0   | 0-2   | 0-1  | 0     | 1  | 0 | 0  | 0  | 0  | 0  |
| McMasters     | 0+  | 0-0   | 0-0   | 0-0  | 0     | 0  | 0 | 0  | 0  | 0  | 0  |
| Team          |     |       |       |      | 0-2   |    |   |    |    |    |    |
| Totals        | 200 | 30-53 | 13-20 | 2-23 | 21    | 11 | 0 | 5  | 5  | 86 |    |
|               |     | .566  | .650  |      |       |    |   |    |    |    |    |

| VIRGINIA (3-1) |     | FG    |       | FT    | REB   |    | A | TO | BS | S | TP |
|----------------|-----|-------|-------|-------|-------|----|---|----|----|---|----|
| Player         | MP  |       |       |       | (O-T) |    |   |    |    |   |    |
| Diane          | 27  | 0-6   | 0-0   | 0-2   | 2     | 1  | 1 | 0  | 0  | 0 | 0  |
| Scott          | 34  | 3-4   | 3-4   | 7-17  | 1     | 1  | 0 | 0  | 0  | 0 | 9  |
| Baker          | 25  | 5-9   | 2-2   | 0-3   | 5     | 3  | 0 | 1  | 15 |   |    |
| Zeglinski      | 31  | 8-13  | 2-3   | 0-2   | 4     | 5  | 0 | 2  | 24 |   |    |
| Landesberg     | 35  | 5-10  | 6-8   | 2-9   | 2     | 1  | 0 | 0  | 17 |   |    |
| Farrakhan      | 8   | 1-3   | 2-2   | 0-0   | 1     | 2  | 0 | 0  | 5  |   |    |
| Tucker         | 6   | 0-0   | 0-0   | 1-1   | 0     | 1  | 0 | 0  | 0  |   |    |
| Jones          | 29  | 4-12  | 0-0   | 0-1   | 3     | 0  | 0 | 2  | 10 |   |    |
| Iat            | 0+  | 0-0   | 0-0   | 0-0   | 0     | 0  | 0 | 0  | 0  |   |    |
| Meyinsse       | 5   | 1-1   | 0-0   | 1-1   | 0     | 0  | 0 | 0  | 0  | 0 | 2  |
| Team           |     |       |       |       | 0-1   |    |   |    |    |   |    |
| Totals         | 200 | 27-58 | 15-19 | 11-37 | 18    | 14 | 1 | 5  | 82 |   |    |
|                |     | .466  | .789  |       |       |    |   |    |    |   |    |

3-Point Field Goals: (LU)--(13-26/500) Ohman (6-8), Curry (4-8), An. Smith (2-6), Stephene (1-1), Sanders (0-1), Floyd (0-2). (UVA)--(13-32/406) Zeglinski (6-10), Baker (3-6), Jones (2-8), Landesberg (1-2), Farrakhan (1-3), Diane (0-3).

|               |       |    |    |
|---------------|-------|----|----|
| Liberty       | 35    | 51 | 86 |
| Virginia      | 32    | 50 | 82 |
| Attendance -- | 9,263 |    |    |

Seth Curry and Kyle Ohman each scored 26 points, and Anthony Smith scored 21 to lead Liberty to an 86-82 victory over Virginia at John Paul Jones Arena.

The Flames shot 56.6 percent (30-53) from the field for the game, including 50 percent (13-26) from three-point range. In the second half, Liberty shot 69.6 percent (16-23) from the field, including 60 percent (6-10) from three-point range. The Flames also shot 65 percent (13-20) from the free throw line, 72.2 percent (13-18) in the second half.

Sammy Zeglinski made the first start of his collegiate career and scored a career-high 24 points to lead the Cavaliers. Zeglinski also had a career high with six three-point field goals. Sylvan Landesberg scored 17 points and had nine rebounds, Calvin Baker scored 15 points and had five assists, and Jeff Jones scored 10 points for Virginia. Mike Scott had a game-high 17 rebounds for the Cavaliers.

UVA shot 46.6 percent (27-58) from the field, including 40.6 percent (13-32) from three-point range, and 78.9 percent (15-19) from the free throw line.

A three-pointer by Curry at the buzzer gave Liberty a 35-32 halftime lead. The Flames ran off six consecutive points to take a seven-point lead (78-71) with 1:14 left in the game. Virginia closed to within two points (83-81) with 16 seconds remaining to play, but Liberty hung on for the victory.

Virginia out-rebounded the Flames 37-23.

The loss ended the Cavaliers' 36-game November home winning streak, UVA's 16-game winning streak against Big South opponents and Virginia's 15-game winning streak against non-conference in-state opponents.

*"We lost the game before today even started. We have been flirting with disaster, or losses, for a while now and the ball fortunately bounced our way a couple of times. We were fortunate enough to win the last couple games. It didn't bounce our way this time. We've got to figure ourselves out, begin to start to play the game with some passion and energy, have some fun, and understand one another - our strengths and our weaknesses." - Dave Leitao*

## GAME #5 • NOVEMBER 28, 2008

**VIRGINIA** 70  
**AT SYRACUSE** 73

| VIRGINIA (3-2) |     | FG    |       | FT    | REB   |    | A | TO | BS | S | TP |
|----------------|-----|-------|-------|-------|-------|----|---|----|----|---|----|
| Player         | MP  |       |       |       | (O-T) |    |   |    |    |   |    |
| Landesberg     | 28  | 5-11  | 6-8   | 0-3   | 3     | 0  | 0 | 2  | 16 |   |    |
| Scott          | 37  | 5-10  | 0-0   | 5-10  | 4     | 0  | 0 | 1  | 10 |   |    |
| Sene           | 7   | 0-0   | 1-2   | 0-1   | 1     | 0  | 1 | 0  | 1  |   |    |
| Baker          | 31  | 6-10  | 1-1   | 0-3   | 3     | 4  | 0 | 4  | 14 |   |    |
| Zeglinski      | 29  | 6-12  | 0-0   | 0-4   | 2     | 5  | 0 | 2  | 14 |   |    |
| Farrakhan      | 3   | 1-3   | 0-0   | 0-0   | 0     | 0  | 0 | 0  | 2  |   |    |
| Tucker         | 2   | 0-2   | 0-0   | 1-2   | 0     | 0  | 0 | 0  | 0  |   |    |
| Soroye         | 10  | 0-1   | 0-0   | 0-1   | 0     | 0  | 0 | 0  | 0  |   |    |
| Jones          | 13  | 1-5   | 0-0   | 0-2   | 1     | 0  | 0 | 0  | 3  |   |    |
| Diane          | 16  | 0-3   | 0-1   | 1-2   | 0     | 1  | 0 | 1  | 0  |   |    |
| Meyinsse       | 24  | 3-7   | 4-5   | 4-8   | 0     | 1  | 1 | 0  | 10 |   |    |
| Team           |     |       |       |       | 2-2   |    |   |    |    |   |    |
| Totals         | 200 | 27-64 | 12-17 | 13-38 | 14    | 12 | 2 | 10 | 70 |   |    |
|                |     | .422  | .706  |       |       |    |   |    |    |   |    |

| SYRACUSE (6-0) |     | FG    |       | FT   | REB   |    | A | TO | BS | S | TP |
|----------------|-----|-------|-------|------|-------|----|---|----|----|---|----|
| Player         | MP  |       |       |      | (O-T) |    |   |    |    |   |    |
| Harris         | 33  | 4-9   | 5-7   | 2-8  | 1     | 5  | 1 | 3  | 13 |   |    |
| Ongenaet       | 6   | 0-1   | 0-0   | 0-0  | 1     | 1  | 0 | 0  | 0  |   |    |
| Onuaku         | 25  | 1-3   | 4-4   | 1-10 | 0     | 0  | 2 | 0  | 6  |   |    |
| Flynn          | 39  | 4-9   | 7-11  | 0-1  | 6     | 2  | 1 | 1  | 15 |   |    |
| Devendorf      | 39  | 3-3   | 8-9   | 0-0  | 4     | 2  | 0 | 0  | 14 |   |    |
| Jackson        | 15  | 4-8   | 0-0   | 2-6  | 0     | 0  | 5 | 1  | 8  |   |    |
| Rautins        | 28  | 4-10  | 3-7   | 0-2  | 3     | 2  | 0 | 1  | 15 |   |    |
| Joseph         | 15  | 1-2   | 0-0   | 1-2  | 0     | 3  | 0 | 0  | 2  |   |    |
| Team           |     |       |       |      | 0-4   |    |   |    |    |   |    |
| Totals         | 200 | 21-45 | 27-38 | 6-33 | 15    | 15 | 9 | 6  | 73 |   |    |
|                |     | .467  | .711  |      |       |    |   |    |    |   |    |

3-Point Field Goals: (UVA)--(4-14/286) Zeglinski (2-5), Jones (1-3), Baker (1-4), Landesberg (0-1), Diane (0-1). (SU)--(4-13/308) Rautins (4-9), Harris (0-1), Joseph (0-1), Flynn (0-2).

|               |        |    |    |
|---------------|--------|----|----|
| Virginia      | 40     | 30 | 70 |
| Syracuse      | 29     | 44 | 73 |
| Attendance -- | 22,096 |    |    |

Syracuse scored 10 consecutive points, the first six on two three-pointers by Andy Rautins, to take a six-point lead at 62-56 with 6:12 remaining in the game and the Orange went on to a 73-70 victory over Virginia at the Carrier Dome. Rautins' second three-pointer in the run gave Syracuse its first lead (58-56 with 7:54 left to play) since a 2-0 lead in the first minute of the game.

Virginia led by as many as 13 points (40-27) with 30 seconds left in the first half after a 9-0 run that featured five points by Calvin Baker and the Cavaliers led by 11 (40-29) at halftime. UVA's biggest lead of the second half was 12 points on two occasions, the last with 16:57 to play in the game (45-33) after a jump shot by Baker.

Sylvan Landesberg led five Virginia players in double figures in scoring with 16 points. Baker and Sammy Zeglinski each scored 14 points, while Mike Scott added 10 points, 10 rebounds and a career-high four assists, and Jerome Meyinsse 10 points and eight rebounds. The double-double was the second of the season for Scott and the fourth of his UVA career.

Four Syracuse players scored in double figures as the Orange remained undefeated at 6-0. Jonny Flynn scored 15 points and had six assists, and Rautins also scored 15 points to lead Syracuse. Eric Devendorf added 14 points and four assists, and Paul Harris scored 13 points and had eight rebounds for the Orange. Arinze Onuaku led Syracuse with 10 rebounds.

Virginia shot 42.2 percent (27-64) from the field for the game, including 28.6 percent (4-14) from three-point range, and 70.6 percent (12-17) from the free throw line. The Cavaliers out-rebounded the Orange 38-33.

Syracuse shot 46.7 percent (21-45) from the field, including 30.8 percent (4-13) from three-point range, and 71.1 percent (27-38) from the free throw line. The Orange blocked nine Virginia shots.

*"I'm very disappointed with the outcome. We definitely had our chances. I thought for about the first 27, 28 minutes we maintained ourselves in this environment pretty well. Then, typical of Syracuse over the years, they come at you in some waves. The thing that was most disappointing was the points that they scored were scored a little bit too easy for our liking. They got energized by that, picked up their defensive intensity and stopped us from executing the way we had been to get the lead" - Dave Leitao*

## GAME #6 • DECEMBER 2, 2008

**VIRGINIA** 56  
**AT MINNESOTA** 66

| VIRGINIA (3-3) |     | FG    |       | FT    | REB   |    | A | TO | BS | S | TP |
|----------------|-----|-------|-------|-------|-------|----|---|----|----|---|----|
| Player         | MP  |       |       |       | (O-T) |    |   |    |    |   |    |
| Scott          | 18  | 0-4   | 0-0   | 2-6   | 2     | 3  | 0 | 1  | 0  | 0 | 0  |
| Sene           | 18  | 0-0   | 2-2   | 2-4   | 0     | 1  | 0 | 0  | 0  | 0 | 2  |
| Landesberg     | 33  | 1-11  | 8-10  | 1-6   | 2     | 0  | 0 | 0  | 10 |   |    |
| Baker          | 33  | 3-11  | 3-4   | 0-2   | 2     | 3  | 0 | 0  | 9  |   |    |
| Zeglinski      | 27  | 4-8   | 0-0   | 1-1   | 2     | 5  | 0 | 0  | 10 |   |    |
| Diane          | 15  | 2-4   | 0-0   | 0-1   | 1     | 2  | 1 | 0  | 4  |   |    |
| Meyinsse       | 22  | 1-1   | 3-4   | 2-5   | 0     | 2  | 1 | 0  | 5  |   |    |
| Tucker         | 22  | 4-8   | 0-0   | 1-4   | 0     | 1  | 0 | 2  | 12 |   |    |
| Farrakhan      | 12  | 1-4   | 2-2   | 1-2   | 2     | 1  | 0 | 2  | 4  |   |    |
| Team           |     |       |       |       | 4-9   |    |   |    |    |   |    |
| Totals         | 200 | 16-51 | 18-22 | 14-40 | 11    | 19 | 2 | 5  | 56 |   |    |
|                |     | .314  | .818  |       |       |    |   |    |    |   |    |

| MINNESOTA (7-0) |     | FG    |       | FT   | REB   |    | A | TO | BS | S | TP |
|-----------------|-----|-------|-------|------|-------|----|---|----|----|---|----|
| Player          | MP  |       |       |      | (O-T) |    |   |    |    |   |    |
| Abu-Shamala     | 11  | 1-4   | 0-0   | 0-1  | 1     | 1  | 0 | 0  | 0  | 0 | 2  |
| Johnson         | 33  | 3-9   | 0-0   | 1-6  | 3     | 0  | 3 | 3  | 6  |   |    |
| Iverson         | 22  | 5-6   | 4-6   | 4-7  | 0     | 2  | 0 | 1  | 14 |   |    |
| Hoffarber       | 31  | 4-8   | 0-0   | 1-3  | 2     | 1  | 1 | 0  | 12 |   |    |
| Nolen           | 27  | 2-4   | 4-5   | 0-1  | 5     | 2  | 0 | 5  | 9  |   |    |
| Westbrook       | 28  | 3-10  | 6-8   | 2-4  | 2     | 3  | 0 | 1  | 13 |   |    |
| Joseph          | 13  | 1-4   | 0-0   | 0-4  | 0     | 1  | 0 | 0  | 2  |   |    |
| Sampson         | 17  | 0-2   | 0-0   | 1-1  | 1     | 0  | 2 | 0  | 0  |   |    |
| Busch           | 11  | 2-3   | 2-2   | 0-1  | 0     | 2  | 1 | 0  | 6  |   |    |
| Bostick         | 7   | 1-3   | 0-0   | 0-0  | 1     | 0  | 0 | 0  | 2  |   |    |
| Team            |     |       |       |      | 0-4   |    |   |    |    |   |    |
| Totals          | 200 | 22-53 | 16-21 | 9-32 | 15    | 12 | 7 | 10 | 66 |   |    |
|                 |     | .415  | .762  |      |       |    |   |    |    |   |    |

3-Point Field Goals: (UVA)--(6-20/300) Tucker (4-8), Zeglinski (2-5), Landesberg (0-2), Farrakhan (0-2), Baker (0-3). (Minn.)--(6-24/250) Hoffarber (4-8), Nolen (1-2), Westbrook (1-5), Bostick (0-1), Joseph (0-2), Abu-Shamala (0-3), Johnson (0-3).

|               |        |    |    |
|---------------|--------|----|----|
| Virginia      | 29     | 27 | 56 |
| Minnesota     | 32     | 34 | 66 |
| Attendance -- | 12,424 |    |    |

Virginia lost its third consecutive game when the Cavaliers dropped a 66-56 decision at Minnesota in the ACC-Big Ten Challenge. UVA shot just 31.4 percent (16-51) from the field and turned the ball over 19 times in the loss to the Golden Gophers.

Minnesota made two runs that helped the Golden Gophers take control of the game. The first came with Virginia leading by five points at 16-11.

Starting with a three-pointer by Blake Hoffarber with 8:13 remaining in the first half, Minnesota outscored the Cavaliers 15-2 over a span of 2:43 to take a 26-18 lead with 5:30 left in the half.

The Cavaliers cut the lead to three points (32-29) at halftime and narrowed the deficit to one (32-31) on two free throws by Calvin Baker with 18:48 to play in the game. Minnesota then went on a 13-2 run over a span of 4:14 to take a 12-point lead at 45-33 with 13:42 left to play.

UVA pulled within four points at 48-44 with 1:17 remaining in the game after an 11-3 run of its own and had two possessions to draw closer, but the Cavaliers were unable to score on either possession.


Jamil Tucker scored a team-high 12 points on a career-high four three-point field goals to lead Virginia in scoring. Sylvan Landesberg scored 10 points and had six rebounds for the Cavaliers, and Sammy Zeglinski added 10 points.

UVA shot 30 percent (6-20) from three-point range and 81.8 percent (18-22) from the free throw line. The Cavaliers out-rebounded Minnesota 40-32.

Colton Iverson led the Golden Gophers with game-high totals of 14 points and seven rebounds. Lawrence Westbrook scored 13 points for Minnesota and Hoffarber added 12 points.

Minnesota shot 41.5 percent (22-53) from the field, including 25 percent (6-24) from three-point range, and 76.2 percent (16-21) from the free throw line. The Golden Gophers had 10 steals in the game, blocked seven shots and turned the ball over 12 times.

*"We played a team that's extremely well coached. We watched them on film and they don't beat themselves. The team that made the fewest mistakes was going to win. We coughed it up on offense far too many times and defensive assignments were blown too many times and that's basically the story of the game" - Dave Leitao*



# CALVIN BAKER

# #4

Junior • Guard • 6-2 • 186 • Newport News, Va. • Woodside H.S. • William & Mary

### 2008-09 SEASON:

- One of Virginia's tri-captains this season
- Had 14 points and a tied a career high with four steals at Syracuse
- Had a season-high 15 points and five assists vs. Liberty
- Scored nine points vs. Radford, including five of the team's last seven points in the final 2:35
- Assisted Sylven Landesberg's go-ahead layup with 13 seconds remaining against USF
- Had a career-high seven assists and tied a career high with four steals vs. VMI
- Had four points and four rebounds in the exhibition vs. Shepherd

### SINGLE GAME BESTS (at Virginia)

#### POINTS

Season: 15 vs. Liberty (11/25/08)  
 Career: 17 at Maryland (1/30/08)  
 ACC: 17 at Maryland (1/30/08)

#### REBOUNDS

Season: 5 vs. VMI (11/16/08)  
 Career: 8 vs. Howard (11/14/07)  
 ACC: 7 at Georgia Tech (3/3/08)

#### FG MADE

Season: 6 at Syracuse (11/28/08)  
 Career: 7 vs. Duke (3/5/08)  
 ACC: 7 vs. Duke (3/5/08)

#### FG ATTEMPTS

Season: 11 at Minnesota (12/2/08)  
 Career: 15 vs. Duke (3/5/08)  
 ACC: 15 vs. Duke (3/5/08)

#### 3 PT FG MADE

Season: 3 vs. Liberty (11/25/08)  
 Career: 4 vs. Northwestern (11/27/07)  
 ACC: 3 on three occasions

#### 3 PT FG ATTEMPTS

Season: 6 vs. Liberty (11/25/08)  
 Career: 7 vs. Syracuse (12/5/07), vs. Ga Tech (1/27/08)  
 ACC: 7 vs. Georgia Tech (1/27/08)

#### FT MADE

Season: 5 vs. Radford (11/21/08)  
 Career: 5 at Miami (3/1/08), vs. Radford (11/21/08)  
 ACC: 5 at Miami (3/1/08)

#### FT ATTEMPTS

Season: 6 vs. Radford (11/21/08)  
 Career: 6 at Miami (3/1/08), vs. Radford (11/21/08)  
 ACC: 6 at Miami (3/1/08)

#### ASSISTS

Season: 7 vs. VMI (11/16/08)  
 Career: 7 vs. VMI (11/16/08)  
 ACC: 5 at Boston College (2/17/08)

#### TURNOVERS

Season: 5 vs. VMI (11/16/08)  
 Career: 5 vs. Duke (3/5/08), vs. VMI (11/16/08)  
 ACC: 5 vs. Duke (3/5/08)

#### BLOCKS

Season: --  
 Career: 2 vs. North Carolina (2/12/08)  
 ACC: 2 vs. North Carolina (2/12/08)

#### STEALS

Season: 4 vs. VMI (11/16/08), at Syracuse (11/28/08)  
 Career: 4 on three occasions  
 ACC: 4 at Georgia Tech (3/3/08)

#### MINUTES

Season: 33 at Minnesota (12/2/08)  
 Career: 34 at Florida State (1/23/08)  
 ACC: 34 at Florida State (1/23/08)


### 2008-09 GAME-BY GAME:

| Opponent     | GP-GS | FG-FGA | 3FG-3FGA | FT-FTA | Off-Def | Total | A | TO | Blk | Stl | PF | Min | Pts |
|--------------|-------|--------|----------|--------|---------|-------|---|----|-----|-----|----|-----|-----|
| VMI          | 1-1   | 2-4    | 0-1      | 0-0    | 1-4     | 5     | 7 | 5  | 0   | 4   | 1  | 21  | 4   |
| USF          | 2-2   | 1-5    | 0-1      | 1-4    | 1-0     | 1     | 2 | 1  | 0   | 0   | 1  | 17  | 3   |
| Radford      | 3-3   | 2-7    | 0-2      | 5-6    | 0-0     | 0     | 1 | 2  | 0   | 1   | 1  | 18  | 9   |
| Liberty      | 4-4   | 5-9    | 3-6      | 2-2    | 0-3     | 3     | 5 | 3  | 0   | 1   | 5  | 25  | 15  |
| at Syracuse  | 5-5   | 6-10   | 1-4      | 1-1    | 0-3     | 3     | 3 | 4  | 0   | 4   | 5  | 31  | 14  |
| at Minnesota | 6-6   | 3-11   | 0-3      | 3-4    | 0-2     | 2     | 2 | 3  | 0   | 0   | 4  | 33  | 9   |

### CAREER STATISTICS (at Virginia)

| Year          | G-GS                            | Min-Avg.        | FG-FGA         | Pct.        | 3FG-3FGA      | Pct.        | FT-FTA       | Pct.        | Off-Def.     | Reb-Avg.       | PF-DQ       | Ast       | TO        | Blk      | Stl       | Pts-Avg        |
|---------------|---------------------------------|-----------------|----------------|-------------|---------------|-------------|--------------|-------------|--------------|----------------|-------------|-----------|-----------|----------|-----------|----------------|
| 2006-07       | Did not play after transferring |                 |                |             |               |             |              |             |              |                |             |           |           |          |           |                |
| ACC           |                                 |                 |                |             |               |             |              |             |              |                |             |           |           |          |           |                |
| 2007-08       | 33-8                            | 835-25.3        | 103-247        | .417        | 41-110        | .373        | 37-55        | .673        | 19-67        | 86-2.6         | 62-0        | 79        | 57        | 5        | 29        | 284-8.6        |
| ACC           | 16-8                            | 448-28.0        | 55-133         | .414        | 20-53         | .377        | 24-32        | .750        | 9-37         | 46-2.9         | 30-0        | 34        | 29        | 4        | 19        | 154-9.6        |
| 2008-09       | 6-6                             | 145-24.2        | 19-46          | .413        | 4-17          | .235        | 12-17        | .706        | 2-12         | 14-2.3         | 17-2        | 20        | 18        | 0        | 10        | 54-9.0         |
| ACC           |                                 |                 |                |             |               |             |              |             |              |                |             |           |           |          |           |                |
| <b>CAREER</b> | <b>39-14</b>                    | <b>980-25.1</b> | <b>122-293</b> | <b>.416</b> | <b>45-127</b> | <b>.354</b> | <b>49-72</b> | <b>.681</b> | <b>21-79</b> | <b>100-2.6</b> | <b>79-2</b> | <b>99</b> | <b>75</b> | <b>5</b> | <b>39</b> | <b>338-8.7</b> |
| ACC           | 16-8                            | 448-28.0        | 55-133         | .414        | 20-53         | .377        | 24-32        | .750        | 9-37         | 46-2.9         | 30-0        | 34        | 29        | 4        | 19        | 154-9.6        |





# MAMADI DIANE

# #24

Senior • Guard/Forward • 6-5 • 204 • Potomac, Md. • DeMatha Catholic H.S.

## 2008-09 SEASON:

- One of Virginia's tri-captains this season
- Played in the 100th game of his Virginia career at Syracuse
- Scored 13 points vs. USF
- Had 14 points and seven rebounds vs. VMI
- Scored 14 points in the exhibition vs. Shepherd

## SINGLE GAME BESTS

### POINTS

Season: 14 vs. VMI (11/16/08)  
 Career: 26 vs. Maryland (1/16/07)  
 ACC: 26 vs. Maryland (1/16/07)

### REBOUNDS

Season: 7 vs. VMI (11/16/08)  
 Career: 11 vs. Hampton (12/16/06)  
 ACC: 10 vs. Wake Forest (2/4/06)

### FG MADE

Season: 6 vs. VMI (11/16/08), vs. USF (11/19/08)  
 Career: 9 vs. Maryland (1/16/07)  
 ACC: 9 vs. Maryland (1/16/07)

### FG ATTEMPTS

Season: 15 vs. VMI (11/16/08)  
 Career: 17 vs. Georgia Tech (1/27/08)  
 ACC: 17 vs. Georgia Tech (1/27/08)

### 3 PT FG MADE

Season: --  
 Career: 6 vs. Northwestern (11/27/07)  
 ACC: 5 at Florida State (1/23/08)

### 3 PT FG ATTEMPTS

Season: 4 vs. VMI (11/16/08), vs. USF (11/19/08)  
 Career: 10 vs. Boston College (1/19/08)  
 ACC: 10 vs. Boston College (1/19/08)

### FT MADE

Season: 2 vs. VMI (11/16/08)  
 Career: 7 vs. Loyola (12/23/05), vs. UMES (11/26/06)  
 ACC: 6 vs. Maryland (1/16/07)

### FT ATTEMPTS

Season: 3 vs. VMI (11/16/08)  
 Career: 8 vs. Loyola (12/23/05)  
 ACC: 7 vs. Md (1/16/07), at VT (2/2/08)

### ASSISTS

Season: 2 vs. Liberty (11/25/08)  
 Career: 4 vs. Loyola (12/23/05), at Md (1/30/08)  
 ACC: 4 at Maryland (1/30/08)

### TURNOVERS

Season: 2 vs. USF (11/19/08), at Minn. (12/2/08)  
 Career: 5 vs. Morgan St. (11/19/06), at GT (3/3/08)  
 ACC: 5 at Georgia Tech (3/3/08)

### BLOCKS

Season: 1 on three occasions  
 Career: 3 vs. Liberty (11/18/05), at Arizona (11/17/07)  
 ACC: 2 on 4 occasions

### STEALS

Season: 1 vs. VMI (11/16/08), at Syracuse (11/28/08)  
 Career: 4 vs. Maryland (1/16/07)  
 ACC: 4 vs. Maryland (1/16/07)

### MINUTES


Season: 30 vs. USF (11/19/08)  
 Career: 42 vs. Georgia Tech (1/27/08)  
 ACC: 42 vs. Georgia Tech (1/27/08)

## 2008-09 GAME-BY-GAME:

| Opponent     | GP-GS | FG-FGA | 3FG-3FGA | FT-FTA | Off-Def | Total | A | TO | Blk | Stl | PF | Min | Pts |
|--------------|-------|--------|----------|--------|---------|-------|---|----|-----|-----|----|-----|-----|
| VMI          | 1-1   | 6-15   | 0-4      | 2-3    | 5-2     | 7     | 1 | 0  | 1   | 1   | 3  | 27  | 14  |
| USF          | 2-2   | 6-14   | 0-4      | 1-2    | 1-2     | 3     | 1 | 2  | 0   | 0   | 3  | 30  | 13  |
| Radford      | 3-3   | 1-9    | 0-2      | 1-2    | 3-2     | 5     | 1 | 0  | 0   | 0   | 24 | 3   |     |
| Liberty      | 4-4   | 0-6    | 0-3      | 0-0    | 0-2     | 2     | 2 | 1  | 1   | 0   | 3  | 27  | 0   |
| at Syracuse  | 5-4   | 0-3    | 0-1      | 0-1    | 1-1     | 2     | 0 | 1  | 0   | 1   | 2  | 16  | 0   |
| at Minnesota | 6-4   | 2-4    | 0-0      | 0-0    | 0-1     | 1     | 1 | 2  | 1   | 0   | 1  | 15  | 4   |

## CAREER STATISTICS

| Year          | G-GS          | Min-Avg.         | FG-FGA         | Pct.        | 3FG-3FGA       | Pct.        | FT-FTA         | Pct.        | Off-Def.       | Reb-Avg.       | PF-DQ        | Ast        | TO         | Blk       | Stl       | Pts-Avg        |
|---------------|---------------|------------------|----------------|-------------|----------------|-------------|----------------|-------------|----------------|----------------|--------------|------------|------------|-----------|-----------|----------------|
| 2005-06       | 30-11         | 668-22.3         | 65-193         | .337        | 16-66          | .242        | 35-43          | .814        | 33-79          | 112-3.7        | 42-0         | 32         | 36         | 11        | 22        | 181-6.0        |
| ACC           | 16-1          | 321-20.1         | 31-94          | .330        | 7-36           | .194        | 12-15          | .800        | 20-39          | 59-3.7         | 22-0         | 17         | 17         | 3         | 10        | 81-5.1         |
| 2006-07       | 32-32         | 883-27.6         | 111-251        | .442        | 42-120         | .350        | 43-57          | .754        | 34-78          | 112-3.5        | 61-3         | 38         | 42         | 13        | 26        | 307-9.6        |
| ACC           | 16-16         | 446-27.9         | 49-132         | .371        | 18-64          | .281        | 18-27          | .667        | 17-37          | 54-3.4         | 32-2         | 18         | 21         | 8         | 15        | 134-8.4        |
| 2007-08       | 33-22         | 950-28.8         | 131-303        | .432        | 60-145         | .414        | 67-99          | .677        | 55-91          | 146-4.4        | 72-0         | 37         | 59         | 22        | 20        | 389-11.8       |
| ACC           | 16-8          | 482-30.1         | 60-160         | .375        | 24-70          | .343        | 40-60          | .667        | 35-41          | 76-4.8         | 36-0         | 15         | 28         | 7         | 8         | 184-11.5       |
| 2008-09       | 6-4           | 139-23.2         | 15-51          | .294        | 0-14           | .000        | 4-8            | .500        | 10-10          | 20-3.3         | 12-0         | 6          | 6          | 3         | 2         | 34-5.7         |
| ACC           |               |                  |                |             |                |             |                |             |                |                |              |            |            |           |           |                |
| <b>CAREER</b> | <b>101-69</b> | <b>2640-26.1</b> | <b>322-798</b> | <b>.404</b> | <b>118-345</b> | <b>.342</b> | <b>149-207</b> | <b>.720</b> | <b>132-258</b> | <b>390-3.9</b> | <b>187-3</b> | <b>113</b> | <b>143</b> | <b>49</b> | <b>70</b> | <b>911-9.0</b> |
| ACC           | 48-25         | 1249-26.0        | 140-386        | .363        | 49-170         | .288        | 70-102         | .686        | 72-117         | 189-3.9        | 90-2         | 50         | 66         | 18        | 33        | 399-8.3        |



# MUSTAPHA FARRAKHAN

# #2

Sophomore • Guard • 6-4 • 179 • Harvey, Ill. • Thornton Township H.S.

## 2008-09 SEASON:

- Had four points, two assists and two steals at Minnesota
- Had two points at Syracuse
- Scored a career-high five points vs. Liberty
- Made first career start vs. VMI and had two points
- Had nine points and five assists in the exhibition vs. Shepherd

## SINGLE GAME BESTS

### POINTS

Season: 5 vs. Liberty (11/25/08)  
 Career: 5 vs. Liberty (11/25/08)  
 ACC: 3 vs. Georgia Tech (1/27/08)

### REBOUNDS

Season: 2 at Minnesota (12/2/08)  
 Career: 4 at Maryland (1/30/08)  
 ACC: 4 at Maryland (1/30/08)

### FG MADE

Season: 1 on four occasions  
 Career: 2 vs. Howard (11/14/07)  
 ACC: 1 vs. Georgia Tech (1/27/08)

### FG ATTEMPTS

Season: 5 vs VMI (11/16/08)  
 Career: 6 vs. Howard (11/14/07)  
 ACC: 5 vs. Georgia Tech (1/27/08)

### 3 PT FG MADE

Season: 1 vs. Liberty (11/25/08)  
 Career: 1 on three occasions  
 ACC: 1 vs. Georgia Tech (1/27/08)

### 3 PT FG ATTEMPTS

Season: 3 vs. Liberty (11/25/08)  
 Career: 3 vs. Ga Tech (1/27/08), vs. Liberty (11/25/08)  
 ACC: 3 vs. Georgia Tech (1/27/08)

### FT MADE

Season: 2 vs. Liberty (11/25/08), at Minn (12/2/08)  
 Career: 2 vs. Liberty (11/25/08), at Minn (12/2/08)  
 ACC: 1 at Maryland (1/30/08)

### FT ATTEMPTS

Season: 2 vs. Liberty (11/25/08), at Minn (12/2/08)  
 Career: 2 on four occasions  
 ACC: 2 at Maryland (1/30/08)

### ASSISTS

Season: 2 at Minnesota (12/2/08)  
 Career: 2 at Minnesota (12/2/08)  
 ACC: 1 vs. Georgia Tech (1/27/08)

### TURNOVERS

Season: 2 vs VMI (11/16/08), vs. Liberty (11/25/08)  
 Career: 3 at Penn (11/23/07)  
 ACC: 2 vs. Clemson (2/7/08)

### BLOCKS

Season: --  
 Career: --  
 ACC: --

### STEALS

Season: 2 at Minnesota (12/2/08)  
 Career: 2 at Minnesota (12/2/08)  
 ACC: --

### MINUTES


Season: 12 at Minnesota (12/2/08)  
 Career: 12 on three occasions  
 ACC: 12 at Md (1/30/08), vs. Clemson (2/7/08)

## 2008-09 GAME-BY-GAME:

| Opponent     | GP-GS | FG-FGA | 3FG-3FGA | FT-FTA | Off-Def | Total | A | TO | Blk | Stl | PF | Min | Pts |
|--------------|-------|--------|----------|--------|---------|-------|---|----|-----|-----|----|-----|-----|
| VMI          | 1-1   | 1-5    | 0-1      | 0-0    | 0-0     | 0     | 0 | 2  | 0   | 0   | 0  | 11  | 2   |
| USF          | 2-2   | 0-0    | 0-0      | 0-0    | 0-0     | 0     | 0 | 0  | 0   | 0   | 1  | 5   | 0   |
| Radford      | 3-2   | 0-2    | 0-0      | 0-0    | 0-1     | 1     | 0 | 1  | 0   | 0   | 0  | 4   | 0   |
| Liberty      | 4-2   | 1-3    | 1-3      | 2-2    | 0-0     | 0     | 1 | 2  | 0   | 0   | 3  | 8   | 5   |
| at Syracuse  | 5-2   | 1-3    | 0-0      | 0-0    | 0-0     | 0     | 0 | 0  | 0   | 0   | 1  | 3   | 2   |
| at Minnesota | 6-2   | 1-4    | 0-2      | 2-2    | 1-1     | 2     | 2 | 1  | 0   | 2   | 3  | 12  | 4   |

## CAREER STATISTICS

| Year          | G-GS        | Min-Avg.       | FG-FGA       | Pct.        | 3FG-3FGA    | Pct.        | FT-FTA     | Pct.        | Off-Def.    | Reb-Avg.      | PF-DQ       | Ast      | TO        | Blk      | Stl      | Pts-Avg       |
|---------------|-------------|----------------|--------------|-------------|-------------|-------------|------------|-------------|-------------|---------------|-------------|----------|-----------|----------|----------|---------------|
| 2007-08       | 19-0        | 115-6.1        | 7-38         | .184        | 2-16        | .125        | 1-5        | .200        | 4-11        | 15-0.8        | 9-0         | 5        | 12        | 0        | 2        | 17-0.9        |
| ACC           | 6-0         | 43-7.2         | 1-13         | .077        | 1-7         | .143        | 1-3        | .333        | 2-4         | 6-1.0         | 3-0         | 1        | 3         | 0        | 0        | 4-0.7         |
| 2008-09       | 6-2         | 43-7.2         | 4-17         | .235        | 1-6         | .167        | 4-4        | 1.000       | 1-2         | 3-0.5         | 8-0         | 3        | 6         | 0        | 2        | 13-2.2        |
| ACC           |             |                |              |             |             |             |            |             |             |               |             |          |           |          |          |               |
| <b>CAREER</b> | <b>25-2</b> | <b>158-6.3</b> | <b>11-55</b> | <b>.200</b> | <b>3-22</b> | <b>.136</b> | <b>5-9</b> | <b>.556</b> | <b>5-13</b> | <b>18-0.7</b> | <b>17-0</b> | <b>8</b> | <b>18</b> | <b>0</b> | <b>4</b> | <b>30-1.2</b> |
| ACC           | 6-0         | 43-7.2         | 1-13         | .077        | 1-7         | .143        | 1-3        | .333        | 2-4         | 6-1.0         | 3-0         | 1        | 3         | 0        | 0        | 4-0.7         |



# JEFF JONES

# #23

Sophomore • Guard • 6-4 • 200 • Chester, Pa. • Monsignor Bonner H.S.

## 2008-09 SEASON:

- Had three points at Syracuse
- Scored a season-high 10 points vs. Liberty
- Had six points vs. Radford
- Scored three points vs. USF
- Had eight points and three rebounds vs. VMI
- Had 18 points and five rebounds in the exhibition vs. Shepherd

## SINGLE GAME BESTS

### POINTS

Season: 10 vs. Liberty (11/25/08)  
 Career: 26 vs. Bradley (3/26/08)  
 ACC: 9 vs. NC State (2/24/08)

### REBOUNDS

Season: 3 vs. VMI (11/16/08)  
 Career: 6 vs. Vermont (11/11/07)  
 ACC: 4 at WF (2/9/08), vs. Duke (3/5/08)

### FG MADE

Season: 4 vs. Liberty (11/25/08)  
 Career: 9 vs. Bradley (3/26/08)  
 ACC: 4 vs. NCSU (2/24/08)

### FG ATTEMPTS

Season: 12 vs. Liberty (11/25/08)  
 Career: 14 vs. Bradley (3/26/08)  
 ACC: 8 vs. NCSU (2/24/08), vs. GT (3/13/08)

### 3 PT FG MADE

Season: 2 vs. VMI (11/16/08), vs. Liberty (11/25/08)  
 Career: 6 vs. Bradley (3/26/08)  
 ACC: 1 on three occasions

### 3 PT FG ATTEMPTS

Season: 8 vs. Liberty (11/25/08)  
 Career: 8 vs. Bradley (3/26/08), vs. Liberty (11/25/08)  
 ACC: 4 vs. Georgia Tech (3/13/08)

### FT MADE

Season: 4 vs. Radford (11/21/08)  
 Career: 4 on three occasions  
 ACC: 2 on four occasions

### FT ATTEMPTS

Season: 4 vs. Radford (11/21/08)  
 Career: 5 vs. N'western (11/27/07), vs. Hartford (12/30/07)  
 ACC: 3 vs. Georgia Tech (3/13/08)

### ASSISTS

Season: 3 vs. Liberty (11/25/08)  
 Career: 4 at Boston College (2/17/08)  
 ACC: 4 at Boston College (2/17/08)

### TURNOVERS

Season: 1 vs. VMI (11/16/08), vs. Radford (11/21/08)  
 Career: 4 vs. Longwood (12/7/07)  
 ACC: 3 at Duke (1/13/08)

### BLOCKS

Season: 1 vs. VMI (11/16/08)  
 Career: 1 on five occasions  
 ACC: 1 at Boston College (2/17/08)

### STEALS

Season: 2 vs. Liberty (11/25/08)  
 Career: 3 vs. Howard (11/14/07)  
 ACC: 1 on five occasions

### MINUTES

Season: 29 vs. Liberty (11/25/08)  
 Career: 31 vs. Bradley (3/26/08)  
 ACC: 22 vs. Georgia Tech (3/13/08)


## 2008-09 GAME-BY GAME:

| Opponent     | GP-GS | FG-FGA | 3FG-3FGA | FT-FTA | Off-Def | Total | A | TO | Blk | Stl | PF | Min | Pts |
|--------------|-------|--------|----------|--------|---------|-------|---|----|-----|-----|----|-----|-----|
| VMI          | 1-0   | 3-8    | 2-5      | 0-0    | 0-3     | 3     | 2 | 1  | 1   | 1   | 0  | 27  | 8   |
| USF          | 2-0   | 1-8    | 1-5      | 0-0    | 0-0     | 0     | 1 | 0  | 0   | 0   | 2  | 15  | 3   |
| Radford      | 3-0   | 1-3    | 0-1      | 4-4    | 0-2     | 2     | 0 | 1  | 0   | 0   | 2  | 13  | 6   |
| Liberty      | 4-0   | 4-12   | 2-8      | 0-0    | 0-1     | 1     | 3 | 0  | 0   | 2   | 3  | 29  | 10  |
| at Syracuse  | 5-0   | 1-5    | 1-3      | 0-0    | 0-2     | 2     | 1 | 0  | 0   | 0   | 0  | 13  | 3   |
| at Minnesota | DNP   |        |          |        |         |       |   |    |     |     |    |     |     |

## CAREER STATISTICS

| Year          | G-GS         | Min-Avg.        | FG-FGA        | Pct.        | 3FG-3FGA     | Pct.        | FT-FTA       | Pct.        | Off-Def.     | Reb-Avg.      | PF-DQ       | Ast       | TO        | Blk      | Stl       | Pts-Avg        |
|---------------|--------------|-----------------|---------------|-------------|--------------|-------------|--------------|-------------|--------------|---------------|-------------|-----------|-----------|----------|-----------|----------------|
| 2007-08       | 33-25        | 494-15.0        | 55-151        | .364        | 16-51        | .314        | 33-47        | .702        | 15-45        | 60-1.8        | 46-0        | 17        | 41        | 4        | 10        | 159-4.8        |
| ACC           | 16-8         | 193-12.1        | 12-51         | .235        | 2-14         | .143        | 10-14        | .714        | 6-14         | 20-1.3        | 20-0        | 8         | 16        | 1        | 5         | 36-2.3         |
| 2008-09       | 5-0          | 97-19.4         | 10-36         | .278        | 6-22         | .273        | 4-4          | 1.000       | 0-8          | 8-1.6         | 7-0         | 7         | 2         | 1        | 3         | 30-6.0         |
| ACC           |              |                 |               |             |              |             |              |             |              |               |             |           |           |          |           |                |
| <b>CAREER</b> | <b>38-25</b> | <b>591-15.6</b> | <b>65-187</b> | <b>.348</b> | <b>22-73</b> | <b>.301</b> | <b>37-51</b> | <b>.725</b> | <b>15-53</b> | <b>68-1.8</b> | <b>53-0</b> | <b>24</b> | <b>43</b> | <b>5</b> | <b>13</b> | <b>189-5.0</b> |
| ACC           | 16-8         | 193-12.1        | 12-51         | .235        | 2-14         | .143        | 10-14        | .714        | 6-14         | 20-1.3        | 20-0        | 8         | 16        | 1        | 5         | 36-2.3         |





# JEROME MEYINSSE

# #55

Junior • Forward/Center • 6-9 • 245 • Baton Rouge, La. • McKinley H.S.

## 2008-09 SEASON:

- Had five points and five rebounds at Minnesota
- Had season-high totals of 10 points and eight rebounds at Syracuse
- Had two points and one rebound vs. Liberty
- Made first career start vs. USF
- Had four points and five rebounds in the exhibition vs. Shepherd

## SINGLE GAME BESTS

### POINTS

Season: 10 at Syracuse (11/28/08)  
 Career: 12 vs. Elon (12/22/07)  
 ACC: 4 at Florida State (1/23/08)

### REBOUNDS

Season: 8 at Syracuse (11/28/08)  
 Career: 9 vs. Hampton (12/19/07)  
 ACC: 3 vs. BC (1/19/08), at FSU (1/23/08)

### FG MADE

Season: 3 at Syracuse (11/28/08)  
 Career: 5 vs. Elon (12/22/07)  
 ACC: 2 at Florida State (1/23/08)

### FG ATTEMPTS

Season: 7 at Syracuse (11/28/08)  
 Career: 7 vs. Hampton (12/19/07), at Syracuse (11/28/08)  
 ACC: 3 vs. Clemson (2/7/08)

### 3 PT FG MADE

Season: --  
 Career: --  
 ACC: --

### 3 PT FG ATTEMPTS

Season: --  
 Career: --  
 ACC: --

### FT MADE

Season: 4 at Syracuse (11/28/08)  
 Career: 5 vs. UMES (11/26/06)  
 ACC: --

### FT ATTEMPTS

Season: 5 at Syracuse (11/28/08)  
 Career: 6 vs. UMES (11/26/06)  
 ACC: 2 vs. Boston College (1/19/08)

### ASSISTS

Season: --  
 Career: 1 on three occasions  
 ACC: --

### TURNOVERS

Season: 2 at Minnesota (12/2/08)  
 Career: 2 on four occasions  
 ACC: --

### BLOCKS

Season: 1 at Syracuse (11/28/08), at Minn (12/2/08)  
 Career: 2 vs. Richmond (3/18/08)  
 ACC: --

### STEALS

Season: --  
 Career: 2 vs. PR-Mayaguez (12/21/06)  
 ACC: 1 at Florida State (1/23/08)

### MINUTES


Season: 24 at Syracuse (11/28/08)  
 Career: 24 at Syracuse (11/28/08)  
 ACC: 14 at Florida State (1/23/08)

## 2008-09 GAME-BY-GAME:

| Opponent     | GP-GS | FG-FGA | 3FG-3FGA | FT-FTA | Off-Def | Total | A | TO | Blk | Stl | PF | Min | Pts |
|--------------|-------|--------|----------|--------|---------|-------|---|----|-----|-----|----|-----|-----|
| VMI          | DNP   |        |          |        |         |       |   |    |     |     |    |     |     |
| USF          | 1-1   | 0-0    | 0-0      | 0-0    | 0-0     | 0     | 0 | 1  | 0   | 0   | 0  | 6   | 0   |
| Radford      | 2-1   | 0-1    | 0-0      | 0-0    | 0-0     | 0     | 0 | 1  | 0   | 0   | 0  | 3   | 0   |
| Liberty      | 3-1   | 1-1    | 0-0      | 0-0    | 1-0     | 1     | 0 | 0  | 0   | 0   | 0  | 5   | 2   |
| at Syracuse  | 4-1   | 3-7    | 0-0      | 4-5    | 4-4     | 8     | 0 | 1  | 1   | 0   | 2  | 24  | 10  |
| at Minnesota | 5-1   | 1-1    | 0-0      | 3-4    | 2-3     | 5     | 0 | 2  | 1   | 0   | 1  | 22  | 5   |

## CAREER STATISTICS

| Year          | G-GS        | Min-Avg.       | FG-FGA       | Pct.        | 3FG-3FGA   | Pct.        | FT-FTA       | Pct.        | Off-Def.     | Reb-Avg.      | PF-DQ       | Ast      | TO        | Blk      | Stl      | Pts-Avg       |
|---------------|-------------|----------------|--------------|-------------|------------|-------------|--------------|-------------|--------------|---------------|-------------|----------|-----------|----------|----------|---------------|
| 2006-07       | 15-0        | 100-6.7        | 4-11         | .364        | 0-0        | .000        | 9-13         | .692        | 3-17         | 20-1.3        | 15-0        | 1        | 4         | 2        | 2        | 17-1.1        |
| ACC           | 4-0         | 8-2.0          | 0-1          | .000        | 0-0        | .000        | 0-0          | .000        | 0-0          | 0-0.0         | 3-0         | 0        | 0         | 0        | 0        | 0-0.0         |
| 2007-08       | 26-0        | 188-7.2        | 23-33        | .697        | 0-0        | .000        | 4-12         | .333        | 18-31        | 49-1.9        | 36-0        | 2        | 7         | 3        | 3        | 50-1.9        |
| ACC           | 13-0        | 77-5.9         | 7-11         | .636        | 0-0        | .000        | 0-2          | .000        | 5-12         | 17-1.3        | 21-0        | 0        | 0         | 0        | 1        | 14-1.1        |
| 2008-09       | 5-1         | 60-12.0        | 5-10         | .500        | 0-0        | .000        | 7-9          | .778        | 7-7          | 14-2.8        | 3-0         | 0        | 5         | 2        | 0        | 17-3.4        |
| ACC           |             |                |              |             |            |             |              |             |              |               |             |          |           |          |          |               |
| <b>CAREER</b> | <b>46-1</b> | <b>348-7.6</b> | <b>32-54</b> | <b>.593</b> | <b>0-0</b> | <b>.000</b> | <b>20-34</b> | <b>.588</b> | <b>28-55</b> | <b>83-1.8</b> | <b>54-0</b> | <b>3</b> | <b>16</b> | <b>7</b> | <b>5</b> | <b>84-1.8</b> |
| ACC           | 17-0        | 85-5.0         | 7-12         | .583        | 0-0        | .000        | 0-2          | .000        | 5-12         | 17-1.0        | 24-0        | 0        | 0         | 0        | 1        | 14-0.8        |



# MIKE SCOTT

# #32

Sophomore • Forward • 6-8 • 233 • Chesapeake, Va. • Hargrave Military Academy

## 2008-09 SEASON:

- Had 10 points and 10 rebounds at Syracuse for his second double-double of the season, along with a career-high four assists in a career-high 37 minutes
- Had nine points and 17 rebounds vs. Liberty
- Had 10 points and six rebounds vs. USF
- Set career highs with 26 points and 18 rebounds vs. VMI, including tying the school record with 10 offensive rebounds in the game
- Has four career double-doubles
- Had 10 points and 14 rebounds in the exhibition vs. Shepherd

## 2008-09 GAME-BY GAME:

| Opponent     | GP-GS | FG-FGA | 3FG-3FGA | FT-FTA | Off-Def | Total | A | TO | Blk | Stl | PF | Min | Pts |
|--------------|-------|--------|----------|--------|---------|-------|---|----|-----|-----|----|-----|-----|
| VMI          | 1-1   | 11-13  | 0-0      | 4-5    | 10-8    | 18    | 0 | 4  | 0   | 1   | 2  | 30  | 26  |
| USF          | 2-2   | 4-9    | 0-1      | 2-2    | 4-2     | 6     | 1 | 2  | 0   | 2   | 2  | 32  | 10  |
| Radford      | 3-3   | 2-7    | 0-1      | 1-3    | 2-3     | 5     | 1 | 0  | 0   | 0   | 4  | 27  | 5   |
| Liberty      | 4-4   | 3-4    | 0-0      | 3-4    | 7-10    | 17    | 1 | 1  | 0   | 0   | 2  | 34  | 9   |
| at Syracuse  | 5-5   | 5-10   | 0-0      | 0-0    | 5-5     | 10    | 4 | 0  | 0   | 1   | 1  | 37  | 10  |
| at Minnesota | 6-6   | 0-4    | 0-0      | 0-0    | 2-4     | 6     | 2 | 3  | 0   | 1   | 1  | 18  | 0   |

## SINGLE GAME BESTS

### POINTS

Season: 26 vs. VMI (11/16/08)  
 Career: 26 vs. VMI (11/16/08)  
 ACC: 11 at Boston College (2/17/08)

### REBOUNDS

Season: 18 vs. VMI (11/16/08)  
 Career: 18 vs. VMI (11/16/08)  
 ACC: 12 at Md (1/30/08), at BC (2/17/08)

### FG MADE

Season: 11 vs. VMI (11/16/08)  
 Career: 11 vs. VMI (11/16/08)  
 ACC: 5 at Boston College (2/17/08)

### FG ATTEMPTS

Season: 13 vs. VMI (11/16/08)  
 Career: 13 vs. VMI (11/16/08)  
 ACC: 11 at Boston College (2/17/08)

### 3 PT FG MADE

Season: --  
 Career: 2 vs. Georgia Tech (3/13/08)  
 ACC: 2 vs. Georgia Tech (3/13/08)

### 3 PT FG ATTEMPTS

Season: 1 vs. USF (11/19/08), vs. Radford (11/21/08)  
 Career: 2 at BC (2/17/08), vs. GT (3/13/08)  
 ACC: 2 at BC (2/17/08), vs. GT (3/13/08)

### FT MADE

Season: 4 vs. VMI (11/16/08)  
 Career: 5 vs. Drexel (11/20/07), at VT (2/2/08)  
 ACC: 5 at Virginia Tech (2/2/08)

### FT ATTEMPTS

Season: 5 vs. VMI (11/16/08)  
 Career: 7 at Virginia Tech (2/2/08)  
 ACC: 7 at Virginia Tech (2/2/08)

### ASSISTS

Season: 4 at Syracuse (11/28/08)  
 Career: 4 at Syracuse (11/28/08)  
 ACC: 2 at Miami (3/1/08)

### TURNOVERS

Season: 4 vs. VMI (11/16/08)  
 Career: 4 vs. VMI (11/16/08)  
 ACC: 3 at Duke (1/13/08), at VT (2/2/08)

### BLOCKS

Season: --  
 Career: 3 vs. Duke (3/5/08), vs. Richmond (3/18/08)  
 ACC: 3 vs. Duke (3/5/08)

### STEALS

Season: 2 vs. USF (11/19/08)  
 Career: 3 at Penn (11/23/07)  
 ACC: 2 vs. UNC (2/12/08), at BC (2/17/08)


### MINUTES

Season: 37 at Syracuse (11/28/08)  
 Career: 37 at Syracuse (11/28/08)  
 ACC: 29 at BC (2/17/08), vs. NCSU (2/24/08)

## CAREER STATISTICS

| Year          | G-GS         | Min-Avg.        | FG-FGA        | Pct.        | 3FG-3FGA    | Pct.        | FT-FTA       | Pct.        | Off-Def.      | Reb-Avg.       | PF-DQ       | Ast       | TO        | Blk       | Stl       | Pts-Avg        |
|---------------|--------------|-----------------|---------------|-------------|-------------|-------------|--------------|-------------|---------------|----------------|-------------|-----------|-----------|-----------|-----------|----------------|
| 2007-08       | 32-21        | 579-18.1        | 63-143        | .441        | 4-10        | .400        | 52-74        | .703        | 67-101        | 168-5.3        | 69-1        | 15        | 25        | 12        | 20        | 182-5.7        |
| ACC           | 16-14        | 310-19.4        | 30-77         | .390        | 1-4         | .250        | 20-33        | .606        | 30-50         | 80-5.0         | 39-1        | 6         | 15        | 5         | 8         | 81-5.1         |
| 2008-09       | 6-6          | 178-29.7        | 25-47         | .532        | 0-2         | .000        | 10-14        | .714        | 30-32         | 62-10.3        | 12-0        | 9         | 10        | 0         | 5         | 60-10.0        |
| ACC           |              |                 |               |             |             |             |              |             |               |                |             |           |           |           |           |                |
| <b>CAREER</b> | <b>38-27</b> | <b>757-19.9</b> | <b>88-190</b> | <b>.463</b> | <b>4-12</b> | <b>.333</b> | <b>62-88</b> | <b>.705</b> | <b>97-133</b> | <b>230-6.1</b> | <b>81-1</b> | <b>24</b> | <b>35</b> | <b>12</b> | <b>25</b> | <b>242-6.4</b> |
| ACC           | 16-14        | 310-19.4        | 30-77         | .390        | 1-4         | .250        | 20-33        | .606        | 30-50         | 80-5.0         | 39-1        | 6         | 15        | 5         | 8         | 81-5.1         |





# WILL SHERRILL

# #22

Sophomore • Forward • 6-9 • 221 • New York, N.Y. • Phillips Academy Andover

### 2008-09 SEASON:

- Made season debut vs. Radford and had a career-high three rebounds
- Played five minutes in the exhibition vs. Shepherd

### SINGLE GAME BESTS

#### POINTS

Season: --  
 Career: 3 vs. Longwood (12/7/07)  
 ACC: --

#### REBOUNDS

Season: 3 vs. Radford (11/21/08)  
 Career: 3 vs. Radford (11/21/08)  
 ACC: --

#### FG MADE

Season: --  
 Career: 1 on three occasions  
 ACC: --

#### FG ATTEMPTS

Season: 2 vs. Radford (11/21/08)  
 Career: 2 vs. Radford (11/21/08)  
 ACC: --

#### 3 PT FG MADE

Season: --  
 Career: 1 vs. Longwood (12/7/07)  
 ACC: --

#### 3 PT FG ATTEMPTS

Season: --  
 Career: 1 vs. Longwood (12/7/07)  
 ACC: --

#### FT MADE

Season: --  
 Career: --  
 ACC: --

#### FT ATTEMPTS

Season: --  
 Career: --  
 ACC: --

#### ASSISTS

Season: --  
 Career: 1 vs. Elon (12/22/07)  
 ACC: --

#### TURNOVERS

Season: 1 vs. Radford (11/21/08)  
 Career: 1 vs. Radford (11/21/08)  
 ACC: --

#### BLOCKS

Season: --  
 Career: --  
 ACC: --

#### STEALS

Season: --  
 Career: 1 vs. Northwestern (11/27/07)  
 ACC: --

#### MINUTES

Season: 5 vs. Radford (11/21/08)  
 Career: 5 vs. Radford (11/21/08)  
 ACC: 1 vs. Clemson (2/7/08)

### 2008-09 GAME-BY-GAME:

| Opponent     | GP-GS | FG-FGA | 3FG-3FGA | FT-FTA | Off-Def | Total | A | TO | Blk | Stl | PF | Min | Pts |
|--------------|-------|--------|----------|--------|---------|-------|---|----|-----|-----|----|-----|-----|
| VMI          | DNP   |        |          |        |         |       |   |    |     |     |    |     |     |
| USF          | DNP   |        |          |        |         |       |   |    |     |     |    |     |     |
| Radford      | 1-0   | 0-2    | 0-0      | 0-0    | 2-1     | 3     | 0 | 1  | 0   | 0   | 1  | 5   | 0   |
| Liberty      | DNP   |        |          |        |         |       |   |    |     |     |    |     |     |
| at Syracuse  | DNP   |        |          |        |         |       |   |    |     |     |    |     |     |
| at Minnesota | DNP   |        |          |        |         |       |   |    |     |     |    |     |     |

### CAREER STATISTICS

| Year          | G-GS       | Min-Avg.      | FG-FGA     | Pct.        | 3FG-3FGA   | Pct.         | FT-FTA     | Pct.        | Off-Def.   | Reb-Avg.     | PF-DQ      | Ast      | TO       | Blk      | Stl      | Pts-Avg      |
|---------------|------------|---------------|------------|-------------|------------|--------------|------------|-------------|------------|--------------|------------|----------|----------|----------|----------|--------------|
| 2007-08       | 7-0        | 12-1.7        | 3-3        | 1.000       | 1-1        | 1.000        | 0-0        | .000        | 1-2        | 3-0.4        | 3-0        | 1        | 0        | 0        | 1        | 7-1.0        |
| ACC           | 1-0        | 1-1.0         | 0-0        | .000        | 0-0        | .000         | 0-0        | .000        | 0-0        | 0-0.0        | 0-0        | 0        | 0        | 0        | 0        | 0-0.0        |
| 2008-09       | 1-0        | 5-5.0         | 0-2        | .000        | 0-0        | .000         | 0-0        | .000        | 2-1        | 3-3.0        | 1-0        | 0        | 1        | 0        | 0        | 0-0.0        |
| ACC           |            |               |            |             |            |              |            |             |            |              |            |          |          |          |          |              |
| <b>CAREER</b> | <b>8-0</b> | <b>17-2.1</b> | <b>3-5</b> | <b>.600</b> | <b>1-1</b> | <b>1.000</b> | <b>0-0</b> | <b>.000</b> | <b>3-3</b> | <b>6-0.8</b> | <b>4-0</b> | <b>1</b> | <b>1</b> | <b>0</b> | <b>1</b> | <b>7-0.9</b> |
| ACC           | 1-0        | 1-1.0         | 0-0        | .000        | 0-0        | .000         | 0-0        | .000        | 0-0        | 0-0.0        | 0-0        | 0        | 0        | 0        | 0        | 0-0.0        |



# TUNJI SOROYE

# #21

Senior • Center • 6-11 • 252 • Dugbe Ibadan, Nigeria • Montrose Christian School

## 2008-09 SEASON:

- One of Virginia's tri-captains this season
- Had eight points, five rebounds, two blocks and two steals vs. Radford
- Had three points, six rebounds and two blocks vs. USF
- Had two points and one rebound in the exhibition vs. Shepherd

## SINGLE GAME BESTS

### POINTS

Season: 8 vs. Radford (11/21/08)  
 Career: 12 vs. Fordham (12/7/05)  
 ACC: 6 on three occasions

### REBOUNDS

Season: 6 vs. USF (11/19/08)  
 Career: 11 vs. Maryland (2/6/07)  
 ACC: 11 vs. Maryland (2/6/07)

### FG MADE

Season: 3 vs. Radford (11/21/08)  
 Career: 4 vs. Fordham (12/7/05), vs. Albany (3/16/07)  
 ACC: 3 vs. Florida State (1/11/06)

### FG ATTEMPTS

Season: 5 vs. Radford (11/21/08)  
 Career: 8 vs. Albany (3/16/07)  
 ACC: 5 vs. Florida State (1/11/06)

### 3 PT FG MADE

Season: --  
 Career: --  
 ACC: --

### 3 PT FG ATTEMPTS

Season: --  
 Career: --  
 ACC: --

### FT MADE

Season: 2 vs. Radford (11/21/08)  
 Career: 4 on three occasions  
 ACC: 4 vs. Clemson (1/7/06)

### FT ATTEMPTS

Season: 2 vs. USF (11/19/08), vs. Radford (11/21/08)  
 Career: 6 vs. Fordham (12/7/05)  
 ACC: 5 vs. Florida State (2/17/07)

### ASSISTS

Season: --  
 Career: 1 on 13 occasions  
 ACC: 1 on eight occasions

### TURNOVERS

Season: 1 vs. USF (11/19/08)  
 Career: 4 at Virginia Tech (1/15/06)  
 ACC: 4 at Virginia Tech (1/15/06)

### BLOCKS

Season: 2 vs. USF (11/19/08), vs. Radford (11/21/08)  
 Career: 5 vs. Duke (3/11/05)  
 ACC: 5 vs. Duke (3/11/05)

### STEALS

Season: 2 vs. Radford (11/21/08)  
 Career: 2 on four occasions  
 ACC: 2 vs. UNC (1/19/06), at FSU (2/18/06)

### MINUTES


Season: 24 vs. Radford (11/21/08)  
 Career: 33 vs. Clemson (1/7/06)  
 ACC: 33 vs. Clemson (1/7/06)

## 2008-09 GAME-BY-GAME:

| Opponent     | GP-GS | FG-FGA | 3FG-3FGA | FT-FTA | Off-Def | Total | A | TO | Blk | Stl | PF | Min | Pts |
|--------------|-------|--------|----------|--------|---------|-------|---|----|-----|-----|----|-----|-----|
| VMI          | DNP   |        |          |        |         |       |   |    |     |     |    |     |     |
| USF          | 1-0   | 1-1    | 0-0      | 1-2    | 3-3     | 6     | 0 | 1  | 2   | 1   | 1  | 15  | 3   |
| Radford      | 2-1   | 3-5    | 0-0      | 2-2    | 2-3     | 5     | 0 | 0  | 2   | 2   | 3  | 24  | 8   |
| Liberty      | DNP   |        |          |        |         |       |   |    |     |     |    |     |     |
| at Syracuse  | 3-1   | 0-1    | 0-0      | 0-0    | 0-1     | 1     | 0 | 0  | 0   | 0   | 3  | 10  | 0   |
| at Minnesota | DNP   |        |          |        |         |       |   |    |     |     |    |     |     |

## CAREER STATISTICS

| Year          | G-GS         | Min-Avg.         | FG-FGA        | Pct.        | 3FG-3FGA   | Pct.        | FT-FTA       | Pct.        | Off-Def.      | Reb-Avg.       | PF-DQ        | Ast       | TO        | Blk       | Stl       | Pts-Avg        |
|---------------|--------------|------------------|---------------|-------------|------------|-------------|--------------|-------------|---------------|----------------|--------------|-----------|-----------|-----------|-----------|----------------|
| 2004-05       | 21-2         | 120-5.7          | 4-10          | .400        | 0-0        | .000        | 4-7          | .571        | 7-21          | 28-1.3         | 18-0         | 2         | 3         | 15        | 1         | 12-0.6         |
| ACC           | 12-0         | 72-6.0           | 4-5           | .800        | 0-0        | .000        | 2-4          | .500        | 4-12          | 16-1.3         | 14-0         | 2         | 2         | 8         | 1         | 10-0.8         |
| 2005-06       | 30-23        | 553-18.4         | 21-51         | .412        | 0-0        | .000        | 13-19        | .684        | 36-70         | 106-3.5        | 88-7         | 4         | 38        | 37        | 10        | 55-1.8         |
| ACC           | 16-16        | 290-18.1         | 9-26          | .346        | 0-0        | .000        | 6-9          | .667        | 18-33         | 51-3.2         | 49-4         | 2         | 19        | 15        | 6         | 24-1.5         |
| 2006-07       | 28-11        | 391-14.0         | 18-35         | .514        | 0-0        | .000        | 24-39        | .615        | 35-54         | 89-3.2         | 46-0         | 7         | 20        | 26        | 7         | 60-2.1         |
| ACC           | 16-6         | 252-15.8         | 12-19         | .632        | 0-0        | .000        | 10-23        | .435        | 27-30         | 57-3.6         | 29-0         | 4         | 10        | 14        | 2         | 34-2.1         |
| 2007-08       | 2-0          | 8-4.0            | 0-1           | .000        | 0-0        | .000        | 1-2          | .500        | 2-1           | 3-1.5          | 2-0          | 0         | 2         | 0         | 0         | 1-0.5          |
| ACC           | 0-0          |                  |               |             |            |             |              |             |               |                |              |           |           |           |           |                |
| 2008-09       | 3-1          | 49-16.3          | 4-7           | .571        | 0-0        | .000        | 3-4          | .750        | 5-7           | 12-4.0         | 7-0          | 0         | 1         | 4         | 3         | 11-3.7         |
| ACC           |              |                  |               |             |            |             |              |             |               |                |              |           |           |           |           |                |
| <b>CAREER</b> | <b>84-37</b> | <b>1121-13.3</b> | <b>47-104</b> | <b>.452</b> | <b>0-0</b> | <b>.000</b> | <b>45-71</b> | <b>.634</b> | <b>85-153</b> | <b>238-2.8</b> | <b>161-7</b> | <b>13</b> | <b>64</b> | <b>82</b> | <b>21</b> | <b>139-1.7</b> |
| ACC           | 44-22        | 614-14.0         | 25-50         | .500        | 0-0        | .000        | 18-36        | .500        | 49-75         | 124-2.8        | 92-4         | 8         | 31        | 37        | 9         | 68-1.5         |



# SOLOMON TAT

# #45

Junior • Guard/Forward • 6-5 • 223 • Jos Plateau, Nigeria • Community Christian School

### 2008-09 SEASON:

- Made season debut vs. Radford
- Had three rebounds in the exhibition vs. Shepherd

### SINGLE GAME BESTS

#### POINTS

Season: --  
 Career: 12 at Xavier (1/3/08)  
 ACC: 8 at Virginia Tech (2/10/07)

#### REBOUNDS

Season: --  
 Career: 6 at Virginia Tech (2/10/07)  
 ACC: 6 at Virginia Tech (2/10/07)

#### FG MADE

Season: --  
 Career: 3 at Virginia Tech (2/10/07), at Xavier (1/3/08)  
 ACC: 3 at Virginia Tech (2/10/07)

#### FG ATTEMPTS

Season: --  
 Career: 9 at Virginia Tech (2/10/07)  
 ACC: 9 at Virginia Tech (2/10/07)

#### 3 PT FG MADE

Season: --  
 Career: --  
 ACC: --

#### 3 PT FG ATTEMPTS

Season: --  
 Career: 1 on five occasions  
 ACC: 1 on three occasions

#### FT MADE

Season: --  
 Career: 6 at Xavier (1/3/08)  
 ACC: 2 on four occasions

#### FT ATTEMPTS

Season: --  
 Career: 9 at Xavier (1/3/08)  
 ACC: 2 on five occasions

#### ASSISTS

Season: --  
 Career: 5 vs. Gonzaga (1/3/07)  
 ACC: 2 at Clemson (1/28/07), at Wake (3/3/07)

#### TURNOVERS

Season: --  
 Career: 2 on four occasions  
 ACC: 2 vs. Maryland (1/16/07), at Duke (1/13/08)

#### BLOCKS

Season: --  
 Career: 1 vs. Longwood (2/13/07)  
 ACC: --

#### STEALS

Season: --  
 Career: 2 vs. Stanford (1/7/07), vs. Md. (1/16/07)  
 ACC: 2 vs. Maryland (1/16/07)

#### MINUTES


Season: 1 vs. Radford (11/21/08)  
 Career: 23 at Virginia Tech (2/10/07)  
 ACC: 23 at Virginia Tech (2/10/07)

### 2008-09 GAME-BY GAME:

| Opponent     | GP-GS | FG-FGA | 3FG-3FGA | FT-FTA | Off-Def | Total | A | TO | Blk | Stl | PF | Min | Pts |
|--------------|-------|--------|----------|--------|---------|-------|---|----|-----|-----|----|-----|-----|
| VMI          | DNP   |        |          |        |         |       |   |    |     |     |    |     |     |
| USF          | DNP   |        |          |        |         |       |   |    |     |     |    |     |     |
| Radford      | 1-0   | 0-0    | 0-0      | 0-0    | 0-0     | 0     | 0 | 0  | 0   | 0   | 0  | 1   | 0   |
| Liberty      | 2-0   | 0-0    | 0-0      | 0-0    | 0-0     | 0     | 0 | 0  | 0   | 0   | 0  | 0+  | 0   |
| at Syracuse  | DNP   |        |          |        |         |       |   |    |     |     |    |     |     |
| at Minnesota | DNP   |        |          |        |         |       |   |    |     |     |    |     |     |

### CAREER STATISTICS

| Year          | G-GS        | Min-Avg.       | FG-FGA       | Pct.        | 3FG-3FGA   | Pct.        | FT-FTA       | Pct.        | Off-Def.     | Reb-Avg.      | PF-DQ       | Ast       | TO        | Blk      | Stl       | Pts-Avg       |
|---------------|-------------|----------------|--------------|-------------|------------|-------------|--------------|-------------|--------------|---------------|-------------|-----------|-----------|----------|-----------|---------------|
| 2006-07       | 20-0        | 165-8.3        | 14-40        | .350        | 0-3        | .000        | 12-19        | .632        | 7-25         | 32-1.6        | 24-0        | 13        | 8         | 1        | 8         | 40-2.0        |
| ACC           | 13-0        | 107-8.2        | 8-25         | .320        | 0-1        | .000        | 5-5          | 1.000       | 5-16         | 21-1.6        | 17-0        | 6         | 4         | 0        | 5         | 21-1.6        |
| 2007-08       | 15-0        | 100-6.7        | 11-24        | .458        | 0-2        | .000        | 13-17        | .765        | 4-16         | 20-1.3        | 6-0         | 5         | 6         | 0        | 3         | 35-2.3        |
| ACC           | 9-0         | 68-7.6         | 7-15         | .467        | 0-2        | .000        | 5-6          | .833        | 1-12         | 13-1.4        | 4-0         | 3         | 4         | 0        | 3         | 19-2.1        |
| 2008-09       | 2-0         | 1-0.5          | 0-0          | .000        | 0-0        | .000        | 0-0          | .000        | 0-0          | 0-0.0         | 0-0         | 0         | 0         | 0        | 0         | 0-0.0         |
| ACC           |             |                |              |             |            |             |              |             |              |               |             |           |           |          |           |               |
| <b>CAREER</b> | <b>37-0</b> | <b>266-7.2</b> | <b>25-64</b> | <b>.391</b> | <b>0-5</b> | <b>.000</b> | <b>25-36</b> | <b>.694</b> | <b>11-41</b> | <b>52-1.4</b> | <b>30-0</b> | <b>18</b> | <b>14</b> | <b>1</b> | <b>11</b> | <b>75-2.0</b> |
| ACC           | 22-0        | 175-8.0        | 15-40        | .375        | 0-3        | .000        | 10-11        | .909        | 6-28         | 34-1.5        | 21-0        | 9         | 8         | 0        | 8         | 40-1.8        |



# JAMIL TUCKER

# #12

Junior • Forward • 6-9 • 241 • Gary, Ind. • West Side H.S.

## 2008-09 SEASON:

- Had a team-high 12 points on a career-high four 3-pointers at Minnesota
- Had four points and a team-high six rebounds vs. Radford
- Had a career-high 15 points and a team-high seven rebounds vs. USF
- Scored 14 points vs. VMI
- Had seven points in the exhibition vs. Shepherd

## SINGLE GAME BESTS

### POINTS

Season: 15 vs. USF (11/19/08)  
 Career: 15 vs. USF (11/19/08)  
 ACC: 14 at Miami (3/1/08)

### REBOUNDS

Season: 7 vs. USF (11/19/08)  
 Career: 9 at BC (1/13/07), at WF (2/9/08)  
 ACC: 9 at BC (1/13/07), at WF (2/9/08)

### FG MADE

Season: 6 vs. VMI (11/16/08)  
 Career: 6 vs. VMI (11/16/08)  
 ACC: 5 vs. Maryland (3/9/08)

### FG ATTEMPTS

Season: 8 on three occasions  
 Career: 10 at WF (2/9/08), vs. ODU (3/24/08)  
 ACC: 10 at Wake Forest (2/9/08)

### 3 PT FG MADE

Season: 4 at Minnesota (12/2/08)  
 Career: 4 at Minnesota (12/2/08)  
 ACC: 3 on four occasions

### 3 PT FG ATTEMPTS

Season: 8 at Minnesota (12/2/08)  
 Career: 8 vs. ODU (3/24/08), at Minn. (12/2/08)  
 ACC: 7 at Wake Forest (2/9/08)

### FT MADE

Season: 5 vs. USF (11/19/08)  
 Career: 5 vs. Hampton (12/19/07), vs. USF (11/19/08)  
 ACC: 3 vs. Md (1/16/07), at Miami (3/1/08)

### FT ATTEMPTS

Season: 8 vs. USF (11/19/08)  
 Career: 8 vs. USF (11/19/08)  
 ACC: 4 on three occasions

### ASSISTS

Season: 1 vs. USF (11/19/08)  
 Career: 2 on four occasions  
 ACC: 2 on three occasions

### TURNOVERS

Season: 2 vs. VMI (11/16/08), vs. Radford (11/21/08)  
 Career: 3 vs. Wake Forest (1/21/07)  
 ACC: 3 vs. Wake Forest (1/21/07)

### BLOCKS

Season: 1 vs. VMI (11/16/08), vs. USF (11/19/08)  
 Career: 2 on five occasions  
 ACC: 2 vs. VT (1/16/08), vs. GT (3/13/08)

### STEALS

Season: 2 at Minnesota (12/2/08)  
 Career: 2 vs. ODU (3/24/08), at Minn. (12/2/08)  
 ACC: 1 on five occasions

### MINUTES

Season: 27 vs. USF (11/19/08)  
 Career: 30 at Wake Forest (2/9/08)  
 ACC: 30 at Wake Forest (2/9/08)

## 2008-09 GAME-BY-GAME:

| Opponent     | GP-GS | FG-FGA | 3FG-3FGA | FT-FTA | Off-Def | Total | A | TO | Blk | Stl | PF | Min | Pts |
|--------------|-------|--------|----------|--------|---------|-------|---|----|-----|-----|----|-----|-----|
| VMI          | 1-0   | 6-8    | 0-1      | 2-4    | 0-3     | 3     | 0 | 2  | 1   | 0   | 2  | 17  | 14  |
| USF          | 2-0   | 4-8    | 2-3      | 5-8    | 0-7     | 7     | 1 | 0  | 1   | 1   | 0  | 27  | 15  |
| Radford      | 3-0   | 2-6    | 0-0      | 0-0    | 3-3     | 6     | 0 | 2  | 0   | 1   | 4  | 16  | 4   |
| Liberty      | 4-0   | 0-0    | 0-0      | 0-0    | 1-0     | 1     | 0 | 1  | 0   | 0   | 0  | 6   | 0   |
| at Syracuse  | 5-0   | 0-2    | 0-0      | 0-0    | 1-1     | 2     | 0 | 0  | 0   | 0   | 0  | 2   | 0   |
| at Minnesota | 6-0   | 4-8    | 4-8      | 0-0    | 1-3     | 4     | 0 | 1  | 0   | 2   | 3  | 22  | 12  |

## CAREER STATISTICS

| Year          | G-GS        | Min-Avg.        | FG-FGA         | Pct.        | 3FG-3FGA      | Pct.        | FT-FTA       | Pct.        | Off-Def.      | Reb-Avg.       | PF-DQ        | Ast       | TO        | Blk       | Stl       | Pts-Avg        |
|---------------|-------------|-----------------|----------------|-------------|---------------|-------------|--------------|-------------|---------------|----------------|--------------|-----------|-----------|-----------|-----------|----------------|
| 2006-07       | 29-0        | 291-10.0        | 32-73          | .438        | 21-43         | .488        | 15-27        | .556        | 16-44         | 60-2.1         | 39-0         | 3         | 19        | 6         | 3         | 100-3.4        |
| ACC           | 13-0        | 113-8.7         | 15-32          | .469        | 11-19         | .579        | 8-13         | .615        | 7-20          | 27-2.1         | 20-0         | 0         | 9         | 0         | 1         | 49-3.8         |
| 2007-08       | 31-3        | 483-15.6        | 57-133         | .429        | 31-84         | .369        | 17-24        | .708        | 19-84         | 103-3.3        | 62-0         | 17        | 21        | 12        | 7         | 162-5.2        |
| ACC           | 16-2        | 256-16.0        | 32-75          | .427        | 18-45         | .400        | 9-14         | .643        | 14-44         | 58-3.6         | 26-0         | 11        | 11        | 3         | 4         | 91-5.7         |
| 2008-09       | 6-0         | 90-15.0         | 16-32          | .500        | 6-12          | .500        | 7-12         | .583        | 6-17          | 23-3.8         | 9-0          | 1         | 6         | 2         | 4         | 45-7.5         |
| ACC           |             |                 |                |             |               |             |              |             |               |                |              |           |           |           |           |                |
| <b>CAREER</b> | <b>66-3</b> | <b>864-13.1</b> | <b>105-238</b> | <b>.441</b> | <b>58-139</b> | <b>.417</b> | <b>39-63</b> | <b>.619</b> | <b>41-145</b> | <b>186-2.8</b> | <b>110-0</b> | <b>21</b> | <b>46</b> | <b>20</b> | <b>14</b> | <b>307-4.7</b> |
| ACC           | 29-2        | 369-12.7        | 47-107         | .439        | 29-64         | .453        | 17-27        | .630        | 21-64         | 85-2.9         | 46-0         | 11        | 20        | 3         | 5         | 140-4.8        |







# 2008-09 VIRGINIA BASKETBALL

## VIRGINIA TEAM AND INDIVIDUAL HIGHS FOR THE 2008-09 SEASON:

| TEAM       |      |                      | INDIVIDUAL              |      |                                                        |
|------------|------|----------------------|-------------------------|------|--------------------------------------------------------|
| Points:    | 107  | vs. VMI (107-97)     | Points:                 | 28   | Sylven Landesberg vs. VMI                              |
| FG Att:    | 79   | vs. VMI (43-79)      | FG Att:                 | 17   | Sylven Landesberg vs. VMI                              |
| FG Made:   | 43   | vs. VMI (43-79)      | FG Made:                | 10   | Sylven Landesberg vs. VMI                              |
| FG %:      | 54.4 | vs. VMI (43-79)      | FG % <sup>(1)</sup> :   | 84.6 | Mike Scott (11-13) vs. VMI                             |
| 3-FG Att:  | 32   | vs. Liberty (13-32)  | 3-FG Att:               | 10   | Sammy Zeglinski (6-10) vs. Liberty                     |
| 3-FG Made: | 13   | vs. Liberty (13-32)  | 3-FG Made:              | 6    | Sammy Zeglinski (6-10) vs. Liberty                     |
| 3-FG %:    | 40.6 | vs. Liberty (13-32)  | 3-FG % <sup>(2)</sup> : | 60.0 | Sammy Zeglinski (6-10) vs. Liberty                     |
| FT Att:    | 28   | vs. VMI (18-28)      | FT Att:                 | 11   | Sylven Landesberg (8-11) vs. VMI                       |
|            |      | vs. USF (18-28)      |                         |      |                                                        |
| FT Made:   | 19   | vs. Radford (19-24)  | FT Made:                | 8    | Sylven Landesberg (8-11) vs. VMI                       |
|            |      |                      |                         |      | Sylven Landesberg (8-10) at Minnesota                  |
| FT %:      | 81.8 | at Minnesota (18-22) | FT % <sup>(1)</sup> :   | 83.3 | Calvin Baker (5-6) vs. Radford                         |
| Rebounds:  | 50   | vs. VMI              | Rebounds:               | 18   | Mike Scott vs. VMI                                     |
| Assists:   | 24   | vs. VMI              | Assists:                | 8    | Sylven Landesberg vs. VMI                              |
| Turnovers: | 20   | vs. VMI              | Turnovers:              | 5    | Calvin Baker vs. VMI                                   |
|            |      |                      |                         |      | Sammy Zeglinski vs. Liberty, at Syracuse, at Minnesota |
| Blocks:    | 4    | vs. VMI              | Blocks:                 | 2    | Tunji Soroye vs. USF                                   |
|            |      |                      |                         |      | 2 Tunji Soroye vs. Radford                             |
| Steals:    | 12   | vs. VMI              | Steals:                 | 4    | Calvin Baker vs. VMI, at Syracuse                      |
| Fouls:     | 27   | at Syracuse          |                         |      |                                                        |

## OPPONENT TEAM AND INDIVIDUAL HIGHS FOR THE 2008-09 SEASON:

| TEAM       |      |                     | INDIVIDUAL              |      |                                    |
|------------|------|---------------------|-------------------------|------|------------------------------------|
| Points:    | 97   | VMI (107-97)        | Points:                 | 31   | Chavis Holmes, VMI                 |
| FG Att:    | 79   | VMI (37-79)         | FG Att:                 | 23   | Dominique Jones (10-23), USF       |
| FG Made:   | 37   | VMI (37-79)         | FG Made:                | 11   | Chavis Holmes (11-20), VMI         |
| FG %:      | 56.6 | Liberty (30-53)     | FG % <sup>(1)</sup> :   | 83.3 | Colton Iverson (5-6), at Minnesota |
| 3-FG Att:  | 31   | VMI (9-31)          | 3-FG Att:               | 9    | Keith Gabriel (2-9), VMI           |
|            |      |                     |                         |      | Andy Rautins (4-9), at Syracuse    |
| 3-FG Made: | 13   | Liberty (13-26)     | 3-FG Made:              | 6    | Kyle Ohman (6-8), Liberty          |
| 3-FG %:    | 50.0 | Liberty (13-26)     | 3-FG % <sup>(2)</sup> : | 75.0 | Kyle Ohman (6-8), Liberty          |
| FT Att:    | 38   | at Syracuse (27-38) | FT Att:                 | 11   | Jonny Flynn (7-11), at Syracuse    |
| FT Made:   | 27   | at Syracuse (27-38) | FT Made:                | 8    | Eric Devendorf (8-9), at Syracuse  |
| FT %:      | 93.3 | VMI (14-15)         | FT % <sup>(1)</sup> :   | 88.9 | Eric Devendorf (8-9), at Syracuse  |
| Rebounds:  | 40   | Radford             | Rebounds:               | 12   | Artsiom Parakhouski, Radford       |
| Assists:   | 21   | Liberty             | Assists:                | 8    | Jesse Sanders, Liberty             |
| Turnovers: | 19   | VMI                 | Turnovers:              | 6    | Travis Holmes, VMI                 |
| Blocks:    | 10   | Radford             | Blocks:                 | 6    | Eric Hall, Radford                 |
| Steals:    | 15   | VMI                 | Steals:                 | 5    | Al Nolen, Minnesota                |
| Fouls:     | 28   | VMI                 |                         |      |                                    |

## VIRGINIA AND OPPONENT TEAM LOWS FOR THE 2008-09 SEASON:

| TEAM       |      |                           | TEAM       |      |                                       |
|------------|------|---------------------------|------------|------|---------------------------------------|
| Points:    | 56   | at Minnesota (56-66)      | Points:    | 66   | Radford (68-66), at Minnesota (56-66) |
| FG Att:    | 51   | at Minnesota (16-51)      | FG Att:    | 45   | at Syracuse (21-45)                   |
| FG Made:   | 16   | at Minnesota (16-51)      | FG Made:   | 21   | at Syracuse (21-45)                   |
| FG %:      | 31.4 | at Minnesota (16-51)      | FG %:      | 38.7 | Radford (24-62)                       |
| 3-FG Att:  | 9    | vs. Radford (1-9)         | 3-FG Att:  | 12   | Radford (4-12)                        |
| 3-FG Made: | 1    | vs. Radford (1-9)         | 3-FG Made: | 4    | Radford (4-12)                        |
|            |      |                           |            |      | at Syracuse (4-13)                    |
| 3-FG %:    | 11.1 | vs. Radford (1-9)         | 3-FG %:    | 25.0 | at Minnesota (6-24)                   |
| FT Att:    | 17   | at Syracuse (12-17)       | FT Att:    | 12   | USF (6-12)                            |
| FT Made:   | 12   | at Syracuse (12-17)       | FT Made:   | 6    | USF (6-12)                            |
| FT %:      | 64.3 | vs. VMI (18-28)           | FT %:      | 50.0 | USF (6-12)                            |
|            |      | vs. USF (18-28)           |            |      |                                       |
| Rebounds:  | 37   | vs. Liberty               | Rebounds:  | 23   | Liberty                               |
| Assists:   | 4    | vs. Radford               | Assists:   | 7    | Radford                               |
| Turnovers: | 10   | vs. USF                   | Turnovers: | 11   | Liberty                               |
| Blocks:    | 1    | vs. Liberty               | Blocks:    | 0    | Liberty                               |
| Steals:    | 5    | vs. Liberty, at Minnesota | Steals:    | 2    | USF                                   |
| Fouls:     | 14   | vs. VMI                   | Fouls:     | 15   | at Syracuse, at Minnesota             |

(1) - Min. 5 made; (2) Min. 3 made



# 2008-09 VIRGINIA BASKETBALL

## THE CAVALIERS' RECORD IN 2008-09 WHEN UVa:

|                                                 |     |
|-------------------------------------------------|-----|
| leads at halftime.....                          | 1-1 |
| trails at halftime.....                         | 1-2 |
| tied at halftime.....                           | 1-0 |
| goes into overtime.....                         | 0-0 |
| leads by 10 or more points.....                 | 1-1 |
| trails by 10 or more points.....                | 0-1 |
| shoots 50% or better.....                       | 1-0 |
| shoots less than 50%.....                       | 2-3 |
| shoots less than 45%.....                       | 2-2 |
| shoots less than 40%.....                       | 1-1 |
| opponent shoots 50% or better.....              | 0-1 |
| opponent shoots less than 50%.....              | 3-2 |
| opponent shoots less than 45%.....              | 1-1 |
| opponent shoots less than 40%.....              | 1-0 |
| has higher FG% than opponent.....               | 1-0 |
| has lower FG% than opponent.....                | 2-3 |
| has same FG% as opponent.....                   | 0-0 |
| outrebounds its opponent.....                   | 2-3 |
| is outrebounded by opponent.....                | 0-0 |
| has same rebounds as opponent.....              | 1-0 |
| has more offensive rebounds than opponent.....  | 3-3 |
| has fewer offensive rebounds than opponent..... | 0-0 |
| has same offensive rebounds as opponent.....    | 0-0 |
| has fewer turnovers than opponent.....          | 2-1 |
| has more turnovers than opponent.....           | 1-2 |
| has same turnovers as opponent.....             | 0-0 |
| has fewer than 10 turnovers.....                | 0-0 |
| opponent has fewer than 10 turnovers.....       | 0-0 |
| shoots more FTs than opponent.....              | 2-1 |
| shoots fewer FTs than opponent.....             | 1-2 |
| shoots the same FTs as opponent.....            | 0-0 |
| has game decided by 10 points or less.....      | 3-3 |
| has game decided by 5 points or less.....       | 2-2 |
| scores <60 points.....                          | 0-1 |
| scores 60-69 points.....                        | 1-0 |
| scores 70-79 points.....                        | 1-1 |
| scores 80-89 points.....                        | 0-1 |
| scores 90+ points.....                          | 1-0 |
| allows <60 points.....                          | 0-0 |
| allows 60-69 points.....                        | 1-1 |
| allows 70-79 points.....                        | 1-1 |
| allows 80-89 points.....                        | 0-1 |
| allows 90+ points.....                          | 1-0 |
| wins the tip.....                               | 3-1 |
| loses the tip.....                              | 0-2 |

## VIRGINIA IN ITS 3 WINS:

|                                     |                  |
|-------------------------------------|------------------|
| UVa's FG percentage.....            | 44.5 (94-211)    |
| UVa's FT percentage.....            | 68.8 (55-80)     |
| UVa's 3FG percentage.....           | 20.5 (9-44)      |
| UVa's offensive rebounds /game..... | 18.7 (56)        |
| UVa's rebounds/game.....            | 44.0 (132)       |
| UVa's rebound margin/game.....      | +6.0 (44.0-38.0) |
| UVa's assists/game.....             | 12.7 (38)        |
| UVa's turnovers/game.....           | 14.7 (44)        |
| UVa's points/game.....              | 84.0 (252)       |
| Opponent's FG percentage.....       | 45.1 (93-206)    |
| Opponent's points./game.....        | 79.3 (238)       |
| Opponent's turnovers/game.....      | 16.0 (48)        |
| Opponent's FT attempts/game.....    | 17.3 (52)        |

## VIRGINIA IN ITS 3 LOSSES:

|                                     |                  |
|-------------------------------------|------------------|
| UVa's FG percentage.....            | 40.5 (70-173)    |
| UVa's FT percentage.....            | 77.6 (45-58)     |
| UVa's 3FG percentage.....           | 34.8 (23-66)     |
| UVa's offensive rebounds /game..... | 12.7 (38)        |
| UVa's rebounds/game.....            | 38.3 (115)       |
| UVa's rebound margin/game.....      | +9.0 (38.3-29.3) |
| UVa's assists/game.....             | 14.3 (43)        |
| UVa's turnovers/game.....           | 15.0 (45)        |
| UVa's points/game.....              | 69.3 (208)       |
| Opponent's FG percentage.....       | 48.3 (73-151)    |
| Opponent's points./game.....        | 75.0 (225)       |
| Opponent's turnovers/game.....      | 12.7 (38)        |
| Opponent's FT attempts/game.....    | 26.3 (79)        |



# 2008-09 VIRGINIA BASKETBALL

## VIRGINIA'S LEADING PERFORMERS IN 2008-09 ...

| OPPONENT     | SCORE  | POINTS          | REBOUNDS                  | ASSISTS          |
|--------------|--------|-----------------|---------------------------|------------------|
| VMI          | 107-97 | Landesberg (28) | Scott (18)                | Landesberg (8)   |
| USF          | 77-75  | Landesberg (21) | Tucker (7)                | Zeglinski (4)    |
| Radford      | 68-66  | Landesberg (22) | Tucker (6)                | Four players (1) |
| Liberty      | 82-86  | Zeglinski (24)  | Scott (17)                | Baker (5)        |
| at Syracuse  | 70-73  | Landesberg (16) | Scott (10)                | Scott (4)        |
| at Minnesota | 56-66  | Tucker (12)     | Landesberg (6), Scott (6) | Five Players (2) |

## ADDITIONAL TEAM INFORMATION ...

|                                                 |                                                                                                     |
|-------------------------------------------------|-----------------------------------------------------------------------------------------------------|
| Led in scoring:                                 | Landesberg (4), Tucker (1), Zeglinski (1)                                                           |
| Led in rebounding:                              | Scott (4), Tucker (2), Landesberg (1)                                                               |
| Led in assists:                                 | Baker (3), Scott (3), Zeglinski (3), Landesberg (2), Diane (1), Farrakhan (1)                       |
| 20-point or more games (5):                     | Landesberg (3), Scott (1), Zeglinski (1)                                                            |
| Double figure scoring (23):                     | Landesberg (6), Zeglinski (5), Scott (3), Tucker (3), Baker (2), Diane (2), Jones (1), Meyinsse (1) |
| Double figure rebounds (3):                     | Scott (3)                                                                                           |
| Double-doubles (2):                             | Scott (2)                                                                                           |
| Largest halftime lead:                          | 11 at Syracuse, Nov. 28 (40-29)                                                                     |
| Largest halftime deficit:                       | 3 vs. Liberty, Nov. 25 (32-35), at Minnesota, Dec. 2 (29-32)                                        |
| Largest halftime deficit overcome in a victory: | 2 vs. Radford, Nov. 21 (27-29)                                                                      |
| Largest halftime lead surrendered in a loss:    | 11 at Syracuse, Nov. 28 (40-29)                                                                     |
| Largest deficit overcome in a victory:          | 8 vs. USF, Nov. 19 (USF led 10-2 @ 14:59 1st half)                                                  |
| Largest lead surrendered in a loss:             | 13 at Syracuse, Nov. 28 (UVa led 40-27 @ 0:30 1st half)                                             |
| Largest deficit at any time:                    | 12 at Minnesota, Dec. 2 (UM led 48-36 @ 12:59 2nd half)                                             |
| Largest lead at any time:                       | 17 vs. VMI, Nov. 16 (UVa led 36-19 @ 10:14 1st half)                                                |
| Most consecutive points scored:                 | 10 vs. Liberty                                                                                      |
| Most consecutive points allowed:                | 12 by Minnesota                                                                                     |

**The Automated ScoreBook**  
**Virginia Season Schedule/Results & Leaders (as of Dec 03, 2008)**  
**All games**

| <b>RECORD:</b> | <b>OVERALL</b> | <b>HOME</b> | <b>AWAY</b> | <b>NEUTRAL</b> |
|----------------|----------------|-------------|-------------|----------------|
| ALL GAMES      | 3-3            | 3-1         | 0-2         | 0-0            |
| CONFERENCE     | 0-0            | 0-0         | 0-0         | 0-0            |
| NON-CONFERENCE | 3-3            | 3-1         | 0-2         | 0-0            |

| <b>Date</b> | <b>Opponent</b> | <b>Score</b> | <b>Att.</b> | <b>High Points</b>    | <b>High Rebounds</b>                  |
|-------------|-----------------|--------------|-------------|-----------------------|---------------------------------------|
| 11/16/08    | VMI             | W 107-97     | 9955        | (28)Sylvan Landesberg | (18)Mike Scott                        |
| 11/19/08    | USF             | W 77-75      | 8810        | (21)Sylvan Landesberg | (7)Jamil Tucker                       |
| 11/21/08    | RADFORD         | W 68-66      | 10311       | (22)Sylvan Landesberg | (6)Jamil Tucker                       |
| 11/25/08    | LIBERTY         | 82-86 L      | 9263        | (24)Sammy Zeglinski   | (17)Mike Scott                        |
| 11/28/08    | at Syracuse     | 70-73 L      | 22096       | (16)Sylvan Landesberg | (10)Mike Scott                        |
| 12/02/08    | at Minnesota    | 56-66 L      | 12424       | (12)Jamil Tucker      | (6)Sylvan Landesberg<br>(6)Mike Scott |

\* - Conference game

| <b>Attendance Summary</b> | <b>Games</b> | <b>Attend</b> | <b>Avg/Game</b> |
|---------------------------|--------------|---------------|-----------------|
| Home                      | 4            | 38339         | 9585            |
| Away                      | 2            | 34520         | 17260           |
| Neutral                   | 0            | 0             | 0               |
| Total                     | 6            | 72859         | 12143           |

**The Automated ScoreBook**  
**Virginia Game-by-Game Points-Rebounds-Assists (as of Dec 03, 2008)**  
**All games**

| Opponent     | Date     | Score  |   | 02                    | 04         | 05         | 12                    | 13         | 15     | 21    |
|--------------|----------|--------|---|-----------------------|------------|------------|-----------------------|------------|--------|-------|
|              |          |        |   | FARRAKHAN, BAKER,CALV | SENE,ASSAN | TUCKER,JAM | ZEGLINSKI, LANDESBERG | SOROYE,TUN |        |       |
| VMI          | 11/16/08 | 107-97 | w | 2-0-0                 | 4-5-7      | DNP        | 14-3-0                | 11-4-6     | 28-8-8 | DNP   |
| USF          | 11/19/08 | 77-75  | w | 0-0-0                 | 3-1-2      | DNP        | 15-7-1                | 9-5-4      | 21-4-0 | 3-6-0 |
| RADFORD      | 11/21/08 | 68-66  | w | 0-1-0                 | 9-0-1      | DNP        | 4-6-0                 | 11-5-1     | 22-4-0 | 8-5-0 |
| LIBERTY      | 11/25/08 | 82-86  | L | 5-0-1                 | 15-3-5     | DNP        | 0-1-0                 | 24-2-4     | 17-9-2 | DNP   |
| at Syracuse  | 11/28/08 | 70-73  | L | 2-0-0                 | 14-3-3     | 1-1-1      | 0-2-0                 | 14-4-2     | 16-3-3 | 0-1-0 |
| at Minnesota | 12/02/08 | 56-66  | L | 4-2-2                 | 9-2-2      | 2-4-0      | 12-4-0                | 10-1-2     | 10-6-2 | DNP   |

| Opponent     | Date     | Score  |   | 22         | 23         | 24         | 25        | 32         | 45         | 55         |
|--------------|----------|--------|---|------------|------------|------------|-----------|------------|------------|------------|
|              |          |        |   | SHERRILL,W | JONES,JEFF | DIANE,MAMA | BRANDENBU | SCOTT,MIKE | TAT,SOLOMO | MEYINSSE,J |
| VMI          | 11/16/08 | 107-97 | w | DNP        | 8-3-2      | 14-7-1     | DNP       | 26-18-0    | DNP        | DNP        |
| USF          | 11/19/08 | 77-75  | w | DNP        | 3-0-1      | 13-3-1     | DNP       | 10-6-1     | DNP        | 0-0-0      |
| RADFORD      | 11/21/08 | 68-66  | w | 0-3-0      | 6-2-0      | 3-5-1      | 0-1-0     | 5-5-1      | 0-0-0      | 0-0-0      |
| LIBERTY      | 11/25/08 | 82-86  | L | DNP        | 10-1-3     | 0-2-2      | DNP       | 9-17-1     | 0-0-0      | 2-1-0      |
| at Syracuse  | 11/28/08 | 70-73  | L | DNP        | 3-2-1      | 0-2-0      | DNP       | 10-10-4    | DNP        | 10-8-0     |
| at Minnesota | 12/02/08 | 56-66  | L | DNP        | DNP        | 4-1-1      | DNP       | 0-6-2      | DNP        | 5-5-0      |

**The Automated ScoreBook**  
**Virginia Team Game-by-Game Comparison (as of Dec 03, 2008)**  
**All games**

| Opponent  | 1st   | 2nd   | Score  | Mar  | Total FG    | FG Pct    | 3-Pointers  | 3FG Pct   | Free Throws | FT Pct    | Rebounds  | Assist | T/Over | Block | Steal | Fouls |
|-----------|-------|-------|--------|------|-------------|-----------|-------------|-----------|-------------|-----------|-----------|--------|--------|-------|-------|-------|
| VMI       | 51/45 | 56/52 | 107-97 | +10  | 43-79/37-79 | .544/.468 | 3-16/9-31   | .188/.290 | 18-28/14-15 | .643/.933 | 50/35 +15 | 24/17  | 20/19  | 4/3   | 12/15 | 14/28 |
| USF       | 34/34 | 43/41 | 77-75  | +2   | 27-67/32-65 | .403/.492 | 5-19/5-15   | .263/.333 | 18-28/6-12  | .643/.500 | 39/39 -   | 10/13  | 10/14  | 3/4   | 8/2   | 15/19 |
| RADFORD   | 27/29 | 41/37 | 68-66  | +2   | 24-65/24-62 | .369/.387 | 1-9/4-12    | .111/.333 | 19-24/14-25 | .792/.560 | 43/40 +3  | 4/7    | 14/15  | 3/10  | 6/3   | 24/25 |
| LIBERTY   | 32/35 | 50/51 | 82-86  | (4)  | 27-58/30-53 | .466/.566 | 13-32/13-26 | .406/.500 | 15-19/13-20 | .789/.650 | 37/23 +14 | 18/21  | 14/11  | 1/0   | 5/5   | 18/17 |
| Syracuse  | 40/29 | 30/44 | 70-73  | (3)  | 27-64/21-45 | .422/.467 | 4-14/4-13   | .286/.308 | 12-17/27-38 | .706/.711 | 38/33 +5  | 14/15  | 12/15  | 2/9   | 10/6  | 27/15 |
| Minnesota | 29/32 | 27/34 | 56-66  | (10) | 16-51/22-53 | .314/.415 | 6-20/6-24   | .300/.250 | 18-22/16-21 | .818/.762 | 40/32 +8  | 11/15  | 19/12  | 2/7   | 5/10  | 20/15 |

Note: Game totals are displayed in the format TEAM/OPPONENT for each category

**The Automated ScoreBook**  
**Virginia Game-by-Game Highs (as of Dec 03, 2008)**  
**All games**

| Opponent     | Date     | Score  | Points               | Rebounds                          | Assists                                                                                    | Steals                               | Blocked shots                                                   |
|--------------|----------|--------|----------------------|-----------------------------------|--------------------------------------------------------------------------------------------|--------------------------------------|-----------------------------------------------------------------|
| VMI          | 11/16/08 | 107-97 | 28-Sylvan Landesberg | 18-Mike Scott                     | 8-Sylvan Landesberg                                                                        | 4-Calvin Baker                       | 1-Sammy Zeglinski<br>Mamadi Diane<br>Jamil Tucker<br>Jeff Jones |
| USF          | 11/19/08 | 77-75  | 21-Sylvan Landesberg | 7-Jamil Tucker                    | 4-Sammy Zeglinski                                                                          | 3-Sylvan Landesberg                  | 2-Tunji Soroye                                                  |
| RADFORD      | 11/21/08 | 68-66  | 22-Sylvan Landesberg | 6-Jamil Tucker                    | 1-Sammy Zeglinski<br>Calvin Baker<br>Mamadi Diane<br>Mike Scott                            | 2-Tunji Soroye                       | 2-Tunji Soroye                                                  |
| LIBERTY      | 11/25/08 | 82-86  | 24-Sammy Zeglinski   | 17-Mike Scott                     | 5-Calvin Baker                                                                             | 2-Jeff Jones<br>Sammy Zeglinski      | 1-Mamadi Diane                                                  |
| at Syracuse  | 11/28/08 | 70-73  | 16-Sylvan Landesberg | 10-Mike Scott                     | 4-Mike Scott                                                                               | 4-Calvin Baker                       | 1-Jerome Meyinsse<br>Assane Sene                                |
| at Minnesota | 12/02/08 | 56-66  | 12-Jamil Tucker      | 6-Mike Scott<br>Sylvan Landesberg | 2-Sammy Zeglinski<br>Mike Scott<br>Sylvan Landesberg<br>Mustapha Farrakhan<br>Calvin Baker | 2-Mustapha Farrakhan<br>Jamil Tucker | 1-Mamadi Diane<br>Jerome Meyinsse                               |

**The Automated ScoreBook**  
**Virginia Team Game-by-Game (as of Dec 03, 2008)**  
**All games**

TEAM STATISTICS

| Opponent     | Date     | Score  | W | Total   |      | 3-Pointers |      | Free throws |      | Rebounds |     |     |      | pf  | a  | t/o | blk | stl | pts | avg   |
|--------------|----------|--------|---|---------|------|------------|------|-------------|------|----------|-----|-----|------|-----|----|-----|-----|-----|-----|-------|
|              |          |        |   | fg-fga  | pct  | 3fg-fga    | pct  | ft-fta      | pct  | off      | def | tot | avg  |     |    |     |     |     |     |       |
| VMI          | 11/16/08 | 107-97 | W | 43-79   | .544 | 3-16       | .188 | 18-28       | .643 | 23       | 27  | 50  | 50.0 | 14  | 24 | 20  | 4   | 12  | 107 | 107.0 |
| USF          | 11/19/08 | 77-75  | W | 27-67   | .403 | 5-19       | .263 | 18-28       | .643 | 17       | 22  | 39  | 44.5 | 15  | 10 | 10  | 3   | 8   | 77  | 92.0  |
| RADFORD      | 11/21/08 | 68-66  | W | 24-65   | .369 | 1-9        | .111 | 19-24       | .792 | 16       | 27  | 43  | 44.0 | 24  | 4  | 14  | 3   | 6   | 68  | 84.0  |
| LIBERTY      | 11/25/08 | 82-86  | L | 27-58   | .466 | 13-32      | .406 | 15-19       | .789 | 11       | 26  | 37  | 42.2 | 18  | 18 | 14  | 1   | 5   | 82  | 83.5  |
| at Syracuse  | 11/28/08 | 70-73  | L | 27-64   | .422 | 4-14       | .286 | 12-17       | .706 | 13       | 25  | 38  | 41.4 | 27  | 14 | 12  | 2   | 10  | 70  | 80.8  |
| at Minnesota | 12/02/08 | 56-66  | L | 16-51   | .314 | 6-20       | .300 | 18-22       | .818 | 14       | 26  | 40  | 41.2 | 20  | 11 | 19  | 2   | 5   | 56  | 76.7  |
| Virginia     |          | 460    |   | 164-384 | .427 | 32-110     | .291 | 100-138     | .725 | 94       | 153 | 247 | 41.2 | 118 | 81 | 89  | 15  | 46  | 460 | 76.7  |
| Opponents    |          | 463    |   | 166-357 | .465 | 41-121     | .339 | 90-131      | .687 | 60       | 142 | 202 | 33.7 | 119 | 88 | 86  | 33  | 41  | 463 | 77.2  |

Games played: 6  
Points/game: 76.7  
FG Pct: 42.7  
3FG Pct: 29.1  
FT Pct: 72.5

Rebounds/game: 41.2  
Assists/game: 13.5  
Turnovers/game: 14.8  
Assist/turnover ratio: 0.9  
Steals/game: 7.7  
Blocks/game: 2.5

**The Automated ScoreBook**  
**Virginia Overall Team Statistics (as of Dec 03, 2008)**  
**All games**

| <b>TEAM STATISTICS</b> | <b>VA</b> | <b>OPP</b> |
|------------------------|-----------|------------|
| <b>SCORING</b>         | 460       | 463        |
| Points per game        | 76.7      | 77.2       |
| Scoring margin         | -0.5      | -          |
| <b>FIELD GOALS-ATT</b> | 164-384   | 166-357    |
| Field goal pct         | .427      | .465       |
| <b>3 POINT FG-ATT</b>  | 32-110    | 41-121     |
| 3-point FG pct         | .291      | .339       |
| 3-pt FG made per game  | 5.3       | 6.8        |
| <b>FREE THROWS-ATT</b> | 100-138   | 90-131     |
| Free throw pct         | .725      | .687       |
| F-Throws made per game | 16.7      | 15.0       |
| <b>REBOUNDS</b>        | 247       | 202        |
| Rebounds per game      | 41.2      | 33.7       |
| Rebounding margin      | +7.5      | -          |
| <b>ASSISTS</b>         | 81        | 88         |
| Assists per game       | 13.5      | 14.7       |
| <b>TURNOVERS</b>       | 89        | 86         |
| Turnovers per game     | 14.8      | 14.3       |
| Turnover margin        | -0.5      | -          |
| Assist/turnover ratio  | 0.9       | 1.0        |
| <b>STEALS</b>          | 46        | 41         |
| Steals per game        | 7.7       | 6.8        |
| <b>BLOCKS</b>          | 15        | 33         |
| Blocks per game        | 2.5       | 5.5        |
| <b>WINNING STREAK</b>  | 0         | -          |
| Home win streak        | 0         | -          |
| <b>ATTENDANCE</b>      | 38339     | 34520      |
| Home games-Avg/Game    | 4-9585    | 2-17260    |
| Neutral site-Avg/Game  | -         | 0-0        |

| <b>Score by Periods</b> | <b>1st</b> | <b>2nd</b> | <b>Totals</b> |
|-------------------------|------------|------------|---------------|
| Virginia                | 213        | 247        | 460           |
| Opponents               | 204        | 259        | 463           |

**The Automated ScoreBook**  
**Virginia Season Box Score (as of Dec 03, 2008)**  
**All games**

| <b>RECORD:</b> | <b>OVERALL</b> | <b>HOME</b> | <b>AWAY</b> | <b>NEUTRAL</b> |
|----------------|----------------|-------------|-------------|----------------|
| ALL GAMES      | 3-3            | 3-1         | 0-2         | 0-0            |
| CONFERENCE     | 0-0            | 0-0         | 0-0         | 0-0            |
| NON-CONFERENCE | 3-3            | 3-1         | 0-2         | 0-0            |

| #              | Player             | gp-gs | min  | avg  | Total   |      | 3-Point |        | F-Throw |       | Rebounds |     |      |      | pf  | dq  | a    | to  | blk | stl | pts | avg  |    |     |      |
|----------------|--------------------|-------|------|------|---------|------|---------|--------|---------|-------|----------|-----|------|------|-----|-----|------|-----|-----|-----|-----|------|----|-----|------|
|                |                    |       |      |      | fg-fga  | pct  | 3fg-fga | pct    | ft-fa   | pct   | off      | def | tot  | avg  |     |     |      |     |     |     |     |      |    |     |      |
| 15             | Sylvan Landesberg  | 6-5   | 197  | 32.8 | 38-79   | .481 | 3-11    | .273   | 35-47   | .745  | 11       | 23  | 34   | 5.7  | 14  | 1   | 15   | 9   | 0   | 9   | 114 | 19.0 |    |     |      |
| 13             | Sammy Zeglinski    | 6-3   | 166  | 27.7 | 28-57   | .491 | 12-26   | .462   | 11-15   | .733  | 2        | 19  | 21   | 3.5  | 19  | 1   | 19   | 21  | 1   | 8   | 79  | 13.2 |    |     |      |
| 32             | Mike Scott         | 6-6   | 178  | 29.7 | 25-47   | .532 | 0-2     | .000   | 10-14   | .714  | 30       | 32  | 62   | 10.3 | 12  | 0   | 9    | 10  | 0   | 5   | 60  | 10.0 |    |     |      |
| 04             | Calvin Baker       | 6-6   | 145  | 24.2 | 19-46   | .413 | 4-17    | .235   | 12-17   | .706  | 2        | 12  | 14   | 2.3  | 17  | 2   | 20   | 18  | 0   | 10  | 54  | 9.0  |    |     |      |
| 12             | Jamil Tucker       | 6-0   | 90   | 15.0 | 16-32   | .500 | 6-12    | .500   | 7-12    | .583  | 6        | 17  | 23   | 3.8  | 9   | 0   | 1    | 6   | 2   | 4   | 45  | 7.5  |    |     |      |
| 23             | Jeff Jones         | 5-0   | 97   | 19.4 | 10-36   | .278 | 6-22    | .273   | 4-4     | 1.000 | 0        | 8   | 8    | 1.6  | 7   | 0   | 7    | 2   | 1   | 3   | 30  | 6.0  |    |     |      |
| 24             | Mamadi Diane       | 6-4   | 139  | 23.2 | 15-51   | .294 | 0-14    | .000   | 4-8     | .500  | 10       | 10  | 20   | 3.3  | 12  | 0   | 6    | 6   | 3   | 2   | 34  | 5.7  |    |     |      |
| 21             | Tunji Soroye       | 3-1   | 49   | 16.3 | 4-7     | .571 | 0-0     | .000   | 3-4     | .750  | 5        | 7   | 12   | 4.0  | 7   | 0   | 0    | 1   | 4   | 3   | 11  | 3.7  |    |     |      |
| 55             | Jerome Meyinsse    | 5-1   | 60   | 12.0 | 5-10    | .500 | 0-0     | .000   | 7-9     | .778  | 7        | 7   | 14   | 2.8  | 3   | 0   | 0    | 5   | 2   | 0   | 17  | 3.4  |    |     |      |
| 02             | Mustapha Farrakhan | 6-2   | 43   | 7.2  | 4-17    | .235 | 1-6     | .167   | 4-4     | 1.000 | 1        | 2   | 3    | 0.5  | 8   | 0   | 3    | 6   | 0   | 2   | 13  | 2.2  |    |     |      |
| 05             | Assane Sene        | 2-2   | 25   | 12.5 | 0-0     | .000 | 0-0     | .000   | 3-4     | .750  | 2        | 3   | 5    | 2.5  | 6   | 0   | 1    | 1   | 1   | 0   | 3   | 1.5  |    |     |      |
| 22             | Will Sherrill      | 1-0   | 5    | 5.0  | 0-2     | .000 | 0-0     | .000   | 0-0     | .000  | 2        | 1   | 3    | 3.0  | 1   | 0   | 0    | 1   | 0   | 0   | 0   | 0.0  |    |     |      |
| 45             | Solomon Tat        | 2-0   | 1    | 0.5  | 0-0     | .000 | 0-0     | .000   | 0-0     | .000  | 0        | 0   | 0    | 0.0  | 0   | 0   | 0    | 0   | 0   | 0   | 0   | 0.0  |    |     |      |
| 25             | John Brandenburg   | 1-0   | 5    | 5.0  | 0-0     | .000 | 0-0     | .000   | 0-0     | .000  | 0        | 1   | 1    | 1.0  | 3   | 0   | 0    | 0   | 1   | 0   | 0   | 0.0  |    |     |      |
| Total.....     |                    | 6     | 1200 |      | 164-384 |      | .427    | 32-110 |         | .291  | 100-138  |     | .725 | 94   | 153 | 247 | 41.2 | 118 | 4   | 81  | 89  | 15   | 46 | 460 | 76.7 |
| Opponents..... |                    | 6     | 1200 |      | 166-357 |      | .465    | 41-121 |         | .339  | 90-131   |     | .687 | 60   | 142 | 202 | 33.7 | 119 | -   | 88  | 86  | 33   | 41 | 463 | 77.2 |

| <b>Score by Periods</b> | <b>1st</b> | <b>2nd</b> | <b>Totals</b> |
|-------------------------|------------|------------|---------------|
| Virginia                | 213        | 247        | 460           |
| Opponents               | 204        | 259        | 463           |