



#### VIRGINIA CAVALIERS (7-8, 1-3) vs. FLORIDA ST. SEMINOLES (15-4, 2-2)



#### Jan. 24, 2009 • John Paul Jones Arena • Charlottesville, Va.

#### **GAME INFORMATION**

Radio: Virginia Sports Network (Dave Koehn, Cory Alexander)

TV: RSN (Mike Hogewood, Dan Bonner) (Comcast SportsNet in Virginia)

#### **Today's Game**

- The Cavaliers host Florida State after opening ACC play with three of four games on the road
- Virginia is looking to snap a three-game losing streak

#### **About the Cavaliers**

- Virginia is 7-8 (1-3 ACC) after an 84-78 loss at Maryland on Tuesday
- UVa is led by Sylven Landesberg, who is averaging 16.6 ppg
- Mike Scott has posted six double-doubles this season
- As of 1/23 (ESPN Insider RPI), the Cavaliers' strength of schedule ranks 10th nationally

#### **About the Seminoles**

- Florida State is 15-4 this season (2-2 ACC)
- The Seminoles are coming off a 75-69 loss at Miami on Wednesday
- Senior guard Toney Douglas leads Florida State with a 19.5 ppg average

#### **Series History**

- Virginia leads 17-15 (UVa leads 11-5 in Charlottesville)
- Florida State won the only meeting between the schools last season, 69-67, in Tallahassee
- Virginia has won seven of the last eight meetings between the teams in Charlottesville, including a 73-70 win in 2007 in the only previous meeting at John Paul Jones Arena

#### **Close Games**

- 10 of Virginia's 15 games this season have been decided by 10 points or less
- Seven of those games have been decided by five points or less
- The Cavaliers have four wins this season by 10 points or less, which is just two shy of their total from last season (six)

#### PROBABLE STARTERS/KEY RESERVES

No.	Pos.	Yr.	Player	PPG	RPG	APG	Notable
5	C	Fr.	Assane Sene	3.5	5.9	0.5	Team-high 21 blocks this season
13	G	Fr.	Sammy Zeglinski	10.1	2.9	3.7	Scored a career-high 24 points vs. Liberty
15	G	Fr.	Sylven Landesberg	16.6	6.2	2.5	Five-time ACC Rookie of the Week
24	G/F	Sr.	Mamadi Diane	4.8	2.4	0.7	14 pts, 7 rebs vs. VMI
32	F	So.	Mike Scott	11.9	8.9	0.7	Six double-doubles this season
12	F	Jr.	Jamil Tucker	8.5	4.1	0.6	Career-high 21 points at Maryland
4	G	Jr.	Calvin Baker	8.3	2.5	2.7	Career-high 7 assists vs. VMI
2	G	So.	Mustapha Farrakhan	5.9	0.6	0.9	Career-high 17 points at Virginia Tech
23	G	So.	Jeff Jones	4.2	1.5	0.7	Career-high 26 pts vs. Bradley in last yrs finale
21	C	Sr.	Tunji Soroye	1.9	2.0	0.1	8 pts, 5 rebs, 2 blks vs. Radford
55	F/C	Jr.	Jerome Meyinsse	1.7	1.6	0.1	10 pts, 8 rebs at Syracuse
25	C	Fr.	John Brandenburg	1.0	8.0	0.0	2 pts, 2 rebs vs. Hampton
45	G/F	Jr.	Solomon Tat	0.7	0.5	0.3	2 pts, 2 rebs vs. Xavier
22	F	So.	Will Sherrill	0.0	0.6	0.2	Career-high 3 rebs vs. Radford

#### **SCHEDULE/RESULTS**

N9 N16 N19 N21 N25 N28	RADFORD A	CSN ACC Select ACC Select ACC Select mer(Syracuse)	Time/Res. W 87-52 W 107-97 W 77-75 W 68-66 L 82-86 L 70-73
D2	AUBURN CSN	ESPN2	L 56-66
D17		ACC Select	W 90-61
D20		N/FSN South	L 56-58
D23		ACC Select	W 74-48
D28		FSN	W 88-84 (ot)
J3 J6 J10 J15 J20 J24	#22 XAVIER BROWN at Virginia Tech * #5 NORTH CAROLIN at Maryland * FLORIDA STATE *	CSN ACC Select RSN A* ESPN Raycom^	L70-84 W74-50 L75-78 L61-83 L78-84 4 p.m.
F1	at Duke * BOSTON COLLEGE * at North Carolina * at Florida State * CLEMSON * VIRGINIA TECH * at NC State * MIAMI * WAKE FOREST *	FSN	2 p.m.
F4		ESPNU	7 p.m.
F7		Raycom	4 p.m.
F10		RSN	7 p.m.
F15		Raycom	1 p.m.
F18		Raycom^	8 p.m.
F21		Raycom^	1 p.m.
F26		Raycom^	8 p.m.
F28		Raycom^	2 p.m.
M3	at Clemson *  MARYLAND * 5 at ACC Tournament (G	RSN	7 p.m.
<b>M7</b>		<b>ABC</b>	<b>3:30 p.m.</b>
M12-15		ieorgia Dom	ne)

All Times Eastern and subject to change

ACC game

% ACC/Big Ten Challenge

#### **TV Abbreviations**

CSN Comcast SportsNet
RSN Regional Sports Networks
A Raycom split telecast

#### MEDIA INFORMATION

#### Virginia Athletics Media Relations

154 John Paul Jones Arena PO Box 400853 Charlottesville, VA 22904 Office: (434) 982-5500

Fax: (434) 982-5525

#### **Rich Murray**

Associate AD for Public Relations (Primary Men's Basketball Contact)

Office: (434) 982-5530 Home: (434) 978-2966 Email: rmurray@virginia.edu

#### Steve Kirkland

Assistant Media Relations Director (Secondary Men's Basketball Contact)

Office: (434) 982-5535 Cell: (434) 825-5241 Email: skirkland@virginia.edu



#### **IN THE POLLS**

#### **ASSOCIATED PRESS (1/19)**

1.	Wake Forest	16-0
2.	Duke	16-1
3.	Connecticut	16-1
4.	Pittsburgh	16-1
5.	North Carolina	16-2
6.	Oklahoma	17-1
7.	Michigan State	15-2
8.	Syracuse	17-1
9.	Louisville	13-3
10.	Clemson	16-1
11.	Marquette	16-2
12.	Georgetown	12-4
13.	UCLA	14-3
14.	Texas	13-4
15.	Xavier	15-2
16.	Butler	16-1
17.	Arizona State	15-3
18.	Purdue	14-4
19.	Notre Dame	12-5
20.	Villanova	14-3
21.	Minnesota	16-2
22.	Memphis	14-3
23.	Gonzaga	12-4
24.	Florida	16-2
25.	Illinois	15-3
O+h ava	Dagaining Votage	

Others Receiving Votes:

Baylor, Saint Mary's, Kentucky, California, **Florida State**, Kansas, Ohio State, Missouri, Davidson, Tennessee, Utah State, Washington, West Virginia, **Miami (Fla)**, Arkansas, Michigan, Dayton, George Mason, LSU.

#### ESPN/USA Today (1/19)

JSA 10uay (1/13)	
Wake Forest	16-0
Duke	16-1
Connecticut	16-1
Pittsburgh	16-1
Oklahoma	17-1
North Carolina	16-2
Michigan State	15-2
Syracuse	17-1
Clemson	16-1
Marquette	16-2
UCLA	14-3
Louisville	13-3
Xavier	15-2
Georgetown	12-4
Texas	13-4
Arizona State	15-3
Butler	16-1
Purdue	14-4
Notre Dame	12-5
Minnesota	16-2
Villanova	14-3
Saint Mary's	17-1
Baylor	14-3
Illinois	15-3
Memphis	14-3
Receiving Votes:	
	Wake Forest Duke Connecticut Pittsburgh Oklahoma North Carolina Michigan State Syracuse Clemson Marquette UCLA Louisville Xavier Georgetown Texas Arizona State Butler Purdue Notre Dame Minnesota Villanova Saint Mary's Baylor Illinois

California, Florida, Gonzaga, Utah State, Ohio State, BYU, Dayton, Missouri, Kentucky, Davidson, Kansas, West Virginia, Washington, **Miami (Fla), Florida State**, Arkansas, Michigan **Last Time Out** 

- Virginia suffered an 84-78 loss at Maryland on Tuesday
- Jamil Tucker led Virginia with a career-high 21 points
- Mike Scott (16 pts, 10 rebs) had his sixth double-double of the season

#### **Youth is Served**

- Freshmen and Sophomores have made 51 of the 75 starts this season for the Cavaliers
- Freshmen and Sophomores have scored 50.7 ppg (67.6 % of offense) and average 24.8 rebounds a game (68.1 % of team total)
- Freshmen and Sophomores have led the team in scoring in 12 of 15 games this season and led the team in rebounding in 12 of 15 games this season

#### **Bench Production**

- Virginia has gotten solid production from its bench this season, averaging 26.0 points, 11.1 rebounds and 3.8 assists per game off the bench
- In each of the past two games, the Cavalier bench has scored over half of the teams points (39 of 61 vs. North Carolina, 42 of 78 at Maryland)
- Virginia had 51 points off the bench against USF, the most bench points in a game for the Cavaliers since scoring 52 off the bench against Maryland on March 1, 1986
- This season the Cavaliers have gotten 17 double-digit scoring performances off the bench

#### **Difficult Schedule for the Cavaliers**

- Seven of Virginia's opponents are ranked and two others are receiving votes in this week's AP poll
- Virginia's first 15 opponents have a combined 181-93 record this season
- Three of Virginia's non-conference opponents (Xavier, Hampton, VMI) are currently in first place (outright or tied) in their conference
- 15 of Virginia's first 16 opponents this season entered the game against the Cavaliers with a .500 or better record
- As of 1/23 (ESPN Insider RPI), the Cavaliers' strength of schedule ranks 10th nationally
- 16 of 27 regular season games will be against 2008 postseason teams (seven vs. NCAA teams, eight vs. NIT teams, one vs. CBI team)
- 21 of 27 games will be televised (the other six available online on ACC Select)

#### **Balanced Attack**

- Virginia has five players averaging double figure in scoring in ACC games this season: Sylven Landesberg (13.8), Mike Scott (13.5), Jamil Tucker (13.3), Calvin Baker (10.8) and Mustapha Farrakhan (10.3)
- The Cavaliers are the only team in the ACC to have five double figure scorers in conference play

#### **Return to Sene-der**

- Freshman center Assane Sene leads Virginia with 21 blocks this season, although he did not play in the first four games of the season
- He has twice had four blocks in a game (vs. Auburn, at Virginia Tech)
- Last season, Mamadi Diane led Virginia with 22 blocks over a 33-game season
- Sene averages 1.9 blocks per game, which would rank third in the ACC if he had played the minimum number of games (he will qualify after today's game)

#### Farrakhan on the Line

- Mustapha Farrakhan is 16-16 this season from the free throw line
- His 16 consecutive made free throws to open a season is the second longest streak in school history (Jeff Lamp made his first 32 free throw attempts in 1980-81)

#### On a Streak From the Line

- Virginia has three players who have active consecutive free throws made streaks of at least 10
- Mustapha Farrakhan has made 17 consecutive free throws (made his last one last season and all 16 this season)
- Calvin Baker has made 13 consecutive free throws (last miss at Minnesota 12/2/08)
- Mike Scott has made 11 consecutive free throws (last miss at Virginia Tech 1/10/09)



#### Landesberg Named ACC Rookie of the Week ... Again

- Sylven Landesberg was named the ACC Rookie of the Week on Jan. 12, the fifth time he has received the honor
- Landesberg also was named ACC Rookie of the Week on Nov. 17, Nov. 24, Dec. 22 and Dec. 30
- He is the first Cavalier to win the award in consecutive weeks since Sean Singletary won it on Feb. 14, 2005 and Feb. 21, 2005
- He was the first player to win the award in each of the first two weeks of a season since Georgia Tech's Chris Bosh in 2002-03

#### **Landesberg Makes Immediate Impact**

- At 16.6 ppg, Sylven Landesberg is the 10th-leading scorer in the ACC and the fourth-leading freshman scorer in the nation
- He has eight 20-point games this season and the Cavaliers are 5-3 in those games
- His eight 20-point games already rank second in school history by a freshman
- At Georgia Tech, Landesberg scored 26 points, the most by a Cavalier freshman in his ACC debut (previous record was 22 by Roger Mason, Jr. vs. Duke in 1999-00)
- Landesberg scored in double figures in the first eight games of the season, the second longest streak by a UVa freshman to open a career
- With 28 points vs. VMI, 21 points vs. USF and 22 points vs. Radford, Landesberg became the first Cavalier freshman to open his career with three 20-point games
- He was the first Cavalier freshman since Tom Sheehey in 1983-84 to lead the team in scoring in each of the first three games of the season
- He was only the second freshman in ACC history to score at least 20 points in the first three games of his career (Georgia Tech's Kenny Anderson scored at least 20 points in his first six career games in 1989-90)
- He was the first Cavalier player to score 20 or more points in the first three games of a season since Roger Mason, Jr. in 2001-02

#### **Getting to the Line**

- Sylven Landesberg ranks fifth in the ACC with 7.1 free throw attempts per game
- Landesberg has made 11 "old-fashioned" three-point plays this season (the rest of the team has combined for seven)
- Through the first 15 games of last season, Sean Singletary led Virginia with eight "and one" plays

#### **Landesberg Shines In Collegiate Debut**

- Sylven Landesberg had 28 points in the seasonopener against VMI, the most by a Cavalier freshman in his debut
- •The previous record was 24 points set by Jeff Lamp in his debut against James Madison on Nov. 25, 1977
- Landesberg's 28 points are tied for the second most in ACC history by a freshman in his first game
- Landesberg is one of only four Cavalier first-years to score 20 points in his first collegiate game
- His 28 points are the most by a UVa freshman in any game since Chris Williams had 34 points vs. Liberty on Dec. 8, 1998
- He is the first Cavalier freshman to lead the team in scoring in a season opener since Mamadi Diane had 17 points in the 2005-06 season opening win over Liberty

#### Most Points by an ACC Freshman in his Debut

31	J.J. Hickson (NC State)	07-08
28	Sylven Landesberg (UVa)	08-09
28	Rashad McCants (UNC)	02-03
24	Jeff Lamp (UVa)	77-78
23	Shavlik Randolph (Duke)	02-03

#### **Other Notable Virginia Debuts**

Jeff Lamp vs. JMU (77-78)	24 pts, 3 rebs
Gary Forbes vs. Mt. St. Mary's (03-04)	21 pts, 9 rebs
Chris Williams vs. VCU (98-99)	20 pts, 10 rebs
Junior Burrough vs. W&M (91-92)	17 pts, 6 rebs
Ralph Sampson vs. Hopkins (79-80)	17 pts, 8 rebs
Mamadi Diane vs. Liberty (05-06)	17 pts, 6 rebs
Travis Watson vs. Elon (99-00)	
Cory Alexander vs. W&M (91-92)	
Sean Singletary vs. R. Morris (04-05)	6 pts, 7 assts
Wally Walker vs. Wake (72-73)	7 pts, 3 rebs

#### **Back-to-Back 25 Points for Landesberg**

- Sylven Landesberg scored 26 points at Georgia Tech and 25 points vs. Xavier
- Landesberg was the first Cavalier to have consecutive 25-point games since J.R. Reynolds accomplished the feat in both of Virginia's 2007 NCAA Tournament games
- The last Cavalier freshman to score at least 25 points in consecutive games was Chris Williams in 1998-99 (26 vs. Loyola, 26 vs. Delaware)

#### **Cavaliers By The Numbers**

#### Most Points in First 14 Career Games by UVa Freshmen

Jen Lamp (1977-78)	287
Chris Williams (1998-99)	279
Sylven Landesberg (2008-09)	249
Wally Walker (1972-73)	207
Ralph Sampson (1979-80)	196
Bryant Stith (1988-89)	195
Junior Burrough (1991-92)	188
Adam Hall (1998-99)	182
Courtney Alexander (1995-96)	176
Cory Alexander (1991-92)	170

#### Most 20-Point Games by a UVa Freshman

Ralph Sampson (1979-80)	9
Sylven Landesberg (2008-09)	8
Chris Williams (1998-99)	8
Jeff Lamp (1977-78)	7
Courtney Alexander (1995-96)	6
Bryant Stith (1988-89)	6
Wally Walker (1972-73)	5
Cory Alexander (1991-92)	4
Junior Burrough (1991-92)	4

#### **NCAA Freshman Scoring Leaders**

Seth Curry (Liberty)	20.3
Mike Rosario (Rutgers)	17.3
Tyreke Evans (Memphis)	16.6
Sylven Landesberg (Virginia)	16.6
Luke Babbitt (Nevada)	15.9
Isaiah Thomas (Washington)	15.9
Paul George (Fresno State)	15.2
Al'Lonzo Coleman (Presbyterian)	15.0
Willie Warren (Oklahoma)	15.0
Afam Muojeke (Wyoming)	14.9

#### Most ACC Rookie of the Week Awards by a Cavalier

Bryant Stith (1988-89)	6
Sylven Landesberg (2008-09)	5
Ralph Sampson (1979-80)	5
Sean Singletary (2004-05)	5
Chris Williams (1998-99)	4

#### Most Consecutive Double-Figure Scoring Games to Open a Career by UVa Freshmen

18	Jeff Lamp	77-78
8	Sylven Landesberg	08-09
5	Junior Burrough	91-92
4	Travis Watson	99-00
4	Gary Forbes	03-04

#### **UVa Career Blocked Shots**

	Tunii Saraya (2005-present)	9.1
10.	Olden Polynice (1984-86)	86
9.	Colin Ducharme (1997-00)	88
8.	Junior Burrough (1992-95)	96
7.	Chris Williams (1999-02)	97
6.	Steve Castellan (1976-79)	108
5.	Jason Clark (2002-05)	112
4.	Kris Hunter (1997-99)	126
3.	Travis Watson (2000-03)	130
2.	Chris Alexander (1993-96)	148
1.	Ralph Sampson (1980-83)	462



#### UVa in the ACC Statistics (1/23)

TEAM Scoring Offense Scoring Defense Scoring Margin Free Throw Percentage Field Goal Percentage Field Goal % Defense 3-Point FG Percentage 3-Point FG W Defense Rebounding Rebounding Margin 3-Point FG Made Assists Steals Blocked Shots Turnover Margin Assist/Turnover Ratio	75.1 72.9 +2.2 .744 .426 .428 .298 .332 40.6 +5.1 5.6 13.1 5.8 4.6 -0.8	12th 12th 3rd 11th 12th 12th 11th 5th 8th 9th 11th 11th 9th
INDIVIDUAL Scoring • Sylven Landesberg	16.6	10th
Rebounding  • Mike Scott  • Sylven Landesberg	8.9 6.2	2nd 20th
Offensive Rebounding • Mike Scott	4.2	1st
<b>Assists</b> • Sammy Zeglinski	3.7	7th
Free Throw Percentage • Sylven Landesberg	.821	9th
Minutes Played • Sylven Landesberg	32.7	6th

#### UVa in the NCAA Statistics (1/19)

<b>TEAM</b> Scoring Offense Free Throw Percentage Rebounding Margin Blocked Shots	74.9 .735 +4.7 4.8	55th
INDIVIDUAL Scoring • Sylven Landesberg	17.3	100th
Rebounding • Mike Scott	8.9	50th
Free Throw Percentage • Sylven Landesberg	82.4	100th

#### **Tucker Steps Up**

- Jamil Tucker has led the Cavaliers in scoring in each of the past two games
- At Maryland, he scored a career-high 21 points while tying a career high with four 3-pointers
- Against Longwood, he set career highs with 10 rebounds and three assists and had 11 points for his first career double-double
- At Georgia Tech, he had 15 points, including the 3-pointer that tied the game with 15 seconds remaining in regulation to force overtime

#### Scott is a Force Inside

- Mike Scott has six double-doubles this season
- He leads the ACC with 4.2 offensive rebounds per game and ranks second overall in rebounding with an average of 8.9 per game
- Scott is shooting .561 from the floor this season, which would lead the ACC if he had the minimum number of made field goals to qualify (he averages 4.6 FGM/game, 5.0 is the min.)
- At Maryland, Scott went 10-10 from the free throw line, the Cavaliers' best perfect game at the line since Sean Singletary went 11-11 at Arizona last season

#### Mike Scott Opens Season With Impressive Performance

- Mike Scott set career highs with 26 points and 18 rebounds in the season opening win over VMI
- Scott tied the school record with 10 offensive rebounds, a mark previously set by Matt Blundin (vs. Clemson 1/9/90), Bryant Stith (vs. Georgia Tech 3/13/92) and Travis Watson (vs. Maryland 1/31/02)
- His 18 rebounds were the most by a Cavalier since Travis Watson had 20 rebounds vs. Wofford on Jan. 2, 2003

#### Scott and Landesberg Post UVa's First 25-25 Combo in Over a Year

- Against VMI, Sylven Landesberg (28 pts) and Mike Scott (26 points) became the first Cavaliers to score at least 25 points in the same game in over a year
- The previous game that Virginia had a pair of 25-point scorers was a 71-58 win at NC State on Jan. 24, 2007 when J.R Reynolds had 29 points and Sean Singletary had 27 points

#### **Cavaliers 12th in ACC Preseason Poll**

- The Cavaliers were projected 12th in the preseason ACC poll of media
- Sylven Landesberg was second in the voting for Preseason ACC Rookie of the Year

#### **Head Coach Dave Leitao**

- 2007 ACC Coach of the Year
- First Virginia coach to win the honor since Terry Holland in 1982
- 60-50 record in his fourth season at Virginia, including a 24-28 mark in the ACC
- Overall record of 140-119 in his ninth season as a head coach

#### At Home at John Paul Jones Arena

- Virginia has an all-time record of 35-12 at John Paul Jones Arena
- UVa was 13-7 at home during the 2007-08 season
- The Cavaliers posted a 16-1 home record in 2006-07 in the first season in John Paul Jones Arena

#### **Baker, Diane, Soroye Named Virginia's Captains**

- Calvin Baker, Mamadi Diane, and Tunji Soroye are Virginia's captains for 2008-09
- This season marks the first year each player has served as a captain

#### **Virginia Signs Two to Letters of Intent**

- The Cavaliers signed two recruits to National Letters of Intent during the November signing period
- Jontel Evans, a 5-11 guard from Hampton, Va., and Tristan Spurlock, a 6-7 forward from Woodbridge, Va., will join the Cavaliers in 2009-10

#### **Up Next**

- The Cavaliers visit No. 2 Duke next Sunday (Feb. 1)
- Game time is 2 p.m. and the contest will be televised by FSN as part of the ACC Sunday Night Hoops package (Comcast SportsNet in Virginia)



#### THE LAST TIME ...

#### **VIRGINIA INDIVIDUALS**

- **Scored 30 points:** Sean Singletary (34) vs. Virginia Tech (1/16/08)
- Scored 40 points: Sean Singletary (41) at Miami (3/1/08)
- Two players with 20 points: Sylven Landesberg (28) and Mike Scott (26) vs. VMI (11/16/08)
- Three players with 20 points: Chris Williams (27), Roger Mason, Jr. (22) and Donald Hand (20) vs. Duke (1/5/00)
- Four players with 20 points: Chris Williams (23), Donald Hand (22), Adam Hall (21), and Travis Watson (20) vs. Georgetown (3/15/00)
- A player with back-to-back 25-point games: Sylven Landesberg, 26 at Georgia Tech (12/28/08), 25 vs. Xavier (1/3/09)
- One player scored in double figures: Sylven Landesberg (22) vs. Auburn (12/20/08)
- Five players scored in double figures: Sylven Landesberg (26), Jamil Tucker (15), Calvin Baker (13), Mustapha Farrakhan (12), Mike Scott (10) at Georgia Tech (12/28/08)
- Six players scored in double figures: Sean Singletary (27), Adrian Joseph (13), Jamil Tucker (13), Mamadi Diane (12), Calvin Baker (11), Laurynas Mikalauskas (11), vs. Maryland (3/9/08)
- Seven players scored in double figures: Cornel Parker (20), Junior Burrough (15), Ted Jeffries (14), Cory Alexander (13), Jason Williford (12), Yuri Barnes (11) and Doug Smith (11) vs. Clemson (1/13/93)
- Had 15 rebounds: Mike Scott (15) vs. Hampton (12/23/08)
- Had 20 rebounds: Travis Watson (20) vs. Wofford (1/2/03)
- **Had 25 rebounds:** Bob Mortell (25) vs. Washington & Lee (2/27/60)
- Two players with 10 rebounds: Sylven Landesberg (11) and Mike Scott (10) at Maryland (1/20/09)
- Three players with 10 rebounds: Yuri Barnes (13), Jason Willford (12) and Junior Burrough (11) vs. Rice (12/4/93)
- **Double-Double:** Mike Scott (16 pts, 10 rebs) at Maryland (1/20/09)
- Two players had a double-double: Adrian Joseph (23 pts, 11 rebs) and Mike Scott (10 pts, 13 rebs) at Penn (11/23/07)
- Three players had a double-double: Jason Williford (10 pts, 15 rebs), Ted Jeffries (23 pts, 10 rebs), and Cornel Parker (11 pts, 11 rebs) at William & Mary (1/25/93)
- Double-Double with points and assists: Sean Singletary (22 pts, 10 assts) vs. Old Dominion (3/24/08)
- **Triple-Double:** Ralph Sampson (15 pts, 22 rebs, 10 blks) vs. Old Dominion (12/29/79)
- Four Double-Doubles in a row: Travis Watson (29 pts, 12 rebs) at NC State (2/6/02), (20 pts, 10 rebs) vs. Clemson (2/10/02), (17 pts, 10 rebs) vs. UNC (2/12/02), (13 pts, 12 rebs) at Wake (2/17/02)
- 20 points and 20 rebounds: Travis Watson (21 pts, 20 rebs) vs. Wofford (1/2/03)
- 10 assists: Sean Singletary (10) vs. Old Dominion (3/24/08)
- 5 Blocked Shots: Jason Cain (5) vs. UNC (1/19/06)
- 5 Steals: Sean Singletary (7) vs. NC State (2/24/08)
- Led UVa in Points, Rebounds and Assists: Sean
   Singletary (20 pts, 5 rebs, 10 assts) vs. Ga. Tech (3/13/08)
- Hit a last second shot to win a game: Sean Singletary vs. Duke (2/1/07) [jumper with one second in 0T]; J.R. Reynolds vs. Loyola Marymount (12/23/04) [layup with 1.5 seconds in regulation]
- Played every minute: Sean Singletary vs. Virginia Tech (2/12/05)
- Played 40 or more minutes: Sylven Landesberg (41) at Georgia Tech (12/28/08)

#### **VIRGINIA TEAM**

- Won in Overtime: at Georgia Tech, 88-84 (12/28/08)
- Lost in Overtime: at Virginia Tech, 65-72 (2/2/08)
- Played Two Overtimes: vs. Maryland, L 89-92 (2/19/05)
- Played Three Overtimes: vs. Georgetown, L 111-115 (3/15/00)
- Shot 70 percent for a Half: 72.2% (13-18) vs. Wake Forest 2nd Half (2/24/96)
- Shot 60 percent in a Game: 61.0% (36-59) vs. LIU (11/17/00)
- Shot less than 30 percent in a Game: 27.9% (17-61) vs. North Carolina (3/10/06)
- Shot 90 percent from the free throw line: 94.7 % (18-19) vs. Georgia Tech (2/24/07)
- **Shot 50 percent from 3-point line:** 50.0% (9-18) at Boston College (2/17/08)
- Shot less than 30 percent in a half: 23.9% (11-46) in 2nd Half vs. North Carolina (1/15/09)
- Shot less than 20 percent in a half: 18.9% (7-37) in the 1st half at Duke (1/13/01)
- Shot 55 percent or better and lost: 56.9% (29-51) vs. Duke (3/14/03)
- Attempted 50 FTs: 52 (made 34) vs. Howard (12/12/94)
- Made 30 FTs: 31 (36 att.) vs. Tennessee (3/18/07)
- Made 10 3-pt FGs: 13 vs. Liberty (11/25/08)
- Failed to make a 3-pt FG: at Georgia Tech (12/4/05)
- Had 50 rebounds: 50 vs. North Carolina (1/15/09)
- Had 25 assists: 27 vs. Howard (11/21/01)
- Had 15 steals: 16 vs. NC State (2/24/08)
- **Had 10 blocks:** 10 at Virginia Tech (1/10/09)
- Scored 50 pts in a half: 50 vs. Liberty, 2nd half (11/25/08)
- Scored 60 pts in a half: 60 vs. Gonzaga, 1st half (1/3/07)
- Scored 70 pts in a half: 70 vs. Coastal Carolina, 2nd half (11/20/00)
- Scored 100 pts (ACC): 103 vs. Maryland (1/16/07)
- Scored 100 pts (non-conf): 107 vs. VMI (11/16/08)
- Scored under 20 pts in 1st half: 17 at Ga. Tech (12/4/05)
- Scored under 20 pts in 2nd half: 12 vs. UNC (2/11/98)
- Scored under 50 pts in a game: 49 at Stanford (3/14/06)

#### **OPPONENT INDIVIDUALS**

- Scored 30 points: Chavis Holmes (31), VMI (11/16/08)
- Scored 35 points: J.J. Redick (40), Duke (1/28/06)
- Scored 40 points: J.J. Redick (40), Duke (1/28/06)
- Scored 50 points: Len Chappell (50), Wake (2/12/62)
- Two players with 20 points: A.D. Vassallo (29), Malcolm Delaney (24), at Virginia Tech (1/10/09)
- Three players with 20 points: Seth Curry (26), Kyle Ohman (26), Anthony Smith (21), Liberty (11/25/08)
- **Two players with 30 points:** Trevor Powell (31) and Tony Smith (31), Marquette (2/3/90)
- Five players scored in double figures: Chavis Holmes (31), Travis Holmes (20), Austin Kenon (18), Willie Bell (14) and Keith Gabriel (14), VMI (11/16/08)
- Six players scored in double figures: Chris Paul (21), Justin Gray (17), Eric Williams (15), Jamaal Levy (12), Taron Downey (11) and Vytas Danelius (10), Wake Forest (1/2/05)
- Seven players scored in double figures: Stanley Burrell (15), Drew Lavender (13), C.J. Anderson (12), B.J. Raymond (12), Josh Duncan (11), Charles Bronson (11), and Jason Love (10), at Xavier (1/3/08)
- Double-Double: Eric Hayes (10 pts, 11 assts), at Maryland (1/20/09)
- **Double-Double with points and assists:** Eric Hayes (10 pts, 11 assts), at Maryland (1/20/09)

- Two players had a double-double: Donte Green (20 pts, 10 rebs) and Paul Harris (10 pts, 14 rebs), Syracuse (12/5/07)
- Had 15 rebounds: Al Thornton (16), Florida State (2/17/07)
- Had 20 rebounds: Tim Duncan (23), Wake (2/22/97)
- Had 10 assists: Eric Hayes (11), at Maryland (1/20/09)
- **5 Blocked Shots:** Michael Freeman (5), Hampton (12/23/08)
- 5 Steals: Al Nolen (5), Minnesota (12/2/08)
- **Hit a last second shot to win a game:** Deron Washington of Virginia Tech (1/16/08) [0.0 seconds in overtime]

#### **OPPONENT TEAM**

- Shot less than 30 percent in a Game: 28.8% (19-66) Hampton (12/23/08)
- Shot less than 30 percent in a Game (ACC): 29.0% (20-69), Wake Forest (2/24/96)
- Shot 60 percent in a Game: 63.8% (37-58), at Xavier (1/3/08)
- Shot 55 percent or better and lost: 55.2% (32-58), lowa State (12/31/03)
- Scored 100 pts: 108, at Xavier (1/3/08)
- Scored 60 pts in a half: 60, at Miami, 2nd half (3/1/08)
- Scored under 20 pts in 1st half: 18, NC State (2/24/08)
- Scored under 20 pts in 2nd half: 18 at Richmond (11/22/05)
- Scored under 50 pts in a game: 48, Hampton (12/23/08)
- Had 25 assists: 27, at Xavier (1/3/08)
- Had 15 steals: 15, VMI (11/16/08)
- Had 10 blocks: 10 vs. North Carolina (1/15/09)
- Failed to make a 3-pt FG: vs. Arizona State (11/27/99)



#### **2008-09 VIRGINIA BASKETBALL ROSTER**

NO.	NAME	POS.	HT.	WT.	CLASS	HOMETOWN/HIGH SCHOOL (Previous School)
2	Mustapha Farrakhan	G	6-4	179	So.	Harvey, III./Thornton Township
4	Calvin Baker *	G	6-2	186	Jr.	Newport News, Va./Woodside (William & Mary)
5	Assane Sene	C	7-0	234	Fr.	Saint-Louis, Senegal/South Kent
12	Jamil Tucker	F	6-9	241	Jr.	Gary, Ind./West Side
13	Sammy Zeglinski	G	6-0	179	Fr.%	Philadelphia, Pa./The William Penn Charter School
15	Sylven Landesberg	G	6-6	205	Fr.	Flushing, N.Y./Holy Cross
21	Tunji Soroye *	C	6-11	252	Sr. <sup>%</sup>	Dugbe Ibadan, Nigeria/Montrose Christian School
22	Will Sherrill	F	6-9	221	So.	New York, N.Y./Phillips Academy Andover
23	Jeff Jones	G	6-4	200	So.	Chester, Pa./Monsignor Bonner
24	Mamadi Diane *	G/F	6-5	204	Sr.	Potomac, Md./DeMatha Catholic
25	John Brandenburg	C	6-11	241	Fr.	Des Peres, Mo./De Smet Jesuit
32	Mike Scott	F	6-8	233	So.	Chesapeake, Va./Hargrave Military Academy
45	Solomon Tat	G/F	6-5	223	Jr.	Jos Plateau, Nigeria/Community Christian School
55	Jerome Meyinsse	F/C	6-9	245	Jr.	Baton Rouge, La./McKinley

<sup>\*</sup> Tri-Captain

% Medical Hardhsip waiver request approved in 2008

HEAD COACH:

ASSISTANT COACHES:

Dave Leitao

Bill Courtney

Drew Diener

Steve Seymour

DIRECTOR OF BASKETBALL OPERATIONS:
STRENGTH & CONDITIONING COACH:
ASSISTANT DIR. OF OPERATIONS/VIDEO:
ATHLETIC TRAINER:

Rick Brunson
Shaun Brown
Tim Mein
Ethan Saliba

#### **PRONUNCIATION GUIDE**

Mamadi Diane Mom-uh-dee Dee-on-ee Mustapha Farrakhan Moo-sta-fa Fair-uh-con

Sylven Landesberg
Dave Leitao
Jerome Meyinsse
Assane Sene
Tunji Soroye

Sill-ven
Lay-toe
Me-yin-see
Uh-sahn Sen
Ton-jee Suh-roy-yay

Jamil Tucker Ja-mill
Sammy Zeglinski Zuh-glin-ski



#### **JOHN PAUL JONES ARENA RECORDS**

#### **VIRGINIA PLAYERS**

Points: 40, I.R. Revnolds vs. Wake Forest, 1/21/07 **Most 1st Half Points:** 23, Sean Singletary vs. Virginia Tech, 1/16/08 Most 2nd Half Points: 24, Sammy Zeglinski vs. Liberty, 11/25/08 18, Mike Scott Rebounds: vs. VMI, 11/16/08 Field Goals: 12, J.R. Reynolds vs. Wake Forest, 1/21/07 12, Sean Singletary vs. Virginia Tech, 1/16/08 **Field Goal Attempts:** 21, three times Last by Sean Singletary vs. Virginia Tech, 1/16/08 Field Goal Pct.: .857 (6-7), Adrian Joseph vs. Bradley, 3/26/08 7, Sean Singletary 3-Point Field Goals: vs. Gonzaga, 1/3/07 3-Point FG Attempts: 12, Sean Singletary vs. Gonzaga, 1/3/07 12, Sean Singletary vs. Georgia Tech, 2/24/07 .833 (5-6), Mamadi Diane 3-Point FG Pct.: vs. Arizona, 11/12/06 Free Throws Made: 14, Sean Singletary vs. Hampton, 12/16/06 Free Throw Attempts: 16, Sean Singletary vs. Hampton, 12/16/06 FT Pct.: 1.000(12-12), Sean Singletary vs. UNC Asheville, 11/22/06 Assists: 10, three times by Sean Singletary last vs. Old Dominion, 3/24/08 7, Sean Singletary Steals: vs. NC State, 2/24/08 Blocks: 4, Assane Sene vs. Auburn, 12/20/08

#### VIRGINIA TEAM

**Most Points:** 108 vs. Gonzaga, 1/3/07 **Fewest Points:** 51 vs. Clemson, 2/7/08 Most 1st Half: 60 vs. Gonzaga, 1/3/07 Fewest 1st Half: 21 vs. Auburn, 12/20/08 57 vs. Arizona, 11/12/06 Most 2nd Half: Fewest 2nd Half: 25 vs. Va. Tech, 1/16/08 vs. UNC, 1/15/09 Rebounds: 54 vs. UMES, 11/26/06 43 vs. VMI, 11/16/08 **Field Goals:** 82 vs. UNC, 1/15/09 .547 (29-53) Field Goal Attps.: Field Goal Pct.: vs. Vermont, 11/11/07 3-Pt. FG: 18 vs. Gonzaga, 1/3/07 3-Pt. FG Attempts: 36 vs. Georgia Tech, 1/27/08 3-Point FG Pct.: .625 (10-16) vs. Virginia Tech, 3/1/07 Free Throws: 39 vs. Maryland, 1/16/07 FT Attempted: 49 vs. Maryland, 1/16/07 Free Throw Pct.: .964 (27-28) vs. American, 12/28/06 Assists: 24 vs. Howard, 11/14/07 24 vs. VMI, 11/16/08 **Steals:** 16 vs. NC State, 2/24/08 12 vs. Longwood, 2/13/07 Blocks: **Most Turnovers:** 21 vs. Longwood, 12/7/07 21 vs. Hampton, 12/19/07 Fewest Turnovers: 6 vs. Boston Coll., 1/19/08

#### **OPPONENT PLAYERS**

32, K.C. Rivers Points. Clemson, 2/7/08 **Most 1st Half Points:** 17, three times Last by Kyle Ohman Liberty, 11/25/08 Most 2nd Half Points: 23, Al Thornton Florida State, 2/17/07 Rebounds: 16, Al Thornton Florida State, 2/17/07 Field Goals: 12, Al Thornton Florida State, 2/17/07 12, K. C. Rivers Clemson, 2/7/08 **Field Goal Attempts:** 23, Al Thornton Florida State, 2/17/07 23, Dominique Jones USF, 11/19/08 Field Goal Pct.: .833 (5-6), Frank Hassell Old Dominion, (3/24/08) .833 (5-6), Matt Salley Bradley, 3/26/08 3-Point Field Goals: 8, K.C. Rivers Clemson, 2/7/08 3-Pt. FG Attempts: 12, Jeremy Crouch Bradley, 3/26/08 3-Pt. FG Pct.: 1.000 (3-3), Ty Lawson North Carolina, 1/15/09 Free Throws Made: 15, Tyler Hansbrough North Carolina, 1/15/09 FT Attempted: 17, Tyler Hansbrough North Carolina, 1/15/09 FT Pct.: 1.000 (5-5), Adrian Williams Brown, 1/6/09 11, Cliff Hammonds Assists: Clemson, 2/7/08 Steals: 4, six times Last by Willie Bell VMI, 11/16/08 Blocks: 6, Eric Hall Radford, 11/21/08

#### OPPONENT TEAM

**Fewest Turnovers:** 

97, VMI, 11/16/08 Most Points: **Fewest Points:** 48, Hampton, 12/23/08 50, North Carolina, 1/15/09 Most 1st Half: 18, NC State, 2/24/08 Fewest 1st Half: Most 2nd Half: 61, Gonzaga, 1/3/07 Fewest 2nd Half: 20, Longwood, 2/13/07 Rebounds: 47, Virginia Tech, 1/16/08 North Carolina, 1/15/09 **Field Goals:** 37, VMI, 11/16/08 Field Goal Attps.: 79, VMI, 11/16/08 Field Goal Pct.: .566 (30-53) Liberty, 11/25/08 3-Pt. FG: 16, Clemson, 2/7/08 3-Pt. FG Attempts: 39, Hartford, 12/30/07 3-Point FG Pct.: .615 (16-26) Clemson, (2/7/08 Free Throws: 25, Gonzaga, 1/3/07 FT Attempted: 29, Gonzaga, 1/3/07 Georgia Tech, 1/27/08 Free Throw Pct.: .944 (17-18) American, 12/28/06 Assists: 22, Clemson, 2/7/08 15, VMI, 11/16/08 Steals: Blocks: 10, Radford, 11/21/08 North Carolina, 1/15/09 **Most Turnovers:** 25, NC State, 2/24/08

6, Miami, 2/3/07

#### RECORD AT JPJA

2006-07 to present 47 games...... 35-12

#### LONGEST WIN STREAK

#### 12 games

from 1/16/07 vs. Maryland through 11/27/07 vs. Northwestern

#### LONGEST LOSING STREAK

#### 3 games

from 1/27/08 vs. Georgia Tech through 2/12/08 vs. North Carolina

#### MISCELLANEOUS

**Biggest Comeback:** 19 points

vs. Arizona, 11/12/06

Biggest Lead Given up in a Loss:14 points

vs. Bradley, 3/26/08

**Largest Lead:** 45 points

vs. Northwestern, 11/27/07

**Biggest Deficit:** 38 points vs. Clemson, 2/7/08

Largest Margin of Victory: 42 points,

vs. Northwestern, 11/27/07

vs. Northwestern, 11/2//0/

**Largest Margin of Defeat:** 31 points, vs. Clemson, 2/7/08

Overtime Games (Record): 3 (1-2)

Last: 82-92 loss vs. Georgia Tech, 1/27/08



GAME #1 VN AT VII			, 200	<u>8</u> 97 107					
VMI (1-1) Player Bell Burks C. Holmes Kenon T. Holmes Brownfield Gabriel Sparks Whiting Team	MP 31 20 37 23 30 8 31 20 0+	FG 6-8 0-2 11-20 7-13 7-11 0-2 6-18 0-5 0-0	FT 2-2 0-0 6-7 2-2 4-4 0-0 0-0 0-0 0-0	REB (0-T) 4-6 1-3 0-5 2-5 2-4 0-0 1-4 1-2 0-0 5-6	A 3 2 3 2 4 1 1 1 0	TO 5 3 2 1 6 0 1 1 0	BS 0 0 0 0 0 0 0	S 4 1 2 1 3 0 1 3 0	TP 14 0 31 18 20 0 14 0
Totals	200	37-79 .468	14-15 .933	16-35	17	19	3	15	97
VIRGINIA (1 Player Diane Scott Farrakhan Baker Landesberg Tucker Zeglinski Jones Team	MP 27 30 11 21 36 17 31 27	FG 6-15 11-13 1-5 2-4 10-17 6-8 4-9 3-8	FT 2-3 4-5 0-0 0-0 8-11 2-4 2-5 0-0	REB (0-T) 5-7 10-18 0-0 1-5 6-8 0-3 0-4 0-3 1-2	A 1 0 7 8 0 6 2	TO 0 4 2 5 3 2 3 1	BS 1 0 0 0 0 1 1	S 1 1 0 4 3 0 2	TP 14 26 2 4 28 14 11 8
Totals	200	43-79 .544	18-28 .643	23-50	24	20	4	12	107

3-Point Field Goals: (VMI)--(9-31/.290) C. Holmes (3-7), T. Holmes (2-3), Kenon (2-7), Gabriel (2-9), Bell (0-1), Burks (0-1), Brownfield (0-1), Sparks (0-2) (UVa)—(3-16/188) Jones (2-5), Zeglinski (1-2), Farrakhan (0-1), Baker (0-1), Tucker (0-1), Landesberg (0-2), Diane (0-4).

VMI	45	52	97
Virginia	51	56	107
Attendance 9,955			

Sylven Landesberg scored 28 points, grabbed eight rebounds and had eight assists, and Mike Scott added career highs of 26 points and 18 rebounds to lead Virginia to a season-opening 107-97 victory over VMI at John Paul Jones Arena. Mamadi Diane and Jamil Tucker each added 14 points, and Sammy Zeglinski scored 11 points for the Cavaliers. The victory was the 11th consecutive season-

opening victory for Virginia.

Landesberg's 28 points are the most by a Virginia freshman in his collegiate debut and tied for the second most by an ACC freshman in his first

Scott tied a school record with 10 offensive rebounds and his 18 total rebounds were the most by a Cavalier since Travis Watson had 20 rebounds against Wofford on Jan. 2, 2003.

A 28-9 run gave Virginia a 36-19 lead with 10:14 left to play in the first half, but the Keydets rallied to cut the UVa lead to 51-45 at halftime. Scott had 14 first half points for the Cavaliers, Landesberg had 13 and Tucker 10.

The game was tied 82-82 with 6:47 to play when Virginia went on a 10-2 run to take control of the game. A jumper by Scott gave Virginia the lead for good at 84-82 with 6:30 remaining and two three-pointers by Jeff Jones completed the run. VMI didn't get closer than four points the rest of the game.

The Cavaliers shot 54.4 percent (43-79) from the field, out-rebounded the Keydets 50-35 and had 24 assists. VMI shot 46.8 percent (37-79) from the field, 93.3 percent (14-15) from the free throw line and had 15 steals. Virginia shot 64.3 percent (18-28) from the free throw line.

Twin brothers Chavis and Travis Holmes led VMI. Chavis Holmes scored a game-high 31 points and Travis Holmes had 20 points. Austin Kenon added 18 points, while Willie Bell and Keith Gabriel each scored 14 points.

"With so many possessions, it is a difficult style to play against. It affected everything that we do: our lineups, holding the big guys out because it would be very difficult for them to guard on the perimeter. They play you against yourself, and it was a difficult preparation for us getting us ready to go against what we do every day, so I'm just glad that fortunately we won." - Dave Leitao

GAME #2		VEIVID	EK 19	, 200	8				
USI							75		
AT VIR	RGIN	IA					77	'	
USF (1-1)				REB					
Player	MP	FG	FT	(O-T)	Α	TO	BS	S	TP
Williams	20	0-1	0-0	1-4	0	1	1	0	0
Ajayi	9	1-4	0-2	1-2	0	0	0	0	2
Howard	28	5-9	1-2	0-2	3	5	0	0	12
Jones	38	10-23	3-4	3-5	5	3	1	1	23
Verdejo	37	9-15	0-2	1-2	1		0	0	22
Espinosa	20	3-4	0-0	2-6	2	1	2	0	6
Leemow	17	0-2	0-0	0-1	2	0	0	0	0
Rivas Sanchez	31	4-7	2-2	2-9	0	2	0	1	10
Team				3-8					
Totals	200	32-65	6-12	13-39	13	14	4	2	75
		.492	.500						
VIRGINIA (2-	·0)			REB					
Player	MP	FG	FT	(O-T)	Α	TO	BS	S	TP
Diane	30	6-14	1-2	1-3	1	2	0	0	13
Scott	32	4-9	2-2	4-6	1	2	0	2	10
Meyinsse	6	0-0	0-0	0-0	0	1	0	0	0
Farrakhan	5	0-0	0-0	0-0	0	0	0	0	0
Baker	17	1-5	1-4	1-1	2	1	0	0	3
Tucker	27	4-8	5-8	0-7	1	0	1	1	15
Zeglinski	22	2-7	4-4	1-5	4	1	0	1	9
Landesberg	31	8-15	4-6	1-4	0	1	0	3	21
Soroye	15	1-1	1-2	3-6	0	1	2	1	3
Jones	15	1-8	0-0	0-0	1	0	0	0	3
Team				6-7					
Totals	200	27-67	18-28	17-39	10	10	3	8	77
		.403	.643						

3-Point Field Goals: (USF)--(5-15/.333) Verdejo (4-7), Howard (1-2), Leemow (0-2), Jones (0-4), (UVa)--(5-19/,263) Tucker (2-3), Landesberg (1-2), Zeglinski (1-3), Jones (1–5). Scott (0–1), Baker (0–1), Diane (0–4).

USF	34	41	75
Virginia	34	43	77
Attendance 8 810			

Sylven Landesberg scored on a layup with 13 seconds left in the game to give Virginia the lead for good at 76-75 and then added a free throw six seconds later to account for the final margin of victory as the Cavaliers defeated the University of South Florida 77-75 at John Paul Jones Arena.

Landesberg finished with a team-high 21 points and also had four rebounds and three steals. He is the first Virginia freshman since Gary Forbes in 2003-04 to lead the team in scoring in each of the first two games of the season.

Jamil Tucker added a career-high 15 points for the Cavaliers and led the team with seven rebounds. Mamadi Diane added 13 points, while Mike Scott scored 10 points and had six rebounds.

USF jumped out to a 10-2 lead 5:01 into the game, but UVa battled back and to tie the game 34-34 at halftime. Dominique Jones scored 13 points in the first half for USF and Diane had 10 first half points for the Cavaliers.

Virginia trailed by as many as six points in the second half (61-55 with 9:06 to play) before rallying for the victory. Landesberg and Tucker each scored 12 points in the second half to lead UVa.

The Cavaliers shot 40.3 percent (27-67) from the field, including 26.3 percent (5-19) from three-point range, and 64.3 percent (18-28) from the free throw line. Virginia had eight steals and turned the ball over only 10 times in the game. USF shot 49.2 percent (32-65) from the field, including 33.3 percent (5-15) from three-point range, and 50 percent (6-12) from the free throw line. The Bulls turned the ball over 14 times.

Jones finished with a game-high 23 points to lead USF and Jesus Verdejo scored 22 points. Chris Howard scored 12 points for the Bulls and Alex Rivas Sanchez added 10 points and nine rebounds.

"Without playing particularly well today, we still were able to win. And were able do it a little bit 'gutty'. In the last five minutes, we were finally getting some stops that we weren't successful in stringing together in the previous 35 (minutes). We had some timely plays on the offensive end and a couple of mishaps that we didn't pay prices for." - Dave Leitao

GAME #3	• NO	<b>VEMB</b>	ER 21	, 200	8				
RA	<b>DFO</b>	RD					66	•	
AT VIF	RGIN	IA					68	3	
RADFORD (2	2-1)			REB					
Player	MP	FG	FT	(O-T)	Α	TO	BS	S	TP
Lynch-Flohr	27	6-12	3-6	1-2	1	1	1	0	15
Parakhouski	26	6-16	4-9	6-12	0	1	0	2	16
McDuffy	35	4-8	2-2	0-3	1	2	1	0	13
Johnson	34	2-7	1-2	0-2	2	4	1	0	6
Thomas	37 5	3-11 0-1	4-4 0-2	2-6 0-0	3	3 1	1	1	10 0
Austin McFarlin	) 1	0-0	0-2	0-0	0	0	0	0	0
Martin	9	0-0	0-0	0-0	0	1	0	0	0
Hall	26	3-6	0-0	3-9	0	2	6	0	6
Team	20	5 0	0 0	2-5	0	-	U	U	U
Totals	200	24-62	14-25	14-40	7	15	10	3	66
		.387	.560					-	
VIRGINIA (3	-0)			REB					
Player	MP	FG	FT	(O-T)	Α	TO	BS	S	TP
Diane	24	1-9	1-2	3-5	1	0	0	0	3
Scott	27	2-7	1-3	2-5	1	0	0	0	5
Soroye	24	3-5	2-2	2-5	0	0	2	2	8
Baker	18	2-7	5-6	0-0	1	2	0	1	9
Landesberg	34	9-15	3-4	1-4	0	4	0	1	22
Farrakhan Tucker	4 16	0-2 2-6	0-0 0-0	0-1 3-6	0	1	0	0	0
Zeglinski	26	2-6 4-8	3-3	3-6 0-5	1	2	0	1	11
Sherrill	5	0-2	0-0	2-3	0	1	0	0	0
lones	13	1-3	4-4	0-2	0	i	0	0	6
Brandenburg	5	0-0	0-0	0-1	0	0	1	0	0
Tat	1	0-0	0-0	0-0	0	0	0	0	0
Meyinsse	3	0-1	0-0	0-0	0	1	0	0	0
Team				3-6					
Totals	200	24-65 .369	19-24 .792	16-43	4	14	3	6	68

3-Point Field Goals: (Rad)--(4-12/333) McDuffy (3-6) Johnson (1-3) Thomas (0-3) (UVa)--(1-9/.111) Landesberg (1-2), Scott (0-1), Zeglinski (0-1), Jones (0-1), Diane (0-2), Baker (0-2)

Radford	29	37	66
Virginia	27	41	68
Attendance 10 311			

Sylven Landesberg scored a game-high 22 points and made two free throws with 29 seconds left to play to give Virginia the lead for good at 67-66 and the Cavaliers went on to a 68-66 victory over Radford at John Paul Jones Arena.

Landesberg finished with a game-high total of 22 points and he also had four rebounds. He scored 18 of his points in the second half.

Sammy Zeglinski was the only other player to score in double figures for UVa with 11 points and he had five rebounds. Calvin Baker added nine points for the Cavaliers and Tunji Soroye added eight points, five rebounds and blocked two shots. Baker scored five of UVa's last seven points in the final 2:35 of the game.

Radford led 29-27 at halftime with Joey Lynch-Flohr's nine points leading the Highlander's. Zeglinski had nine first half points for the Cavaliers. Neither team led by more than four points in the second half before Virginia came from behind in the closing minute for the victory.

UVa shot 36.9 percent (24-65) from the field, including just 11.1 percent (1-9) from three-point range, and 79.2 percent (19-24 from the free throw line. The Cavaliers out-rebounded the Highlanders 43-40. Radford shot 38.7 percent (24-62) from the field, including 4-12 from three-point range, and 56.0 percent (14-25) from the free throw line. The Highlanders blocked 10 of the Cavaliers' shots in the game.

Ärtsiom Parakhouski had a double-double for Radford with 16 points and 12 rebounds. Lynch-Flohr finished with 15 points, while Martell McDuffy scored 13 points and Kenny Thomas 10 for the Highlanders

"By chance today, we made a play or two at the end or they didn't execute a play or two at the end, and we were fortunate to win. For the second consecutive game, we haven't exactly played the game we've intended to from day one in practice. If we don't make a decision to turn the corner, both psychologically and physically, these nights that we eek out wins are going to turn to losses, and unfortunately they're going to start stringing together." - Dave Leitao



	BERT'						86 82		
LIBERTY (2:	·1)			REB					
Player	MP	FG	FT	(0-T)	Α	TO	BS	S	TP
An. Smith	38	8-14	3-4	0-4	6	2	0	0	21
Ohman	38	9-12	2-2	0-3	1	0	0	2	26
Floyd	24	2-5	4-6	0-4	1	3	0	0	8
Sanders	37	1-2	0-0	1-4	8	0	0	0	2
Curry	38	9-17	4-6	1-3	1	3	0	1	26
Stephene	13	1-3	0-0	0-2	4	1	0	0	3
Spencer	5	0-0	0-0	0-0	0	0	0	0	0
Au. Smith	4	0-0	0-0	0-0	0	1	0	2	0
Weaver	3	0-0	0-2	0-1	0	1	0	0	0
McMasters	0+	0-0	0-0	0-0	0	0	0	0	0
Team				0-2					
Totals	200	30-53 .566	13-20 .650	2-23	21	11	0	5	86
VIRGINIA (3	B-1)			REB					
Player	MP	FG	FT	(0-T)	Α	TO	BS	S	TP
Diane	27	0-6	0-0	0-2	2	1	1	0	0
Scott	34	3-4	3-4	7-17	1	1	0	0	9
Baker	25	5-9	2-2	0-3	5	3	0	1	15
Zeglinski	31	8-13	2-3	0-2	4	5	0	2	24
Landesberg	35	5-10	6-8	2-9	2	1	0	0	17
Farrakhan	8	1-3	2-2	0-0	1	2	0	0	5
Tucker	6	0-0	0-0	1-1	0	1	0	0	0
Jones	29	4-12	0-0	0-1	3	0	0	2	10
Tat	0+	0-0	0-0	0-0	0	0	0	0	0
Meyinsse	5	1-1	0-0	1-1	0	0	0	0	2
Team Totals	200	27-58	15-19	0-1 11-37	18	14	1	5	82
iotais	200	.466	.789	11 37	10	17	'	,	02

3-Point Field Goals: (LU)--(13-26/.500) Ohman (6-8), curry (4-8), An. Smith (2-6), Stephene (1-1), Sanders (0-1), Floyd (0-2). (UVa)--(13-32/.406) Zeglinski (6-10), Baker (3-6), Jones (2-8), Landesberg (1-2), Farrakhan (1-3), Diane (0-3).

Liberty	35	51	86
Virginia	32	50	82
Attendance 9 263			

Seth Curry and Kyle Ohman each scored 26 points, and Anthony Smith scored 21 to lead Liberty to an 86-82 victory over Virginia at John Paul Jones Arena.

The Flames shot 56.6 percent (30-53) from the field for the game, including 50 percent (13-26) from three-point range. In the second half, Liberty shot 69.6 percent (16-23) from the field, including 60 percent (6-10) from three-point range. The Flames also shot 65 percent (13-20) from the free throw line, 72.2 percent (13-18) in the second half.

Sammy Zeglinski made the first start of his collegiate career and scored a career-high 24 points to lead the Cavaliers. Zeglinski also had a career high with six three-point field goals. Sylven Landesberg scored 17 points and had nine rebounds, Calvin Baker scored 15 points and had five assists, and Jeff Jones scored 10 points for Virginia. Mike Scott had a game-high 17 rebounds for the Cavaliers.

UVa shot 46.6 percent (27-58) from the field, including 40.6 percent (13-32) from three-point range, and 78.9 percent (15-19) from the free throw line

A three-pointer by Curry at the buzzer gave Liberty a 35-32 halftime lead. The Flames ran off six consecutive points to take a seven-point lead (78-71) with 1:14 left in the game. Virginia closed to within two points (83-81) with 16 seconds remaining to play, but Liberty hung on for the victory.

Virginia out-rebounded the Flames 37-23.

Virginia out-rebounded the Flames 37-23. The loss ended the Cavaliers' 36-game November home winning streak, UVa's 16-game winning streak against Big South opponents and Virginia's 15-game winning streak against non-conference in-state opponents.

"We lost the game before today even started. We have been flirting with disaster, or losses, for a while now and the ball fortunately bounced our way a couple of times. We were fortunate enough to win the last couple games. It didn't bounce our way this time. We've got to figure ourselves out, begin to start to play the game with some passion and energy, have some fun, and understand one another - our strengths and our weaknesses." - Dave Leitao

	RGIN	IA			_		70		
AT SY	RACI	JSE					73		
VIRGINIA (3	3-2)			REB					
Player	MP	FG	FT	(0-T)	Α	TO	BS	S	TP
Landesberg	28	5-11	6-8	0-3	3	0	0	2	16
Scott	37	5-10	0-0	5-10	4	0	0	1	10
Sene	7	0-0	1-2	0-1	1	0	1	0	1
Baker	31	6-10	1-1	0-3	3	4	0	4	14
Zeglinski	29	6-12	0-0	0-4	2	5	0	2	14
Farrakhan	3	1-3	0-0	0-0	0	0	0	0	2
Tucker	2	0-2	0-0	1-2	0	0	0	0	0
Soroye	10	0-1	0-0	0-1	0	0	0	0	0
Jones	13	1-5	0-0	0-2	1	0	0	0	3
Diane	16	0-3	0-1	1-2	0	1	0	1	0
Meyinsse	24	3-7	4-5	4-8	0	1	1	0	10
Team				2-2			_		
Totals	200	27-64 .422	12-17 .706	13-38	14	12	2	10	70
SYRACUSE (	6-0)			REB					
Player	MP	FG	FT	(O-T)	Α	TO	BS	S	TP
Harris	33	4-9	5-7	2-8	1	5	1	3	13
Ongenaet	6	0-1	0-0	0-0	1	1	0	0	0
Onuaku	25	1-3	4-4	1-10	0	0	2	0	6
Flynn	39	4-9	7-11	0-1	6	2	1	1	15
Devendorf	39	3-3	8-9	0-0	4	2	0	0	14
Jackson	15	4-8	0-0	2-6	0	0	5	1	8
Rautins	28	4-10	3-7	0-2	3	2	0	1	15
Joseph Team	15	1-2	0-0	1-2 0-4	0	3	0	0	2
Totals	200	21-45 .467	27-38 .711	6-33	15	15	9	6	73

3-Point Field Goals: (UVa)--(4-14/.286) Zeglinski (2-5), Jones (1-3), Baker (1-4), Landesberg (0-1), Diane (0-1). (SU)--(4-13/.308) Rautins (4-9), Harris (0-1), Joseph (0-1) Flynn (0-2)

Virginia	40	30	/
Syracuse	29	44	7
Attendance 22 096			

Syracuse scored 10 consecutive points, the first six on two three-pointers by Andy Rautins, to take a six-point lead at 62-56 with 6:12 remaining in the game and the Orange went on to a 73-70 victory over Virginia at the Carrier Dome. Rautins' second three-pointer in the run gave Syracuse its first lead (58-56 with 7:54 left to play) since a 2-0 lead in the first minute of the game.

Virginia led by as many as 13 points (40-27) with 30 seconds left in the first half after a 9-0 run that featured five points by Calvin Baker and the Cavaliers led by 11 (40-29) at halftime. UVa's biggest lead of the second half was 12 points on two occasions, the last with 16:57 to play in the game (45-33) after a jump shot by Baker.

Sylven Landesberg led five Virginia players in double figures in scoring with 16 points. Baker and Sammy Zeglinski each scored 14 points, while Mike Scott added 10 points, 10 rebounds and a career-high four assists, and Jerome Meyinsse 10 points and eight rebounds. The double-double was the second of the season for Scott and the fourth of his UVa career.

Four Syracuse players scored in double figures as the Orange remained undefeated at 6-0. Jonny Flynn scored 15 points and had six assists, and Rautins also scored 15 points to lead Syracuse. Eric Devendorf added 14 points and four assists, and Paul Harris scored 13 points and had eight rebounds for the Orange. Arinze Onuaku led Syracuse with 10 rebounds.

Virginia shot 42.2 percent (27-64) from the field for the game, including 28.6 percent (4-14) from three-point range, and 70.6 percent (12-17) from the free throw line. The Cavaliers out-rebounded the Orange 38-33.

Syracuse shot 46.7 percent (21-45) from the field, including 30.8 percent (4-13) from three-point range, and 71.1 percent (27-38) from the free throw line. The Orange blocked nine Virginia shots.

"Im very disappointed with the outcome. We definitely had our chances. I thought for about the first 27, 28 minutes we maintained ourselves in this environment pretty well. Then, typical of Syracuse over the years, they come at you in some waves. The thing that was most disappointing was the points that they scored were scored a little bit too easy for our liking. They got energized by that, picked up their defensive intensity and stopped us from executing the way we had been to get the lead" - Dave Leitao

GAME #6			ER 2, 2	2008					
	GIN NNE:	IA SOTA					56 66		
VIRGINIA (3	3)			REB					
Player	MP	FG	FT	(0-T)	Α	TO	BS	S	TP
Scott	18	0-4	0-0	2-6	2	3	0	1	0
Sene	18	0-0	2-2	2-4	0	1	0	0	2
Landesberg	33	1-11	8-10	1-6	2	0	0	0	10
Baker	33	3-11	3-4	0-2	2	3	0	0	9
Zeglinski	27	4-8	0-0	1-1	2	5	0	0	10
Diane	15	2-4	0-0	0-1	1	2	1	0	4
Meyinsse	22	1-1	3-4	2-5	0	2	1	0	5
Tucker	22	4-8	0-0	1-4	0	1	0	2	12
Farrakhan	12	1-4	2-2	1-2	2	1	0	2	4
Team				4-9					
Totals	200	16-51 .314	18-22 .818	14-40	11	19	2	5	56
MINNESOTA	(7-0)			REB					
Player	MP	FG	FT	(0-T)	Α	TO	BS	S	TP
Abu-Shamala	11	1-4	0-0	0-1	1	1	0	0	2
Johnson	33	3-9	0-0	1-6	3	0	3	3	6
lverson	22	5-6	4-6	4-7	0	2	0	1	14
Hoffarber	31	4-8	0-0	1-3	2	1	1	0	12
Nolen	27	2-4	4-5	0-1	5	2	0	5	9
Westbrook	28	3-10	6-8	2-4	2	3	0	1	13
Joseph	13	1-4	0-0	0-4	0	1	0	0	2
Sampson	17	0-2	0-0	1-1	1	0	2	0	0
Busch	11	2-3	2-2	0-1	0	2	1	0	6
Bostick	7	1-3	0-0	0-0	1	0	0	0	2
Team				0-4			_		
Totals	200	22-53 .415	16-21 .762	9-32	15	12	7	10	66

3-Point Field Goals: (UVa)--(6-20/.300) Tucker (4-8), Zeglinski (2-5), Landesberg (0-2), Farrakhan (0-2), Baker (0-3). (Minn.)--(6-24/.250) Hoffarber (4-8), Nolen (1-2), Westbrook (1-5), Bostick (0-1), Joseph (0-2), Abu-Shamala (0-3), Johnson (0-3).

virginia	29	27	50
Minnesota	32	34	66
Attendance 12,424			

Virginia lost its third consecutive game when the Cavaliers dropped a 66-56 decision at Minnesota in the ACC-Big Ten Challenge. UVa shot just 31.4 percent (16-51) from the field and turned the ball over 19 times in the loss to the Golden Gophers.

Minnesota made two runs that helped the Golden Gophers take control of the game. The first came with Virginia leading by five points at 16-11.

Starting with a three-pointer by Blake Hoffarber with 8:13 remaining in the first half, Minnesota outscored the Cavaliers 15-2 over a span of 2:43 to take a 26-18 lead with 5:30 left in the half.

The Cavaliers cut the lead to three points (32-29) at halftime and narrowed the deficit to one (32-31) on two free throws by Calvin Baker with 18:48 to play in the game. Minnesota then went on a 13-2 run over a span of 4:14 to take a 12-point lead at 45-33 with 13:42 left to play.

UVa pulled within four points at 48-44 with 10:17 remaining in the game after an 11-3 run of its own and had two possessions to draw closer, but the Cavaliers were unable to score on either possession.

Jamil Tucker scored a team-high 12 points on a career-high four three-point field goals to lead Virginia in scoring. Sylven Landesberg scored 10 points and had six rebounds for the Cavaliers, and Sammy Zeglinski added 10 points.

UVa shot 30 percent (6-20) from three-point range and 81.8 percent (18-22) from the free throw line. The Cavaliers out-rebounded Minnesota 40-32.

Colton Iverson led the Golden Gophers with game-high totals of 14 points and seven rebounds. Lawrence Westbrook scored 13 points for Minnesota and Hoffarber added 12 points.

Minnesota shot 41.5 percent (22-53) from the field, including 25 percent (6-24) from three-point range, and 76.2 percent (16-21) from the free throw line. The Golden Gophers had 10 steals in the game, blocked seven shots and turned the ball over 12 times.

"We played a team that's extremely well coached. We watched them on film and they don't beat themselves. The team that made the fewest mistakes was going to win. We coughed it up on offense far too many times and defensive assignments were blown too many times and that's basically the story of the game" - Dave Leitao



		OOD		2000	•		61 90	١	
LONGWOOD Player Smith Carter Bogan Swecker Neil Dawson Washington Gee Robinson Ryan van der Kooij Evans Team	(5-6) MP 29 19 26 29 17 15 22 8 12 11 3	FG 4-11 5-7 5-9 2-8 1-5 1-3 2-7 2-4 0-1 3-8 0-1 0-1	FT 2-4 3-5 0-0 0-0 0-0 0-0 1-2 0-0 0-0 0-0 0-0	REB (0-T) 0-3 2-2 0-2 0-1 0-2 1-5 1-3 0-1 0-2 1-1 0-0 0-0 0-1	A 1 0 3 2 1 1 1 1 0 0 0 1	TO 1 2 2 1 3 0 1 1 2 0 0 0 0	BS 0 1 0 0 0 0 0 0 0 0 0 0 4	S 2 0 0 2 0 0 0 0 0 0 0 0 0 0 0 0 0 0 0	TP 11 13 11 5 2 2 6 4 1 6 0
Totals	200	25-65 .385	6-11 .545	5-23	12	13	5	6	61
VIRGINIA (4) Player Tucker Scott Baker Zeglinski Landesberg Farrakhan Sene Sherrill Jones Diane Meyinsse Team	MP 24 27 24 24 28 4 16 3 21 19 3 7	FG 4-12 4-5 5-11 5-8 6-10 2-2 2-4 0-0 3-4 1-7 1-1 0-0	FT 2-3 0-0 4-4 1-2 8-8 0-0 2-3 0-0 0-0 1-2 0-0 0-2	REB (0-T) 2-10 0-6 0-6 0-4 6-9 0-0 2-5 0-0 1-1 1-1 0-3	A 3 0 3 4 1 0 0 0 0 0 0 0 0 0	TO 0 0 4 3 6 0 1 0 0 1 0 0 2	BS 1 1 0 0 0 0 0 2 0 0 1 0 0 0 0 0 0 0 0 0	S 0 0 1 1 1 0 0 0 0 0	TP 11 8 14 14 20 5 6 0 7 3 2
Totals	200	33-64 .516	18-24 .750	13-49	12	17	5	2	90

3-Point Field Goals: (Long)—(5-22/.227) Washington (2-6), Smith (1-3), Bogan (1-3), Swecker (1-6), Carter (0-1), Neil (0-1), Gee (0-1), van der Kooij (0-1). (UVa)—(6-16/.375) Zeglinski (3-5), Farrakhan (1-1), Jones (1-1), Tucker (1-3), Scott (0-1), Baker (0-2), Diane (0-3).

Longwood	27	34	61
Virginia	42	48	90
Attendance 8 543			

Virginia opened the game on a 15-2 run and rolled to a 90-61 victory over Longwood. Sylven Landesberg scored six points in the Cavaliers' game-opening surge and Calvin Baker and Mike Scott each scored four points.

The win broke a three-game UVa losing streak. Virginia scored 16 consecutive points later in the first half to take a 22-point lead at 31-9 with 8:26 left in the half. The Lancers cut the UVa lead to 36-27 with 1:40 remaining in the first half, but the Cavaliers closed the half on a 6-0 run to lead 42-27 at halftime. Longwood got no closer than 14 points in the second half as Virginia pulled away for the victory.

Landesberg scored a game-high 20 points and had nine rebounds to lead the Cavaliers, while Baker and Sammy Zeglinski each finished with 14 points. Jamil Tucker had the first double-double of his collegiate career with 11 points and a gamehigh 10 rebounds in his first start of the season.

UVa shot 51.6 percent (33-64) from the field, including 37.5 percent (6-16) from three-point range, and 75 percent (18-24) from the free throw line in the game. The Cavaliers out-rebounded Longwood 49-23.

Antwan Carter scored 13 points to lead Longwood. Ryan Bogan and Dana Smith each added 11 points for the Lancers.

Longwood shot 38.5 percent (25-65) from the field, including 22.7 percent (5-22) from three-point range, and 54.5 percent (6-11) from the free throw

"Coming off the long break, one of our concerns was not having the right rhythm that we needed. We have been a victim of that before. We made more good plays today. It is a point to build from. There still are some key areas to improve on, but we'll take that, move on and build some consistency." - Dave Leitao

AT VI	RGIN	IA					56	5	
AUBURN (6 Player	<b>-4)</b> MP	FG	FT	REB (O-T)	Α	TO	BS	S	TP
Barber	35	5-13	4-9	7-13	A 1	2	0	1	14
lett	10	1-7	1-1	1-3	0	0	1	0	3
Reed	37	4-12	2-3	0-1	4	2	i	0	12
Robertson	29	3-9	1-7	3-10	2	4	0	2	7
Waller	33	3-12	0-0	0-1	0	1	1	2	8
Hargrove	31	2-8	0-0	3-10	2	2	i	0	4
Williams	0+	0-0	0-0	0-0	0	0	0	0	0
Barrett	25	4-8	0-0	0-4	0	1	0	1	10
Team	23	10	0 0	0-2					10
Totals	200	22-64	8-15	14-44	9	12	4	6	58
		.344	.533						
VIRGINIA (4	<u>1-4)</u>			REB					
Player	MP	FG	FT	(O-T)	Α	TO	BS	S	TP
Tucker	9	0-2	0-0	0-1	0	0	1	0	0
Scott	27	4-7	1-2	0-3	0	3	0	3	9
Baker	30	2-8	4-4	0-4	4	1	0	1	9
Zeglinski	26	4-14	0-0	0-1	5	1	0	1	9
Landesberg	38	5-8	10-14	0-6	1	5	1	0	22
Sene	22	1-3	0-0	0-9	2	0	4	0	2
Jones	20	2-7	0-0	0-1	1	0	0	1	5
Diane	20	0-0	0-0	0-0	0	1	0	2	0
Meyinsse	8	0-0	0-1	1-1	0	1	0	0	0
Team	200	40.40	45.24	1-4	4.3	4.0			
Totals	200	18-49 .367	15-21 .714	2-30	13	12	6	8	56
3-Point Field G Hargrove (0-2) Jones (1-3), Ze	, Robertso	n (0-3). (l	JVa)(5-	18/.278)	Land				
Auburn Virginia Attendance		32 21	26 35	58 56					

A three-point field goal by DeWayne Reed with 1:24 left to play provided Auburn with the winning points as the Tigers held on for a 58-56 victory over Virginia. The Cavaliers had two possessions after Reed's three-pointer, but failed to score.

UVa trailed by 13 points (37-24) with 17:08 left in the game and still trailed by eight (50-42) with 9:15 remaining to play. The Cavaliers then scored 12 consecutive points to take a 54-50 lead with 4:45 remaining. Sylven Landesberg and Sammy Zeglinski each scored five points in the run.

UVa led 56-52 after a jumper by Zeglinski with 4:02 left to play, but the Cavaliers would not score again. A three-pointer by Auburn's Ty Waller at the 2:16 mark narrowed Virginia's lead to 56-55 and set the stage for Reed's three-point field goal that proved to be the winning basket.

Auburn scored the last 11 points of the first half to take a 32-21 halftime lead. The Cavaliers shot just 20.8 percent (5-24) from the field in the first half. UVa went the final 7:50 of the first half and the first 2:40 of the second half without a field goal.

Landesberg scored a game-high 22 points and had six rebounds. He was the only Virginia player to score in double figures.

UVa shot 52 percent (13-25) from the field in the second half and 36.7 percent (18-49) for the game, including 27.8 percent (5-18) from three-point range. The Cavaliers also shot 71.4 percent (15-21) from the free throw line.

Auburn out-rebounded Virginia 44-30 and had 14 offensive rebounds to just two for the Cavaliers. The Tigers shot 34.4 percent (22-64) from the field, including 22.2 percent (6-27) from three-point range, and 53.3 percent (8-15) from the free throw line.

Korvotney Barber scored 14 points and had 13 rebounds to lead Auburn, while Reed added 12 points and Rasheem Barrrett 10 for the Tigers. Lucas Hargrove and Quantez Robertson each had 10 rebounds for Auburn.

"I'm obviously disappointed, particularly with our inability to play a game from start to finish that we prepared to play. Two things we emphasized were to execute a game plan and do it with a high level of passion. We didn't sustain either and it obviously cost us in the beginning, it cost us in the middle and it cost us late."

- Dave Leitao

GAME #9			ER 23,	2008	3				
	MPT						48		
	RGIN	IA					74	_	
LONGWOOD				REB					
Player	MP	FG	FT	(0-T)	Α	TO	BS	S	TP
Freeman	21	3-8	2-4	0-4	0	5	5	0	8
Harrison	19	0-1	0-0	1-1	1	0	0	0	0
Brooks	20	3-6	0-0	0-3	1	0	0	1	7
Tolson	18	2-7	0-0	1-2	1	3	1	0	4
Morgan	27	4-13	0-0	1-3	1	1	0	3	9
Pellum	17	2-9	0-2	1-2	1	1	0	0	5
Simpson	20	4-12	0-2	2-7	2	1	0	0	10
Tunnell	12	0-0	2-2	0-0	2	3	1	1	2
Smalling	15	0-5	1-2	3-4	1	0	0	0	1
DeGroat	9	1-4	0-0	4-5	0	0	0	0	2
Ntoko	15	0-1	0-0	3-4	1	0	0	1	0
Washington	4	0-0	0-0	0-0	0	0	0	0	0
Team				2-2					
Totals	200	19-66	5-12	18-37	11	14	7	6	48
		.288	.417						
VIRGINIA (5	-4)			REB					
Player	MP	FG	FT	(0-T)	Α	TO	BS	S	TP
Tucker	22	3-7	3-5	2-6	0	1	1	0	10
Scott	29	6-10	5-6	5-15	1	1	2	2	17
Baker	22	2-3	0-0	0-3	3	2	0	0	5
Zeglinski	30	3-8	2-2	1-3	4	3	1	4	11
Landesberg	28	3-7	3-3	1-3	3	1	0	0	9
Farrakhan	14	3-5	2-2	1-1	2	0	0	0	10
Sene	15	1-4	0-0	1-6	0	2	2	0	2
Soroye	5	1-3	0-0	0-1	1	0	2	0	2
Sherrill	3	0-0	0-0	0-0	1	1	0	0	0
Jones	14	1-9	0-0	0-1	1	1	0	0	2
Diane	11	1-4	2-2	2-3	0	1	0	0	4
Brandenburg	2	1-2	0-0	1-2	0	0	0	0	2
Meyinsse	5	0-0	0-0	0-0	0	0	2	0	0
Team				2-3					
Totals	200	25-62	17-20	16-47	16	13	10	6	74
		.403	.850						

CAME #0 - DECEMPED 22 2000

3-Point Field Goals: (Hamp)—(5-22/.227) Simpson (2-5), Brooks (1-3), Pellum (1-5), Morgan (1-6), Ntoko (0-1), Tolson (0-2). (UVa)—(7-23/.304) Zeglinski (3-4), Farrakhan (2-3), Baker (1-2), Tucker (1-5), Landesberg (0-1), Diane (0-2), Jones (0-6).

Hampton	27	21	48
Virginia	38	36	74
Attendance 9,158			

Mike Scott and Sammy Zeglinski each scored six points as Virginia sprinted to a 19-6 lead just 5:31 into the game and went on to a 74-48 victory over

The Pirates narrowed the Cavaliers' lead to five points (27-22) with 4:18 to play in the first half, but UVa built the lead back to 11 points (38-27) at halftime. Hampton got no closer than 10 points in the second half as the Cavaliers took control of the game with a 10-0 run that gave them a 52-32 lead with 11:27 left to play. Scott scored four points in the run

Scott finished the game with 17 points and 15 rebounds for his third double-double of the season, while Zeglinski scored 11 points, had four assists and a career-high four steals. Mustapha Farrakhan added a career-high 10 points and Jamil Tucker also scored 10 points for the Cavaliers.

Virginia shot 40.3 percent (25-62) from the field, including 30.4 percent (7-23) from three-point range, and 85.0 percent (17-20) from the free throw line. The Cavaliers also blocked 10 shots and outrebounded the Pirates 47-37.

Vincent Simpson was the only player to score in double figures for Hampton with 10 points and he also led the Pirates in rebounding with seven.

Hampton shot just 28.8 percent (19-66) from the field, including 22.7 percent (5-22) from beyond the arc, and only 41.7 percent (5-12) from the free throw line.

"Any time you go into a holiday, you want to do it on a good note. I thought over the course of the game that we evened ourselves out in terms of not having as many highs and lows. We started off really quick sharing the basketball, pushing the basketball, and it led to some high percentage shots that we fortunately made. Our defense was sound enough to get us the ball back." - Dave Leitao



	10 • DE RGINI ORGI	Α		8, 200	<u>8</u>		88 84	_	т
VIRGINIA (c) Player Scott Sene Baker Zeglinski Landesberg Farrakhan Tucker Soroye Jones Diane Meyinsse Team		FG 3-8 1-5 6-12 3-10 9-18 3-5 6-7 0-0 0-3 0-2	FT 5-8 0-1 0-0 0-0 8-9 4-4 0-0 0-0 0-0 0-0 0-0 0-0 0-0	REB (0-T) 5-10 0-1 0-5 1-6 0-6 1-1 0-6 0-0 0-0 1-2 3-4	A 1 0 0 6 5 1 2 0 0 1 0	TO 2 0 4 3 1 0 2 0 0 1 0	BS 2 2 0 0 0 0 0 0 0 0 0 2	S 0 0 1 1 1 0 0 0 0 0 0 0 0 0 0	TP 11 2 13 9 26 12 15 0 0
Totals	225	31-70 .443	17-22 .773	11-42	16	13	6	2	88
Player Lawal Peacock Aminu Clinch Shumpert Foreman Storrs Sheehan Team	MP 40 37 32 42 38 16 13 7	FG 6-14 4-6 6-14 6-16 7-16 1-4 1-2 0-0	FT 9-14 1-3 1-4 3-7 2-5 0-0 0-0	REB (0-T) 4-9 3-8 7-12 1-9 1-5 1-1 0-1 1-1 2-4	A 0 1 0 2 6 2 0	TO 0 1 1 2 7 0 1 0	BS 1 0 2 0 0 0 0	S 1 0 2 1 0 1 2 0	TP 21 9 13 18 18 2 3
Totals	225	31-72	16-33	20-50	11	12	4	7	84

3-Point Field Goals: (UVa)—(9-23/.391) Tucker (3-3), Zeglinski (3-9), Farrakhan (2-3), Baker (1-4), Landesberg (0-2), Diane (0-2). (GT)—(6-18/.333) Clinch (3-10), Shumpert (2-4), Storrs (1-2), Foreman (0-2).

Virginia	44	30	14	88
Georgia Tech	37	37	10	84
Attendance 7 230				

Jamil Tucker's three-point field goal with 14.7 seconds left in regulation forced overtime and Calvin Baker's driving layup with 10.3 seconds remaining in the overtime period put Virginia ahead for good as the Cavaliers won their Atlantic Coast Conference opener 88-84 at Georgia Tech.

Virginia led by as many as 11 points in the first half after jumping to a 17-6 lead 4:09 into the game. The Cavaliers were ahead by seven (44-37) at halftime behind 14 first-half points by Sylven Landesberg and 10 by Mustapha Farrakhan.

Georgia Tech opened the second half with a 9-0 run to take the lead and the Yellow Jackets led by as many as five points (69-64) with 3:45 left in regulation before the Cavaliers rallied to send the game to overtime.

Landesberg finished with a game-high total of 26 points, and he also had six rebounds and five assists. Tucker tied his career high with 15 points and had six rebounds, Baker had 13 points and Farrakhan scored a career-high 12 points. Mike Scott had his second consecutive double-double with 11 points and 10 rebounds.

Virginia shot 44.3 percent (31-70) from the field, including 39.1 percent (9-23) from three-point range, and 77.3 percent (17-22) from the free throw line.

Gani Lawal led Georgia Tech with 21 points and nine rebounds, while Lewis Clinch and Iman Shumpert each scored 18 points. Alade Aminu had a double-double for the Yellow Jackets with 13 points and 12 rebounds.

Georgia Tech shot 43.1 percent (31-72) from the field, including 33.3 percent (6-18) from three-point range, but the Yellow Jackets made only 48.5 percent (16-33) of their free throw attempts. Georgia Tech out-rebounded Virginia 50-42 and the Yellow Jackets had 20 offensive rebounds.

It was the first overtime victory for the Cavaliers on an opponent's home court since an 84-82 double overtime win at NC State on Feb. 8, 1996.

"It was a terrific game, both teams played well and played to their strengths. They got a lot of inside scoring and attacked the glass. We were able to spread them out offensively and attack. They made some runs, we made some runs and the last two minutes before overtime, with the game hanging in the balance, some of our guys stepped up. To finish it off in overtime was huge. I think overall it speaks to what we have been talking about. We are getting a little bit better, a little more consistent on the defensive end." - Dave Leitao

		VIER	17 3, 4	<u>2009</u>			84 70	•	
XAVIER (11- Player Brown Anderson Love Raymond Holloway Redford McLean Jackson Frease Team	MP 29 24 16 31 22 15 14 28 21	FG 2-7 2-7 1-5 9-14 0-5 2-5 2-3 5-8 6-11	FT 4-6 4-5 1-2 2-2 4-5 1-2 1-1 0-2 0-0	REB (0-T) 1-3 3-6 4-7 0-6 0-1 0-0 3-5 0-3 3-8 0-5	A 2 1 1 1 3 1 2 3 1	TO 1 1 0 0 4 2 0 0 2	BS 0 0 2 2 0 0 1 0	S 2 0 0 0 2 0 0 0 0 0 0 0	TP 8 8 3 24 4 6 5 13 13
Totals	200	29-65 .446	17-25 .680	14-44	15	10	5	4	84
VIRGINIA (6 Player Scott Sene Baker Zeglinski Landesberg Farrakhan Tucker Soroye Jones Diane Tat Meyinsse Team Totak	MP 24 33 22 27 35 14 10 2 11 10 9 3	FG 7-10 3-8 0-6 3-12 7-15 1-5 0-1 0-0 0-2 3-4 0-0 0-1	FT 2-2 0-2 0-0 0-0 10-11 2-2 0-0 1-2 0-0 2-2 0-0 17-21	REB (0-T) 3-5 6-11 0-1 0-2 0-7 0-1 0-0 0-0 1-2 0-2 0-2 12-4 17-35	A 0 1 0 6 4 0 0 0 0 1 0 1 1 0 1 1 2 1 2 1 1 1 2 1 1 1 2 1 1 1 2 1	TO 1 0 1 2 2 2 1 1 1 0 0 0 12	BS 0 2 0 0 0 1 0 0 0 0 0 0 0 0 0 0 0 0 0 0	S 0 0 0 2 1 0 0 0 0 1 0	TP 16 6 0 8 25 5 0 0 1 7 2 0
Totals	200	24-64 .375	17-21 .810	12-35	12	12	3	4	70

3-Point Field Goals: (XU)—(9-22/.409) Raymond (4-7), Jackson (3-6), Frease (1-2), Redford (1-3), Brown (0-1), Anderson (0-1), Holloway (0-2), (UVa)—(5-15/.333) Zeglinski (2-5), Diane (1-1), Landesberg (1-2), Farrakhan (1-3), Tucker (0-1), Jones (0-1), Bayer (0-2)

Xavier	42	42	84
Virginia	26	44	70
Attendance 10 174			

Xavier out-scored Virginia 23-2 during a 5:55 stretch early in the first half, including a 19-0 run, and went on to an 84-70 victory over the Cavaliers at John Paul Jones Arena.

The Musketeers led by as many as 21 points in the first half and led by 16 (42-26) at halftime. Xavier went on a 13-0 run early in the second half to expand its lead to 28 points (60-32) with 13:00 left to play and the closest Virginia could get after that was 12 points (82-70) with just 38 seconds left in the game.

Sylven Landesberg scored a game-high 25 points, grabbed seven rebounds and had four assists for the Cavaliers. It was his second consecutive game with at least 25 points after scoring 26 in an 88-84 overtime victory over Georgia Tech on Dec. 28. He is the first UVa freshman to have consecutive games with at least 25 points since Chris Williams during the 1998-99 season.

Mike Scott added 16 points and five rebounds for Virginia. Assane Sene scored six points and had a game-high 11 rebounds for the Cavaliers.

Virginia shot 37.5 percent (24-64) from the field, including 33.3 percent (5-15) from three-point range, and 81.0 percent (17-21) from the free throw line in the game.

B.J. Raymond scored 24 points and had six rebounds to lead Xavier. Kenny Frease had 13 points and eight rebounds for the Musketeers, and Dante Jackson added 13 points.

Xavier shot 44.6 percent (29-65) from the field for the game, including 40.9 percent (9-22) from threepoint range, and 68.0 percent (17-25) from the free throw line. The Musketeers out-rebounded Virginia 44-35 and Xavier got 37 points from its bench.

"As I said coming into the year, unfortunately the down side of our youth is that we're going to have days where we surprise ourselves and perform at a high level and there are going to be days, like today, that for whatever reasons, you don't perform at the level you're capable of. We just have to continue to work at it, to gain the proper experience necessary through good and bad situations, and to learn and grow so we can continue to move forward." - Dave Leitao

	2 • JA OWN GIN	I	Y 6, 2	<u>2009</u>			50 74		
BROWN (5-8) Player Friske Skrelja Sullivan Mullery Williams Gruber Kane Kelly Harris Kaluz	MP 32 37 37 24 33 3 11 4 2 15	FG 1-6 0-0 5-14 4-8 3-10 1-1 1-1 0-1 1-1 2-8	FT 0-0 1-2 1-1 0-0 5-5 0-0 0-0 0-1 0-0	REB (0-T) 1-6 1-5 0-6 1-1 1-2 0-0 0-4 0-0 0-0 1-1	A 5 3 1 1 1 0 1 0 0 0 0	TO 6 2 1 2 1 2 0 1 1 1 1 1	BS 0 0 0 0 3 0 0 0 0 0 1	S 2 1 0 1 0 1 0 0 0 0 0 0	TP 2 1 14 8 13 3 0 2 4
Hollingsworth Team Totals	2 200	0-1 18-51 .353	0-0 7-9 .778	0-0 2-4 7-29	0 12	0 17	0	5	0 50
VIRGINIA (7- Player Diane Scott Sene Zeglinski Landesberg Farrakhan Baker Tucker Sherrill Jones Brandenburg Tat Meyinsse Team Totals	MP 19 27 16 29 24 15 18 23 2 9 4 6 8 8 200	FG 3-8 5-10 3-3 7-12 0-6 4-7 0-4 3-5 0-0 1-1 1-2 1-1 1-3 29-62 .468	FT 0-0 5-6 0-4 0-0 4-4 1-1 0-0 1-2 0-0 0-0 0-0 2-4 13-21 .619	REB (0-T) 1-1 5-10 0-3 0-2 1-5 0-1 0-2 2-5 0-0 0-3 0-1 1-3 4-4 14-41	A 1 0 1 2 0 1 3 2 0 0 0 0 1 1 1 1 1 1 1 1 1 1 1 1 1 1 1	TO 2 0 0 2 1 0 1 1 0 0 0 0 0 0 7	BS 0 1 3 0 0 0 0 1 1 0 0 0 0 0 0 0 6	S 1 0 0 2 1 1 0 2 2 2 0 0 0 0 1 0 0 0	TP 7 15 6 14 4 9 0 8 0 3 2 2 4

3-Point Field Goals: (Brown)--(7-17/.412) Sullivan (3-8), Williams (2-6), Gruber (1-1), Kane (1-1), Kelly (0-1). (UVa)--(3-13/.231) Jones (1-1), Diane (1-3), Tucker (1-3), Zeqlinski (0-1), Landesberg (0-2), Baker (0-3).

Brown	29	21	50
Virginia	39	35	74
Attendance 8,357			

Mike Scott had 15 points and 10 rebounds for his fifth double-double of the season and Sammy Zeglinski added 14 points to lead Virginia to a 74-50 victory over Brown in its non-conference finale at John Paul Jones Arena.

The Cavalier took a 10-point lead (21-11) at the midway point of the first half and eventaully took that advantage into intermission (39-29). In the second half, Virginia extended its lead to as many as 26 points as it held Brown to just 21 points in the second half and 23.3 percent (7-30) shooting after the break

Mustapha Farrakhan and Jamil Tucker added nine and eight points respectively off the bench, as 11 different Cavaliers scored in the game.

Virginia shot 46.8 percent (29-62) from the field, including 23.1 percent (3-13) from three-point range, and 61.9 percent (13-21) from the free throw line. The Cavaliers also out-rebounded the Bears 41-29.

Peter Sullivan scored 14 points to lead Brown, while Adrian Williams added 13 points.

Brown shot 35.3 percent (18-51) from the field, including 41.2 percent (7-17) from beyond the arc, and 77.8 percent (7-9) from the free throw line.

"Not too much to say other than it's always good to get back to winning and we have to be happy with that, understanding that you have to win a certain way and stating goals for ourselves. I thought we did some of that today, particularly in the second half on defense, where I thought we picked up the pace and wore them down a little bit more. We got a chance from there to rebound and stretch it out a little bit which we weren't able to do in the first half." - Dave Leitao



Delaney

Hudson

Thorns

Diakite Team

# 2008-09 VIRGINIA BASKETBALL

	RGIN						75 78		
VIRGINIA (7				REB					
Player	MP	FG	FT	(O-T)	Α	TO	BS	S	TP
Scott	26	7-10	1-4	2-6	0	3	0	0	16
Sene	25	3-5	0-0	2-8	0	1	4	0	6
Zeglinski	31	2-7	0-2	0-2	8	2	0	0	4
Landesberg	38	7-11	6-6	1-8	5	6	0	1	20
Diane	25	2-5	0-0	0-2	0	1	1	1	4
Farrakhan	12	5-7	3-3	0-0	0	1	0	0	17
Baker	18	1-1	0-0	0-1	2	1	1	0	3 5
Tucker	18	2-8	0-0	0-2	0	1	3	0	5
Soroye	3	0-1	0-0	1-1	0	1	0	0	0
Meyinsse	4	0-0	0-0	0-0 1-3	0	0	1	1	0
Team Totals	200	29-55	10-15	7-33	15	17	10	3	75
IUIdis	200	527	.667	7-33	10	17	10	ر	/3
VIRGINIA T	ECH (10-	-5, 1-1)		REB					
Player	MP	FG	FT	(0-T)	Α	TO	BS	S	TP
Allén	23	0-7	3-5	2-6	2	1	1	1	3
Davila	15	3-7	0-0	2-2	0	1	0	0	6
Thompson	17	0-2	0-0	0-0	1	3	0	2	0
Vaccallo	40	0.1/	10 10	1.7	2	Λ	1	1	20

GAME #13 . IANIIARY 10 2009

3-Point Field Goals: (UVa)--(7-17/.412) Farrakhan (4-5), Scott (1-1), Baker (1-1), Tucker (1-4), Diane (0-2), Zeglinski (0-4). (VT)--(5-10/.500) Delaney (3-6), Bell (1-1), Vassallo (1-2). Thorns (0-1).

13-32 12 11

24 5

0

0

Virginia	33	42	75
Virginia Tech	40	38	78
Attendance 9.847			

0-0

.444 .680

0-0

17-25

10 11

Virginia rallied from down 15 points with 5:23 to play to close within one point in the closing seconds, but could not complete the comeback, falling to Virginia Tech 78-75 at Cassell Coliseum. It was the Cavaliers' first loss in ACC play this season.

The Cavaliers led by as many as six points in the first half, but a late 11-2 Hokie run gave Virginia Tech a seven point lead at intermission.

In the second half, a 15-4 Hokie run extended their lead to 15 points (64-49) with 5:23 to play. The Cavaliers rallied to cut the lead to one point with two seconds remaining as Mustapha Farrakhan scored 15 of his career-high 17 points in that span.

Sylven Landesberg led Virginia with 20 points, his eighth 20-point game of the season. Farrakhan had 17 points on 5-7 shooting (4-5 3FG) and Mike Scott added 16 points for the Cavaliers.

Virginia shot 52.7 percent (29-55) from the field, including 41.2 percent (7-17) from three-point range, and 66.7 percent (10-15) from the free throw line.

A.D. Vassallo led Virginia Tech with 29 points. Malcolm Delaney added 24 points for the Hokies, who improved to 10-5 (1-1 ACC).

Virginia Tech shot 44.4 percent (28-63) from the field, including 50.0 percent (5-10) from three-point range, and shot 68.0 percent (17-25) from the free

"Obviously we're disappointed with the end result today and not being able to come away with a win. I thought before the game, if we strung together some plays on both ends of the floor, we would have a better opportunity to win. We started the game that way, but towards the end of the first half, they put together an 11-2 run. There were different plays in the game that could've gone either way, and that cost us; not sticking to our principles at times like that where a team comes at you and you don't come back either on defense or through execution. There were things that happened in the second half that made the game less manageable for us. As a result, we end up with the loss." -Dave Leitao

#5				OLINA 83							
AT VII	RGIN	IA					61	l			
NORTH CAR	OLINA (	15-2, 1-2	REB								
Player	MP	FG	FT	(0-T)	Α	TO	BS	S	TP		
Green	31	5-13	2-2	3-6	4	2	3	2	13		
Thompson	28	2-6	0-0	0-5	0	0	1	0	4		
Hansbrough	33	6-13	15-17	5-12	1	3	3	0	28		
Lawson	30	7-10	2-2	0-1	9	1	0	1	19		
Ellington	29	4-10	5-7	2-8	5	0	0	0	13		
Frasor	10	0-1	0-0	0-1	0	0	0	0	0		
Drew II	11	0-1	0-0	0-2	2	0	0	0	0		
Graves	9	0-2	0-0	0-1	0	1	0	0	0		
Watts	1	0-0	0-0	0-0	0	0	0	0	0		
Davis	17	3-7	0-0	3-7	0	2	3	0	6		
Copeland	1	0-1	0-0	0-0	0	0	0	0	0		
Team				1-4							
Totals	200	27-64	24-28	14-47	21	9	10	3	83		
		.422	.857								
VIRGINIA (7	-7, 1-2)			REB							
Player	MP	FG	FT	(0-T)	Α	TO	BS	S	TP		
Diane	11	2-10	0-0	3-5	0	0	0	0	4		
Scott	24	5-8	1-1	7-7	0	2	1	0	11		
Sene	25	1-5	0-2	5-10	0	2	1	0	2		
Zeglinski	26	1-8	0-0	1-2	1	4	0	0	3		
Landesberg	27	1-9	0-0	1-4	1	1	0	0	2		
Farrakhan	27	4-15	0-0	0-1	4	1	2	1	10		
Baker	15	3-6	4-4	0-1	2	0	0	2	11		
Tucker	26	5-13	2-2	2-5	1	0	2	1	12		
Sherrill	1	0-1	0-0	0-0	0	0	0	0	0		
Jones	11	3-5	0-0	0-4	0	0	0	0	6		
Brandenburg	1	0-0	0-0	0-0	0	0	0	0	0		
Tat	2	0-0	0-0	0-0	0	0	0	0	0		
Meyinsse	4	0-2	0-0	0-1	0	0	0	0	0		
Team				5-10							
Totals	200	25-82 .305	7-9 .778	24-50	9	10	6	4	61		

GAME #14 • JANUARY 15, 2009

3-Point Field Goals: (UNC)--(5-14/.357) Lawson (3-3), Hansbrough (1-1), Green (1-4), Frasor (0-1), Drew II (0-1), Graves (0-1), Copeland (0-1), Ellington (0-2). (UVa)--(4-27/.148) Farrakhan (2-7), Baker (1-3), Zeglinski (1-6), Sherrill (0-1), Diane (0-2), Landesberg (0-2), Jones (0-2), Tucker (0-4).

North Carolina	50	33	83
Virginia	36	25	61
Attendance 13 811			

Tyler Hansbrough had game-high totals of 28 points and 12 rebounds to lead No. 5 North Carolina to an 83-61 victory over Virginia at John Paul Jones Arena.

The Tar Heels opened the game with a 14-2 run over the first 5:07 led by Danny Green's seven points, but the Cavaliers countered with a 12-1 run of their own, featuring six points by Mustapha Farrakhan, to cut the North Carolina léad to 15-14 with 10:40 left in the first half. North Carolina responded with an 11-2 run to open up a 26-16 advantage with 8:33 left in the half and the Tar Heels went on to lead by 14 points (50-36) at halftime

A 10-0 North Carolina run expanded the lead to 24 points (62-38) early in the second half and the Tar Heels led by as many as 27 points in securing the vic-tory. It was the fifth consecutive win in the series for North Carolina and marked the second consecutive season the Tar Heels won at John Paul Jones Arena.

Jamil Tucker scored 12 points to lead four Virginia players in double figure scoring. Mike Scott added 11 points and seven rebounds, Calvin Baker also scored 11 points and Farrakhan added 10 points and a team-high four assists. Assane Sene grabbed 10 rebounds to lead UVa in that department.

Virginia shot 30.5 percent (25-82) from the field, including just 14.8 percent (4-27) from three-point range, and the Cavaliers made 77.8 percent (7-9) of their free throws. Hansbrough's 28 points led four players in double figure scoring for North Carolina. Ty Lawson scored 19

points and had a game-high nine assists, while Green and Wayne Ellington each scored 13 points.

North Carolina shot 42.2 percent (27-64) from the field, including 35.7 percent (5-14) from three-point range, and 85.7 percent (24-28) from the free throw line.

"When you give an excellent team a reason to batten down the hatches, clean up some things and gain some time to practice on it, it was going to take a monumental effort to withstand that. At the start of the game, we had to come out and be ready. The first four minutes were critically important. We battled, but we got down 10-2. We couldn't make a shot, and as a result, we were a little tentative. We had a chance to fight back. It has been a dis-turbing pattern in that we leak a little oil toward the end of the first half and got down double-digits" - Dave Leitao

	5 • JA RGINI RYL	Α	Y 20,	2009	!		78 84		
VIRGINIA (7- Player Scott Sene Zeglinski Landesberg Diane Farrakhan Baker Tucker Jones Brandenburg Tat Meyinsse Team	-8, 1-3) MP 23 10 19 34 17 23 22 26 0+ 1 4 21	FG 3-8 2-2 0-4 2-10 4-5 1-7 7-10 0-0 0-0 1-1	FT 10-10 0-0 0-0 3-4 1-2 0-0 3-3 0-0 0-0 1-2	REB (0-T) 6-10 2-7 0-0 4-11 1-1 0-1 0-0 2-3 0-0 0-0 0-0 1-1 0-1	A 0 0 1 3 2 1 3 0 0 0 0 0 0 0	TO 3 2 3 3 2 1 3 1 0 0 1 0	BS 0 0 0 0 0 1 0 0 0 0 0 0 0 0 0 0 0 0 0	S 1 0 0 0 1 0 0 1 0 0	TP 16 4 0 7 9 2 16 21 0 0 0 3
Totals	200	27-59 .458	18-21 .857	16-35	10	19	2	3	78
MARYLAND OF Player Milbourne Neal Hayes Vasquez Bowie Dupree Kim Mosley Tucker Gregory Team Teach	MP 37 13 32 36 34 10 5 13 4 16 200	FG 5-9 3-5 4-9 4-10 6-11 1-3 0-0 2-2 0-0 4-5	FT 7-7 0-0 0-0 0-0 7-8 5-6 2-2 0-0 0-0 0-1	REB (0-T) 1-5 0-0 0-2 1-3 1-4 1-1 0-2 1-2 0-0 1-2 1-4 7 7 25	A 0 2 11 3 2 0 0 1 1 0	TO 3 0 0 2 3 2 1 0 1 1	BS 0 0 0 0 2 0 0 0 0 0 1 1	S 1 0 3 2 2 0 1 1 1 0	TP 17 8 10 16 17 4 0 4 0 8
Totals	200	29-54 .537	21-24 .875	7-25	20	13	3	11	84

3-Point Field Goals: (UVa)--(6-20/.300) Tucker (4-6), Baker (2-4), Diane (0-1) Landesberg (0-2), Zeglinski (0-3), Farrakhan (0-4). (Md)--(5-10/.500) Neal (2-2),

Virginia	30	48	78
Maryland	45	39	84
Attendance 16 205			

Maryland built a 15-point halftime lead and then held off a second half Virginia rally to defeat the Cavaliers 84-78 in College Park, Md.

The Terrapins used a 17-5 run over the last 6:46 of the first half to lead by as many as 17 points (45-28) with 1:16 remaining in the half and by a score of 45-30 at halftime. The Cavaliers chipped away at the Maryland lead in the second half and got within two points (65-63) with 5:05 left to play. The Terrapins then went on a 9-2 run to build their lead back to nine points (74-65) with 2:20 remaining and Virginia could get no closer than four points the rest of the way.


Jamil Tucker scored a career-high 21 points on 7-12 shooting from the field, including 4-6 from three-point range, and he made all three of his free throw attempts to lead the Cavaliers. Mike Scott had his sixth double-double of the season for Virginia with 16 points and 10 rebounds, and Calvin Baker added 16 points. Scott made all 10 of his free throw attempts. Sylven Landesberg had a careerhigh 11 rebounds for the Cavaliers.

Virginia shot 45.8 percent (27-59) from the field, including 30.0 percent (6-20) from three-point range, and a season-high 85.7 percent (18-21) from the free throw line.

Adrian Bowie and Landon Milbourne led four Maryland players in double figures in scoring with 17 points each. Greivis Vasquez added 16 points and Eric Hayes had 10 points and 11 assists for the

Maryland shot 53.7 percent (29-54) from the field, including 50.0 percent (5-10) from three-point range, and 87.5 percent (21-24) from the free throw

"It's not going to be a situation that's productive to winning when you dig a hole as we did in the beginning of the game and throughout the first half. The tentativeness on offense got us turnovers; not playing basketball north and south got us turnovers. Bad shot selection led to fast-break points on their end, and when we don't get good possession's we tend to not play as well on the defensive end. We gave them 45 points in the first half and we obviously just couldn't climb out of that hole." - **Dave Leitao** 





Junior • Guard • 6-2 • 186 • Newport News, Va. • Woodside H.S. • William & Mary

#### 2008-09 SEASON:

- One of Virginia's tri-captains this season
- Shooting 92.0 percent (23-25) from the free throw line in the last 13 games and 82.8 percent (24-29) for the season
- Had a season-high 16 points at Maryland
- Scored 11 points vs. North Carolina
- Scored 13 points, including the game-winning layup with 10.3 seconds remaining in overtime, at Georgia Tech
- Had nine points and four assists vs. Auburn
- Had 14 points and a season-high six rebounds vs. Longwood
- Had 14 points and tied a career high with four steals at Syracuse
- Had 15 points and five assists vs. Liberty

CAREER CTATICTICS (at Viveinia)

- Scored nine points vs. Radford, including five of the team's last seven points in the final 2:35
- Assisted Sylven Landesberg's go-ahead layup with 13 seconds remaining against USF
- Had a career-high seven assists and tied a career high with four steals vs. VMI
- Had four points and four rebounds in the exhibition vs. Shepherd

2008-09 GAME-BY-GAME:													
Opponent	GP-GS	FG-FGA	3FG-3FGA	FT-FTA	Off-Def	Total	Α	TO	Blk	Stl	PF	Min	Pts
VMI	1-1	2-4	0-1	0-0	1-4	5	7	5	0	4	1	21	4
USF	2-2	1-5	0-1	1-4	1-0	1	2	1	0	0	1	17	3
Radford	3-3	2-7	0-2	5-6	0-0	0	1	2	0	1	1	18	9
Liberty	4-4	5-9	3-6	2-2	0-3	3	5	3	0	1	5	25	15
at Syracuse	5-5	6-10	1-4	1-1	0-3	3	3	4	0	4	5	31	14
at Minnesota	6-6	3-11	0-3	3-4	0-2	2	2	3	0	0	4	33	9
Longwood	7-7	5-11	0-2	4-4	0-6	6	3	4	0	1	0	24	14
Auburn	8-8	2-8	1-3	4-4	0-4	4	4	1	0	1	0	30	9
Hampton	9-9	2-3	1-2	0-0	0-3	3	3	2	0	0	1	22	5
at Georgia Tech	10-10	6-12	1-4	0-0	0-5	5	0	4	0	1	4	34	13
Xavier	11-11	0-6	0-2	0-0	0-1	1	0	1	0	0	1	22	0
Brown	12-11	0-4	0-3	0-0	0-2	2	3	1	1	2	0	18	0
at Va. Tech	13-11	1-1	1-1	0-0	0-1	1	2	1	1	0	1	18	3
N. Carolina	14-11	3-6	1-3	4-4	0-1	1	2	0	0	2	0	15	11
at Maryland	15-11	7-10	2-4	0-0	0-0	0	3	3	0	0	1	22	16

#### <u> SINGLE GAME BESTS (at Virginia)</u>

16 at Maryland (1/20/09) Career: 17 at Maryland (1/30/08) ACC: 17 at Maryland (1/30/08)

**REBOUNDS** 

6 vs. Longwood (12/17/08) Season: 8 vs. Howard (11/14/07) Career: ACC: 7 at Georgia Tech (3/3/08)

**FG MADE** 

7 at Maryland (1/20/09) Season: 7 vs. Duke (3/5/08), at Md. (1/20/09)

Career: ACC: 7 vs. Duke (3/5/08), at Md. (1/20/09)

**FG ATTEMPTS** 

12 at Georgia Tech (12/28/08) 15 vs. Duke (3/5/08) Season:

Career: ACC: 15 vs. Duke (3/5/08)

3 vs. Liberty (11/25/08) 4 vs. Northwestern (11/27/07) Season: Career:

3 on three occasions ACC:

3 PT FG ATTEMPTS

6 vs. Liberty (11/25/08) Season:

7 vs. Syracuse (12/5/07), vs. Ga Tech (1/27/08) 7 vs. Georgia Tech (1/27/08) Career: ACC:

FT MADE

Season: 5 vs. Radford (11/21/08)

5 at Miami (3/1/08), vs. Radford (11/21/08) Career:

ACC: 5 at Miami (3/1/08)

FT ATTEMPTS

6 vs. Radford (11/21/08) Season:

Career: 6 at Miami (3/1/08), vs. Radford (11/21/08)

6 at Miami (3/1/08)

**ASSISTS** 

7 vs. VMI (11/16/08) 7 vs. VMI (11/16/08) Season:

Career: ACC: 5 at Boston College (2/17/08)

**TURNOVERS** 

5 vs. VMI (11/16/08) Season:

5 vs. Duke (3/5/08), vs. VMI (11/16/08) 5 vs. Duke (3/5/08) Career:

ACC:

**BLOCKS** 

1 vs. Brown (1/6/09), 1 at Va. Tech (1/10/09) Season:

Career: 2 vs. North Carolina (2/12/08) ACC: 2 vs. North Carolina (2/12/08)

**STEALS** 4 vs. VMI (11/16/08), at Syracuse (11/28/08) Season:

4 on three occasions Career:

ACC: 4 at Georgia Tech (3/3/08)

**MINUTES** 

Season:

34 at Georgia Tech (12/28/08) 34 at FSU (1/23/08), at Ga. Tech (12/28/08) 34 at FSU (1/23/08), at Ga. Tech (12/28/08) Career: ACC:

CAKEE	KSIAI	1511C5 (at	virginia	)												
Year	G-GS	Min-Avg.	FG-FGA	Pct.	3FG-3FGA	Pct.	FT-FTA	Pct.	Off-Def.	Reb-Avg.	PF-DQ	Ast	TO	Blk	Stl	Pts-Avg
2006-07							Did	not pla	y after tran	sferring						
ACC										•						
2007-08	33-8	835-25.3	103-247	.417	41-110	.373	37-55	.673	19-67	86-2.6	62-0	79	57	5	29	284-8.6
ACC	16-8	448-28.0	55-133	.414	20-53	.377	24-32	.750	9-37	46-2.9	30-0	34	29	4	19	154-9.6
2008-09	15-11	350-23.3	45-107	.421	11-41	.268	24-29	.828	2-35	37-2.5	25-2	40	35	2	17	125-8.3
ACC	4-1	89-22.3	17-29	.586	5-12	.417	4-4	1.000	0-7	7-1.8	6-0	7	8	1	3	43-10.8
CAREER	48-19	1185-24.7	148-354	.418	52-151	.344	61-84	.726	21-102	123-2.6	87-2	119	92	7	46	409-8.5
ACC	20-9	537-26.9	72-162	.444	25-65	.385	28-36	.778	9-44	<i>53-2.7</i>	36-0	41	37	5	22	197-9.9



# NDENBURG



Freshman • Center • 6-11 • 241 • Des Peres, Mo. • De Smet Jesuit H.S.

#### 2008-09 SEASON:

**2008-09 GAME-BY-GAME:** 

FG-FGA

0-0

1-1

1-2

1-2

0-0

0-0

3FG-3FGA FT-FTA

0-0

0-0

0-0

0-0

0-0

0-0

0-0

0-0

0-0

0-0

0-0

0-0

GP-GS

DNP

DNP

1-0

DNP

DNP

DNP 2-0

DNP

3-0

DNP

DNP

4-0

DNP

5-0

6-0

**Opponent** 

Radford

Liberty at Syracuse

at Minnesota

at Georgia Tech

Longwood

Auburn Hampton

Xavier

Brown

at Va. Tech

N. Carolina

at Maryland

- Had two points and one rebound vs. Brown
- Had two points and two rebounds vs. Hampton
- Had two points and one rebound vs. Longwood
- Made collegiate debut vs. Radford and had one rebound and one block
- Had two points and four rebounds in six minutes of action in the exhibition vs. Shepherd

Off-Def

0-1

0-1

1-1

0-1

0-0

0-0

Total

1

1

2

1

0

0

0 0 0 0

0 0

0 0 0 0

TO

0 0 0

> 0 0

0 0

Stl PF Min

#### SINGLE GAME BESTS

#### **POINTS**

Season: 2 on three occasions Career: 2 on three occasions ACC:

#### **REBOUNDS**

2 vs. Hampton (12/23/08) Season: Career: 2 vs. Hampton (12/23/08) ACC:

#### **FG MADE**

1 on three occasions Season: Career: 1 on three occasions ACC:

#### **FG ATTEMPTS**

2 vs. Hampton (12/23/08), vs. Brown (1/6/09) 2 vs. Hampton (12/23/08), vs. Brown (1/6/09) Season: Career:

#### **3 PT FG MADE**

Season: Career: ACC:

#### **3 PT FG ATTEMPTS**

Season: Career: ACC:

#### FT MADE

0

2

0

0

5

3 2

2 2

0

Season: Career: ACC:

#### **FT ATTEMPTS**

Season: Career:

#### **ASSISTS** Season:

Career: ACC:

#### **TURNOVERS** Season:

Career: ACC:

#### **BLOCKS**

Season: 1 vs. Radford (11/21/08) Career: 1 vs. Radford (11/21/08) ACC:

#### **STEALS**

Season: Career: ACC:

#### **MINUTES**

Season: Career:

5 vs. Radford (11/21/08) 5 vs. Radford (11/21/08) 1 vs. UNC (1/15/09), at Md. (1/20/09) ACC:

**CAREER STATISTICS** 

Year	G-GS	Min-Avg.	FG-FGA	Pct.	3FG-3FGA	Pct.	FT-FTA	Pct.	Off-Def.	Reb-Avg.	PF-DQ	Ast	TO	Blk	Stl	Pts-Avg
2008-09	6-0	16-2.7	3-5	.600	0-0	.000	0-0	.000	1-4	5-0.8	3-0	0	0	1	0	6-1.0
ACC	2-0	2-1.0	0-0	.000	0-0	.000	0-0	.000	0-0	0-0.0	0-0	0	0	0	0	0-0.0
CAREER	6-0	16-2.7	3-5	.600	0-0	.000	0-0	.000	1-4	5-0.8	3-0	0	0	1	0	6-1.0
ACC	2-0	2-1.0	0-0	.000	0-0	.000	0-0	.000	0-0	0-0.0	0-0	0	0	0	0	0-0.0





Senior • Guard/Forward • 6-5 • 204 • Potomac, Md. • DeMatha Catholic H.S.

#### 2008-09 SEASON:

- One of Virginia's tri-captains this season
- Played in the 100th game of his Virginia career at Syracuse
- Had nine points (4-5 FG) at Maryland
- Scored seven points vs. Brown
- Had seven points vs. Xavier
- Scored 13 points vs. USF

**CAREER STATISTICS** 

- Had 14 points and seven rebounds vs. VMI
- Scored 14 points in the exhibition vs. Shepherd

2008-09 GAME-BY-GAME:														
Opponent	GP-GS	FG-FGA	3FG-3FGA	FT-FTA	Off-Def	Total	Α	TO	Blk	Stl	PF	Min	Pts	
VMI	1-1	6-15	0-4	2-3	5-2	7	1	0	1	1	3	27	14	
USF	2-2	6-14	0-4	1-2	1-2	3	1	2	0	0	3	30	13	
Radford	3-3	1-9	0-2	1-2	3-2	5	1	0	0	0	0	24	3	
Liberty	4-4	0-6	0-3	0-0	0-2	2	2	1	1	0	3	27	0	
at Syracuse	5-4	0-3	0-1	0-1	1-1	2	0	1	0	1	2	16	0	
at Minnesota	6-4	2-4	0-0	0-0	0-1	1	1	2	1	0	1	15	4	
Longwood	7-4	1-7	0-3	1-2	0-1	1	0	0	1	0	0	19	3	
Auburn	8-4	0-0	0-0	0-0	0-0	0	0	1	0	2	2	20	0	
Hampton	9-4	1-4	0-2	2-2	2-1	3	0	1	0	0	0	11	4	
at Georgia Tech	10-4	0-3	0-2	0-0	0-1	1	1	1	0	0	1	6	0	
Xavier	11-4	3-4	1-1	0-0	1-1	2	0	1	0	1	3	10	7	
Brown	12-5	3-8	1-3	0-0	1-0	1	1	2	0	1	1	19	7	
at Va. Tech	13-6	2-5	0-2	0-0	0-2	2	0	1	1	1	1	25	4	
N.Carolina	14-7	2-10	0-2	0-0	3-2	5	0	0	0	0	2	11	4	
at Maryland	15-8	4-5	0-1	1-2	1-0	1	2	2	1	1	3	17	9	

#### SINGLE GAME BESTS

**POINTS** 

14 vs. VMI (11/16/08) Season: 26 vs. Maryland (1/16/07) Career: 26 vs. Maryland (1/16/07) ACC:

**REBOUNDS** 

7 vs. VMI (11/16/08) Season: 11 vs. Hampton (12/16/06) Career: ACC: 10 vs. Wake Forest (2/4/06)

**FG MADE** 

6 vs. VMI (11/16/08), vs. USF (11/19/08) Season: 9 vs. Maryland (1/16/07) Career:

ACC: 9 vs. Maryland (1/16/07)

**FG ATTEMPTS** 

15 vs. VMI (11/16/08) 17 vs. Georgia Tech (1/27/08) 17 vs. Georgia Tech (1/27/08) Season: Career: ACC:

1 vs. Xavier (1/3/09), vs. Brown (1/6/09) Season: 6 vs. Northwestern (11/27/07) Career: 5 at Florida State (1/23/08) ACC:

**3 PT FG ATTEMPTS** 

4 vs. VMI (11/16/08), vs. USF (11/19/08) Season: 10 vs. Boston College (1/19/08) 10 vs. Boston College (1/19/08) Career: ACC:

FT MADE

2 vs. VMI (11/16/08), vs. Hampton (12/23/08) Season: 7 vs. Loyola (12/23/05), vs. UMES (11/26/06) Career: ACC:

6 vs. Maryland (1/16/07)

**FT ATTEMPTS** 

3 vs. VMI (11/16/08) Season: Career: 8 vs. Loyola (12/23/05)

7 vs. Md (1/16/07), at VT (2/2/08)

**ASSISTS** 

2 vs. Lib. (11/25/08), at Md (1/20/09) 4 vs. Loyola (12/23/05), at Md (1/30/08) Season: Career:

4 at Maryland (1/30/08) ACC:

**TURNOVERS** 

Season: 2 on four occasions

5 vs. Morgan St. (11/19/06), at GT (3/3/08) Career:

ACC: 5 at Georgia Tech (3/3/08)

**BLOCKS** 

Season: 1 on six occasions

3 vs. Liberty (11/18/05), at Arizona (11/17/07) Career:

ACC: 2 on 4 occasions


**STEALS** 

2 vs. Auburn (12/20/08) Season: 4 vs. Maryland (1/16/07) Career: ACC: 4 vs. Maryland (1/16/07)

**MINUTES** 

30 vs. USF (11/19/08) 42 vs. Georgia Tech (1/27/08) 42 vs. Georgia Tech (1/27/08) Season: Career: ACC:

		151165														
Year	G-GS	Min-Avg.	FG-FGA	Pct.	3FG-3FGA	Pct.	FT-FTA	Pct.	Off-Def.	Reb-Avg.	PF-DQ	Ast	TO	Blk	Stl	Pts-Avg
2005-06	30-11	668-22.3	65-193	.337	16-66	.242	35-43	.814	33-79	112-3.7	42-0	32	36	11	22	181-6.0
ACC	16-1	321-20.1	31-94	.330	7-36	.194	12-15	.800	20-39	<i>59-3.7</i>	22-0	17	17	3	10	81-5.1
2006-07	32-32	883-27.6	111-251	.442	42-120	.350	43-57	.754	34-78	112-3.5	61-3	38	42	13	26	307-9.6
ACC	16-16	446-27.9	49-132	.371	18-64	.281	18-27	.667	17-37	54-3.4	32-2	18	21	8	15	134-8.4
2007-08	33-22	950-28.8	131-303	.432	60-145	.414	67-99	.677	55-91	146-4.4	72-0	37	59	22	20	389-11.8
ACC	16-8	482-30.1	60-160	.375	24-70	.343	40-60	.667	35-41	76-4.8	36-0	15	28	7	8	184-11.5
2008-09	15-8	277-18.5	31-97	.320	2-30	.067	8-14	.571	18-18	36-2.4	25-0	10	15	6	8	72-4.8
ACC	4-3	59-14.8	8-23	.348	0-7	.000	1-2	.500	4-5	9-2.3	7-0	3	4	2	2	17-4.3
CAREER	110-73	2778-25.3	338-844	.400	120-361	.332	153-213	.718	140-266	406-3.7	200-3	117	152	52	76	949-8.6
ACC	52-28	1308-25.2	148-409	.362	49-177	.277	71-104	.683	76-122	198-3.8	97-2	53	70	20	35	416-8.0



# MUSTAPHA FARRAKHAN



Sophomore • Guard • 6-4 • 179 • Harvey, Ill. • Thornton Township H.S.

#### 2008-09 SEASON:

- Made first 16 free throws of the season, second longest streak to open a season in school history (Jeff Lamp made 32 consecutive free throws to open the 1980-81 season)
- Averaging 9.3 points and 17.3 minutes played a game and shooting 44.0 percent (11-25) from 3-point range in the last seven games
- Had 10 points, a career-high four assists and his first two career blocks vs. North Carolina
- Scored a career-high 17 points on 5-7 FG (4-5 3FG) in 12 minutes at Virginia Tech
- Scored nine points vs. Brown
- Had five points vs. Xavier
- Scored 12 points at Georgia Tech
- Scored 10 points vs. Hampton
- Had five points vs. Longwood
- Had four points, two assists and two steals at Minnesota
- Had two points at Syracuse

CADEED CTATICTICS

- Scored five points vs. Liberty
- Made first career start vs. VMI and had two points
- Had nine points and five assists in the exhibition vs. Shepherd

2008-09													
<u>Opponent</u>	GP-GS	FG-FGA	3FG-3FGA	FT-FTA	Off-Def	Total	A	TO	Blk	Stl	PF	Min	Pts
VMI	1-1	1-5	0-1	0-0	0-0	0	0	2	0	0	0	11	2
USF	2-2	0-0	0-0	0-0	0-0	0	0	0	0	0	1	5	0
Radford	3-2	0-2	0-0	0-0	0-1	1	0	1	0	0	0	4	0
Liberty	4-2	1-3	1-3	2-2	0-0	0	1	2	0	0	3	8	5
at Syracuse	5-2	1-3	0-0	0-0	0-0	0	0	0	0	0	1	3	2
at Minnesota	6-2	1-4	0-2	2-2	1-1	2	2	1	0	2	3	12	4
Longwood	7-2	2-2	1-1	0-0	0-0	0	0	0	0	0	0	4	5
Auburn	DNP												
Hampton	8-2	3-5	2-3	2-2	1-0	1	2	0	0	0	1	14	10
at Georgia Tech	9-2	3-5	2-3	4-4	1-0	1	1	0	0	0	4	16	12
Xavier	10-2	1-5	1-3	2-2	0-1	1	0	2	0	0	1	14	5
Brown	11-2	4-7	0-0	1-1	0-1	1	1	0	0	0	1	15	9
at Va. Tech	12-2	5-7	4-5	3-3	0-0	0	0	1	0	0	5	12	17
N.Carolina	13-2	4-15	2-7	0-0	0-1	1	4	1	2	1	1	27	10
at Maryland	14-2	1-7	0-4	0-0	0-1	1	1	1	0	0	2	23	2

#### **SINGLE GAME BESTS**

POINTS

Season: 17 at Virginia Tech (1/10/09) Career: 17 at Virginia Tech (1/10/09) ACC: 17 at Virginia Tech (1/10/09)

**REBOUNDS** 

Season: 2 at Minnesota (12/2/08) Career: 4 at Maryland (1/30/08) ACC: 4 at Maryland (1/30/08)

**FG MADE** 

Season: 5 at Virginia Tech (1/10/09)
Career: 5 at Virginia Tech (1/10/09)
ACC: 5 at Virginia Tech (1/10/09)

**FG ATTEMPTS** 

Season: 15 vs. North Carolina (1/15/09)
Career: 15 vs. North Carolina (1/15/09)
ACC: 15 vs. North Carolina (1/15/09)

PT FG MADE

Season: 4 at Virginia Tech (1/10/09) Career: 4 at Virginia Tech (1/10/09) ACC: 4 at Virginia Tech (1/10/09)

3 PT FG ATTEMPTS

 Season:
 7 vs. North Carolina (1/15/09)

 Career:
 7 vs. North Carolina (1/15/09)

 ACC:
 7 vs. North Carolina (1/15/09)

**FT MADE** 

Season: 4 at Georgia Tech (12/28/08) Career: 4 at Georgia Tech (12/28/08) ACC: 4 at Georgia Tech (12/28/08)

FT ATTEMPTS

 Season:
 4 at Georgia Tech (12/28/08)

 Career:
 4 at Georgia Tech (12/28/08)

 ACC:
 4 at Georgia Tech (12/28/08)

ASSISTS

Season: 4 vs. North Carolina (1/15/09) Career: 4 vs. North Carolina (1/15/09) ACC: 4 vs. North Carolina (1/15/09)

**TURNOVERS** 

 Season:
 2 on three occasions

 Career:
 3 at Penn (11/23/07)

 ACC:
 2 vs. Clemson (2/7/08)

BLOCKS

Season: 2 vs. North Carolina (1/15/09) Career: 2 vs. North Carolina (1/15/09) ACC: 2 vs. North Carolina (1/15/09)


**STEALS** 

Season: 2 at Minnesota (12/2/08)
Career: 2 at Minnesota (12/2/08)
ACC: 1 vs. North Carolina (1/15/09)

**MINUTES** 

Season: 27 vs. North Carolina (1/15/09)
Career: 27 vs. North Carolina (1/15/09)
ACC: 27 vs. North Carolina (1/15/09)

•	CAKEEI	KSIAI	121172														
1	⁄ear	G-GS	Min-Avg.	FG-FGA	Pct.	3FG-3FGA	Pct.	FT-FTA	Pct.	Off-Def.	Reb-Avg.	PF-DQ	Ast	TO	Blk	Stl	Pts-Avg
2	2007-08	19-0	115-6.1	7-38	.184	2-16	.125	1-5	.200	4-11	15-0.8	9-0	5	12	0	2	17-0.9
A	ACC	6-0	43-7.2	1-13	.077	1-7	.143	1-3	.333	2-4	6-1.0	3-0	1	3	0	0	4-0.7
2	2008-09	14-2	168-12.0	27-70	.386	13-32	.406	16-16	1.000	3-6	9-0.6	23-1	12	11	2	3	83-5.9
A	ACC	4-0	78-19.5	13-34	.382	8-19	.421	7-7	1.000	1-2	3-0.8	12-1	6	3	2	1	41-10.3
(	CAREER	33-2	283-8.6	34-108	.315	15-48	.313	17-21	.810	7-17	24-0.7	32-1	17	23	2	5	100-3.0
_	100	10-0	121-121	14-47	202	9-26	346	8-10	200	3-6	a_n a	15-1	7	6	2	1	15-15







Sophomore • Guard • 6-4 • 200 • Chester, Pa. • Monsignor Bonner H.S.

#### 2008-09 SEASON:

- Had six points and four rebounds vs. North Carolina
- Scored five points vs. Auburn
- Had seven points and three rebounds vs. Longwood
- Had three points at Syracuse
- Scored a season-high 10 points vs. Liberty
- Had six points vs. Radford
- Scored three points vs. USF

CARED CTATICTICS

- Had eight points and three rebounds vs. VMI
- Had 18 points and five rebounds in the exhibition vs. Shepherd

2008-09	GAM	E-BY-G/	AME:										
Opponent	GP-GS	FG-FGA	3FG-3FGA	FT-FTA	Off-Def	Total	Α	TO	Blk	Stl	PF	Min	Pts
VMI	1-0	3-8	2-5	0-0	0-3	3	2	1	1	1	0	27	8
USF	2-0	1-8	1-5	0-0	0-0	0	1	0	0	0	2	15	3
Radford	3-0	1-3	0-1	4-4	0-2	2	0	1	0	0	2	13	6
Liberty	4-0	4-12	2-8	0-0	0-1	1	3	0	0	2	3	29	10
at Syracuse	5-0	1-5	1-3	0-0	0-2	2	1	0	0	0	0	13	3
at Minnesota	DNP												
Longwood	6-0	3-4	1-1	0-0	2-1	3	0	1	0	0	1	21	7
Auburn	7-0	2-7	1-3	0-0	0-1	1	1	0	0	1	0	20	5
Hampton	8-0	1-9	0-6	0-0	0-1	1	1	1	0	0	0	14	2
at Georgia Tech	9-0	0-0	0-0	0-0	0-0	0	0	0	0	0	0	2	0
Xavier	10-0	0-2	0-1	1-2	0-0	0	0	1	0	0	1	11	1
Brown	11-0	1-1	1-1	0-0	0-3	3	0	0	0	0	1	9	3
at Va. Tech	DNP												
N.Carolina	12-0	3-5	0-2	0-0	0-4	4	0	0	0	0	0	11	6
at Maryland	13-0	0-0	0-0	0-0	0-0	0	0	0	0	0	0	0+	0

#### SINGLE GAME BESTS

10 vs. Liberty (11/25/08) Career: 26 vs. Bradley (3/26/08) 9 vs. NC State (2/24/08) ACC:

**REBOUNDS** 

4 vs. North Carolina (1/15/09) Season: 6 vs. Vermont (11/11/07) ACC: 4 on three occasions

**FG MADE** 

4 vs. Liberty (11/25/08) Season: 9 vs. Bradley (3/26/08) 4 vs. NCSU (2/24/08) Career: ACC:

**FG ATTEMPTS** 

Season:

12 vs. Liberty (11/25/08) 14 vs. Bradley (3/26/08) 8 vs. NCSU (2/24/08), vs. GT (3/13/08) Career: ACC:

2 vs. VMI (11/16/08), vs. Liberty (11/25/08) 6 vs. Bradley (3/26/08) Season:

Career: 1 on three occasions ACC:

**3 PT FG ATTEMPTS** 

8 vs. Liberty (11/25/08) 8 vs. Bradley (3/26/08), vs. Liberty (11/25/08) 4 vs. Georgia Tech (3/13/08) Career:

ACC:

FT MADE

4 vs. Radford (11/21/08) Season: 4 on three occasions Career: ACC: 2 on four occasions

**FT ATTEMPTS** 

4 vs. Radford (11/21/08) Season:

Career: 5 vs. N'western (11/27/07), vs. Hartford (12/30/07) 3 vs. Georgia Tech (3/13/08)

**ASSISTS** 

3 vs. Liberty (11/25/08) 4 at Boston College (2/17/08) 4 at Boston College (2/17/08) Season: Career: ACC:

**TURNOVERS** 

Season: 1 on five occasions 4 vs. Longwood (12/7/07) 3 at Duke (1/13/08) Career: ACC:

**BLOCKS** 

Season: 1 vs. VMI (11/16/08) Career: 1 on five occasions

1 at Boston College (2/17/08) ACC:

**STEALS** 

2 vs. Liberty (11/25/08) Season: 3 vs. Howard (11/14/07) Career: ACC:

1 on five occasions

MINUTES

29 vs. Liberty (11/25/08) 31 vs. Bradley (3/26/08) Season: Career: 22 vs. Georgia Tech (3/13/08) ACC:

CAKEE	KSIAI	121172														
Year	G-GS	Min-Avg.	FG-FGA	Pct.	3FG-3FGA	Pct.	FT-FTA	Pct.	Off-Def.	Reb-Avg.	PF-DQ	Ast	TO	Blk	Stl	Pts-Avg
2007-08	33-25	494-15.0	55-151	.364	16-51	.314	33-47	.702	15-45	60-1.8	46-0	17	41	4	10	159-4.8
ACC	16-8	193-12.1	12-51	.235	2-14	.143	10-14	.714	6-14	20-1.3	20-0	8	16	1	5	36-2.3
2008-09	13-0	185-14.2	20-64	.313	9-36	.250	5-6	.833	2-18	20-1.5	10-0	9	5	1	4	54-4.2
ACC	3-0	13-4.3	3-5	.600	0-2	.000	0-0	.000	0-4	4-1.3	0-0	0	0	0	0	6-2.0
CAREER	46-25	679-14.8	75-215	.349	25-87	.287	38-53	.717	17-63	80-1.7	56-0	26	46	5	14	213-4.6
ACC	19-8	206-10.8	15-56	.268	2-16	.125	10-14	.714	6-18	24-1.3	20-0	8	16	1	5	42-2.2



# 

Freshman • Guard • 6-6 • 205 • Flushing, N.Y. • Holy Cross H.S.

#### 2008-09 SEASON:

- 2nd Team CollegeHoops.net Mid-Season All-Freshman
- Finished second in the Preseason ACC Rookie of the Year voting
- Five-time ACC Rookie of the Week (Nov. 17, Nov. 24, Dec. 22, Dec. 30 and Jan. 12)
- Has led the team in scoring in nine of the first 15 games
- Has scored in double figures in 11 of 15 games this season
- Has eight 20-point games, one shy of the UVa freshman record
- Had a game-high 25 points, seven rebounds and four assists vs. Xavier
- Had a game-high 26 points, six rebounds and five assists at Georgia Tech in his ACC debut
- Had a game-high 22 points and six rebounds vs. Auburn
- Had 20 points and nine rebounds vs. Longwood
- Had 17 points and nine rebounds vs. Liberty
- · Had 22 points, including 18 in second half, vs. Radford and made two free throws to put Virginia ahead for good with 29 seconds to play
- Scored 21 points, including the game-winning layup with 13 seconds left, vs. USF
- Had 28 points, eight rebounds and eight assists vs. VMI in his collegiate debut
- His 28 points vs. VMI are a Cavalier record for a freshman in his first career game and tied for second most in ACC history
- First Cavalier freshman to score at least 20 points in his first three career games
- First Cavalier freshman to lead the team in scoring in his first three games since Tom Sheehey in 1983-84

2008-09	GAM	E-BY-G	AME:										
Opponent	GP-GS	FG-FGA	3FG-3FGA	FT-FTA	Off-Def	Total	Α	TO	Blk	Stl	PF	Min	Pts
VMI	1-1	10-17	0-2	8-11	6-2	8	8	3	0	3	2	36	28
USF	2-1	8-15	1-2	4-6	1-3	4	0	1	0	3	1	31	21
Radford	3-2	9-15	1-2	3-4	1-3	4	0	4	0	1	3	34	22
Liberty	4-3	5-10	1-2	6-8	2-7	9	2	1	0	0	2	35	17
at Syracuse	5-4	5-11	0-1	6-8	0-3	3	3	0	0	2	5	28	16
at Minnesota	6-5	1-11	0-2	8-10	1-5	6	2	0	0	0	1	33	10
Longwood	7-6	6-10	0-0	8-8	6-3	9	1	6	0	0	1	28	20
Auburn	8-7	5-8	2-2	10-14	0-6	6	1	5	1	0	2	38	22
Hampton	9-8	3-7	0-1	3-3	1-2	3	3	1	0	0	1	28	9
at Georgia Tech	10-9	9-18	0-2	8-9	0-6	6	5	1	0	0	2	41	26
Xavier	11-10	7-15	1-2	10-11	0-7	7	4	2	1	1	2	35	25
Brown	12-11	0-6	0-2	4-4	1-4	5	0	1	0	1	0	24	4
at Va. Tech	13-12	7-11	0-0	6-6	1-7	8	5	6	0	1	1	38	20
N.Carolina	14-13	1-9	0-2	0-0	1-3	4	1	1	0	0	1	27	2
at Maryland	15-14	2-10	0-2	3-4	4-7	11	3	3	0	0	1	34	7

#### SINGLE GAME BESTS

POINTS

28 vs. VMI (11/16/08) Career: 28 vs. VMI (11/16/08) 26 at Georgia Tech (12/28/08) ACC:

REBOUNDS

11 at Maryland (1/20/09) Season: 11 at Maryland (1/20/09) Career: ACC: 11 at Maryland (1/20/09)

FG MADE

10 vs. VMI (11/16/08) Season: 10 vs. VMI (11/16/08) Career: ACC: 9 at Georgia Tech (12/28/08)

**FG ATTEMPTS** 

18 at Georgia Tech (12/28/08) 18 at Georgia Tech (12/28/08) Season: Career: 18 at Georgia Tech (12/28/08) ACC:

**3 PT FG MADE** 

2 vs. Auburn (12/20/08) 2 vs. Auburn (12/20/08) Season: Career:

ACC:

3 PT FG ATTEMPTS

2 on 11 occasions Season: Career: 2 on 11 occasions ACC: 2 on three occasions

FT MADE

10 vs. Auburn (12/20/08), vs. Xavier (1/3/09) Season: 10 vs. Auburn (12/20/08), vs. Xavier (1/3/09) Career: ACC:

8 at Georgia Tech (12/28/08)

FT ATTEMPTS

14 vs. Auburn (12/20/08) Season: 14 vs. Auburn (12/20/08) Career: 9 at Georgia Tech (12/28/08)

**ASSISTS** 

8 vs. VMI (11/16/08) 8 vs. VMI (11/16/08) Season:

Career:

ACC: 5 at GT (12/28/08), at VT (1/10/09)

**TURNOVERS** 

6 vs. Longwood (12/17/08), at Va. Tech (1/10/09) 6 vs. Longwood (12/17/08), at Va. Tech (1/10/09) 6 at Virginia Tech (1/10/09) Season: Career:

ACC:

**BLOCKS** 

1 vs. Auburn (12/20/08), vs. Xavier (1/3/09) Season: Career: 1 vs. Auburn (12/20/08), vs. Xavier (1/3/09)

ACC:

**STEALS** 

3 vs. VMI (11/16/08), vs. USF (11/19/08) Season: 3 vs. VMI (11/16/08), vs. USF (11/19/08) Career: ACC:


1 at Virginia Tech (1/10/09)

**MINUTES** 

41 at Georgia Tech (12/28/08) Season: 41 at Georgia Tech (12/28/08) Career: 41 at Georgia Tech (12/28/08) ACC:

CAREER	R STAT	ISTICS
Year	G-GS	Min-Av

Year	G-GS	Min-Avg.	FG-FGA	Pct.	3FG-3FGA	Pct.	FT-FTA	Pct.	Off-Def.	Reb-Avg.	PF-DQ	Ast	TO	Blk	Stl	Pts-Avg
2008-09	15-14	490-32.7	78-173	.451	6-24	.250	87-106	.821	25-68	93-6.2	25-1	38	35	2	12	249-16.6
ACC	4-4	140-35.0	19-48	.396	0-6	.000	17-19	.895	6-23	29-7.3	5-0	14	11	0	1	55-13.8
CAREER	15-14	490-32.7	78-173	.451	6-24	.250	87-106	.821	25-68	93-6.2	25-1	38	35	2	12	249-16.6
ACC	4-4	140-35.0	19-48	.396	0-6	.000	17-19	.895	6-23	29-7.3	5-0	14	11	0	1	55-13.8





Junior • Forward/Center • 6-9 • 245 • Baton Rouge, La. • McKinley H.S.

#### 2008-09 SEASON:

- Scored three points at Maryland
- Had four points and three rebounds vs. Brown
- Had two rebounds and tied a career high with two blocks at Georgia Tech
- Tied a career high with two blocks vs. Hampton
- Had five points and five rebounds at Minnesota
- Had season-high totals of 10 points and eight rebounds at Syracuse
- Had two points and one rebound vs. Liberty
- Made first career start vs. USF

CADEED STATISTICS

• Had four points and five rebounds in the exhibition vs. Shepherd

2008-09	<b>GAM</b>	E-BY-G/	AME:										
Opponent	GP-GS	FG-FGA	3FG-3FGA	FT-FTA	Off-Def	Total	Α	TO	Blk	Stl	PF	Min	Pts
VMI	DNP												
USF	1-1	0-0	0-0	0-0	0-0	0	0	1	0	0	0	6	0
Radford	2-1	0-1	0-0	0-0	0-0	0	0	1	0	0	0	3	0
Liberty	3-1	1-1	0-0	0-0	1-0	1	0	0	0	0	0	5	2
at Syracuse	4-1	3-7	0-0	4-5	4-4	8	0	1	1	0	2	24	10
at Minnesota	5-1	1-1	0-0	3-4	2-3	5	0	2	1	0	1	22	5
Longwood	6-1	0-0	0-0	0-2	1-0	1	0	2	0	0	2	7	0
Auburn	7-1	0-0	0-0	0-1	1-0	1	0	1	0	0	0	8	0
Hampton	8-1	0-0	0-0	0-0	0-0	0	0	0	2	0	0	5	0
at Georgia Tech	9-1	0-2	0-0	0-0	1-1	2	0	0	2	0	3	11	0
Xavier	10-1	0-1	0-0	0-0	0-0	0	0	0	0	0	1	3	0
Brown	11-1	1-3	0-0	2-4	1-2	3	1	0	0	0	1	8	4
at Va. Tech	12-1	0-0	0-0	0-0	0-0	0	0	0	1	1	1	4	0
N.Carolina	13-1	0-2	0-0	0-0	0-1	1	0	0	0	0	2	4	0
at Maryland	14-1	1-1	0-0	1-2	1-0	1	0	0	0	0	0	21	3

#### SINGLE GAME BESTS

10 at Syracuse (11/28/08) 12 vs. Elon (12/22/07) 4 at Florida State (1/23/08) Season: Career: ACC:

**REBOUNDS** 

8 at Syracuse (11/28/08) Season:

9 vs. Hampton (12/19/07) 3 vs. BC (1/19/08), at FSU (1/23/08) ACC:

**FG MADE** 

3 at Syracuse (11/28/08) 5 vs. Elon (12/22/07) Season: Career: ACC: 2 at Florida State (1/23/08)

**FG ATTEMPTS** 

Season:

7 at Syracuse (11/28/08) 7 vs. Hampton (12/19/07), at Syracuse (11/28/08) Career:

3 vs. Clemson (2/7/08)

**3 PT FG MADE** 

Season: Career: ACC:

**3 PT FG ATTEMPTS** 

Season: Career: ACC:

FT MADE

4 at Syracuse (11/28/08) Season: 5 vs. ÚMES (11/26/06) Career: 1 at Maryland (1/20/09) ACC:

**FT ATTEMPTS** 

5 at Syracuse (11/28/08) Season: Career: 6 vs. ÚMES (11/26/06)

2 vs. BC (1/19/08), at Md. (1/20/09)

**ASSISTS** 

1 vs. Brown (1/6/09) Season: 1 on four occasions Career:

ACC:

**TURNOVERS** 

2 at Minn. (12/2/08), vs. Longwood (12/17/08) 2 on five occasions Season:

Career: ACC:

**BLOCKS** Season: 2 vs. Hampton (12/23/08), at Ga. Tech (12/28/08)

Career: 2 on three occasions

2 at Georgia Tech (12/28/08) ACC:

**STEALS** 


1 at Virginia Tech (1/10/09) Season: 2 vs. PR-Mayaguez (12/21/06) Career:

ACC: 1 at FSU (1/23/08), at Va. Tech (1/10/09)

**MINUTES** 

24 at Syracuse (11/28/08) 24 at Syracuse (11/28/08) 21 at Maryland (1/20/09) Season: Career: ACC:

CAREE	NSIMI	131163														
Year	G-GS	Min-Avg.	FG-FGA	Pct.	3FG-3FGA	Pct.	FT-FTA	Pct.	Off-Def.	Reb-Avg.	PF-DQ	Ast	TO	Blk	Stl	Pts-Avg
2006-07	15-0	100-6.7	4-11	.364	0-0	.000	9-13	.692	3-17	20-1.3	15-0	1	4	2	2	17-1.1
ACC	4-0	8-2.0	0-1	.000	0-0	.000	0-0	.000	0-0	0-0.0	3-0	0	0	0	0	0-0.0
2007-08	26-0	188-7.2	23-33	.697	0-0	.000	4-12	.333	18-31	49-1.9	36-0	2	7	3	3	50-1.9
ACC	13-0	<i>77-5.9</i>	7-11	.636	0-0	.000	0-2	.000	5-12	17-1.3	21-0	0	0	0	1	14-1.1
2008-09	14-1	131-9.4	7-19	.368	0-0	.000	10-18	.556	12-11	23-1.6	13-0	1	8	7	1	24-1.7
ACC	4-0	40-10.0	1-5	.200	0-0	.000	1-2	.500	2-2	4-1.0	6-0	0	0	3	1	3-0.8
CAREER	55-1	419-7.6	34-63	.540	0-0	.000	23-43	.535	33-59	92-1.7	64-0	4	19	12	6	91-1.7
ACC	21-0	125-6.0	8-17	.471	0-0	.000	1-4	.250	7-14	21-1.0	30-0	0	0	3	2	17-0.8







#### Sophomore • Forward • 6-8 • 233 • Chesapeake, Va. • Hargrave Military Academy

#### 2008-09 SEASON:

- Only Cavalier to start every game this season
- Has scored in double figures the last seven games, the longest streak of his career
- Had 16 points (10-10 FT) to tie his ACC career-high and 10 rebounds at Maryland for his sixth double-double of the season
- Had 11 points and seven rebounds (all offensive) vs. North Carolina
- Scored an ACC career-high 16 points (7-10 FG) at Virginia Tech
- Had game-high totals of 15 points and 10 rebounds vs. Brown
- Scored 16 points (7-10 FG) and had five rebounds vs. Xavier
- Had 11 points and 10 rebounds at Georgia Tech
- Had 17 points and 15 rebounds vs. Hampton
- Had 10 points and 10 rebounds along with a career-high four assists in a career-high 37 minutes at Syracuse
- Had nine points and 17 rebounds vs. Liberty
- Had 10 points and six rebounds vs. USF
- Set career highs with 26 points and 18 rebounds vs. VMI, including tying the school record with 10 offensive rebounds in the game
- Has eight career double-doubles
- Had 10 points and 14 rebounds in the exhibition vs. Shepherd

<b>2008-09</b> Opponent	GAIVII GP-GS	FG-FGA	AIVIE: 3FG-3FGA	FT-FTA	Off-Def	Total	Α	TO	Blk	Stl	PF	Min	Pts
VMI	1-1	11-13	0-0	4-5	10-8	18	0	4	0	1	2	30	26
USF	2-2	4-9	0-1	2-2	4-2	6	1	2	0	2	2	32	10
Radford	3-3	2-7	0-1	1-3	2-3	5	1	0	0	0	4	27	5
Liberty	4-4	3-4	0-0	3-4	7-10	17	1	1	0	0	2	34	9
at Syrácuse	5-5	5-10	0-0	0-0	5-5	10	4	0	0	1	1	37	10
at Minnesota	6-6	0-4	0-0	0-0	2-4	6	2	3	0	1	1	18	0
Longwood	7-7	4-5	0-1	0-0	0-6	6	0	0	1	0	2	27	8
Auburn	8-8	4-7	0-1	1-2	0-3	3	0	3	0	3	2	27	9
Hampton	9-9	6-10	0-0	5-6	5-10	15	1	1	2	2	2	29	17
at Georgia Tech	10-10	3-8	0-0	5-8	5-5	10	1	2	2	0	3	27	11
Xavier	11-11	7-10	0-0	2-2	3-2	5	0	1	0	0	1	24	16
Brown	12-12	5-10	0-0	5-6	5-5	10	0	0	1	0	3	27	15
at Va. Tech	13-13	7-10	1-1	1-4	2-4	6	0	3	0	0	3	26	16
N.Carolina	14-14	5-8	0-0	1-1	7-0	7	0	2	1	0	2	24	11
at Maryland	15-15	3-8	0-0	10-10	6-4	10	0	3	0	1	4	23	16

#### SINGLE GAME BESTS

POINTS

26 vs. VMI (11/16/08) Career: 26 vs. VMI (11/16/08)

16 at VT (1/10/09), at Md. (1/20/09) ACC:

REBOUNDS

18 vs. VMI (11/16/08) Season: 18 vs. VMI (11/16/08) Career:

ACC: 12 at Md (1/30/08), at BC (2/17/08)

FG MADE

11 vs. VMI (11/16/08) Season: 11 vs. VMI (11/16/08) Career: ACC: 7 at Virginia Tech (1/10/09)

**FG ATTEMPTS** 

13 vs. VMI (11/16/08) Season: 13 vs. VMI (11/16/08) Career:

ACC: 11 at Boston College (2/17/08)

**3 PT FG MADE** 

Season: 1 at Virginia Tech (1/10/09) Career: 2 vs. Georgia Tech (3/13/08) ACC: 2 vs. Georgia Tech (3/13/08)

3 PT FG ATTEMPTS

1 on five occasions Season:

2 at BC (2/17/08), vs. GT (3/13/08) Career: 2 at BC (2/17/08), vs. GT (3/13/08) ACC:

FT MADE

10 at Maryland (1/20/09) Season: 10 at Maryland (1/20/09) Career: ACC: 10 at Maryland (1/20/09)

FT ATTEMPTS

10 at Maryland (1/20/09) Season: Career: 10 at Maryland (1/20/09) 10 at Maryland (1/20/09)

**ASSISTS** 

4 at Syracuse (11/28/08) 4 at Syracuse (11/28/08) Season: Career: 2 at Miami (3/1/08) ACC:

**TURNOVERS** 

4 vs. VMI (11/16/08) Season: Career: 4 vs. VMI (11/16/08) ACC: 3 on four occasions

**BLOCKS** 

2 vs. Hampton (12/23/08), at Ga. Tech (12/28/08) Season: Career: 3 vs. Duke (3/5/08), vs. Richmond (3/18/08)

ACC: 3 vs. Duke (3/5/08)

**STEALS** 

Season: 3 vs. Auburn (12/20/08)

3 at Penn (11/23/07), vs. Auburn (12/20/08) Career: ACC:

2 vs. UNC (2/12/08), at BC (2/17/08)

**MINUTES** 

Season: Career:

37 at Syracuse (11/28/08) 37 at Syracuse (11/28/08) 29 at BC (2/17/08), vs. NCSU (2/24/08) ACC:

**CAREER STATISTICS** Min-Avg. G-GS FG-FGA Pct. 3FG-3FGA Pct. Off-Def. Reb-Avg. PF-DQ Blk 2007-08 32-21 579-18.1 63-143 .441 4-10 .400 52-74 .703 67-101 168-5.3 69-1 15 25 12 20 182-5.7 16-14 310-19.4 30-77 .390 1-4 .250 20-33 .606 30-50 80-5.0 39-1 6 15 5 81-5.1 8 2008-09 15-15 412-27.5 69-123 .561 1-5 .200 40-53 .755 63-71 134-8.9 34-0 11 25 11 179-11.9 4-4 54-13.5 100-25.0 18-34 .529 17-23 .739 33-8.3 12-0 1.000 20-13 10 CAREER 47-36 991-21.1 132-266 .496 5-15 .333 92-127 .724 130-172 302-6.4 103-1 26 50 19 31 361 - 7.7 20-18 410-20.5 48-111 .432 2-5 37-56 50-63 113-5.7 51-1 25 8 135-6.8 .400 .661







#### Freshman • Center • 7-0 • 234 • Saint-Louis, Senegal • South Kent

#### 2008-09 SEASON:

- Averaging 4.0 points, 6.6 rebounds, 2.0 blocks and 21.1 minutes played in the last seven games
- Had four points and seven rebounds at Maryland
- Had 10 rebounds vs. North Carolina

**2008-09 GAME-BY-GAME:** 

0-0

0-0

2-4

1-3

1-4

1-5

3-8

3-3

3-5

1-5

GP-GS

DNP

DNP

DNP

1-1

2-2

3-2

4-2

5-2

6-3

7-4

8-5

9-6

10-7

11-8

**Opponent** 

Radford

Liberty

at Syracuse

Longwood

Auburn

Xavier

Brown

at Va. Tech

N. Carolina

at Maryland

Hampton

at Minnesota

at Georgia Tech

- Had six points, eight rebounds and four blocks at Virginia Tech
- Had six points, three rebounds and three blocks vs. Brown
- Had nine rebounds and four blocks vs. Auburn
- Had six points, five rebounds and two blocks vs. Longwood
- Made his collegiate debut at Syracuse, where he had one point and one rebound in the start
- Was held out of the first three games of the season before the resolution of his eligibility status
- Had two points and three rebounds in 18 minutes of action in the exhibition vs. Shepherd

0-1

2-2

2-3

0-9

1-5

0-1

6-5

0-3

2-6

5-5

Total

5

6

11

3

8

10

TO

0

0

0 2 0

0 3 0 3 16 6

0 0 3 18 2

4 0 5

0

2

0

0 0

0

0 2 Blk Stl

0 3

0 3 22

0 5 15 2

0

0

4 24 2

3 33 6

<b>SINGLE</b>	<b>GAME</b>	<b>BESTS</b>

POINTS

Season: 6 on four occasions Career: 6 on four occasions 6 at Virginia Tech (1/10/09) ACC:

REBOUNDS

Season: 11 vs. Xavier (1/3/09) 11 vs. Xavier (1/3/09) Career:

ACC: 10 vs. North Carolina (1/15/09)

**FG MADE** 

3 on three occasions Season: Career: 3 on three occasions ACC: 3 at Virginia Tech (1/10/09)

**FG ATTEMPTS** 

8 vs. Xavier (1/3/09) Season: 8 vs. Xavier (1/3/09) Career: ACC: 5 on three occasions

**3 PT FG MADE** 

Season: Career: ACC:

#### **3 PT FG ATTEMPTS**

Season: Career: ACC:

FT MADE

2 at Minn. (12/2/08), vs. Longwood (12/17/08) Season: 2 at Minn. (12/2/08), vs. Longwood (12/17/08) Career: ACC:

FT ATTEMPTS

4 vs. Brown (1/6/09) Season: Career: 4 vs. Brown (1/6/09) 2 vs. North Carolina (1/15/09)

**ASSISTS** 

6

2

6

2

16

25 25

10

2 vs. Auburn (12/20/08) Season: 2 vs. Auburn (12/20/08) Career:

ACC:

**TURNOVERS** 

2 on three occasions 2 on three occasions Season: Career:

2 vs. UNC (1/15/09), at Md. (1/20/09) ACC:

**BLOCKS** 

4 vs. Auburn (12/20/08), at Va. Tech (1/10/09) Season: Career: 4 vs. Auburn (12/20/08), at Va. Tech (1/10/09)

ACC: 4 at Virginia Tech (1/10/09)

**STEALS** 

Season: Career: ACC:

**MINUTES** 

33 vs. Xavier (1/3/09) 33 vs. Xavier (1/3/09) Season: Career:

25 at VT (1/10/09), vs. UNC (1/15/09) ACC:

• Had six points and 11 rebounds vs. Xavier

• Had two points and four rebounds at Minnesota

3FG-3FGA FT-FTA Off-Def

2-2

2-3

0-0

0-0

0-1

0-2

0-4

0-0

0-2

0-0

0-0

0-0

0-0

0-0

0-0

0-0

0-0


0-0

0-0

• "Because of a recent NCAA interpretation, there are some aspects of Assane's pre-college enrollment that must be reviewed further," Virginia Athletics Director Craig Littlepage said on

#### **CAREER STATISTICS**

Year	G-GS	Min-Avg.	FG-FGA	Pct.	3FG-3FGA	Pct.	FT-FTA	Pct.	Off-Def.	Reb-Avg.	PF-DQ	Ast	TO	Blk	Stl	Pts-Avg
2008-09	11-8	211-19.2	17-39	.436	0-0	.000	5-16	.313	20-45	65-5.9	40-2	6	9	21	0	39-3.5
ACC	4-4	84-21.0	7-17	.412	0-0	.000	0-3	.000	9-17	26-6.5	1 <i>7</i> -1	0	5	7	0	14-3.5
CAREER	11-8	211-19.2	17-39	.436	0-0	.000	5-16	.313	20-45	65-5.9	40-2	6	9	21	0	39-3.5
ACC	4-4	84-21.0	7-17	.412	0-0	.000	0-3	.000	9-17	26-6.5	17-1	0	5	7	0	14-3.5







Sophomore • Forward • 6-9 • 221 • New York, N.Y. • Phillips Academy Andover

#### 2008-09 SEASON:

• Had an assist vs. Hampton

**2008-09 GAME-BY-GAME:** 

FG-FGA

0-2

0-0

0-0

0-0

0-1

3FG-3FGA FT-FTA

0-0

0-0

0-0

0-0

0-0

0-0

0-0

0-0

0-0

0-1

Off-Def

2-1

0-0

0-0

0-0

0-0

Total

3

0

0

0

0

0 0 0 0 0 3 0

0 0 0 0 0 2 0

0 0 0 0 0 1 0

TO Blk Stl PF

> 0 0

GP-GS

DNP

1-0

DNP

DNP

DNP 2-0

DNP

3-0

DNP

DNP

4-0

DNP

5-0 DNP

**Opponent** 

Radford

Liberty at Syracuse

at Minnesota

at Georgia Tech

Longwood

Auburn Hampton

Xavier

Brown

at Va. Tech

N. Carolina

at Maryland

- Made season debut vs. Radford and had a career-high three rebounds
- Played five minutes in the exhibition vs. Shepherd

	SINGLE	<b>GAME</b>	<b>BESTS</b>
--	--------	-------------	--------------

**POINTS** 

Career: 3 vs. Longwood (12/7/07)

ACC:

**REBOUNDS** 

3 vs. Radford (11/21/08) Season: 3 vs. Radford (11/21/08)

ACC:

**FG MADE** 

Season: 1 on three occasions Career:

ACC:

**FG ATTEMPTS** 

2 vs. Radford (11/21/08) 2 vs. Radford (11/21/08) Season: Career:

1 vs. North Carolina (1/15/09)

**3 PT FG MADE** 

Season: Career:

1 vs. Longwood (12/7/07)

ACC:

**3 PT FG ATTEMPTS** 

Season: 1 vs. North Carolina (1/15/09) 1 vs. Longwood (12/7/07), vs. UNC (1/15/09) Career:

ACC: 1 vs. North Carolina (1/15/09)

FT MADE

Min Pts

3 0

0

Season: Career:

ACC:

FT ATTEMPTS

Season:

Career:

**ASSISTS** 

1 vs. Hampton (12/23/08) Season:

1 vs. Elon (12/22/07), vs. Hampton (12/23/08) Career:

ACC:

**TURNOVERS** 

1 vs. Radford (11/21/08), vs. Hampton (12/23/08) 1 vs. Radford (11/21/08), vs. Hampton (12/23/08) Season: Career:

ACC:

**BLOCKS** 

Season: Career:

ACC:

**STEALS** 

Season:

1 vs. Northwestern (11/27/07) Career:

ACC:

**MINUTES** Season:

5 vs. Radford (11/21/08) 5 vs. Radford (11/21/08) Career:

1 vs. Clemson (2/7/08), vs. UNC (1/15/09) ACC:

CAREER	STAT	ΓISΤ	ICS

Year	G-GS	Min-Avg.	FG-FGA	Pct.	3FG-3FGA	Pct.	FT-FTA	Pct.	Off-Def.	Reb-Avg.	PF-DQ	Ast	TO	Blk	Stl	Pts-Avg
2007-08	7-0	12-1.7	3-3	1.000	1-1	1.000	0-0	.000	1-2	3-0.4	3-0	1	0	0	1	7-1.0
ACC	1-0	1-1.0	0-0	.000	0-0	.000	0-0	.000	0-0	0-0.0	0-0	0	0	0	0	0-0.0
2008-09	5-0	14-2.8	0-3	.000	0-1	.000	0-0	.000	2-1	3-0.6	1-0	1	2	0	0	0-0.0
ACC	1-0	1-1.0	0-1	.000	0-1	.000	0-0	.000	0-0	0-0.0	0-0	0	0	0	0	0-0.0
CAREER	12-0	26-2.2	3-6	.500	1-2	.500	0-0	.000	3-3	6-0.5	4-0	2	2	0	1	7-0.6
ACC	2-0	2-1.0	0-1	.000	0-1	.000	0-0	.000	0-0	0-0.0	0-0	0	0	0	0	0-0.0



Senior • Center • 6-11 • 252 • Dugbe Ibadan, Nigeria • Montrose Christian School

#### 2008-09 SEASON:

- One of Virginia's tri-captains this season
- Had two points and two blocks vs. Hampton
- Had eight points, five rebounds, two blocks and two steals vs. Radford
- Had three points, six rebounds and two blocks vs. USF
- Had two points and one rebound in the exhibition vs. Shepherd

2008-09	GAM	E-BY-G/	AME:										
Opponent	GP-GS	FG-FGA	3FG-3FGA	FT-FTA	Off-Def	Total	Α	TO	Blk	Stl	PF	Min	Pts
VMI	DNP												
USF	1-0	1-1	0-0	1-2	3-3	6	0	1	2	1	1	15	3
Radford	2-1	3-5	0-0	2-2	2-3	5	0	0	2	2	3	24	8
Liberty	DNP												
at Syracuse	3-1	0-1	0-0	0-0	0-1	1	0	0	0	0	3	10	0
at Minnesota	DNP												
Longwood	DNP												
Auburn	DNP												
Hampton	4-1	1-3	0-0	0-0	0-1	1	1	0	2	0	0	5	2
at Georgia Tech	5-1	0-0	0-0	0-0	0-0	0	0	0	0	0	0	1	0
Xavier	6-1	0-0	0-0	0-0	0-0	0	0	1	0	0	1	2	0
Brown	DNP												
at Va. Tech	7-1	0-1	0-0	0-0	1-0	1	0	1	0	0	0	3	0
N.Carolina	DNP												
at Maryland	DNP												

#### SINGLE GAME BESTS

**POINTS** 

8 vs. Radford (11/21/08) Season: Career: 12 vs. Fordham (12/7/05) ACC: 6 on three occasions

**REBOUNDS** 

6 vs. USF (11/19/08) Season: Career: 11 vs. Maryland (2/6/07) ACC: 11 vs. Maryland (2/6/07)

**FG MADE** 

3 vs. Radford (11/21/08) Season:

4 vs. Fordham (12/7/05), vs. Albany (3/16/07) Career: ACC:

3 vs. Florida State (1/11/06)

**FG ATTEMPTS** 

5 vs. Radford (11/21/08) 8 vs. Albany (3/16/07) 5 vs. Florida State (1/11/06) Season: Career:

**3 PT FG MADE** 

Season: Career: ACC:

#### **3 PT FG ATTEMPTS**

Season: Career: ACC:

FT MADE

2 vs. Radford (11/21/08) Season: 4 on three occasions Career: ACC: 4 vs. Clemson (1/7/06)

**FT ATTEMPTS** 

2 vs. USF (11/19/08), vs. Radford (11/21/08) 6 vs. Fordham (12/7/05) Season: Career:

5 vs. Florida State (2/17/07)

**ASSISTS** 

1 vs. Hampton (12/23/08) Season: 1 on 14 occasions Career: ACC: 1 on eight occasions

**TURNOVERS** 

1 on three occasions Season:

4 at Virginia Tech (1/15/06) 4 at Virginia Tech (1/15/06) Career: ACC:

**BLOCKS** 

Season: 2 on three occasions 5 vs. Duke (3/11/05) Career: 5 vs. Duke (3/11/05) ACC:

**STEALS** 


2 vs. Radford (11/21/08) Season:

2 on four occasions Career: 2 vs. UNC (1/19/06), at FSU (2/18/06) ACC:

**MINUTES** 

24 vs. Radford (11/21/08) 33 vs. Clemson (1/7/06) 33 vs. Clemson (1/7/06) Season: Career: ACC:

CAREE	R STAT	ISTICS														
Year	G-GS	Min-Avg.	FG-FGA	Pct.	3FG-3FGA	Pct.	FT-FTA	Pct.	Off-Def.	Reb-Avg.	PF-DQ	Ast	TO	Blk	Stl	Pts-Avg
2004-05	21-2	120-5.7	4-10	.400	0-0	.000	4-7	.571	7-21	28-1.3	18-0	2	3	15	1	12-0.6
ACC	12-0	72-6.0	4-5	.800	0-0	.000	2-4	.500	4-12	16-1.3	14-0	2	2	8	1	10-0.8
2005-06	30-23	553-18.4	21-51	.412	0-0	.000	13-19	.684	36-70	106-3.5	88-7	4	38	37	10	55-1.8
ACC	16-16	290-18.1	9-26	.346	0-0	.000	6-9	.667	18-33	51-3.2	49-4	2	19	15	6	24-1.5
2006-07	28-11	391-14.0	18-35	.514	0-0	.000	24-39	.615	35-54	89-3.2	46-0	7	20	26	7	60-2.1
ACC	16-6	252-15.8	12-19	.632	0-0	.000	10-23	.435	27-30	<i>57-3.6</i>	29-0	4	10	14	2	34-2.1
2007-08	2-0	8-4.0	0-1	.000	0-0	.000	1-2	.500	2-1	3-1.5	2-0	0	2	0	0	1-0.5
ACC	0-0															
2008-09	7-1	60-8.6	5-11	.455	0-0	.000	3-4	.750	6-8	14-2.0	8-0	1	3	6	3	13-1.9
ACC	2-0	4-2.0	0-1	.000	0-0	.000	0-0	.000	1-0	1-0.5	0-0	0	1	0	0	0-0.0
CAREER	88-37	1132-12.9	48-108	.444	0-0	.000	45-71	.634	86-154	240-2.7	162-7	14	66	84	21	141-1.6
ACC	46-22	618-13.4	25-51	.490	0-0	.000	18-36	.500	50-75	125-2.7	92-4	8	32	37	9	68-1.5





#### Junior • Guard/Forward • 6-5 • 223 • Jos Plateau, Nigeria • Community Christian School

#### 2008-09 SEASON:

- Had two points, one rebound, one assist and one steal vs. Brown
- Had two points and two rebounds vs. Xavier
- Made season debut vs. Radford

**2008-09 GAME-BY-GAME:** 

FG-FGA

0-0

0-0

0-0

1-1

0-0

0-0

3FG-3FGA

0-0

0-0

0-0

0-0

0-0

0-0

FT-FTA

0-0

0-0

2-2

0-0

0-0

0-0

Off-Def

0-0

0-0

0-2

0-1

0-0

0-0

Total

0

0

2

1

0

0

0 0 0 0 0

0 0 0

1

0 0

0

0

0

0 0 0

0 0

GP-GS

DNP

DNP

1-0

2-0

DNP

DNP

DNP

DNP

DNP DNP

3-0

4-0

DNP

5-0

6-0

**Opponent** 

USF

Radford

Liberty

at Syracuse

Longwood

Auburn

Xavier

Brown

at Va. Tech

N. Carolina

at Maryland

Hampton

at Georgia Tech

at Minnesota

• Had three rebounds in the exhibition vs. Shepherd

	2	V:	/1	/2	100
POINTS					

SINGLE GAME BESTS

2 vs. Xavier (1/3/09), vs. Brown (1/6/09) 12 at Xavier (1/3/08) Season:

Career: 8 at Virginia Tech (2/10/07) ACC:

**REBOUNDS** 

2 vs. Xavier (1/3/09) Season:

6 at Virginia Tech (2/10/07) Career: ACC: 6 at Virginia Tech (2/10/07)

**FG MADE** 

ACC:

1 vs. Brown (1/6/09) Season:

3 at Virginia Tech (2/10/07), at Xavier (1/3/08) Career:

3 at Virginia Tech (2/10/07)

**FG ATTEMPTS** 

1 vs. Brown (1/6/09) 9 at Virginia Tech (2/10/07) Season: Career:

9 at Virginia Tech (2/10/07)

**3 PT FG MADE** 

Season: Career: ACC:

**3 PT FG ATTEMPTS** 

Season:

Career: 1 on five occasions ACC: 1 on three occasions

FT MADE

0

0

2

2

0

0

0+

6

2

0

2 vs. Xavier (1/3/09) Season: 6 at Xavier (1/3/08) Career:

ACC: 2 on four occasions

FT ATTEMPTS

2 vs. Xavier (1/3/09) Season: Career: 9 at Xavier (1/3/08) 2 on five occasions

**ASSISTS** 

1 vs. Xavier (1/3/09), vs. Brown (1/6/09) Season:

5 vs. Gonzaga (1/3/07) Career:

2 at Clemson (1/28/07), at Wake (3/3/07) ACC:

**TURNOVERS** 

1 at Maryland (1/20/09) Season:

Career:

2 on four occasions 2 vs. Maryland (1/16/07), at Duke (1/13/08) ACC:

**BLOCKS** 

Season:

Career: 1 vs. Longwood (2/13/07)

ACC:

**STEALS** 

1 vs. Brown (1/6/09) Season:

2 vs. Stanford (1/7/07), vs. Md. (1/16/07) Career: ACC:


2 vs. Maryland (1/16/07)

**MINUTES** 

9 vs. Xavier (1/3/09) 23 at Virginia Tech (2/10/07) Season: Career:

23 at Virginia Tech (2/10/07) ACC:

CAREE	R STAT	ISTICS														
Year	G-GS	Min-Avg.	FG-FGA	Pct.	3FG-3FGA	Pct.	FT-FTA	Pct.	Off-Def.	Reb-Avg.	PF-DQ	Ast	TO	Blk	Stl	Pts-Avg
2006-07	20-0	165-8.3	14-40	.350	0-3	.000	12-19	.632	7-25	32-1.6	24-0	13	8	1	8	40-2.0
ACC	13-0	107-8.2	8-25	.320	0-1	.000	5-5	1.000	5-16	21-1.6	17-0	6	4	0	5	21-1.6
2007-08	15-0	100-6.7	11-24	.458	0-2	.000	13-17	.765	4-16	20-1.3	6-0	5	6	0	3	35-2.3
ACC	9-0	68-7.6	7-15	.467	0-2	.000	5-6	.833	1-12	13-1.4	4-0	3	4	0	3	19-2.1
2008-09	6-0	22-3.7	1-1	1.000	0-0	.000	2-2	1.000	0-3	3-0.5	4-0	2	1	0	1	4-0.7
ACC	2-0	6-3.0	0-0	.000	0-0	.000	0-0	.000	0-0	0-0.0	2-0	0	1	0	0	0-0.0
CAREER	41-0	287-7.0	26-65	.400	0-5	.000	27-38	.711	11-44	55-1.3	34-0	20	15	1	12	79-1.9
ACC	24-0	181-75	15-40	375	0-3	000	10-11	909	6-28	34-14	23-0	9	9	Ω	8	40-17



# JAMIL TUCKER

**#12** 

Junior • Forward • 6-9 • 241 • Gary, Ind. • West Side H.S.

#### 2008-09 SEASON:

- Scored a career-high 21 points at Maryland
- Had 12 points, five rebounds and two blocks vs. North Carolina
- Had a career-high three blocks at Virginia Tech
- Had eight points and five rebounds vs. Brown
- Had 15 points (6-7 FG, 3-3 3FG) at Georgia Tech, including the 3-pointer that tied the game with 14.7 seconds remaining in regulation to force overtime
- Had 10 points and six rebounds vs. Hampton
- Made first start of the season vs. Longwood and had his first career double-double (11 points, career-high 10 rebounds) and a career-high three assists
- Had a team-high 12 points on a career-high four 3-pointers at Minnesota
- Had four points and a team-high six rebounds vs. Radford
- Had 15 points and a team-high seven rebounds vs. USF
- Scored 14 points vs. VMI

CARED CTATICTICS

• Had seven points in the exhibition vs. Shepherd

2008-09	GAM	E-BY-G/	AME:										
Opponent	GP-GS	FG-FGA	3FG-3FGA	FT-FTA	Off-Def	Total	Α	TO	Blk	Stl	PF	Min	Pts
VMI	1-0	6-8	0-1	2-4	0-3	3	0	2	1	0	2	17	14
USF	2-0	4-8	2-3	5-8	0-7	7	1	0	1	1	0	27	15
Radford	3-0	2-6	0-0	0-0	3-3	6	0	2	0	1	4	16	4
Liberty	4-0	0-0	0-0	0-0	1-0	1	0	1	0	0	0	6	0
at Syracuse	5-0	0-2	0-0	0-0	1-1	2	0	0	0	0	0	2	0
at Minnesota	6-0	4-8	4-8	0-0	1-3	4	0	1	0	2	3	22	12
Longwood	7-1	4-12	1-3	2-3	2-8	10	3	0	1	0	2	24	11
Auburn	8-2	0-2	0-1	0-0	0-1	1	0	0	1	0	2	9	0
Hampton	9-3	3-7	1-5	3-5	2-4	6	0	1	1	0	2	22	10
at Georgia Tech	10-3	6-7	3-3	0-0	0-6	6	2	2	0	0	4	24	15
Xavier	11-3	0-1	0-1	0-0	0-0	0	0	1	0	0	2	10	0
Brown	12-3	3-5	1-3	1-2	2-3	5	2	1	1	2	2	23	8
at Va. Tech	13-3	2-8	1-4	0-0	0-2	2	0	1	3	0	4	18	5
N.Carolina	14-3	5-13	0-4	2-2	2-3	5	1	0	2	1	2	26	12
at Maryland	15-3	7-12	4-6	3-3	2-1	3	0	1	1	1	1	26	21

#### SINGLE GAME BESTS

POINTS

Season: 21 at Maryland (1/20/09) Career: 21 at Maryland (1/20/09) ACC: 21 at Maryland (1/20/09)

**REBOUNDS** 

Season: 10 vs. Longwood (12/17/08)
Career: 10 vs. Longwood (12/17/08)
ACC: 9 at BC (1/13/07), at WF (2/9/08)

**FG MADE** 

 Season:
 7 at Maryland (1/20/09)

 Career:
 7 at Maryland (1/20/09)

 ACC:
 7 at Maryland (1/20/09)

**FG ATTEMPTS** 

Season: 13 vs. North Carolina (1/15/09)
Career: 13 vs. North Carolina (1/15/09)
ACC: 13 vs. North Carolina (1/15/09)

PT FG MADE

Season: 4 at Minn. (12/2/08), at Md. (1/20/09) Career: 4 at Minn. (12/2/08), at Md. (1/20/09)

ACC: 4 at Maryland (1/20/09)

**3 PT FG ATTEMPTS** 

Season: 8 at Minnesota (12/2/08) Career: 8 vs. ODU (3/24/08), at Minn. (12/2/08)

**ACC:** 7 at Wake Forest (2/9/08)

**FT MADE** 

Season: 5 vs. USF (11/19/08)

Career: 5 vs. Hampton (12/19/07), vs. USF (11/19/08) ACC: 5 vs. Hampton (12/19/07), vs. USF (11/19/08) 3 on three occasions

FT ATTEMPTS

Season: 8 vs. USF (11/19/08)
Career: 8 vs. USF (11/19/08)
ACC: 4 on three occasions

**ASSISTS** 

Season: 3 vs. Longwood (12/17/08)
Career: 3 vs. Longwood (12/17/08)
ACC: 2 on four occasions

**TURNOVERS** 

Season: 2 on three occasions
Career: 3 vs. Wake Forest (1/21/07)
ACC: 3 vs. Wake Forest (1/21/07)

**BLOCKS** 

Season: 3 at Virginia Tech (1/10/09) Career: 3 at Virginia Tech (1/10/09) ACC: 3 at Virginia Tech (1/10/09)

**STEALS** 

Season: 2 at Minn. (12/2/08), vs. Brown (1/6/09)

Career: 2 on three occasions ACC: 1 on seven occasions

**MINUTES** 

Season: 27 vs. USF (11/19/08)
Career: 30 at Wake Forest (2/9/08)
ACC: 30 at Wake Forest (2/9/08)

CAKEE	KSIAI	1211C2														
Year	G-GS	Min-Avg.	FG-FGA	Pct.	3FG-3FGA	Pct.	FT-FTA	Pct.	Off-Def.	Reb-Avg.	PF-DQ	Ast	TO	Blk	Stl	Pts-Avg
2006-07	29-0	291-10.0	32-73	.438	21-43	.488	15-27	.556	16-44	60-2.1	39-0	3	19	6	3	100-3.4
ACC	13-0	113-8.7	15-32	.469	11-19	.579	8-13	.615	7-20	27-2.1	20-0	0	9	0	1	49-3.8
2007-08	31-3	483-15.6	57-133	.429	31-84	.369	17-24	.708	19-84	103-3.3	62-0	17	21	12	7	162-5.2
ACC	16-2	256-16.0	<i>32-75</i>	.427	18-45	.400	9-14	.643	14-44	58-3.6	26-0	11	11	3	4	91-5.7
2008-09	15-3	272-18.1	46-99	.465	17-42	.405	18-27	.667	16-45	61-4.1	30-0	9	13	12	8	127-8.5
ACC	4-0	94-23.5	20-40	.500	8-17	.471	5-5	1.000	4-12	16-4.0	11-0	3	4	6	2	53-13.3
CAREER	75-6	1046-13.9	135-305	.443	69-169	.408	50-78	.641	51-173	224-3.0	131-0	29	53	30	18	389-5.2
ACC	33-2	463-14.0	67-147	.456	37-81	.457	22-32	.688	25-76	101-3.1	<i>57-0</i>	14	24	9	7	193-5.8



# GUNSI/(I



Freshman • Guard • 6-0 • 179 • Philadelphia, Pa. • The William Penn Charter School

#### 2008-09 SEASON:

- Has started the last 12 games
- Leads the team in 3-point field goals made (25) and assists (56)
- Had a career-high eight assists at Virginia Tech
- Scored 14 points vs. Brown
- Had eight points and six assists vs. Xavier
- Had nine points, a career-high six rebounds, and six assists at Ga. Tech
- Had 11 points, four assists and a career-high four steals vs. Hampton
- Had nine points and five assists (all in the second half) vs. Auburn
- Had 14 points, four rebounds and four assists vs. Longwood
- Had 10 points at Minnesota
- Had 14 points and four rebounds at Syracuse
- Scored a career-high 24 points (8-13 FG, 6-10 3FG) vs. Liberty in 1st career start
- Scored all 24 of his points vs. Liberty in the second half
- Had 11 points and five rebounds vs. Radford
- Had nine points, five rebounds and four assists vs. USF
- Had 11 points, six assists and four rebounds vs. VMI
- Had six assists and five rebounds in the exhibition vs. Shepherd

2008-09	GAM	E-BY-G/	AME:										
Opponent	GP-GS	FG-FGA	3FG-3FGA	FT-FTA	Off-Def	Total	Α	TO	Blk	Stl	PF	Min	Pts
VMI	1-0	4-9	1-2	2-5	0-4	4	6	3	1	2	4	31	11
USF	2-0	2-7	1-3	4-4	1-4	5	4	1	0	1	4	22	9
Radford	3-0	4-8	0-1	3-3	0-5	5	1	2	0	1	3	26	11
Liberty	4-1	8-13	6-10	2-3	0-2	2	4	5	0	2	0	31	24
at Syracuse	5-2	6-12	2-5	0-0	0-4	4	2	5	0	2	5	29	14
at Minnesota	6-3	4-8	2-5	0-0	1-0	1	2	5	0	0	3	27	10
Longwood	7-4	5-8	3-5	1-2	0-4	4	4	3	0	1	3	24	14
Auburn	8-5	4-14	1-8	0-0	0-1	1	5	1	0	1	3	26	9
Hampton	9-6	3-8	3-4	2-2	1-2	3	4	3	1	4	0	30	11
at Georgia Tech	10-7	3-10	3-9	0-0	1-5	6	6	3	0	1	3	39	9
Xavier	11-8	3-12	2-5	0-0	0-2	2	6	2	0	2	5	27	8
Brown	12-9	7-12	0-1	0-0	0-2	2	2	2	0	2	3	29	14
at Va. Tech	13-10	2-7	0-4	0-2	0-2	2	8	2	0	0	2	31	4
N.Carolina	14-11	1-8	1-6	0-0	1-1	2	1	4	0	0	3	26	3
at Maryland	15-12	0-4	0-3	0-0	0-0	0	1	3	0	0	3	19	0

#### SINGLE GAME BESTS

POINTS

Season: 24 vs. Liberty (11/25/08) Career: 24 vs. Liberty (11/25/08) 9 at Georgia Tech (12/28/08) ACC:

**REBOUNDS** 

6 at Georgia Tech (12/28/08) Season: 6 at Georgia Tech (12/28/08) Career: ACC: 6 at Georgia Tech (12/28/08)

**FG MADE** 

8 vs. Liberty (11/25/08) 8 vs. Liberty (11/25/08) Season: Career: ACC: 3 at Georgia Tech (12/28/08)

**FG ATTEMPTS** 

14 vs. Auburn (12/20/08) Season: 14 vs. Auburn (12/20/08) Career: ACC: 10 at Georgia Tech (12/28/08)

**3 PT FG MADE** 

6 vs. Liberty (11/25/08) 6 vs. Liberty (11/25/08) Season: Career: 3 at Georgia Tech (12/28/08) ACC:

3 PT FG ATTEMPTS

10 vs. Liberty (11/25/08) 10 vs. Liberty (11/25/08) Season: Career: 9 at Georgia Tech (12/28/08) ACC:

FT MADE

4 vs. USF (11/19/08) Season: 4 vs. USF (11/19/08) Career: ACC:

FT ATTEMPTS

5 vs. VMI (11/16/08) Season: Career: 5 vs. VMI (11/16/08) 2 at Virginia Tech (1/10/09)

**ASSISTS** 

8 at Virginia Tech (1/10/09) Season: 8 at Virginia Tech (1/10/09) Career: ACC: 8 at Virginia Tech (1/10/09)

**TURNOVERS** 

Season: 5 on three occasions 5 on three occasions Career:

4 vs. North Carolina (1/15/09) ACC:

**BLOCKS** 

1 vs. VMI (11/16/08), vs. Hampton (12/23/08) Season:

Career: 1 on three occasions

ACC:

**STEALS** Season: 4 vs. Hampton (12/23/08) 4 vs. Hampton (12/23/08) Career:

1 at Georgia Tech (12/28/08)

**MINUTES** 

ACC:

39 at Georgia Tech (12/28/08) 39 at Georgia Tech (12/28/08) 39 at Georgia Tech (12/28/08) Season: Career: ACC:

CAREE	R STAT	ISTICS														
Year	G-GS	Min-Avg.	FG-FGA	Pct.	3FG-3FGA	Pct.	FT-FTA	Pct.	Off-Def.	Reb-Avg.	PF-DQ	Ast	TO	Blk	Stl	Pts-Avg
2007-08	8-0	62-7.8	3-12	.250	1-7	.143	0-2	.000	3-6	9-1.1	8-0	15	9	1	3	7-0.9
ACC	0-0															
2008-09	15-12	417-27.8	56-140	.400	25-71	.352	14-21	.667	5-38	43-2.9	44-2	56	44	2	19	151-10.1
ACC	4-4	115-28.8	6-29	.207	4-22	.182	0-2	.000	2-8	10-2.5	11-0	16	12	0	1	16-4.0
CAREER	23-12	479-20.8	59-152	.388	26-78	.333	14-23	.609	8-44	52-2.3	52-2	71	53	3	22	158-6.9
ACC	4-4	115-28.8	6-29	207	4-22	182	0-2	000	2-8	10-2 5	11-0	16	12	0	1	16-40



#### VIRGINIA TEAM AND INDIVIDUAL HIGHS FOR THE 2008-09 SEASON:

		AND INDIVIDUAL!			O O DERIOUII
TEAM			INDIVIDUAL		
Points:	107	vs. VMI (107-97)	Points:	28	Sylven Landesberg vs. VMI
FG Att:	82	vs. UNC (25-82)	FG Att:	18	Sylven Landesberg at Georgia Tech
FG Made:	43	vs. VMI (43-79)	FG Made:	10	Sylven Landesberg vs. VMI
FG %:	54.4	vs. VMI (43-79)	FG % <sup>(1)</sup> :	85.7	Jamil Tucker (6-7) at Georgia Tech
3-FG Att:	32	vs. Liberty (13-32)	3-FG Att:	10	Sammy Zeglinski (6-10) vs. Liberty
3-FG Made:	13	vs. Liberty (13-32)	3-FG Made:	6	Sammy Zeglinski (6-10) vs. Liberty
3-FG %:	41.2	at Virginia Tech (7-17)	3-FG % <sup>(2)</sup> :	100.0	Jamil Tucker (3-3) at Georgia Tech
FT Att:	28	vs. VMI (18-28)	FT Att:	14	Sylven Landesberg (10-14) vs. Auburn
		vs. USF (18-28)			, , ,
FT Made:	19	vs. Radford (19-24)	FT Made:	10	Sylven Landesberg (10-14) vs. Auburn
		, ,			Sylven Landesberg (10-11) vs. Xavier
					Mike Scott (10-10) at Maryland
FT%:	85.7	at Maryland (18-21)	FT% <sup>(1)</sup> :	100.0	Mike Scott (10-10) at Maryland
Rebounds:	50	vs.VMI, vs. UNC	Rebounds:	18	Mike Scott vs. VMI
Assists:	24	vs.VMI	Assists:	8	Sylven Landesberg vs. VMI
, 15515151		V3. VIVII	7 15515151	Ū	Sammy Zeglinski at Virginia Tech
Turnovers:	20	vs.VMI	Turnovers:	6	Sylven Landesberg vs. Longwood
Tarriovers.	20	V3. VIVII	rarriovers.	O	Sylven Landesberg at Virginia Tech
Blocks:	10	vs. Hampton, at VT	Blocks:	4	Assane Sene vs. Auburn
DIOCKS.	10	vs. Hampton, at vi	DIOCKS.	7	Assane Sene at Virginia Tech
Steals:	12	vs.VMI	Steals:	4	Calvin Baker vs. VMI, at Syracuse
Fouls:	28		Jicais.	7	Sammy Zeglinski vs. Hampton
i ouis.	20	at Georgia Tech			sammy Zegiinski vs. Hampton

#### **OPPONENT TEAM AND INDIVIDUAL HIGHS FOR THE 2008-09 SEASON:**

TEAM			INDIVIDUAL		JOG OF SERISOITI
Points:	97	VMI (107-97)	Points:	31	Chavis Holmes, VMI
FG Att:	79	VMI (37-79)	FG Att:	23	Dominique Jones (10-23), USF
FG Made:	37	VMI (37-79)	FG Made:	11	Chavis Holmes (11-20), VMI
FG %:	56.6	Liberty (30-53)	FG % <sup>(1)</sup> :	83.3	Colton Iverson (5-6), at Minnesota
3-FG Att:	31	VMI (9-31)	3-FG Att:	10	Tay Waller (2-10), Auburn
					Lewis Clinch (3-10), at Georgia Tech
3-FG Made:	13	Liberty (13-26)	3-FG Made:	6	Kyle Ohman (6-8), Liberty
3-FG %:	50.0	Liberty (13-26)	3-FG % <sup>(2)</sup> :	100.0	Ty Lawson (3-3), North Carolina
FT Att:	38	at Syracuse (27-38)	FT Att:	17	Tyler Hansbrough (15-17), North Carolina
FT Made:	27	at Syracuse (27-38)	FT Made:	15	Tyler Hansbrough (15-17), North Carolina
FT%:	93.3	VMÍ (14-15)	FT% <sup>(1)</sup> :	100.0	
Rebounds:	50	at Georgia Tech	Rebounds:	13	Korvotney Barber, Auburn
Assists:	21	Liberty, UNC	Assists:	11	Eric Hayes, at Maryland
Turnovers:	19	VMI	Turnovers:	7	Iman Shumpert, at Georgia Tech
Blocks:	10	Radford, UNC	Blocks:	6	Eric Hall, Radford
Steals:	15	VMI	Steals:	5	Al Nolen, at Minnesota
Fouls:	28	VMI			

#### **VIRGINIA AND OPPONENT TEAM LOWS FOR THE 2008-09 SEASON:**

VIRGINIA			<b>OPPONENT</b>		
Points:	56	at Minnesota (56-66) vs. Auburn (56-58)	Points:	48	Hampton (74-48)
FG Att:	49	vs. Auburn (18-49)	FG Att:	45	at Syracuse (21-45)
FG Made:	16	at Minnesota (16-51)	FG Made:	18	Brown (18-51)
FG%	30.5	vs. N.Carolina (25-82)	FG %:	28.8	Hampton (19-66)
3-FG Att:	9	vs. Radford (1-9)	3-FG Att:	10	at Virginia Tech (5-10), at Maryland (5-10)
3-FG Made:	1	vs. Radford (1-9)	3-FG Made:	4	Radford (4-12)
					at Syracuse (4-13)
3-FG %	11.1	vs. Radford (1-9)	3-FG %:	22.2	Auburn (6-27)
FT Att:	9	vs. North Carolina (7-9)	FT Att:	9	Brown (7-9)
FT Made:	7	vs. North Carolina (7-9)	FT Made:	5	Hampton (5-12)
FT%:	61.9	vs. Brown (13-21)	FT%:	41.7	Hampton (5-12)
Rebounds:	30	vs. Auburn	Rebounds:	23	Liberty, Longwood
Assists:	4	vs. Radford	Assists:	7	Radford
Turnovers:	7	vs. Brown	Turnovers:	9	North Carolina
Blocks:	1	vs. Liberty	Blocks:	0	Liberty
Steals:	2	vs. Longwood, at Ga. Tech	Steals:	2	USF ´
Fouls:	12	vs. Hampton	Fouls:	9	North Carolina
		·			



#### THE CAVALIERS' RECORD IN 2008-09 WHEN UVa:

leads at halftime5-1
trails at halftime1-7
tied at halftime1-0
goes into overtime1-0
leads by 10 or more points5-1
trails by 10 or more points
shoots 50% or better2-1
shoots less than 50%5-7
shoots less than 45%4-5
shoots less than 40%1-4
opponent shoots 50% or better0-2
opponent shoots less than 50%
opponent shoots less than 45%5-5
opponent shoots less than 40%4-1
has higher FG% than opponent5-2
has lower FG% than opponent2-6
has same FG% as opponent0-0
outrebounds its opponent5-6
is outrebounded by opponent1-2
has same rebounds as opponent1-0
has more offensive rebounds than opponent5-5
has fewer offensive rebounds than opponent2-3
has same offensive rebounds as opponent0-0
has fewer turnovers than opponent4-1
has more turnovers than opponent3-6
has same turnovers as opponent0-1
has fewer than 10 turnovers1-0
opponent has fewer than 10 turnovers0-1
shoots more FTs than opponent5-2
shoots fewer FTs than opponent2-6
shoots the same FTs as opponent0-0
has game decided by 10 points or less4-6
has game decided by 5 points or less3-4
scores <60 points0-2
scores 60-69 points1-1
scores 70-79 points3-4
scores 80-89 points1-1
scores 90+ points2-0
allows <60 points2-1
allows 60-69 points2-1
allows 70-79 points1-2
allows 80-89 points1-4
allows 90+ points1-0
wins the tip7-1
loses the tip

#### **VIRGINIA IN ITS 7 WINS:**

UVa's FG percentage	45.2 (212-469)
UVa's FT percentage	71.9 (120-167)
UVa's 3FG percentage	28.6 (34-119)
UVa's offensive rebounds /game	15.7 (110)
UVa's rebounds/game	44.4 (311)
UVa's rebound margin/game	+8.3 (44.4-36.1)
UVa's assists/game	13.4 (94)
UVa's turnovers/game	13.4 (94)
UVa's points/game	82.6 (578)
Opponent's FG percentage	40.4 (186-460)
Opponent's points./game	68.7 (481)
Opponent's turnovers/game	14.9 (104)
Opponent's FT attempts/game	16.7 (117)

#### **VIRGINIA IN ITS 8 LOSSES:**

UVa's FG percentage40.0 (193-482)
UVa's FT percentage77.2 (112-145)
UVa's 3FG percentage30.7 (50-163)
UVa's offensive rebounds / game12.4 (99)
UVa's rebounds/game37.2 (298)
UVa's rebound margin/game+2.2 (37.2-35.0)
UVa's assists/game12.8 (102)
UVa's turnovers/game14.4 (115)
UVa's points/game68.5 (548)
Opponent's FG percentage45.1 (208-461)
Opponent's points./game76.5 (612)
Opponent's turnovers/game11.6 (93)
Opponent's FT attempts/game24.5 (196)



#### **VIRGINIA'S LEADING PERFORMERS IN 2008-09...**

OPPONENT VMI USF Radford Liberty at Syracuse at Minnesota Longwood Auburn Hampton at Georgia Tech Xavier Brown at Virginia Tech	SCORE 107-97 77-75 68-66 82-86 70-73 56-66 90-61 56-58 74-48 88-84 (ot) 70-84 74-50 75-78 61-83	POINTS Landesberg (28) Landesberg (21) Landesberg (22) Zeglinski (24) Landesberg (16) Tucker (12) Landesberg (20) Landesberg (22) Scott (17) Landesberg (26) Landesberg (25) Scott (15) Landesberg (20) Tucker (12)	REBOUNDS Scott (18) Tucker (7) Tucker (6) Scott (17) Scott (10) Landesberg (6), Scott (6) Tucker (10) Sene (9) Scott (15) Scott (10) Sene (11) Scott (10) Sene (8), Landesberg (8) Sene (10)	ASSISTS Landesberg (8) Zeglinski (4) Four players (1) Baker (5) Scott (4) Five Players (2) Zeglinski (4) Zeglinski (5) Zeglinski (4) Zeglinski (6) Zeglinski (6) Baker (3) Zeglinski (8) Farrakhan (4)
at Virginia Tech	75-78	Landesberg (20)	Sene (8), Landesberg (8)	Zeglinski (8)
North Carolina	61-83	Tucker (12)	Sene (10)	Farrakhan (4)
at Maryland	78-84	Tucker (21)	Landesberg (11)	Landesberg (3), Baker (3)

#### **ADDITIONAL TEAM INFORMATION...**

Landesberg (9), Tucker (3), Scott (2), Zeglinski (1) Led in scoring: Scott (7), Sene (4), Landesberg (3), Tucker (3) Led in rebounding:

Led in assists: Zeglinski (9), Baker (5), Landesberg (3), Scott (3), Farrakhan (2), Diane (1)

20-point or more games (11): Landesberg (8), Scott (1), Tucker (1), Zeglinski (1)

Double figure scoring (51): Landesberg (11), Scott (10), Tucker (8), Žeglinski (8), Baker (6), Farrakhan (4), Diane (2), Jones (1),

Meyinsse (1)

Double figure rebounds (11): Scott (7), Sene (2), Landesberg (1), Tucker (1)

Double-doubles (7): Scott (6), Tucker (1)

Largest halftime lead: 15 vs. Longwood, Dec. 17 (42-27) Largest halftime deficit: 16 vs. Xavier, Jan. 3 (26-42)

Largest halftime deficit overcome in a victory:

Largest halftime lead surrendered

in a loss: 11 at Syracuse, Nov. 28 (40-29)

Largest deficit overcome in a

victory:

Largest lead surrendered in a

loss:

13 at Syracuse, Nov. 28 (UVa led 40-27 @ 0:30 1st half) Largest deficit at any time: 28 vs. Xavier, Jan. 3 (XU led 60-32 @ 13:00 2nd half) Largest lead at any time: 29 vs. Longwood, Dec. 17 (UVa led 90-61 @ 0:31 2nd half)

2 vs. Radford, Nov. 21 (27-29)

8 vs. USF, Nov. 19 (USF led 10-2 @ 14:59 1st half)

Most consecutive points scored: 16 vs. Longwood Most consecutive points allowed: 19 by Xavier

#### The Automated ScoreBook Virginia Season Schedule/Results & Leaders (as of Jan 20, 2009) All games

RECORD:	OVERALL	HOME	AWAY	NEUTRAL
ALL GAMES	7-8	6-4	1-4	0-0
CONFERENCE	1-3	0-1	1-2	0-0
NON-CONFERENCE	6-5	6-3	0-2	0-0

Date	Opponent		Score		Att.	High Points	High Rebounds
11/16/08	VMI	W	107-97		9955	(28)Sylven Landesberg	(18)Mike Scott
11/19/08	USF	W	77-75		8810	(21)Sylven Landesberg	(7)Jamil Tucker
11/21/08	RADFORD	W	68-66		10311	(22)Sylven Landesberg	(6)Jamil Tucker
11/25/08	LIBERTY		82-86	L	9263	(24)Sammy Zeglinski	(17)Mike Scott
11/28/08	at Syracuse		70-73	L	22096	(16)Sylven Landesberg	(10)Mike Scott
12/02/08	at Minnesota		56-66	L	12424	(12)Jamil Tucker	(6)Sylven Landesberg
							(6)Mike Scott
12/17/08	LONGWOOD	W	90-61		8543	(20)Sylven Landesberg	(10)Jamil Tucker
12/20/08	AUBURN		56-58	L	11070	(22)Sylven Landesberg	(9)Assane Sene
12/23/08	HAMPTON	W	74-48		9158	(17)Mike Scott	(15)Mike Scott
12/28/08	*at Georgia Tech	WOT	88-84		7230	(26)Sylven Landesberg	(10)Mike Scott
01/03/09	XAVIER		70-84	L	10174	(25)Sylven Landesberg	(11)Assane Sene
01/06/09	BROWN	W	74-50		8357	(15)Mike Scott	(10)Mike Scott
01/10/09	*at Virginia Tech		75-78	L	9847	(20)Sylven Landesberg	(8)Sylven Landesberg
							(8)Assane Sene
01/15/09	*NORTH CAROLINA		61-83	L	13811	(12)Jamil Tucker	(10)Assane Sene
01/20/09	*at Maryland		78-84	L	16205	(21)Jamil Tucker	(11)Sylven Landesberg

#### \* - Conference game

Attendance Summary	Games	Attend	Avg/Game
Home	10	99452	9945
Away	5	67802	13560
Neutral	0	0	0
Total	15	167254	11150

#### The Automated ScoreBook Virginia Game-by-Game Points-Rebounds-Assists (as of Jan 20, 2009) All games

				02	04	05	12	13	15	21
Opponent	Date	Score	F <i>F</i>	ARRAKHAN,	BAKER,CALV	SENE, ASSAN	TUCKER,JAM	ZEGLINSKI,	LANDESBERG	SOROYE,TUN
VMI	11/16/08		W	2-0-0	4-5-7	DNP	14-3-0	11-4-6	28-8-8	DNP
USF	11/19/08	77-75	W	0-0-0	3-1-2	DNP	15-7-1	9-5-4	21-4-0	3-6-0
RADFORD	11/21/08	68-66	W	0-1-0	9-0-1	DNP	4-6-0	11-5-1	22-4-0	8-5-0
LIBERTY	11/25/08	82-86	L	5-0-1	15-3-5	DNP	0-1-0	24-2-4	17-9-2	DNP
at Syracuse	11/28/08	70-73	L	2-0-0	14-3-3	1-1-1	0-2-0	14-4-2	16-3-3	0-1-0
at Minnesota	12/02/08	56-66	L	4-2-2	9-2-2	2-4-0	12-4-0	10-1-2	10-6-2	DNP
LONGWOOD	12/17/08	90-61	W	5-0-0	14-6-3	6-5-1	11-10-3	14-4-4	20-9-1	DNP
AUBURN	12/20/08	56-58	L	DNP	9-4-4	2-9-2	0-1-0	9-1-5	22-6-1	DNP
HAMPTON	12/23/08	74-48	W	10-1-2	5-3-3	2-6-0	10-6-0	11-3-4	9-3-3	2-1-1
at Georgia Tech	12/28/08	88-84	WO	12-1-1	13-5-0	2-1-0	15-6-2	9-6-6	26-6-5	0-0-0
XAVIER	01/03/09	70-84	L	5-1-0	0-1-0	6-11-1	0-0-0	8-2-6	25-7-4	0-0-0
BROWN	01/06/09	74-50	W	9-1-1	0-2-3	6-3-1	8-5-2	14-2-2	4-5-0	DNP
at Virginia Tech	01/10/09	75-78	L	17-0-0	3-1-2	6-8-0	5-2-0	4-2-8	20-8-5	0-1-0
NORTH CAROLINA	01/15/09	61-83	L	10-1-4	11-1-2	2-10-0	12-5-1	3-2-1	2-4-1	DNP
at Maryland	01/20/09	78-84	L	2-1-1	16-0-3	4-7-0	21-3-0	0-0-1	7-11-3	DNP
				22	23	24	25	32	45	55
Opponent	Date	Score		HERRILL,W	JONES, JEFF	DIANE,MAMA	BRANDENBU	SCOTT,MIKE	TAT,SOLOMO	MEYINSSE,J
VMI	11/16/08	107-97	W	HERRILL,W DNP	JONES,JEFF 8-3-2	DIANE,MAMA 14-7-1	<b>BRANDENBU</b> DNP	<b>SCOTT,MIKE</b> 26-18-0	TAT,SOLOMO DNP	MEYINSSE,J DNP
VMI USF	11/16/08 11/19/08	107-97 77-75	W W	HERRILL,W DNP DNP	<b>JONES,JEFF</b> 8-3-2 3-0-1	<b>DIANE,MAMA</b> 14-7-1 13-3-1	BRANDENBU DNP DNP	26-18-0 10-6-1	TAT,SOLOMO DNP DNP	MEYINSSE,J DNP 0-0-0
VMI USF RADFORD	11/16/08 11/19/08 11/21/08	107-97 77-75 68-66	W W W	DNP DNP DNP 0-3-0	3-0-1 6-2-0	14-7-1 13-3-1 3-5-1	DNP DNP DNP 0-1-0	26-18-0 10-6-1 5-5-1	DNP DNP DNP 0-0-0	MEYINSSE,J DNP 0-0-0 0-0-0
VMI USF RADFORD LIBERTY	11/16/08 11/19/08 11/21/08 11/25/08	107-97 77-75 68-66 82-86	W W W	DNP DNP DNP 0-3-0 DNP	3-0-1 6-2-0 10-1-3	14-7-1 13-3-1 3-5-1 0-2-2	DNP DNP 0-1-0 DNP	26-18-0 10-6-1 5-5-1 9-17-1	DNP DNP 0-0-0 0-0-0	DNP 0-0-0 0-0-0 2-1-0
VMI USF RADFORD LIBERTY at Syracuse	11/16/08 11/19/08 11/21/08 11/25/08 11/28/08	107-97 77-75 68-66 82-86 70-73	W W W	DNP DNP 0-3-0 DNP DNP	8-3-2 3-0-1 6-2-0 10-1-3 3-2-1	14-7-1 13-3-1 3-5-1 0-2-2 0-2-0	DNP DNP 0-1-0 DNP DNP	26-18-0 10-6-1 5-5-1 9-17-1 10-10-4	DNP DNP 0-0-0 0-0-0 DNP	DNP 0-0-0 0-0-0 2-1-0 10-8-0
VMI USF RADFORD LIBERTY at Syracuse at Minnesota	11/16/08 11/19/08 11/21/08 11/25/08 11/28/08 12/02/08	107-97 77-75 68-66 82-86 70-73 56-66	W W W L L	DNP DNP 0-3-0 DNP DNP DNP DNP DNP	8-3-2 3-0-1 6-2-0 10-1-3 3-2-1 DNP	14-7-1 13-3-1 3-5-1 0-2-2 0-2-0 4-1-1	DNP DNP 0-1-0 DNP DNP DNP DNP DNP	26-18-0 10-6-1 5-5-1 9-17-1 10-10-4 0-6-2	DNP DNP 0-0-0 0-0-0 DNP DNP	DNP 0-0-0 0-0-0 2-1-0 10-8-0 5-5-0
VMI USF RADFORD LIBERTY at Syracuse at Minnesota LONGWOOD	11/16/08 11/19/08 11/21/08 11/25/08 11/28/08 12/02/08 12/17/08	107-97 77-75 68-66 82-86 70-73 56-66 90-61	W W W L	DNP DNP 0-3-0 DNP DNP DNP DNP DNP DNP 0-0-0-0	8-3-2 3-0-1 6-2-0 10-1-3 3-2-1 DNP 7-3-0	14-7-1 13-3-1 3-5-1 0-2-2 0-2-0 4-1-1 3-1-0	DNP DNP 0-1-0 DNP DNP DNP DNP DNP 2-1-0	26-18-0 10-6-1 5-5-1 9-17-1 10-10-4 0-6-2 8-6-0	DNP DNP 0-0-0 0-0-0 DNP DNP DNP DNP DNP	DNP 0-0-0 0-0-0 2-1-0 10-8-0 5-5-0 0-1-0
VMI USF RADFORD LIBERTY at Syracuse at Minnesota LONGWOOD AUBURN	11/16/08 11/19/08 11/21/08 11/25/08 11/28/08 12/02/08 12/17/08 12/20/08	107-97 77-75 68-66 82-86 70-73 56-66 90-61 56-58	W W L L L	DNP DNP 0-3-0 DNP DNP DNP DNP DNP DNP DNP 0-0-0	8-3-2 3-0-1 6-2-0 10-1-3 3-2-1 DNP 7-3-0 5-1-1	14-7-1 13-3-1 3-5-1 0-2-2 0-2-0 4-1-1 3-1-0 0-0-0	DNP DNP 0-1-0 DNP DNP DNP DNP DNP DNP DNP 2-1-0 DNP	26-18-0 10-6-1 5-5-1 9-17-1 10-10-4 0-6-2 8-6-0 9-3-0	DNP DNP 0-0-0 0-0-0 DNP DNP DNP DNP DNP DNP	DNP 0-0-0 0-0-0 2-1-0 10-8-0 5-5-0 0-1-0 0-1-0
VMI USF RADFORD LIBERTY at Syracuse at Minnesota LONGWOOD AUBURN HAMPTON	11/16/08 11/19/08 11/21/08 11/25/08 11/28/08 12/02/08 12/17/08 12/20/08 12/23/08	107-97 77-75 68-66 82-86 70-73 56-66 90-61 56-58 74-48	W W L L W L	DNP O-3-0 DNP DNP DNP DNP DNP DNP O-0-0 DNP	8-3-2 3-0-1 6-2-0 10-1-3 3-2-1 DNP 7-3-0 5-1-1 2-1-1	14-7-1 13-3-1 3-5-1 0-2-2 0-2-0 4-1-1 3-1-0 0-0-0 4-3-0	DNP DNP O-1-0 DNP DNP DNP DNP DNP DNP 2-1-0 DNP 2-2-0	26-18-0 10-6-1 5-5-1 9-17-1 10-10-4 0-6-2 8-6-0 9-3-0 17-15-1	DNP DNP 0-0-0 DNP DNP DNP DNP DNP DNP DNP DNP	DNP 0-0-0 0-0-0 2-1-0 10-8-0 5-5-0 0-1-0 0-1-0 0-0-0
VMI USF RADFORD LIBERTY at Syracuse at Minnesota LONGWOOD AUBURN HAMPTON at Georgia Tech	11/16/08 11/19/08 11/21/08 11/25/08 11/25/08 11/28/08 12/02/08 12/17/08 12/20/08 12/23/08 12/28/08	107-97 77-75 68-66 82-86 70-73 56-66 90-61 56-58 74-48 88-84	W W L L W L	DNP O-3-0 DNP DNP DNP DNP DNP O-0-0 DNP O-0-1 DNP	8-3-2 3-0-1 6-2-0 10-1-3 3-2-1 DNP 7-3-0 5-1-1 2-1-1 0-0-0	14-7-1 13-3-1 3-5-1 0-2-2 0-2-0 4-1-1 3-1-0 0-0-0 4-3-0 0-1-1	DNP DNP O-1-0 DNP DNP DNP DNP DNP 2-1-0 DNP 2-2-0 DNP	26-18-0 10-6-1 5-5-1 9-17-1 10-10-4 0-6-2 8-6-0 9-3-0 17-15-1 11-10-1	DNP DNP 0-0-0 DNP	DNP 0-0-0 0-0-0 2-1-0 10-8-0 5-5-0 0-1-0 0-1-0 0-0-0 0-2-0
VMI USF RADFORD LIBERTY at Syracuse at Minnesota LONGWOOD AUBURN HAMPTON at Georgia Tech XAVIER	11/16/08 11/19/08 11/21/08 11/25/08 11/25/08 11/28/08 12/02/08 12/17/08 12/20/08 12/23/08 12/28/08 01/03/09	107-97 77-75 68-66 82-86 70-73 56-66 90-61 56-58 74-48 88-84 70-84	W W L L W L	DNP DNP O-3-0 DNP DNP DNP DNP O-0-0 DNP O-0-1 DNP DNP	8-3-2 3-0-1 6-2-0 10-1-3 3-2-1 DNP 7-3-0 5-1-1 2-1-1 0-0-0 1-0-0	14-7-1 13-3-1 3-5-1 0-2-2 0-2-0 4-1-1 3-1-0 0-0-0 4-3-0 0-1-1 7-2-0	DNP DNP O-1-0 DNP DNP DNP DNP 2-1-0 DNP 2-2-0 DNP DNP	26-18-0 10-6-1 5-5-1 9-17-1 10-10-4 0-6-2 8-6-0 9-3-0 17-15-1 11-10-1 16-5-0	DNP DNP 0-0-0 DNP	MEYINSSE,J  DNP  0-0-0  0-0-0  2-1-0  10-8-0  5-5-0  0-1-0  0-1-0  0-0-0  0-2-0  0-0-0
VMI USF RADFORD LIBERTY at Syracuse at Minnesota LONGWOOD AUBURN HAMPTON at Georgia Tech XAVIER BROWN	11/16/08 11/19/08 11/21/08 11/25/08 11/28/08 12/02/08 12/17/08 12/20/08 12/23/08 12/28/08 01/03/09 01/06/09	107-97 77-75 68-66 82-86 70-73 56-66 90-61 56-58 74-48 88-84 70-84 74-50	W W L L W L W W WO	DNP DNP O-3-0 DNP DNP DNP O-0-0 DNP O-0-1 DNP DNP DNP	8-3-2 3-0-1 6-2-0 10-1-3 3-2-1 DNP 7-3-0 5-1-1 2-1-1 0-0-0 1-0-0 3-3-0	14-7-1 13-3-1 3-5-1 0-2-2 0-2-0 4-1-1 3-1-0 0-0-0 4-3-0 0-1-1 7-2-0 7-1-1	DNP DNP O-1-0 DNP DNP DNP DNP 2-1-0 DNP 2-2-0 DNP DNP DNP 2-2-0 DNP DNP DNP	26-18-0 10-6-1 5-5-1 9-17-1 10-10-4 0-6-2 8-6-0 9-3-0 17-15-1 11-10-1 16-5-0 15-10-0	DNP DNP 0-0-0 DNP	MEYINSSE,J  DNP  0-0-0  0-0-0  2-1-0  10-8-0  5-5-0  0-1-0  0-1-0  0-2-0  0-0-0  4-3-1
VMI USF RADFORD LIBERTY at Syracuse at Minnesota LONGWOOD AUBURN HAMPTON at Georgia Tech XAVIER BROWN at Virginia Tech	11/16/08 11/19/08 11/21/08 11/25/08 11/25/08 12/02/08 12/17/08 12/20/08 12/23/08 12/28/08 01/03/09 01/06/09 01/10/09	107-97 77-75 68-66 82-86 70-73 56-66 90-61 56-58 74-48 88-84 70-84 74-50 75-78	W W L L W W L	DNP DNP O-3-0 DNP DNP DNP O-0-0 DNP O-0-1 DNP DNP DNP DNP	8-3-2 3-0-1 6-2-0 10-1-3 3-2-1 DNP 7-3-0 5-1-1 2-1-1 0-0-0 1-0-0 3-3-0 DNP	14-7-1 13-3-1 3-5-1 0-2-2 0-2-0 4-1-1 3-1-0 0-0-0 4-3-0 0-1-1 7-2-0 7-1-1 4-2-0	DNP DNP O-1-0 DNP DNP DNP 2-1-0 DNP 2-2-0 DNP DNP DNP 2-1-0 DNP DNP	26-18-0 10-6-1 5-5-1 9-17-1 10-10-4 0-6-2 8-6-0 9-3-0 17-15-1 11-10-1 16-5-0 15-10-0 16-6-0	DNP DNP 0-0-0 DNP	MEYINSSE,J  DNP  0-0-0  0-0-0  2-1-0  10-8-0  5-5-0  0-1-0  0-1-0  0-0-0  0-2-0  0-0-0  4-3-1  0-0-0
VMI USF RADFORD LIBERTY at Syracuse at Minnesota LONGWOOD AUBURN HAMPTON at Georgia Tech XAVIER BROWN	11/16/08 11/19/08 11/21/08 11/25/08 11/28/08 12/02/08 12/17/08 12/20/08 12/23/08 12/28/08 01/03/09 01/06/09	107-97 77-75 68-66 82-86 70-73 56-66 90-61 56-58 74-48 88-84 70-84 74-50	W W L L W W L W W W W W W W W W W W W W	DNP DNP O-3-0 DNP DNP DNP O-0-0 DNP O-0-1 DNP DNP DNP	8-3-2 3-0-1 6-2-0 10-1-3 3-2-1 DNP 7-3-0 5-1-1 2-1-1 0-0-0 1-0-0 3-3-0	14-7-1 13-3-1 3-5-1 0-2-2 0-2-0 4-1-1 3-1-0 0-0-0 4-3-0 0-1-1 7-2-0 7-1-1	DNP DNP O-1-0 DNP DNP DNP DNP 2-1-0 DNP 2-2-0 DNP DNP DNP 2-2-0 DNP DNP DNP	26-18-0 10-6-1 5-5-1 9-17-1 10-10-4 0-6-2 8-6-0 9-3-0 17-15-1 11-10-1 16-5-0 15-10-0	DNP DNP 0-0-0 DNP	MEYINSSE,J  DNP  0-0-0  0-0-0  2-1-0  10-8-0  5-5-0  0-1-0  0-1-0  0-2-0  0-0-0  4-3-1

The Automated ScoreBook Virginia Team Game-by-Game Comparison (as of Jan 20, 2009) All games

Opponent	1st	2nd	Score	Mar	Total FG	FG Pct	3-Pointers	3FG Pct	Free Throws	FT Pct	Rebo	unds	Assist	T/Over	Block	Steal	Fouls
VMI	51/45	56/52	107-97	+10	43-79/37-79	.544/.468	3-16/9-31	.188/.290	18-28/14-15	.643/.933	50/35	+15	24/17	20/19	4/3	12/15	14/28
USF	34/34	43/41	77-75	+2	27-67/32-65	.403/.492	5-19/5-15	.263/.333	18-28/6-12	.643/.500	39/39	-	10/13	10/14	3/4	8/2	15/19
RADFORD	27/29	41/37	68-66	+2	24-65/24-62	.369/.387	1-9/4-12	.111/.333	19-24/14-25	.792/.560	43/40	+3	4/7	14/15	3/10	6/3	24/25
LIBERTY	32/35	50/51	82-86	(4)	27-58/30-53	.466/.566	13-32/13-26	.406/.500	15-19/13-20	.789/.650	37/23	+14	18/21	14/11	1/0	5/5	18/17
Syracuse	40/29	30/44	70-73	(3)	27-64/21-45	.422/.467	4-14/4-13	.286/.308	12-17/27-38	.706/.711	38/33	+5	14/15	12/15	2/9	10/6	27/15
Minnesota	29/32	27/34	56-66	(10)	16-51/22-53	.314/.415	6-20/6-24	.300/.250	18-22/16-21	.818/.762	40/32	+8	11/15	19/12	2/7	5/10	20/15
LONGWOOD	42/27	48/34	90-61	+29	33-64/25-65	.516/.385	6-16/5-22	.375/.227	18-24/6-11	.750/.545	49/23	+26	12/12	17/13	5/5	2/6	14/21
AUBURN	21/32	35/26	56-58	(2)	18-49/22-64	.367/.344	5-18/6-27	.278/.222	15-21/8-15	.714/.533	30/44	(14)	13/9	12/12	6/4	8/6	14/17
HAMPTON	38/27	36/21	74-48	+26	25-62/19-66	.403/.288	7-23/5-22	.304/.227	17-20/5-12	.850/.417	47/37	+10	16/11	13/14	10/7	6/6	12/18
Georgia Tech	44/37	30/37	88-84	+4	31-70/31-72	.443/.431	9-23/6-18	.391/.333	17-22/16-33	.773/.485	42/50	(8)	16/11	13/12	6/4	2/7	28/21
XAVIER	26/42	44/42	70-84	(14)	24-64/29-65	.375/.446	5-15/9-22	.333/.409	17-21/17-25	.810/.680	35/44	(9)	12/15	12/10	3/5	4/4	23/19
BROWN	39/29	35/21	74-50	+24	29-62/18-51	.468/.353	3-13/7-17	.231/.412	13-21/7-9	.619/.778	41/29	+12	12/12	7/17	6/4	9/5	15/14
Virginia Tech	33/40	42/38	75-78	(3)	29-55/28-63	.527/.444	7-17/5-10	.412/.500	10-15/17-25	.667/.680	33/32	+1	15/12	17/11	10/3	3/7	23/15
NORTH CAROLINA	36/50	25/33	61-83	(22)	25-82/27-64	.305/.422	4-27/5-14	.148/.357	7-9/24-28	.778/.857	50/47	+3	9/21	10/9	6/10	4/3	17/9
Maryland	30/45	48/39	78-84	(6)	27-59/29-54	.458/.537	6-20/5-10	.300/.500	18-21/21-24	.857/.875	35/25	+10	10/20	19/13	2/3	3/11	21/16

Note: Game totals are displayed in the format TEAM/OPPONENT for each category

#### The Automated ScoreBook Virginia Game-by-Game Highs (as of Jan 20, 2009) All games

Opponent	Date	Score	Points	Rebounds	Assists	Steals	Blocked shots
VMI	11/16/08	107-97	28-Sylven Landesberg	18-Mike Scott	8-Sylven Landesberg	4-Calvin Baker	1-Sammy Zeglinski Mamadi Diane Jamil Tucker Jeff Jones
USF	11/19/08	77-75	21-Sylven Landesberg	7-Jamil Tucker	4-Sammy Zeglinski	3-Sylven Landesberg	2-Tunji Soroye
RADFORD	11/21/08	68-66	22-Sylven Landesberg	6-Jamil Tucker	1-Sammy Zeglinski Calvin Baker Mamadi Diane Mike Scott	2-Tunji Soroye	2-Tunji Soroye
LIBERTY	11/25/08	82-86	24-Sammy Zeglinski	17-Mike Scott	5-Calvin Baker	2-Jeff Jones Sammy Zeglinski	1-Mamadi Diane
at Syracuse	11/28/08	70-73	16-Sylven Landesberg	10-Mike Scott	4-Mike Scott 4-Calvin Baker		1-Jerome Meyinsse Assane Sene
at Minnesota	12/02/08	56-66	12-Jamil Tucker	6-Mike Scott Sylven Landesberg	2-Sammy Zeglinski Mike Scott Sylven Landesberg Mustapha Farrakhan Calvin Baker	2-Mustapha Farrakhan Jamil Tucker	1-Mamadi Diane Jerome Meyinsse
LONGWOOD	12/17/08	90-61	20-Sylven Landesberg	10-Jamil Tucker	4-Sammy Zeglinski	1-Calvin Baker Sammy Zeglinski	2-Assane Sene
AUBURN	12/20/08	56-58	22-Sylven Landesberg	9-Assane Sene	5-Sammy Zeglinski	3-Mike Scott	4-Assane Sene
HAMPTON	12/23/08	74-48	17-Mike Scott	15-Mike Scott	4-Sammy Zeglinski	4-Sammy Zeglinski	2-Mike Scott Jerome Meyinsse Assane Sene Tunji Soroye
at Georgia Tech	12/28/08	88-84	26-Sylven Landesberg	10-Mike Scott	6-Sammy Zeglinski	1-Calvin Baker Sammy Zeglinski	2-Mike Scott Jerome Meyinsse Assane Sene
XAVIER	01/03/09	70-84	25-Sylven Landesberg	11-Assane Sene	6-Sammy Zeglinski	2-Sammy Zeglinski	2-Assane Sene
BROWN	01/06/09	74-50	15-Mike Scott	10-Mike Scott	3-Calvin Baker	2-Sammy Zeglinski Jamil Tucker Calvin Baker	3-Assane Sene
at Virginia Tech	01/10/09	75-78	20-Sylven Landesberg	8-Assane Sene Sylven Landesberg	8-Sammy Zeglinski	1-Sylven Landesberg Mamadi Diane Jerome Meyinsse	4-Assane Sene
NORTH CAROLINA	01/15/09	61-83	12-Jamil Tucker	10-Assane Sene	4-Mustapha Farrakhan	•	2-Jamil Tucker Mustapha Farrakhan
at Maryland	01/20/09	78-84	21-Jamil Tucker	11-Sylven Landesberg	3-Calvin Baker Sylven Landesberg	1-Mamadi Diane Jamil Tucker Mike Scott	1-Mamadi Diane Jamil Tucker

#### The Automated ScoreBook Virginia Team Game-by-Game (as of Jan 20, 2009) All games

#### TEAM STATISTICS

				Total		3-Point	ers	Free thr	ows	1	Rebou	nds								
Opponent	Date	Score		fg-fga	pct	3fg-fga	pct	ft-fta	pct	off	def	tot	avg	pf	a	t/o	blk	stl	pts	avg
VMI	11/16/08	107-97	W	43-79	.544	3-16	.188	18-28	.643	23	27	50	50.0	14	24	20	4	12	107	107.0
USF	11/19/08	77-75	W	27-67	.403	5-19	.263	18-28	.643	17	22	39	44.5	15	10	10	3	8	77	92.0
RADFORD	11/21/08	68-66	W	24-65	.369	1-9	.111	19-24	.792	16	27	43	44.0	24	4	14	3	6	68	84.0
LIBERTY	11/25/08	82-86	L	27-58	.466	13-32	.406	15-19	.789	11	26	37	42.2	18	18	14	1	5	82	83.5
at Syracuse	11/28/08	70-73	L	27-64	.422	4-14	.286	12-17	.706	13	25	38	41.4	27	14	12	2	10	70	80.8
at Minnesota	12/02/08	56-66	L	16-51	.314	6-20	.300	18-22	.818	14	26	40	41.2	20	11	19	2	5	56	76.7
LONGWOOD	12/17/08	90-61	W	33-64	.516	6-16	.375	18-24	.750	13	36	49	42.3	14	12	17	5	2	90	78.6
AUBURN	12/20/08	56-58	L	18-49	.367	5-18	.278	15-21	.714	2	28	30	40.8	14	13	12	6	8	56	75.8
HAMPTON	12/23/08	74-48	W	25-62	.403	7-23	.304	17-20	.850	16	31	47	41.4	12	16	13	10	6	74	75.6
at Georgia Tech	12/28/08	88-84	Wot	31-70	.443	9-23	.391	17-22	.773	11	31	42	41.5	28	16	13	6	2	88	76.8
XAVIER	01/03/09	70-84	L	24-64	.375	5-15	.333	17-21	.810	12	23	35	40.9	23	12	12	3	4	70	76.2
BROWN	01/06/09	74-50	W	29-62	.468	3-13	.231	13-21	.619	14	27	41	40.9	15	12	7	6	9	74	76.0
at Virginia Tech	01/10/09	75-78	L	29-55	.527	7-17	.412	10-15	.667	7	26	33	40.3	23	15	17	10	3	75	75.9
NORTH CAROLINA	01/15/09	61-83	L	25-82	.305	4-27	.148	7-9	.778	24	26	50	41.0	17	9	10	6	4	61	74.9
at Maryland	01/20/09	78-84	L	27-59	.458	6-20	.300	18-21	.857	16	19	35	40.6	21	10	19	2	3	78	75.1
Virginia		1126		405-951	.426	84-282	.298	232-312	.744	209	400	609	40.6	285	196	209	69	87	1126	75.1
Opponents		1093		394-921	.428	94-283	.332	211-313	.674	172	361	533	35.5	269	211	197	78	96	1093	72.9

Games played: 15 Points/game: 75.1 FG Pct: 42.6 3FG Pct: 29.8 FT Pct: 74.4 Rebounds/game: 40.6 Assists/game: 13.1 Turnovers/game: 13.9 Assist/turnover ratio: 0.9 Steals/game: 5.8 Blocks/game: 4.6

#### The Automated ScoreBook Virginia Overall Team Statistics (as of Jan 20, 2009) All games

TEAM STATISTICS	VA	OPP
SCORING	1126	1093
Points per game	75.1	72.9
Scoring margin	+2.2	-
FIELD GOALS-ATT	405-951	394-921
Field goal pct	.426	.428
3 POINT FG-ATT	84-282	94-283
3-point FG pct	.298	.332
3-pt FG made per game	5.6	6.3
FREE THROWS-ATT	232-312	211-313
Free throw pct	.744	.674
F-Throws made per game	15.5	14.1
REBOUNDS	609	533
Rebounds per game	40.6	35.5
Rebounding margin	+5.1	-
ASSISTS	196	211
Assists per game	13.1	14.1
TURNOVERS	209	197
Turnovers per game	13.9	13.1
Turnover margin	-0.8	-
Assist/turnover ratio	0.9	1.1
STEALS	87	96
Steals per game	5.8	6.4
BLOCKS	69	78
Blocks per game	4.6	5.2
WINNING STREAK	0	-
Home win streak	0	-
ATTENDANCE	99452	67802
Home games-Avg/Game	10-9945	5-13560
Neutral site-Avg/Game	-	0-0

Score by Periods	1st	2nd	ОТ	Totals
Virginia	522	590	14	1126
Opponents	533	550	10	1093

#### The Automated ScoreBook Virginia Season Box Score (as of Jan 20, 2009) All games

RECORD:	OVERALL	HOME	AWAY	NEUTRAL
ALL GAMES	7-8	6-4	1-4	0-0
CONFERENCE	1-3	0-1	1-2	0-0
NON-CONFERENCE	6-5	6-3	0-2	0-0

					Total	l	3-Poir	nt	F-Thro	w	F	Rebou	ınds									
##	Player	gp-gs	min	avg	fg-fga	pct	3fg-fga	pct	ft-fta	pct	off	def	tot	avg	pf	dq	a	to	blk	stl	pts	avg
15	Sylven Landesberg	15-14	490	32.7	78-173	.451	6-24	.250	87-106	.821	25	68	93	6.2	25	1	38	35	2	12	249	16.6
	Conference-Only	4-4	140	35.0	19-48	.396	0-6	.000	17-19	.895	6	23	29	7.3	5	0	14	11	0	1	55	13.8
32	Mike Scott	15-15	412	27.5	69-123	.561	1-5	.200	40-53	.755	63	71	134	8.9	34	0	11	25	7	11	179	11.9
	Conference-Only	4-4	100	25.0	18-34	.529	1-1	1.000	17-23	.739	20	13	33	8.3	12	0	1	10	3	1	54	13.5
13	Sammy Zeglinski	15-12	417	27.8	56-140	.400	25-71	.352	14-21	.667	5	38	43	2.9	44	2	56	44	2	19	151	10.1
	Conference-Only	4-4	115	28.8	6-29	.207	4-22	.182	0-2	.000	2	8	10	2.5	11	0	16	12	0	1	16	4.0
12	Jamil Tucker	15-3	272	18.1	46-99	.465	17-42	.405	18-27	.667	16	45	61	4.1	30	0	9	13	12	8	127	8.5
	Conference-Only	4-0	94	23.5	20-40	.500	8-17	.471	5-5	1.000	4	12	16	4.0	11	0	3	4	6	2	53	13.3
04	Calvin Baker	15-11	350	23.3	45-107	.421	11-41	.268	24-29	.828	2	35	37	2.5	25	2	40	35	2	17	125	8.3
	Conference-Only	4-1	89	22.3	17-29	.586	5-12	.417	4-4	1.000	0	7	7	1.8	6	0	7	8	1	3	43	10.8
02	Mustapha Farrakhan	14-2	168	12.0	27-70	.386	13-32	.406	16-16	1.000	3	6	9	0.6	23	1	12	11	2	3	83	5.9
	Conference-Only	4-0	78	19.5	13-34	.382	8-19	.421	7-7	1.000	1	2	3	8.0	12	1	6	3	2	1	41	10.3
24	Mamadi Diane	15-8	277	18.5	31-97	.320	2-30	.067	8-14	.571	18	18	36	2.4	25	0	10	15	6	8	72	4.8
	Conference-Only	4-3	59	14.8	8-23	.348	0-7	.000	1-2	.500	4	5	9	2.3	7	0	3	4	2	2	17	4.3
23	Jeff Jones	13-0	185	14.2	20-64	.313	9-36	.250	5-6	.833	2	18	20	1.5	10	0	9	5	1	4	54	4.2
	Conference-Only	3-0	13	4.3	3-5	.600	0-2	.000	0-0	.000	0	4	4	1.3	0	0	0	0	0	0	6	2.0
05	Assane Sene	11-8	211	19.2	17-39	.436	0-0	.000	5-16	.313	20	45	65	5.9	40	2	6	9	21	0	39	3.5
	Conference-Only	4-4	84	21.0	7-17	.412	0-0	.000	0-3	.000	9	17	26	6.5	17	1	0	5	7	0	14	3.5
21	Tunji Soroye	7-1	60	8.6	5-11	.455	0-0	.000	3-4	.750	6	8	14	2.0	8	0	1	3	6	3	13	1.9
	Conference-Only	2-0	4	2.0	0-1	.000	0-0	.000	0-0	.000	1	0	1	0.5	0	0	0	1	0	0	0	0.0
55	Jerome Meyinsse	14-1	131	9.4	7-19	.368	0-0	.000	10-18	.556	12	11	23	1.6	13	0	1	8	7	1	24	1.7
	Conference-Only	4-0	40	10.0	1-5	.200	0-0	.000	1-2	.500	2	2	4	1.0	6	0	0	0	3	1	3	0.8
25	John Brandenburg	6-0	16	2.7	3-5	.600	0-0	.000	0-0	.000	1	4	5	0.8	3	0	0	0	1	0	6	1.0
	Conference-Only	2-0	2	1.0	0-0	.000	0-0	.000	0-0	.000	0	0	0	0.0	0	0	0	0	0	0	0	0.0
45	Solomon Tat	6-0	22	3.7	1-1	1.000	0-0	.000	2-2	1.000	0	3	3	0.5	4	0	2	1	0	1	4	0.7
	Conference-Only	2-0	6	3.0	0-0	.000	0-0	.000	0-0	.000	0	0	0	0.0	2	0	0	1	0	0	0	0.0
22	Will Sherrill	5-0	14	2.8	0-3	.000	0-1	.000	0-0	.000	2	1	3	0.6	1	0	1	2	0	0	0	0.0
	Conference-Only	1-0	1	1.0	0-1	.000	0-1	.000	0-0	.000	0	0	0	0.0	0	0	0	0	0	0	0	0.0
	Total	15	3025		405-951	.426	84-282	.298	232-312	.744	209	400	609	40.6	285	8	196	209	69	87	1126	75.1
	Conference-Only	4	825		112-266	.421	26-87	.299	52-67	.776	58	102	160	40.0	89	2	50	59	24	12	302	75.5
	Opponents	15	3025		394-921	.428	94-283	.332	211-313	.674	172	361	533	35.5	269	-	211	197	78	96	1093	72.9
	Conference-Only	4	825		115-253	.455	21-52	.404	78-110	.709	54	100	154	38.5	61	2	64	45	20	28	329	82.2

Score by Periods	1st	2nd	OT	Totals
Virginia	522	590	14	1126
Opponents	533	550	10	1093