# VIRGINIA

## 2007-08 Men's Basketball





#### #23 VIRGINIA at PHILLY HOOP GROUP CLASSIC

THE PALESTRA • Philadelphia, Pa. Nov. 23-24, 2007



TV: CN8

Radio: Virginia Sports Network (originating at the Charlottesville Radio Group and WINA-AM/WWWV-FM)

- Mac McDonald (play-by-play), Jim Hobgood (analysis) Friday
- Adam Gottschalk (play-by-play), Jim Hobgood (analysis) Saturday

#### **TODAY'S GAME:**

- The Cavaliers look to remain unbeaten on the season as they travel to The Palestra for the Philly Hoop Group Classic
- Virginia will play Penn on Friday and either Seton Hall or Navy on Saturday
- UVa won both of its home preliminary games in the event, downing Howard, 92-53, and Drexel, 72-58

#### **ABOUT THE CAVALIERS (4-0, 0-0 ACC):**

- The Cavaliers are 4-0 after a 72-58 win over Drexel on Tuesday in Charlottesville
- Sean Singletary had 24 points, seven rebounds, and five assists to lead Virginia against the Dragons
- Virginia entered the AP rankings this week at No. 23 after a 75-72 win at then No. 17 Arizona on Nov. 17

#### **CAVALIERS HAVE A PHILLY HOMECOMING:**

- This weekend's tournament is a homecoming for several members of the Virginia program
- Three players hail from Southeastern Pennsylvania: Sean Singletary and Sammy Zeglinski (Philadelphia) and Jeff Jones (Chester)
- Ryan Pettinella returns to The Palestra, where he played his first two seasons of college basketball for Penn, averaging 4.0 points and 2.5 rebounds per game in his Quaker career
- Assistant coach Steve Seymour was on the staff at Drexel for 10 seasons, including two as head coach, leading the Dragons to a 28-29 record from 1999-2001
- Director of Basketball Operations Rick Brunson was a standout at Temple (1992-95) before playing nine seasons in the NBA
- Virginia's Athletics Director Craig Littlepage is a native of the Philadelphia suburb of LaMott, Pa. and is a 1973 graduate of Penn. He was a member of three lvy League Championship teams as a player and led the Quakers to one lvy League title while the head coach at Penn (1982-85).

PR	OBA	BLI	<b>STARTERS/RESERV</b>	/ES			
No.	Pos.	Yr.	Player	PPG	RPG	APG	Notable
1	G	Fr.	Jeff Jones	8.8	3.0	8.0	15 pts (5-7 3FG) at Arizona
24	G/F	Jr.	Mamadi Diane	11.0	3.3	8.0	Tied a career high with 3 blocks at Arizona
30	F	Sr.	Adrian Joseph	9.8	6.3	1.5	1st career double-double (11pts/11 rebs) vs. Drexel
34	F/C	Sr.	Ryan Pettinella	2.3	4.5	0.5	Career high 2 assists vs. Vermont
44	G	Sr.	Sean Singletary	22.5	5.0	6.8	Reigning ACC Player of the Week
4	G	So.	Calvin Baker	9.5	2.5	2.5	11 points in 3 of his first 4 UVa games
12	F	So.	Jamil Tucker	6.0	2.5	0.0	Tied career-high with 12 points at Arizona
11	F	Jr.	Laurynas Mikalauskas	5.0	3.0	0.3	Season high 6 rebounds at Arizona
32	F	Fr.	Mike Scott	4.7	4.0	0.3	7 pts, 6 rebs. vs. Howard
55	F/C	So.	Jerome Meyinsse	2.0	1.3	0.0	Had 4 pts (2-2 FG) vs. Vermont
2	G	Fr.	Mustapha Farrakhan	1.0	1.0	0.3	Scored 4 points vs. Howard
13	G	Fr.	Sammy Zeglinski	0.7	1.0	3.0	Had 5 assists vs. Howard
43	F/G	So.	Will Harris	0.7	2.0	0.0	Had 6 rebounds vs. Howard
22	F	Fr.	Will Sherrill	2.0	0.0	0.0	Scored 2 pts. vs. Howard in Cavalier debut
31	F	So.	Andy Burns	0.0	1.0	0.0	Had 2 rebounds against Vermont
45	G/F	So.	Solomon Tat				Missed first four games due to injury
21	C	Sr.	Tunji Soroye				Missed first four games due to injury

#### **SCHEDULE/RESULTS**

N4 N11	CARSON-NEWM	AN (EX) [ACC Select]	W 124-65 W 90-72
N14	HOWARD	[ACC Select]	W 92-53
N17	at #17 Arizona	[FSN]	W 75-72
N20	DREXEL	[CN8]	
N23	at Penn %	[CN8]	9 p.m.
N24	vs. Navy/Seton Hall		TBA
N27	NORTHWESTERN	^ [ESPNU]	7 p.m.
D5	SYRACUSE	[ESPN2]	•
D7	LONGWOOD	[ACC Select]	•
D19	HAMPTON	[ACC Select]	7 p.m.
D22 D30	ELON Hartford	[CSN] [ACC Select]	2 p.m. 3 p.m.
טכע	HARIFURD	[ACC Select]	5 p.m.
J3	at Xavier	[CSTV]	9 p.m.
J13	at Duke *	[FSN]	8 p.m.
J16	VIRGINIA TECH *	[ESPNU]	7 p.m.
J19	<b>BOSTON COLLEGI</b>	* [RLF/Split]	8 p.m.
J23	at Florida State *		7 p.m.
J27	GEORGIA TECH *	[FSN]	•
J30	at Maryland *	[ESPN or ESPN2]	7 p.m.
F2	at Virginia Tech *	[RLF]	1 p.m.
F7	CLEMSON* [ES	PN or ESPN2]	7 p.m.
F9	at Wake Forest *	[ABC]	3:30 p.m.
F12	NORTH CAROLINA		•
F17	at Boston College *	[RLF/Split]	
F21	at Georgia Tech *	[RSN]	7 p.m.
F24	NC STATE *	[FSN]	4:30 p.m.
M1	at Miami *	[RLF/Split]	
M5	DUKE *	[ESPN]	
M9	MARYLAND *	[FSN]	7:30 p.m.
M13-16	at ACC Tournament (	Charlotte, N.C.)	
*	ACC Game		
^	Big Ten/ACC Challer		
%	Philly Hoop Group (	lassic (The Palest	ra, Philadelphia)
	_		

All Times Eastern

Rankings are Associated Press at time of the game

#### **TV Abbreviations**

CN8	Channel available on select Comcast cable systems
CSN	Comcast SportsNet - Mid Atlantic
FSN	Fox Sports Net
RLF	Raycom/Lincoln Financial Sports
RSN	Regional Sports Networks



## 2007-08 Basketball

#### **MEDIA INFORMATION**

#### Men's Basketball Contact Information

Virginia Athletics Media Relations 154 John Paul Jones Arena PO Box 400853 Charlottesville, VA 22904

Office: (434) 982-5500 Fax: (434) 982-5525

#### **Rich Murray**

Associate AD for Public Relations (Primary Men's Basketball Contact)

Office: (434) 982-5530 Home: (434) 978-2966 Email: rmurray@virginia.edu

#### **Steve Kirkland**

Assistant Media Relations Director (Secondary Men's Basketball Contact)

Office: (434) 982-5535 Cell: (434) 825-5241 Email: skirkland@virginia.edu

#### **VIRGINIA ENTERS ASSOCIATED PRESS TOP 25:**

- The Cavaliers entered the AP Top 25 this week at No. 23
- It is Virginia's first ranking in the poll since being No. 24 on Feb. 19, 2007
- No. 23 is UVa's highest AP ranking since a No. 19 ranking on Dec. 6, 2004
- This season marks the earliest in a season Virginia has been ranked by the AP since being No. 11 in the 2001-02 preseason poll

#### **ABOUT THE QUAKERS (1-3, 0-0 IVY LEAGUE):**

- Penn posted its first win of the year on Tuesday, defeating The Citadel 93-77
- Brian Grandieri leads Penn, averaging 15.8 points and 6.0 rebounds per game
- The Quakers have won the last three lvy League Championships

#### **SERIES VS. PENN:**

- Friday's game is the 13th all-time meeting between the schools with Virginia holding a 7-5 edge in the series
- Virginia is 2-4 against the Quakers at The Palestra
- The Cavaliers have won the last five meetings between the teams
- UVa has won the last two meetings at The Palestra; 60-50 in 1984-85 (Penn was coached at the time by current Virginia Athletics Director Craig Littlepage) and 74-68 in the 1992-93 season opener

#### **ABOUT THE PIRATES (3-0, 0-0 BIG EAST):**

- Seton Hall has opened the season with home wins over Monmouth, Robert Morris, and Loyola (Md.)
- Eugen Harvey leads the Pirates, averaging 23.3 points and 5.3 assists per game
- Seton Hall was 13-16 last season, including a 4-12 Big East record

#### **SERIES VS. SETON HALL:**

- If Virginia plays Seton Hall on Saturday it would be the third meeting between the schools
- Seton Hall has won both previous meetings; 73-71 in 1970-71 and 84-67 in 1988-89

#### ABOUT THE MIDSHIPMEN (2-3, 0-0 PATRIOT LEAGUE):

- Navy improved to 2-3 on the season with a 71-60 home win over Canisius on Tuesday
- Greg Sprink leads the Midshipmen, averaging 18.0 points per game
- Navy was 14-16 last season, including a 4-10 Patriot League record

#### **SERIES VS. NAVY:**

- If Virginia plays Navy on Saturday it would be the 45th meeting between the schools
- Navy holds a 31-13 edge in the series, but Virginia has won the last six meetings
- The teams have not met since the 1973-74 season

#### SINGLETARY NAMED ACC PLAYER OF THE WEEK:

- Senior guard Sean Singletary was named ACC Player of the Week on Nov. 19 after leading Virginia to wins over Howard and at Arizona
- Singletary had 23 points and eight assists against the Bison and followed with 24 points and eight assists in the upset of the No. 17 Wildcats
- It is the fourth ACC Player of the Week honor of Singletary's career

#### LAST TIME OUT:

- Virginia is coming off a 72-58 win over Drexel on Tuesday at John Paul Jones Arena
- The Cavaliers were led by Sean Singletary (24 points) and Adrian Joseph (11 points, 11 rebounds), who posted his first career double-double.

#### **SPREADING THE WEALTH:**

- Against Howard, 13 different Cavaliers scored
- It was the most different players to score in a game for UVa since 14 different players scored in a 93-47 win over Winthrop on December 1, 1990



## 2007-03 Basketball

2-0

4-0

3-0

2-0

2-0

#### JOSEPH SHINES AGAINST VERMONT:

- Adrian Joseph led Virginia with 19 points in the season-opening win over Vermont
- He tied career-highs with five 3-point field goals and three assists in the contest
- His 19 points were his most since scoring 19 against Clemson during the 2005-06 season

#### **SINGLETARY REACHES ASSIST MILESTONE:**

- Sean Singletary had his 400th career assist in the win at Arizona, becoming the eighth Cavalier to reach the mark
- Singletary heads to Philadelphia in seventh place on UVa's career list with 412 assists

#### **ABOUT THE SCHEDULE:**

- The Cavaliers will play 29 regular season games, including 17 games at home at John Paul Jones Arena
- Of those 29 games, 14 will come against 2007 NCAA Tournament teams
- Additionally, six games will be against teams that were in the 2007 NIT
- 23 games this season will be televised, including 15 of 16 ACC contests

#### **HEAD COACH DAVE LEITAO:**

- 2007 ACC Coach of the Year
- First Virginia coach to win the honor since Terry Holland in 1982
- 40-26 record at Virginia, including an 18-14 mark in the ACC
- First Virginia coach to have a winning ACC record over first two seasons as coach

#### **LEITAO HONORED BY DICK VITALE:**

- ESPN's Dick Vitale named Dave Leitao his national coach of the week on Nov. 19
- Leitao led Virginia to a 75-72 win at No. 17 Arizona that week

#### **TUCKER A "SOPHOMORE TO WATCH":**

- Jamil Tucker was named one of 10 "Sophomores to Watch" by Seth Davis of Sports Illustrated
- The list features players who didn't have a large impact as freshmen but are expected to have break out seasons in their second season

#### **CAVALIERS FIFTH IN PRESEASON ACC POLL:**

- UVa was fifth in the preseason ACC poll, voted on by media members at last month's Operation Basketball
- It is the highest the Cavaliers have been in the poll since they were picked fifth in 2002-03

#### **SEAN SINGLETARY RECEIVES PRESEASON ACCOLADES:**

- First-team Collegehoops.net preseason All-American
- Third-team CBSsportsline.com preseason All-American
- CollegeInsider.com preseason All-American
- Top 50 preseason candidate for the John R. Wooden Award
- Preseason Watch List for the Naismith Trophy presented by AT&T
- Bob Cousy Award presented by The Hartford (nation's top point guard) preseason list
- Preseason All-ACC
- No. 4 on Luke Winn's Top 15 Seniors on Sl.com

#### SINGLETARY TOP RETURNING SCORER IN THE ACC:

- Sean Singletary averaged 19.0 points per game last year, which ranked third in the ACC (behind Florida State's Al Thornton and Boston College's Jared Dudley both first round NBA Draft picks)
- Following Singletary on the ACC returning scorers list are North Carolina's Tyler Hansbrough (18.4) and Boston College's Tyrese Rice (17.6)

#### **DOUBLE FIGURE STREAK FOR SINGLETARY:**

- Sean Singletary heads to Philadelphia having scored in double figures in his last 26 games
- It is the longest active streak in the ACC

#### IN THE POLLS

#### **ASSOCIATED PRESS (11/19)** North Carolina 2. UCLA 3. Memphis 4. Kansas 5. Georgetown Louisville 6. 7. 8. Tennessee Indiana 9. **Washington State**

2-0 3-0 10. Michigan State 2-0 11. Marquette 2-0 12. **Oregon** 13. Duke 2-0 14. Gonzaga 3-0 15. Texas 3-0 16. Texas A&M 17. Pittsburgh 4-0 18. Kansas State 3-0 19. Southern Illinois 1-0

20. Villanova 2-0
21. Syracuse 3-0
22. Butler 3-0
23. VIRGINIA 3-0
24. Clemson 3-0

25. Florida
Others Receiving Votes:

Arizona, Arkansas, Ohio State, Wisconsin, Davidson, Stanford, NC State, Connecticut, West Virginia, Miami (Fla), Alabama, Mississippi State, Vanderbilt, BYU, Xavier, Missouri, Washington, Kentucky, San Diego State, USC, Winthrop, Rhode Island, George Mason, Maryland, Baylor, Ohio, Providence, Creighton, Illinois, New Orleans.

#### ESPN/USA Today (11/19)

	7571 10 may (11, 17,	
1.	North Carolina	2-0
	UCLA	3-0
3.	Memphis	4-0
4.	Kansas	3-0
5.	Georgetown	2-0
6.	Louisville	2-0
7.	Tennessee	3-0
8.	Indiana	2-0
9.	Washington State	3-0
10.	Duke	2-0
11.	Oregon	4-0
	Michigan State	2-0
13.	Marquette	2-0
14.	Gonzaga	3-0
15.	Texas A&M	4-0
16.	Texas	3-0
17.	Pittsburgh	4-0
18.	Southern Illinois	1-0
19.	Villanova	2-0
20.	Kansas State	3-0
21.	Syracuse	3-0
22.	Clemson	3-0
23.	Butler	3-0
24.	Florida	4-0
25.	Davidson	1-1

Others Receiving Votes:

Wisconsin, VIRGINIA, Arkansas, Arizona, Stanford, BYU, Ohio State, NC State, Washington, Alabama, Illinois, Connecticut, Vanderbilt, Xavier, Old Dominion, George Mason, USC, Utah, Boston College, Providence, Miami (Fla.), Notre Dame, California, Auburn, Maryland, San Diego State, Siena, Missouri.



# 2007-08 Basketball

## **VIRGINIA IN THE ACC STATS (11/21)**

<b>TEAM STATISTICS</b>		
Scoring Offense:	82.2	3rd
Scoring Defense:	63.8	8th
Scoring Margin:	+18.5	6th
Field Goal %:	.481	4th
Field Goal % Def.:	.432	11th
Free Throw %:	.714	5th
3FG %:	.482	1st
3FG Made/Game:	10.25	1st
3FG % Defense:	.342	9th
Offensive Rebounds:	14.25	3rd
Defensive Rebounds:	27.00	5th
Rebounding Margin:	+16.0	1st
Assists:	15.75	8th
Assist/Turnover:	0.98	8th
Turnover Margin:	-0.25	8th
Steals:	6.00	T-9th
Blocked Shots:	2.50	11th
INDIVIDUAL STATIS Sean Singletary		J., d
- Scoring - Assists	22.5 6.75	2nd 1st
- Free Throw %	.909	4th
- Minutes played	33.50	T-5th
Mamadi Diane - 3FG % - 3FG Made - Minutes Played	.588 2.50 28.25	1st T-7th 22nd
Adrian Joseph - Rebounding - Defensive Rebs.	6.3 5.00	T-18th T-10th
Ryan Pettinella - Offensive Rebs.	2.75	T-10th

- Assist/Turnover:

3.00

T-5th

#### STAFF CHANGES FOR 2007-08:

- Drew Diener, UVa's Director of Basketball Operations the last two years, was named Assistant Coach in Sept.
- Replacing Diener as Director of Basketball Operations is Rick Brunson. A former standout at Temple, Brunson played nine seasons in the NBA

#### SINGLETARY, JOSEPH ARE VIRGINIA'S CAPTAINS:

- Seniors Sean Singletary and Adrian Joseph are co-captains for the 2007-08 season
- Singletary is a captain for the third consecutive year while Joseph is a captain for the first time
- Singletary joins Donald Hand (a captain from 98-99 through 00-01) as the only three-year captains in Virginia history

#### AT HOME AT JOHN PAUL JONES ARENA:

- Virginia has an all-time record of 19-1 at John Paul Jones Arena
- The Cavaliers posted a 16-1 home record last year in the first season in John Paul Jones Arena
- Virginia was the only ACC team to go undefeated at home in conference play last year (8-0)
- The Cavaliers averaged 13,521 fans per game last year in the debut season at JPJA

#### **BASKETBALL SEATING FIGURE FOR JPJA CHANGES:**

• After completing the first year in the John Paul Jones Arena, the Virginia athletics department has made an adjustment to the arena's seating figure for basketball. During the 2006-07 season, several seating areas were altered to accommodate needs within the arena. This led to an overall reduction of seats. These accommodations include seats converted to accessible seating and press tables for the media area. Additional seats have been removed from the usable inventory in an effort to improve sightlines and comfort. As a result of the changes, the arena's seating for men's basketball is now 14,593.

#### **SOROYE HAS KNEE SURGERY:**

- Tunji Soroye, a senior center on the Virginia men's basketball team, had arthroscopic surgery on Nov. 8 to correct cartilage damage in his left knee
- Soroye is expected to be out 6-8 weeks
- "We will miss Tunji while he rehabilitates his knee," Virginia head coach Dave Leitao said. "We look forward to having him back in action when he's recovered from his surgery."
- The 6-11 Soroye has lettered three times for UVa and started 34 games the last two seasons
- He averaged 2.1 points and 3.2 rebounds a game in 28 games last season
- He has blocked 78 shots during his Virginia career and has led Virginia in blocked shots the last two seasons

#### **VIRGINIA SIGNS THREE TO NATIONAL LETTERS OF INTENT:**

- Head Coach Dave Leitao announced on Nov. 19 that three players have signed national letters of intent to join the Cavalier program in 2008-09
- 6-11 center John Brandenburg (Des Peres, Mo.), who averaged 8.2 points, 7.9 rebounds and 2.4 blocks per game last season as a junior at De Smet Jesuit H.S. in St. Louis
- 6-6 guard Sylven Landesberg (Flushing, N.Y.), who averaged 25.7 points, 10.5 rebounds and 3.6 assists per game last season as a junior at Holy Cross High School and was named the Catholic High School Athletic Association Player of the Year
- 7-0 center Assane Sene (Senegal), who is in his first season of basketball in the United States at South Kent Preparatory School in South Kent, Conn.

#### **UP NEXT:**

- Virginia will return home to open a six-game homestand to close out 2007
- The Cavaliers host Northwestern on Tuesday, Nov. 27 in a Big Ten/ACC Challenge matchup (7 p.m./ESPNU)
- It marks the third time the two teams have met in the competition, with Virginia winning both previous meetings (48-44 in 2004-05 in Evanston, III., 72-57 in 2005-06 at University Hall)



## 2007-03 Basketball

## 2007-08 VIRGINIA MEN'S BASKETBALL ROSTER

NO.	NAME	POS.	HT.	WT.	CLASS	HOMETOWN/HIGH SCHOOL (Previous School)
1	Jeff Jones	G	6-4	193	Fr.	Chester, Pa./Monsignor Bonner
2	Mustapha Farrakhan	G	6-4	175	Fr.	Harvey, III./Thornton Township
4	Calvin Baker	G	6-2	186	So.	Newport News, Va./Woodside (William & Mary)
11	Laurynas Mikalauskas	F	6-8	246	Jr.	Palanga, Lithuania/Blue Ridge School
12	Jamil Tucker	F	6-8	241	So.	Gary, Ind./West Side
13	Sammy Zeglinski	G	6-0	175	Fr.	Philadelphia, Pa./The William Penn Charter School
21	Tunji Soroye	C	6-11	252	Sr.	Dugbe Ibadan, Nigeria/Montrose Christian School
22	Will Sherrill	F	6-9	215	Fr.	New York, N.Y./Phillips Academy Andover
24	Mamadi Diane	G/F	6-5	201	Jr.	Potomac, Md./DeMatha Catholic
30	Adrian Joseph*	F	6-7	201	Sr.	San Fernando, Trinidad/Brewster Academy
31	Andy Burns	F	6-8	212	So.	Alexandria, Va./Bishop Ireton
32	Mike Scott	F	6-8	233	Fr.	Chesapeake, Va./Hargrave Military Academy
34	Ryan Pettinella	F/C	6-9	249	Sr.	Webster, N.Y./McQuaid Jesuit (Penn)
43	Will Harris	F/G	6-6	245	So.	Corona, N.Y./Brewster Academy
44	Sean Singletary*	G	6-0	185	Sr.	Philadelphia, Pa./The William Penn Charter School
45	Solomon Tat	G/F	6-5	223	So.	Jos Plateau, Nigeria/Community Christian School
55	Jerome Meyinsse	F/C	6-8	245	So.	Baton Rouge, La./McKinley

<sup>\*</sup> Co-Captain

HEAD COACH:

ASSISTANT COACHES:

Dave Leitao

Bill Courtney

Drew Diener

Steve Seymour

DIRECTOR OF BASKETBALL OPERATIONS:

STRENGTH & CONDITIONING COACH:

ASSISTANT DIR. OF OPERATIONS/VIDEO:

ATHLETIC TRAINER:

Rick Brunson

Shaun Brown

Oliver Winterbone

Jeff Boyer

#### **PRONUNCIATION GUIDE**

Mamadi Diane Mom-uh-dee Dee-on-ee Mustapha Farrakhan Moo-sta-fa Fair-uh-con Dave Leitao Lay-toe

Dave Leitao Lay-toe
Jerome Meyinsse Me-yin-see

Laurynas Mikalauskas La-ree-nus Mick-a-laus-cuss

Ryan Pettinella Pet-in-ella

Tunji Soroye Ton-jee Suh-roy-yay

Jamil Tucker Ja-mill Sammy Zeglinski Zuh-glin-ski



## **CAVALIER CAREER RECORD BOOK**

POII	NTS		ASS	ISTS	
1.	Bryant Stith (1989-92)	2,516	1.	John Crotty (1988-91)	683
2.	Jeff Lamp (1978-81)	2,317	2.	Jeff Jones (1979-82)	598
3.	Buzzy Wilkinson (1953-55)	2,233	3.	Donald Hand (1998-01)	529
4.	Ralph Sampson (1980-83)	2,228	4.	Othell Wilson (1981-84)	493
5.	Junior Burrough (1992-95)	1,970	5.	Harold Deane (1994-97)	468
6.	Wally Walker (1973-76)	1,849	6.	John Johnson (1985-88)	426
7.	Chris Williams (1999-02)	1,812	7.	Sean Singletary (2005-pres.)	412
8.	Harold Deane (1994-97)	1,763	8.	Cory Alexander (1992-95)	401
9.	Curtis Staples (1995-98)	1,757	9.	Barry Parkhill (1971-73)	369
10.	J.R. Reynolds (2004-07)	1,683	10.	J.R. Reynolds (2004-07)	317
11.	John Crotty (1988-91)	1,646		3ey	
12.	Bob McCarty (1954-56)	1,625	STE	AIS	
13.	Travis Watson (2000-03)	1,546	1.	Othell Wilson (1981-84)	222
14.	Richard Morgan (1986-89)	1,540	2.	Jeff Jones (1979-82)	189
15.	Sean Singletary (2005-pres.)	1,516		Chris Williams (1999-02)	189
16.	Donald Hand (1998-01)	1,486	4.	Harold Deane (1994-97)	179
17.	Othell Wilson (1981-84)	1,469	٦.	Donald Hand (1998-01)	179
18.	Barry Parkhill (1971-73)	1,437	6.	Bryant Stith (1989-92)	177
19.	Jim Connelly (1965-67)	1,426	7.	Richard Morgan (1986-89)	160
20.	Lee Raker (1978-81)	1,423	8.	Adam Hall (1999-02)	157
20.	Lee Nakei (1970-01)	1,423	9.	Bobby Stokes (1976-79)	154
2-D(	DINT FIELD GOALS		10.	Sean Singletary (2005-pres.)	148
1.	Curtis Staples (1995-98)	413	10.	Sean Singletary (2005-pres.)	140
- I.	Curus Stapies (1993-90)	413			
	Harold Doano (1004-07)	227	BI O	CKFD SHOTS	
2.	Harold Deane (1994-97)	237		<u>CKED SHOTS</u> Ralph Sampson (1980-83)	462
2. 3.	J.R. Reynolds (2004-07)	221	1.	Ralph Sampson (1980-83)	462 148
2. 3. 4.	J.R. Reynolds (2004-07) John Crotty (1988-91)	221 179			
2. 3. 4. <b>5.</b>	J.R. Reynolds (2004-07) John Crotty (1988-91) Sean Singletary (2005-pres.)	221 179 <b>172</b>	1. 2.	Ralph Sampson (1980-83) Chris Alexander (1993-96)	148
2. 3. 4. <b>5.</b> 6.	J.R. Reynolds (2004-07) John Crotty (1988-91) Sean Singletary (2005-pres.) Devin Smith (2003-05)	221 179 <b>172</b> 161	1. 2. 3. 4. 5.	Ralph Sampson (1980-83) Chris Alexander (1993-96) Travis Watson (2000-03) Kris Hunter (1997-99) Jason Clark (2002-05)	148 130
2. 3. 4. <b>5.</b>	J.R. Reynolds (2004-07) John Crotty (1988-91) Sean Singletary (2005-pres.) Devin Smith (2003-05) Donald Hand (1998-01)	221 179 <b>172</b> 161 156	1. 2. 3. 4. 5. 6.	Ralph Sampson (1980-83) Chris Alexander (1993-96) Travis Watson (2000-03) Kris Hunter (1997-99) Jason Clark (2002-05) Steve Castellan (1976-79)	148 130 126 112 108
2. 3. 4. <b>5.</b> 6. 7.	J.R. Reynolds (2004-07) John Crotty (1988-91) Sean Singletary (2005-pres.) Devin Smith (2003-05) Donald Hand (1998-01) Todd Billet (2003-04)	221 179 <b>172</b> 161 156 156	1. 2. 3. 4. 5. 6. 7.	Ralph Sampson (1980-83) Chris Alexander (1993-96) Travis Watson (2000-03) Kris Hunter (1997-99) Jason Clark (2002-05) Steve Castellan (1976-79) Chris Williams (1999-02)	148 130 126 112 108 97
2. 3. 4. 5. 6. 7.	J.R. Reynolds (2004-07) John Crotty (1988-91) Sean Singletary (2005-pres.) Devin Smith (2003-05) Donald Hand (1998-01) Todd Billet (2003-04) Cory Alexander (1992-95)	221 179 <b>172</b> 161 156 156	1. 2. 3. 4. 5. 6. 7.	Ralph Sampson (1980-83) Chris Alexander (1993-96) Travis Watson (2000-03) Kris Hunter (1997-99) Jason Clark (2002-05) Steve Castellan (1976-79) Chris Williams (1999-02) Junior Burrough (1992-95)	148 130 126 112 108 97 96
2. 3. 4. 5. 6. 7.	J.R. Reynolds (2004-07) John Crotty (1988-91) <b>Sean Singletary (2005-pres.)</b> Devin Smith (2003-05) Donald Hand (1998-01) Todd Billet (2003-04) Cory Alexander (1992-95) Roger Mason, Jr. (2000-02)	221 179 <b>172</b> 161 156 156 142 137	1. 2. 3. 4. 5. 6. 7. 8. 9.	Ralph Sampson (1980-83) Chris Alexander (1993-96) Travis Watson (2000-03) Kris Hunter (1997-99) Jason Clark (2002-05) Steve Castellan (1976-79) Chris Williams (1999-02) Junior Burrough (1992-95) Colin Ducharme (1997-00)	148 130 126 112 108 97 96 88
2. 3. 4. 5. 6. 7.	J.R. Reynolds (2004-07) John Crotty (1988-91) Sean Singletary (2005-pres.) Devin Smith (2003-05) Donald Hand (1998-01) Todd Billet (2003-04) Cory Alexander (1992-95)	221 179 <b>172</b> 161 156 156	1. 2. 3. 4. 5. 6. 7. 8. 9.	Ralph Sampson (1980-83) Chris Alexander (1993-96) Travis Watson (2000-03) Kris Hunter (1997-99) Jason Clark (2002-05) Steve Castellan (1976-79) Chris Williams (1999-02) Junior Burrough (1992-95) Colin Ducharme (1997-00) Olden Polynice (1984-86)	148 130 126 112 108 97 96 88 88
2. 3. 4. <b>5.</b> 6. 7.  9. 10.	J.R. Reynolds (2004-07) John Crotty (1988-91) Sean Singletary (2005-pres.) Devin Smith (2003-05) Donald Hand (1998-01) Todd Billet (2003-04) Cory Alexander (1992-95) Roger Mason, Jr. (2000-02) Adrian Joseph (2005-pres.)	221 179 <b>172</b> 161 156 156 142 137	1. 2. 3. 4. 5. 6. 7. 8. 9.	Ralph Sampson (1980-83) Chris Alexander (1993-96) Travis Watson (2000-03) Kris Hunter (1997-99) Jason Clark (2002-05) Steve Castellan (1976-79) Chris Williams (1999-02) Junior Burrough (1992-95) Colin Ducharme (1997-00)	148 130 126 112 108 97 96 88
2. 3. 4. 5. 6. 7. 9. 10	J.R. Reynolds (2004-07) John Crotty (1988-91) Sean Singletary (2005-pres.) Devin Smith (2003-05) Donald Hand (1998-01) Todd Billet (2003-04) Cory Alexander (1992-95) Roger Mason, Jr. (2000-02) Adrian Joseph (2005-pres.)	221 179 <b>172</b> 161 156 156 142 137	1. 2. 3. 4. 5. 6. 7. 8. 9.	Ralph Sampson (1980-83) Chris Alexander (1993-96) Travis Watson (2000-03) Kris Hunter (1997-99) Jason Clark (2002-05) Steve Castellan (1976-79) Chris Williams (1999-02) Junior Burrough (1992-95) Colin Ducharme (1997-00) Olden Polynice (1984-86)	148 130 126 112 108 97 96 88 88
2. 3. 4. 5. 6. 7. 9. 10 FRE 1.	J.R. Reynolds (2004-07) John Crotty (1988-91) Sean Singletary (2005-pres.) Devin Smith (2003-05) Donald Hand (1998-01) Todd Billet (2003-04) Cory Alexander (1992-95) Roger Mason, Jr. (2000-02) Adrian Joseph (2005-pres.)  E THROWS MADE Bryant Stith (1989-92)	221 179 <b>172</b> 161 156 156 142 137 <b>109</b>	1. 2. 3. 4. 5. 6. 7. 8. 9.	Ralph Sampson (1980-83) Chris Alexander (1993-96) Travis Watson (2000-03) Kris Hunter (1997-99) Jason Clark (2002-05) Steve Castellan (1976-79) Chris Williams (1999-02) Junior Burrough (1992-95) Colin Ducharme (1997-00) Olden Polynice (1984-86)	148 130 126 112 108 97 96 88 88
2. 3. 4. 5. 6. 7. 9. 10 FRE 1. 2.	J.R. Reynolds (2004-07) John Crotty (1988-91) Sean Singletary (2005-pres.) Devin Smith (2003-05) Donald Hand (1998-01) Todd Billet (2003-04) Cory Alexander (1992-95) Roger Mason, Jr. (2000-02) Adrian Joseph (2005-pres.)  E THROWS MADE Bryant Stith (1989-92) Buzzy Wilkinson (1953-55)	221 179 <b>172</b> 161 156 156 142 137 <b>109</b>	1. 2. 3. 4. 5. 6. 7. 8. 9.	Ralph Sampson (1980-83) Chris Alexander (1993-96) Travis Watson (2000-03) Kris Hunter (1997-99) Jason Clark (2002-05) Steve Castellan (1976-79) Chris Williams (1999-02) Junior Burrough (1992-95) Colin Ducharme (1997-00) Olden Polynice (1984-86)	148 130 126 112 108 97 96 88 88
2. 3. 4. 5. 6. 7. 9. 10 FRE 1. 2. 3.	J.R. Reynolds (2004-07) John Crotty (1988-91) Sean Singletary (2005-pres.) Devin Smith (2003-05) Donald Hand (1998-01) Todd Billet (2003-04) Cory Alexander (1992-95) Roger Mason, Jr. (2000-02) Adrian Joseph (2005-pres.)  E THROWS MADE Bryant Stith (1989-92) Buzzy Wilkinson (1953-55) Jeff Lamp (1978-81)	221 179 <b>172</b> 161 156 156 142 137 <b>109</b> 690 665 635	1. 2. 3. 4. 5. 6. 7. 8. 9.	Ralph Sampson (1980-83) Chris Alexander (1993-96) Travis Watson (2000-03) Kris Hunter (1997-99) Jason Clark (2002-05) Steve Castellan (1976-79) Chris Williams (1999-02) Junior Burrough (1992-95) Colin Ducharme (1997-00) Olden Polynice (1984-86)	148 130 126 112 108 97 96 88 88
2. 3. 4. 5. 6. 7.  9. 10 FRE 1. 2. 3. 4.	J.R. Reynolds (2004-07) John Crotty (1988-91) Sean Singletary (2005-pres.) Devin Smith (2003-05) Donald Hand (1998-01) Todd Billet (2003-04) Cory Alexander (1992-95) Roger Mason, Jr. (2000-02) Adrian Joseph (2005-pres.)  ETHROWS MADE Bryant Stith (1989-92) Buzzy Wilkinson (1953-55) Jeff Lamp (1978-81) Harold Deane (1994-97)	221 179 172 161 156 156 142 137 109 690 665 635 546	1. 2. 3. 4. 5. 6. 7. 8. 9.	Ralph Sampson (1980-83) Chris Alexander (1993-96) Travis Watson (2000-03) Kris Hunter (1997-99) Jason Clark (2002-05) Steve Castellan (1976-79) Chris Williams (1999-02) Junior Burrough (1992-95) Colin Ducharme (1997-00) Olden Polynice (1984-86)	148 130 126 112 108 97 96 88 88
2. 3. 4. 5. 6. 7. 9. 10 FRE 1. 2. 3. 4. 5.	J.R. Reynolds (2004-07) John Crotty (1988-91) Sean Singletary (2005-pres.) Devin Smith (2003-05) Donald Hand (1998-01) Todd Billet (2003-04) Cory Alexander (1992-95) Roger Mason, Jr. (2000-02) Adrian Joseph (2005-pres.)  ETHROWS MADE Bryant Stith (1989-92) Buzzy Wilkinson (1953-55) Jeff Lamp (1978-81) Harold Deane (1994-97) Donald Hand (1998-01)	221 179 172 161 156 156 142 137 109	1. 2. 3. 4. 5. 6. 7. 8. 9.	Ralph Sampson (1980-83) Chris Alexander (1993-96) Travis Watson (2000-03) Kris Hunter (1997-99) Jason Clark (2002-05) Steve Castellan (1976-79) Chris Williams (1999-02) Junior Burrough (1992-95) Colin Ducharme (1997-00) Olden Polynice (1984-86)	148 130 126 112 108 97 96 88 88
2. 3. 4. 5. 6. 7. 9. 10 FRE 1. 2. 3. 4. 5. 6.	J.R. Reynolds (2004-07) John Crotty (1988-91) Sean Singletary (2005-pres.) Devin Smith (2003-05) Donald Hand (1998-01) Todd Billet (2003-04) Cory Alexander (1992-95) Roger Mason, Jr. (2000-02) Adrian Joseph (2005-pres.)  ETHROWS MADE Bryant Stith (1989-92) Buzzy Wilkinson (1953-55) Jeff Lamp (1978-81) Harold Deane (1994-97) Donald Hand (1998-01) Junior Burrough (1992-95)	221 179 172 161 156 156 142 137 109 690 665 635 546 444 439	1. 2. 3. 4. 5. 6. 7. 8. 9.	Ralph Sampson (1980-83) Chris Alexander (1993-96) Travis Watson (2000-03) Kris Hunter (1997-99) Jason Clark (2002-05) Steve Castellan (1976-79) Chris Williams (1999-02) Junior Burrough (1992-95) Colin Ducharme (1997-00) Olden Polynice (1984-86)	148 130 126 112 108 97 96 88 88
2. 3. 4. 5. 6. 7. 9. 10 FRE 1. 2. 3. 4. 5. 6. 7.	J.R. Reynolds (2004-07) John Crotty (1988-91) Sean Singletary (2005-pres.) Devin Smith (2003-05) Donald Hand (1998-01) Todd Billet (2003-04) Cory Alexander (1992-95) Roger Mason, Jr. (2000-02) Adrian Joseph (2005-pres.)  E THROWS MADE Bryant Stith (1989-92) Buzzy Wilkinson (1953-55) Jeff Lamp (1978-81) Harold Deane (1994-97) Donald Hand (1998-01) Junior Burrough (1992-95) Ralph Sampson (1980-83)	221 179 172 161 156 156 142 137 109 690 665 635 546 444 439 427	1. 2. 3. 4. 5. 6. 7. 8. 9.	Ralph Sampson (1980-83) Chris Alexander (1993-96) Travis Watson (2000-03) Kris Hunter (1997-99) Jason Clark (2002-05) Steve Castellan (1976-79) Chris Williams (1999-02) Junior Burrough (1992-95) Colin Ducharme (1997-00) Olden Polynice (1984-86)	148 130 126 112 108 97 96 88 88
2. 3. 4. 5. 6. 7. 9. 10 FRE 1. 2. 3. 4. 5. 6. 7. 8.	J.R. Reynolds (2004-07) John Crotty (1988-91) Sean Singletary (2005-pres.) Devin Smith (2003-05) Donald Hand (1998-01) Todd Billet (2003-04) Cory Alexander (1992-95) Roger Mason, Jr. (2000-02) Adrian Joseph (2005-pres.)  E THROWS MADE Bryant Stith (1989-92) Buzzy Wilkinson (1953-55) Jeff Lamp (1978-81) Harold Deane (1994-97) Donald Hand (1998-01) Junior Burrough (1992-95) Ralph Sampson (1980-83) Sean Singletary (2005-pres.)	221 179 172 161 156 156 142 137 109 690 665 635 546 444 439 427 414	1. 2. 3. 4. 5. 6. 7. 8. 9.	Ralph Sampson (1980-83) Chris Alexander (1993-96) Travis Watson (2000-03) Kris Hunter (1997-99) Jason Clark (2002-05) Steve Castellan (1976-79) Chris Williams (1999-02) Junior Burrough (1992-95) Colin Ducharme (1997-00) Olden Polynice (1984-86)	148 130 126 112 108 97 96 88 88
2. 3. 4. 5. 6. 7. 9. 10 FRE 1. 2. 3. 4. 5. 6. 7. 8. 9.	J.R. Reynolds (2004-07) John Crotty (1988-91) Sean Singletary (2005-pres.) Devin Smith (2003-05) Donald Hand (1998-01) Todd Billet (2003-04) Cory Alexander (1992-95) Roger Mason, Jr. (2000-02) Adrian Joseph (2005-pres.)  ETHROWS MADE Bryant Stith (1989-92) Buzzy Wilkinson (1953-55) Jeff Lamp (1978-81) Harold Deane (1994-97) Donald Hand (1998-01) Junior Burrough (1992-95) Ralph Sampson (1980-83) Sean Singletary (2005-pres.) John Crotty (1988-91)	221 179 172 161 156 156 142 137 109 690 665 635 546 444 439 427 414 413	1. 2. 3. 4. 5. 6. 7. 8. 9.	Ralph Sampson (1980-83) Chris Alexander (1993-96) Travis Watson (2000-03) Kris Hunter (1997-99) Jason Clark (2002-05) Steve Castellan (1976-79) Chris Williams (1999-02) Junior Burrough (1992-95) Colin Ducharme (1997-00) Olden Polynice (1984-86)	148 130 126 112 108 97 96 88 88
2. 3. 4. 5. 6. 7. 9. 10 FRE 1. 2. 3. 4. 5. 6. 7. 8.	J.R. Reynolds (2004-07) John Crotty (1988-91) Sean Singletary (2005-pres.) Devin Smith (2003-05) Donald Hand (1998-01) Todd Billet (2003-04) Cory Alexander (1992-95) Roger Mason, Jr. (2000-02) Adrian Joseph (2005-pres.)  E THROWS MADE Bryant Stith (1989-92) Buzzy Wilkinson (1953-55) Jeff Lamp (1978-81) Harold Deane (1994-97) Donald Hand (1998-01) Junior Burrough (1992-95) Ralph Sampson (1980-83) Sean Singletary (2005-pres.)	221 179 172 161 156 156 142 137 109 690 665 635 546 444 439 427 414	1. 2. 3. 4. 5. 6. 7. 8. 9.	Ralph Sampson (1980-83) Chris Alexander (1993-96) Travis Watson (2000-03) Kris Hunter (1997-99) Jason Clark (2002-05) Steve Castellan (1976-79) Chris Williams (1999-02) Junior Burrough (1992-95) Colin Ducharme (1997-00) Olden Polynice (1984-86)	148 130 126 112 108 97 96 88 88



## 2007-08 Basketbal

## THE LAST TIME...

#### **VIRGINIA INDIVIDUALS**

- Scored 30 points: J.R. Reynolds (40) vs. Wake (1/21/07) Sean Singletary (37) vs. Gonzaga (1/3/07)
- Scored 40 points: J.R. Reynolds (40) vs. Wake (1/21/07)
- Two players with 20 points: J.R. Reynolds (28) and Sean Singletary (23) vs. Albany (3/16/07)
- Three players with 20 points: Chris Williams (27), Roger Mason, Jr. (22) and Donald Hand (20) vs. Duke (1/5/00)
- Four players with 20 points: Chris Williams (23), Donald Hand (22), Adam Hall (21), and Travis Watson (20) vs. Georgetown (3/15/00)
- A player with back-to-back 25-point games: J.R. Reynolds (28) vs. Albany (3/16/07) and (26) vs. Tennessee (3/18/07)
- One player scored in double figures: Adrian Joseph (10) vs. Puerto Rico-Mayaguez (12/21/06)
- Five players scored in double figures: Sean Singletary (19), Mamadi Diane (13), Laurynas Mikalauskas (12), Adrian Joseph (11) and J.R. Reynolds (11) vs. Longwood (2/13/07)
- Six players scored in double figures: Travis Watson (17), Roger Mason, Jr. (15), Chris Williams (15), Elton Brown (14), Jermaine Harper (12), and Adam Hall (10) vs. Grambling (12/30/01)
- Seven players scored in double figures: Cornel Parker (20), Junior Burrough (15), Ted Jeffries (14), Cory Alexander (13), Jason Williford (12), Yuri Barnes (11) and Doug Smith (11) vs. Clemson (1/13/93)
- Had 15 rebounds: Jason Cain (16) vs. Maryland (1/16/07)
- Had 20 rebounds: Travis Watson (20) vs. Wofford (1/2/03)
- Had 25 rebounds: Bob Mortell (25) vs. Washington & Lee (2/27/60)
- Two players with 10 rebounds: Mamadi Diane (11) and Ryan Pettinella (10) vs. Hampton (12/16/06)
- Three players with 10 rebounds: Yuri Barnes (13), Jason Willford (12) and Junior Burrough (11) vs. Rice (12/4/93)
- **Double-Double:** Adrian Joseph (11 pts, 11 rebs) vs. Drexel (11/20/07)
- Two players had a double-double: Mamadi Diane (10 pts, 11 rebs) and Ryan Pettinella (14 pts, 10 rebs) vs. Hampton (12/16/06)
- Three players had a double-double: Jason Williford (10 pts, 15 rebs), Ted Jeffries (23 pts, 10 rebs), and Cornel Parker (11 pts, 11 rebs) at William & Mary (1/25/93)
- **Double-Double with points and assists:** J.R. Reynolds (19 pts, 12 assts) vs. Virginia Tech (2/11/06)
- **Triple-Double:** Ralph Sampson (15 pts, 22 rebs, 10 blks) vs. Old Dominion (12/29/79)
- Four Double-Doubles in a row: Travis Watson (29 pts, 12 rebs) at NC State (2/6/02), (20 pts, 10 rebs) vs. Clemson (2/10/02), (17 pts, 10 rebs) vs. UNC (2/12/02), (13 pts, 12 rebs) at Wake (2/17/02)
- 20 points and 20 rebounds: Travis Watson (21 pts, 20 rebs) vs. Wofford (1/2/03)
- 10 assists: J.R. Reynolds (12) vs. Virginia Tech (2/11/06)
- 5 Blocked Shots: Jason Cain (5) vs. UNC (1/19/06)
- 5 Steals: Sean Singletary (5) vs. UNC (3/10/06)
- Led UVa in Points, Rebounds and Assists: Sean Singletary (25 pts, 6 rebs, 4 assts) at Clemson (2/25/06)
- Hit a last second shot to win a game: Sean Singletary vs. Duke (2/1/07) [jumper with one second in OT]; J.R. Reynolds vs. Loyola Marymount (12/23/04) [layup with 1.5 seconds in regulation]
- Played every minute: Sean Singletary vs. Virginia Tech (2/12/05)
- Played 40 or more minutes: Sean Singletary (43) and J.R. Reynolds (40) vs. Duke (2/1/07)

#### **VIRGINIA TEAM**

- Won in Overtime: vs. Duke, 68-66 (2/1/07)
- Lost in Overtime: vs. Florida State, 82-87 (1/11/06)
- Played Two Overtimes: vs. Maryland, L 89-92 (2/19/05)
- Played Three Overtimes: vs. Georgetown, L 111-115 (3/15/00)
   Shot 70 percent for a Half: 72.2% (13-18) vs. Wake Forest 2nd Half (2/24/96)
- Shot 60 percent in a Game: 61.0% (36-59) vs. LIU (11/17/00)
- Shot less than 30 percent in a Game: 27.9% (17-61) vs. North Carolina (3/10/06)
- Shot 90 percent from the free throw line: 94.7 % (18-19) vs. Georgia Tech (2/24/07)
- **Shot 50 percent from 3-point line:** 50.0% (8-16) vs. Drexel (11/20/07)
- Shot less than 30 percent in a half: 29.0% (9-31) in 2nd Half at Wake Forest (3/3/07)
- Shot less than 20 percent in a half: 18.9% (7-37) in the 1st half at Duke (1/13/01)
- Shot 55 percent or better and lost: 56.9% (29-51) vs. Duke (3/14/03)
- Attempted 50 FTs: 52 (made 34) vs. Howard (12/12/94)
- Made 30 FTs: 31 (36 att.) vs. Tennessee (3/18/07)
- Made 10 3-pt FGs: 12 at Arizona (11/17/07)
- Failed to make a 3-pt FG: at Georgia Tech (12/4/05)
- Had 50 rebounds: 52 vs. Longwood (2/13/07)
- Had 25 assists: 27 vs. Howard (11/21/01)
- Had 15 steals: 15 vs. Arizona (11/21/04)
- Had 10 blocks: 12 vs. Longwood (2/13/07)
- Scored 50 pts in a half: 51 vs. Howard, 2nd half (11/14/07)
- Scored 60 pts in a half: 60 vs. Gonzaga, 1st half (1/3/07)
- Scored 70 pts in a half: 70 vs. Coastal Carolina, 2nd half (10/20/00)
- Scored 100 pts (ACC): 103 vs. Maryland (1/16/07)
- Scored 100 pts (non-conf): 108 vs. Gonzaga (1/3/07)
- Scored under 20 pts in 1st half: 17 at Ga. Tech (12/4/05)
- Scored under 20 pts in 2nd half: 12 vs. UNC (2/11/98)
- Scored under 50 pts in a game: 49 at Stanford (3/14/06)

#### **OPPONENT INDIVIDUALS**

- **Scored 30 points:** Al Thornton (30), Florida St. (2/17/07)
- Scored 35 points: J.J. Redick (40), Duke (1/28/06)
- Scored 40 points: J.J. Redick (40), Duke (1/28/06)
- Scored 50 points: Len Chappell (50), Wake (2/12/62)
- Two players with 20 points: Brandon Costner (22) and Gavin Grant (20), NC State (3/9/07)
- Three players with 20 points: Juan Dixon (23), Chris Wilcox (21), and Lonny Baxter (20), at Maryland (3/3/02)
- Two players with 30 points: Trevor Powell (31) and Tony Smith (31), Marquette (2/3/90)
- Five players scored in double figures: Mike Jones (18), Ekene Ibekwe (17), Greivas Vasquez (17), James Gist (11) and D.J. Strawberry (11), Maryland (1/16/07)
- Six players scored in double figures: Chris Paul (21), Justin Gray (17), Eric Williams (15), Jamaal Levy (12), Taron Downey (11) and Vytas Danelius (10), Wake Forest (1/2/05)
- Seven players scored in double figures: Has not occured since at least the 1961-62 season
- **Double-Double:** Marqus Blakely (24 pts, 10 rbs), Vermont (11/11/07)
- Two players had a double-double: Kyle Visser (17 pts, 10 rebs) and L.D. Williams (13 pts, 10 rebs), at Wake (3/3/07)
- Had 15 rebounds: Al Thornton (16), Florida State (2/17/07)
- Had 20 rebounds: Tim Duncan (23), Wake (2/22/97)
- Had 10 assists: Andre Collins (10), Loyola (Md) (12/23/05)

- 5 Blocked Shots: Maurice Sumter (5), Longwood (2/13/07)
- 5 Steals: Jamon Gordon (5), at Virginia Tech (2/10/07)
- **Hit a last second shot to win a game:** Lawrence Hill of Stanford (1/7/07) [1.1 seconds in regulation]

#### **OPPONENT TEAM**

- Shot less than 30 percent in a Game: 25.8% (16-62) Longwood (2/13/07)
- Shot less than 30 percent in a Game (ACC): 29.0% (20-69), Wake Forest (2/24/96)
- Shot 60 percent in a Game: 62.3% (33-53), Utah (12/20/06)
- Shot 55 percent or better and lost: 55.2% (32-58), lowa State (12/31/03)
- Scored 100 pts: 110, North Carolina (1/29/05)
- Scored 60 pts in a half: 63, Gonzaga, 2nd half (1/3/07)
- Scored under 20 pts in 1st half: 19 at NC State (1/24/07)
- Scored under 20 pts in 2nd half: 18 at Richmond (11/22/05)
- Scored under 50 pts in a game: 49, Longwood (2/13/07)
- Had 25 assists: 26, North Carolina (1/29/05)
- Had 15 steals: 15, Providence (1/3/04)
- Had 10 blocks: 11 at Virginia Tech (2/10/07)
- Failed to make a 3-pt FG: vs. Arizona State (11/27/99)





### Sophomore • Guard • 6-2 • 186 • Newport News, Va. • Woodside H.S. • William & Mary

Min

14 11

20

26

0 17 11

#### **THIS SEASON:**

- Is eligible to play this season after sitting out games in 2006-07 after transferring from William
- Matched his UVa high with 11 points vs. Drexel, the third time in his first four games he had 11 points

Off-Def

0-1

2-6

0-0

0-1

2-4

0-0

0-0

0-0

Total

8

0

0 0

0 0

0 0

5

• Had five points and four assists at Arizona

**2007-08 GAME-BY GAME:** 

GP-GS

1-0

2-0

3-0

4-0

**Opponent** 

Vermont

at Arizona

Howard

Drexel

FG-FGA

4-6

4-8

2-3

3FG-3FGA

1-1

3-5

1-1

1-3

- Had 11 points and tied a career-high (including W&M) with eight rebounds vs. Howard
- Scored 11 points vs. Vermont in his Cavalier debut
- Had 10 points, four rebounds, and three assists in the exhibition vs. Carson-Newman

#### SINGLE GAME BESTS (at Virginia)

**POINTS** 

Season: 11 on three occasions Career: 11 on three occasions ACC:

REBOUNDS

8 vs. Howard (11/14/07) Season: 8 vs. Howard (11/14/07) Career: ACC:

**FG MADE** 

5 vs. Drexel (11/20/07) Season: 5 vs. Drexel (11/20/07) Career: ACC:

**FG ATTEMPTS** 

9 vs. Drexel (11/20/07) Season: 9 vs. Drexel (11/20/07) Career: ACC:

**3 PT FG MADE** 

3 vs. Howard (11/14/07) 3 vs. Howard (11/14/07) Season: Career:

ACC:

**3 PT FG ATTEMPTS** 

5 vs. Howard (11/14/07) Season: 5 vs. Howard (11/14/07) Career:

ACC:

FT MADE

2 vs. Vermont (11/11/07) Season: 2 vs. Vermont (11/11/07) Career: ACC:

FT ATTEMPTS

4 vs. Vermont (11/11/07) Season: Career: 4 vs. Vermont (11/11/07)

**ASSISTS** 

5 vs. Howard (11/14/07) Season: 5 vs. Howard (11/14/07) Career:

ACC:

**TURNOVERS** 

2 at Arizona (11/17/07) 2 at Arizona (11/17/07) Season: Career:

ACC:

**BLOCKS** Season: Career: ACC:

**STEALS** 

1 vs. Vermont (11/11/07), vs. Drexel (11/20/07) Season: 1 vs. Vermont (11/11/07), vs. Drexel (11/20/07) Career:

ACC:

**MINUTES** 26 vs. Drexel (11/20/07) Season: 26 vs. Drexel (11/20/07)

ACC:

Career:

CAREE	CAREER STATISTICS (at Virginia)															
Year	G-GS	Min-Avg.	FG-FGA	Pct.	3FG-3FGA	Pct.	FT-FTA	Pct.	Off-Def.	Reb-Avg.	PF-DQ	Ast	TO	Blk	Stl	Pts-Avg
2006-07	Did not play after transferring															
ACC										-						
2007-08	4-0	77-19.3	15-26	.577	6-10	.600	2-4	.500	2-8	10-2.5	4-0	10	3	0	2	38-9.5
ACC	0-0															
CAREER	4-0	77-19.3	15-26	.577	6-10	.600	2-4	.500	2-8	10-2.5	4-0	10	3	0	2	38-9.5
ACC																





Sophomore • Forward • 6-8 • 212 • Alexandria, Va. • Bishop Ireton H.S.

#### **THIS SEASON:**

**2007-08 GAME-BY GAME:** 

FG-FGA

0-0

3FG-3FGA

0-0

GP-GS

1-0

2-0

DNP

DNP

**Opponent** 

Vermont

at Arizona

Howard

Drexel

- Had two rebounds in two minutes of playing time in the season opener vs. Vermont
- · Had one rebound and one assist in four minutes of action in the exhibition vs. Carson-Newman

Off-Def

1-1

0-0

0-0

Total

0 0

#### SINGLE GAME BESTS

4 vs. UMES (11/26/06) Career: ACC:

**REBOUNDS** 

2 vs. Vermont (11/11/07) Season: 3 vs. UMES (11/26/06)

1 at Virginia Tech (2/10/07) ACC:

**FG MADE** Season:

1 vs. UMES (11/26/06), vs. Longwood (2/13/07) Career:

ACC:

**FG ATTEMPTS** Season:

1 vs. Howard (11/14/07) 2 vs. UMES (11/26/06), vs. Longwood (2/13/07) Career:

**3 PT FG MADE** Season:

1 vs. Longwood (2/13/07) Career:

ACC:

**3 PT FG ATTEMPTS** Season:

1 vs. UMES (11/26/06), vs. Longwood (2/13/07) Career:

ACC:

FT MADE Season:

Min

2 vs. UMES (11/26/06) Career: ACC:

FT ATTEMPTS Season:

Career: 4 vs. UMES (11/26/06)

**ASSISTS** Season: Career:

ACC:

**TURNOVERS** 

Season:

1 vs. Puerto Rico-Mayaguez (12/21/06)

Career: ACC:

**BLOCKS** 

Season:

Career: 1 vs. Longwood (2/13/07)

ACC:

**STEALS** Season: Career:

ACC:

**MINUTES** 


Season:

Career:

2 vs. Vermont (11/11/07), vs. Howard (11/14/07) 7 vs. UMES (11/26/06) 1 vs. Miami (2/3/07), at Virginia Tech (2/10/07) ACC:

CA	RFFR	STAT	ISTI	CS

Year	G-GS	Min-Avg.	FG-FGA	Pct.	3FG-3FGA	Pct.	FT-FTA	Pct.	Off-Def.	Reb-Avg.	PF-DQ	Ast	TO	Blk	Stl	Pts-Avg
2006-07	13-0	20-1.5	2-4	.500	1-2	.500	2-8	.250	1-5	6-0.5	2-0	0	1	1	0	7-0.5
ACC	3-0	2-0.7	0-0	.000	0-0	.000	0-0	.000	0-1	1-0.3	0-0	0	0	0	0	0-0.0
2007-08	2-0	4-2.0	0-1	.000	0-0	.000	0-0	.000	1-1	2-1.0	1-0	0	0	0	0	0-0.0
ACC	0-0															
CAREER	15-0	24-1.6	2-5	.400	1-2	.500	2-8	.250	2-6	8-0.5	3-0	0	1	1	0	7-0.5
ACC	3-0	2-0.7	0-0	.000	0-0	.000	0-0	.000	0-1	1-0.3	0-0	0	0	0	0	0-0.0





Junior • Guard/Forward • 6-5 • 201 • Potomac, Md. • DeMatha Catholic H.S.

#### **THIS SEASON:**

- Had 11 points and two rebounds vs. Drexel
- Scored nine points (3-3 3FG) and tied a career high with three blocks at Arizona
- Scored 14 points (5-8 FG, 4-7 3FG) against Howard
- Had 10 points and a team-high eight rebounds in the season opener vs. Vermont
- Had 19 points (8-10 FG) and a game-high eight rebounds and four steals in the exhibition vs. Carson-Newman

2007-	00 4		IE DV	CAN	ΛE.
200/-	·vo v	JAIV	IE-DI	UAN	/  [ .

CAREER CTATICTICS

Opponent	GP-GS	FG-FGA	3FG-3FGA	FT-FTA	Off-Def	Total	Α	TO	Blk	Stl	PF	Min	Pts
Vermont	1-1	4-7	1-3	1-3	1-7	8	1	4	0	0	2	29	10
Howard	2-2	5-8	4-7	0-0	1-1	2	1	2	0	1	2	20	14
at Arizona	3-3	3-4	3-3	0-0	0-1	1	1	3	3	0	2	36	9
Drevel	4-4	3-7	7-4	3-4	2-0	2	Λ	3	Λ	Λ	3	28	11

#### SINGLE GAME BESTS

**POINTS** 

14 vs. Howard (11/14/07) Season: Career: 26 vs. Maryland (1/16/07) 26 vs. Maryland (1/16/07) ACC:

**REBOUNDS** 

8 vs. Vermont (11/11/07) Season: Career: 11 vs. Hampton (12/16/06) ACC: 10 vs. Wake Forest (2/4/06)

**FG MADE** 

5 vs. Howard (11/14/07) Season: 9 vs. Maryland (1/16/07) Career: ACC: 9 vs. Maryland (1/16/07)

**FG ATTEMPTS** 

Season:

8 vs. Howard (11/14/07) 16 at Ga Tech (12/4/05), vs. Maryland (1/16/07) 16 at Ga Tech (12/4/05), vs. Maryland (1/16/07) Career: ACC:

4 vs. Howard (11/14/07) Season: Career: 5 vs. Arizona (11/12/06) 3 on 3 occasions ACC:

**3 PT FG ATTEMPTS** 

7 vs. Howard (11/14/07) Season: 8 at North Carolina (1/10/07) Career: 8 at North Carolina (1/10/07) ACC:

FT MADE

3 vs. Drexel (11/20/07) Season:

7 vs. Loyola (12/23/05), vs. UMES (11/26/06) Career: ACC:

6 vs. Maryland (1/16/07)

FT ATTEMPTS

4 vs. Drexel (11/20/07) Season: Career: 8 vs. Loyola (12/23/05) 7 vs. Maryland (1/16/07)

**ASSISTS** 

1 on three occasions Season: Career: 4 vs. Loyola (12/23/05) 3 on 3 occasions ACC:

**TURNOVERS** 

4 vs. Vermont (11/11/07) Season: 5 vs. Morgan State (11/19/06) 4 vs. Virginia Tech (3/1/07) Career: ACC:

**BLOCKS** 

Season: 3 at Arizona (11/17/07)

3 vs. Liberty (11/18/05), at Arizona (11/17/07) Career:

ACC: 2 on 4 occasions


**STEALS** 

1 vs. Howard (11/14/07) Season: 4 vs. Maryland (1/16/07) Career: ACC: 4 vs. Maryland (1/16/07)

**MINUTES** 

36 at Arizona (11/17/07) 39 vs. Duke (2/1/07) 39 vs. Duke (2/1/07) Season: Career: ACC:

CAREE	KSIAI	121172														
Year	G-GS	Min-Avg.	FG-FGA	Pct.	3FG-3FGA	Pct.	FT-FTA	Pct.	Off-Def.	Reb-Avg.	PF-DQ	Ast	TO	Blk	Stl	Pts-Avg
2005-06	30-11	668-22.3	65-193	.337	16-66	.242	35-43	.814	33-79	112-3.7	42-0	32	36	11	22	181-6.0
ACC	16-1	321-20.1	31-94	.330	<i>7-36</i>	.194	12-15	.800	20-39	<i>59-3.7</i>	22-0	17	17	3	10	81-5.1
2006-07	32-32	883-27.6	111-251	.442	42-120	.350	43-57	.754	34-78	112-3.5	61-3	38	42	13	26	307-9.6
ACC	16-16	446-27.9	49-132	.371	18-64	.281	18-27	.667	1 <i>7-37</i>	54-3.4	32-2	18	21	8	15	134-8.4
2007-08	4-4	113-28.3	15-26	.577	10-17	.588	4-7	.571	4-9	13-3.3	9-0	3	12	3	1	44-11.0
ACC	0-0															
CAREER	66-47	1664-25.2	191-470	.406	68-203	.335	82-107	.766	71-166	237-3.6	112-3	73	90	27	49	532-8.1
ACC	32-17	767-24.0	80-226	.354	25-100	.250	30-42	.714	37-76	113-3.5	54-2	35	38	11	25	215-6.7



# **M**USTAPHA



Freshman • Guard • 6-4 • 175 • Harvey, Ill. • Thornton Township H.S.

#### **THIS SEASON:**

**2007-08 GAME-BY GAME:** 

FG-FGA

0-2

2-6

0-0

0-1

3FG-3FGA

0-0

0-1

0-0

0-0

Off-Def

0-0

1-1

0-0

0-2

0-0

0-0

0-0

0-0

Total

0

2

0

0 0 0 0

0 0 0 0 0 2 0

GP-GS

1-0

2-0

3-0

4-0

**Opponent** 

Vermont

Howard

Drexel

at Arizona

- Scored his first career points (4) in 10 minutes of action vs. Howard
- Made his Cavalier debut vs. Vermont, playing four minutes
- Had 13 points and five rebounds in the exhibition game against Carson-Newman

## SINGLE GAME BESTS

**POINTS** 

4 vs. Howard (11/14/07) Career: 4 vs. Howard (11/14/07) ACC:

**REBOUNDS** 

2 vs. Howard (11/14/07), vs. Drexel (11/20/07) Season: 2 vs. Howard (11/14/07), vs. Drexel (11/20/07)

ACC:

**FG MADE** 

2 vs. Howard (11/14/07) Season: 2 vs. Howard (11/14/07) Career:

ACC:

**FG ATTEMPTS** 

6 vs. Howard (11/14/07) 6 vs. Howard (11/14/07) Season:

Career:

**3 PT FG MADE** 

Season: Career: ACC:

**3 PT FG ATTEMPTS** 

1 vs. Howard (11/14/07) Season: Career: 1 vs. Howard (11/14/07)

ACC:

Min

10

0

FT MADE

Season: Career:

ACC:

FT ATTEMPTS

Season: Career:

ACC:

**ASSISTS** 

1 vs. Howard (11/14/07) Season:

1 vs. Howard (11/14/07) Career: ACC:

**TURNOVERS** 

Season:

Career: ACC:

**BLOCKS** 

Season: Career:

ACC:

**STEALS** 

1 vs. Howard (11/14/07) Season: 1 vs. Howard (11/14/07)

Career: ACC:


**MINUTES** 

10 vs. Howard (11/14/07) 10 vs. Howard (11/14/07) Season:

Career: ACC:

CA	DEED	CTAT	CTICC
LA	KFFK	SIAI	121162

~/																
Year	G-GS	Min-Avg.	FG-FGA	Pct.	3FG-3FGA	Pct.	FT-FTA	Pct.	Off-Def.	Reb-Avg.	PF-DQ	Ast	TO	Blk	Stl	Pts-Avg
2007-08	4-0	19-4.8	2-9	.222	0-1	.000	0-0	.000	1-3	4-1.0	3-0	1	0	0	1	4-1.0
ACC	0-0															
CAREER	4-0	19-4.8	2-9	.222	0-1	.000	0-0	.000	1-3	4-1.0	3-0	1	0	0	1	4-1.0
ACC	0-0															





### Sophomore • Forward/Guard • 6-6 • 245 • Corona, N.Y. • Brewster Academy

#### **THIS SEASON:**

**2007-08 GAME-BY GAME:** 

1-0

2-0

3-0

DNP

**Opponent** 

Vermont

Howard

Drexel

at Arizona

FG-FGA

0-1

1-2

0-1

3FG-3FGA

0-0

0-0

0-0

Off-Def

0-0

1-5

0-0

0-0

0-0

0-0

Total

0

6

0

0 0

0

0

- Scored two points and had six rebounds vs. Howard
- Played two minutes in the season opener vs. Vermont

#### SINGLE GAME BESTS

**POINTS** 

2 vs. Howard (11/14/07) Season: 16 vs. Morgan State (11/19/06) 14 vs. NC State (12/3/06) Career: ACC:

**REBOUNDS** 6 vs. Howard (11/14/07) Season:

8vs.MorganSt(11/19/06),vs.PR-Mayaguez(12/21/06) 6 vs. NC State (12/3/06) ACC:

**FG MADE** 

1 vs. Howard (11/14/07) Season: 7 vs. Morgan State (11/19/06) Career: ACC: 5 vs. NC State (12/3/06)

**FG ATTEMPTS** 

2 vs. Howard (11/14/07) 12 vs. Morgan State (11/19/06) Season: Career:

6 on 4 occasions

**3 PT FG MADE** 

Season:

1 on 9 occasions Career: ACC: 1 on 6 occasions

**3 PT FG ATTEMPTS** 

Season:

3 vs. UMES (11/26/06) Career:

ACC: 2 vs. NC State (12/3/06), vs. Miami (2/3/07)

FT MADE

Min

0

Season:

3 vs. Arizona (11/12/06), vs. NC State (12/3/06) Career: ACC:

3 vs. NC State (12/3/06)

FT ATTEMPTS Season:

Career: 4 on 3 occasions

4 vs. NC State (12/3/06), at Va. Tech (2/10/07)

**ASSISTS** 

Season:

Career:

4 vs. Gonzaga (1/3/07) 1 at Clemson (1/28/07), vs. Ga. Tech (2/24/07) ACC:

**TURNOVERS** 

2 vs. Howard (11/14/07) 5 vs. Morgan State (11/19/06) 3 vs. Maryland (1/16/07) Season: Career:

ACC:

**BLOCKS** 

Season:

Career: 2 vs. Longwood (2/13/07)

1 vs. Georgia Tech (2/24/07) ACC:

**STEALS** 

Season:

1 on 6 occasions Career:

ACC: 1 on 5 occasions


**MINUTES** 

Season:

9 vs. Howard (11/14/07) 26 vs. Puerto Rico-Mayaguez (12/21/06) 22 at Virginia Tech (2/10/07) Career: ACC:

**CAREER STATISTICS** 

Year	G-GS	Min-Avg.	FG-FGA	Pct.	3FG-3FGA	Pct.	FT-FTA	Pct.	Off-Def.	Reb-Avg.	PF-DQ	Ast	TO	Blk	Stl	Pts-Avg
2006-07	32-3	444-13.9	45-121	.372	9-36	.250	16-24	.667	39-64	103-3.2	48-0	13	31	9	6	115-3.6
ACC	16-0	189-11.8	22-53	.415	5-15	.333	8-13	.615	15-28	43-2.7	25-0	2	16	1	5	<i>57-3.6</i>
2007-08	3-0	13-4.3	1-4	.250	0-0	.000	0-0	.000	1-5	6-2.0	2-0	0	3	0	0	2-0.7
ACC	0-0															
CAREER	35-3	457-13.1	46-125	.368	9-36	.250	16-24	.667	40-69	109-3.1	50-0	13	34	9	6	117-3.3
ACC	16-0	189-11.8	22-53	.415	5-15	.333	8-13	.615	15-28	43-2.7	25-0	2	16	1	5	<i>57-3.6</i>





### Freshman • Guard • 6-4 • 193 • Chester, Pa. • Monsignor Bonner H.S.

#### **THIS SEASON:**

**2007-08 GAME-BY GAME:** 

FG-FGA

3-4

4-9

5-8

1-3

0-0

0-2

5-7

0-0

GP-GS

1-1

2-2

3-3

**Opponent** 

Vermont

at Arizona

Howard

Drexel

- Has started all four games of his rookie season
- Scored a career-high 15 points (5-7 3FG) at Arizona
- $\bullet$  Had first career double-figure scoring game with 10 points vs. Howard
- Started the season opener vs. Vermont, his collegiate debut, and had eight points and six rebounds

Off-Def

1-5

2-1

0-1

0-2

2-3

2-4

0-0

0-0

Total

6

3

0

0 0

0

0 0

• Had 12 points and six rebounds in a start in the exhibition against Carson-Newman

#### SINGLE GAME BESTS

**POINTS** 

15 at Arizona (11/17/07) Career: 15 at Arizona (11/17/07) ACC:

**REBOUNDS** 

6 vs. Vermont (11/11/07) Season: 6 vs. Vermont (11/11/07) Career: ACC:

**FG MADE** 

5 at Arizona (11/17/07) Season: 5 at Arizona (11/17/07) Career:

ACC:

**FG ATTEMPTS** 9 vs. Howard (11/14/07) Season: 9 vs. Howard (11/14/07) Career:

ACC:

**3 PT FG MADE** 5 at Arizona (11/17/07) 5 at Arizona (11/17/07) Season: Career:

ACC:

**3 PT FG ATTEMPTS** 

7 at Arizona (11/17/07) 7 at Arizona (11/17/07) Season: Career:

ACC:

Min

23

21 10

21 15

1

8

FT MADE

2 vs. Vermont (11/11/07), vs. Howard (11/14/07) Season: 2 vs. Vermont (11/11/07), vs. Howard (11/14/07) Career:

ACC:

FT ATTEMPTS

4 vs. Howard (11/14/07) Season: Career: 4 vs. Howard (11/14/07)

**ASSISTS** 

2 vs. Howard (11/14/07) Season: 2 vs. Howard (11/14/07) Career:

ACC:

**TURNOVERS** 

3 at Arizona (11/17/07) 3 at Arizona (11/17/07) Career: ACC:

Season:

**BLOCKS** Season:

1 on three occasions Career: 1 on three occasions

ACC:

**STEALS** 

3 vs. Howard (11/14/07) Season: 3 vs. Howard (11/14/07) Career:

ACC:

MINUTES

23 vs. Vermont (11/11/07) 23 vs. Vermont (11/11/07) Season: Career:

ACC:

**CAREER STATISTICS** 

Year	G-GS	Min-Avg.	FG-FGA	Pct.	3FG-3FGA	Pct.	FT-FTA	Pct.	Off-Def.	Reb-Avg.	PF-DQ	Ast	TO	Blk	Stl	Pts-Avg	
2007-08	4-4	74-18.5	13-24	.542	5-9	.556	4-7	.571	3-9	12-3.0	4-0	3	7	3	3	35-8.8	
ACC	0-0																
CAREER	4-4	74-18.5	13-24	.542	5-9	.556	4-7	.571	3-9	12-3.0	4-0	3	7	3	3	35-8.8	
ACC																	





### Senior • Forward • 6-7 • 201 • San Fernando, Trinidad • Brewster Academy

#### **THIS SEASON:**

• Co-captain for the 2007-08 season

**2007-08 GAME-BY GAME:** 

FG-FGA

2-10

1-2

4-9

3FG-3FGA

5-8

1-5

0-1

1-4

GP-GS

1-1

2-2

3-3

**Opponent** 

Vermont

at Arizona

Howard

Drexel

- Posted his first career double-double with 11 points and a career-high 11 rebounds vs. Drexel
- Scored four points at Arizona, including two free throws in the final minute
- Had 19 points against Vermont in the season opener, tying career highs with five 3-point field goals and three assists

Off-Def

0-6

1-4

2-1

0-0

0-0

2-2

Total

6

5

0 0

0

• Had a game-high 22 points in the exhibition against Carson-Newman

## SINGLE GAME BESTS

**POINTS** 

Season: 19 vs. Vermont (11/11/07) Career: 24 vs. Loyola (12/23/05) 19 vs. Wake Forest (1/2/05) ACC:

REBOUNDS

11 vs. Drexel (11/20/07) Season: 11 vs. Drexel (11/20/07) Career:

ACC: 8 at NC State (2/1/06), vs. Wake (2/4/06)

**FG MADE** 

7 vs. Vermont (11/11/07) Season: 9 vs. Loyola (12/23/05) Career: ACC: 7 vs. Wake Forest (1/2/05)

**FG ATTEMPTS** 

11 vs. Vermont (11/11/07) Season:

14vs.Loyola (12/23/05), vs. PR-Mayaguez (12/21/06) Career:

ACC: 12 vs. Wake Forest (1/2/05)

5 vs. Vermont (11/11/07) 5 on three occasions Season: Career: 5 vs. Florida State (2/17/07) ACC:

**3 PT FG ATTEMPTS** 

8 vs. Vermont (11/11/07) Season: Career:

9 vs. Puerto Rico-Mayaguez (12/21/06) 8 vs. Wake Forest (2/4/06) ACC:

FT MADE

Min 19

31

22 4

30

11

0 22 5

2 at Arizona (11/17/07), vs. Drexel (11/20/07) Season: 4 vs. Northwestern (11/30/05), vs. Clemson (1/7/06) Career: ACC:

4 vs. Clemson (1/7/06)

**FT ATTEMPTS** 

2 at Arizona (11/17/07), vs. Drexel (11/20/07) Season:

Career: 4 on 4 occasions

4 vs. Clemson (1/7/06), 4 vs. Va. Tech (2/11/06)

**ASSISTS** 

3 vs. Vermont (11/11/07) Season:

3 on 5 occasions Career:

3 at Maryland (2/7/06), vs. NC State (12/3/06) ACC:

**TURNOVERS** 

1 vs. Vermont (11/11/07), at Arizona (11/17/07) Season:

5 vs. Liberty (11/18/05) 3 vs. Virginia Tech (2/11/06) Career: ACC:

**BLOCKS** 

1 vs. Vermont (11/11/07) Season: Career: 2 on 5 occasions 2 at NC State (2/1/06) ACC:

**STEALS** 

2 vs. Howard (11/14/07) Season:


3 vs. Duke (1/16/05), vs. Utah (12/20/06) Career: ACC:

3 vs. Duke (1/16/05)

**MINUTES** 

31 vs. Vermont (11/11/07) 40 vs. Virginia Tech (2/11/06) 40 vs. Virginia Tech (2/11/06) Season: Career: ACC:

CAREE	R STAT	ISTICS														
Year	G-GS	Min-Avg.	FG-FGA	Pct.	3FG-3FGA	Pct.	FT-FTA	Pct.	Off-Def.	Reb-Avg.	PF-DQ	Ast	TO	Blk	Stl	Pts-Avg
2004-05	23-6	322-14.0	37-93	.398	14-41	.341	9-13	.692	9-18	27-1.2	21-0	8	12	3	10	97-4.2
ACC	11-5	195-17.7	21-53	.396	12-26	.462	7-7	1.000	7-10	17-1.5	14-0	6	5	1	6	61-5.5
2005-06	30-19	857-28.6	103-256	.402	46-136	.338	31-42	.738	32-102	134-4.5	46-1	16	45	19	11	283-9.4
ACC	16-14	465-29.1	53-132	.402	25-74	.338	15-18	.833	14-60	74-4.6	21-0	9	20	7	5	146-9.1
2006-07	31-3	686-22.1	88-199	.442	42-121	.347	6-8	.750	33-76	109-3.5	39-0	29	26	7	11	224-7.2
ACC	16-0	308-19.3	37-92	.402	21-62	.339	0-0	.000	12-34	46-2.9	20-0	11	11	5	2	95-5.9
2007-08	4-4	105-26.3	14-32	.438	7-18	.389	4-4	1.000	5-20	25-6.3	6-0	6	2	1	3	39-9.8
ACC	0-0															
CAREER	88-32	1970-22.4	242-580	.417	109-316	.345	50-67	.746	79-216	295-3.4	112-1	59	85	30	35	643-7.3
ACC	43-19	968-22.5	111-277	.401	58-162	.358	22-25	.880	33-104	137-3.2	55-0	26	36	13	13	302-7.0



# **JEROME EYINSSE**



Sophomore • Forward/Center • 6-8 • 245 • Baton Rouge, La. • McKinley H.S.

#### **THIS SEASON:**

- Has made every field goal attempt (3-3) this season

- Had seven points and seven rebounds in 14 minutes of action in the exhibition against Carson-Newman

#### SINGLE GAME BESTS

4 vs. Vermont (11/11/07) Season: Career: 9 vs. UMES (11/26/06)

ACC:

**REBOUNDS** 2 vs. Vermont (11/11/07) Season: 6 vs. UNC Asheville (11/22/06)

ACC:

**FG MADE** 

2 vs. Vermont (11/11/07) Season: 2 on three occasions Career:

ACC:

**FG ATTEMPTS** 2 vs. Vermont (11/11/07) 4 vs. PR-Mayaguez (12/21/06) 1 vs. Miami (2/3/07) Season:

Career:

**3 PT FG MADE** 

Season: Career: ACC:

**3 PT FG ATTEMPTS** 

Season: Career: ACC:

FT MADE

Min

2

10

5

2 0

0

Season:

5 vs. UMES (11/26/06) Career: ACC:

FT ATTEMPTS Season:

Career: 6 vs. UMES (11/26/06)

**ASSISTS** Season:

1 vs. American (12/28/06) Career:

ACC:

**TURNOVERS** Season: 2 vs. Vermont (11/11/07)
Career: 2 vs. UMES (11/26/06), vs. Vermont (11/11/07)

Career:

ACC:

**BLOCKS** Season:

Career: 1 vs. UMES (11/26/06), vs. Hampton (12/16/06)

ACC:

**STEALS** 

Season:

2 vs. PR-Mayaguez (12/21/06) Career: ACC:

**MINUTES** 

10 vs. Vermont (11/11/07) Season:

18 vs. PR-Mayaguez (12/21/06) 3 vs. Wake (1/21/07), at Clemson (1/28/07) Career: ACC:

	Scored	two	poir
•	ocorca	LIVO	POII

nts vs. Howard

**2007-08 GAME-BY GAME:** 

FG-FGA

2-2

1-1

0-0

3FG-3FGA

0-0

FT-FTA

0-0

0-0

0-0

Off-Def

1-1

1-0

0-1

Total

1

GP-GS

1-0

2-0

DNP

3-0

**Opponent** 

Vermont

at Arizona

Howard

Drexel

• Had four points and two rebounds in the season opener vs. Vermont

## **CAREER STATISTICS**

~/ !!!!		101140														
Year	G-GS	Min-Avg.	FG-FGA	Pct.	3FG-3FGA	Pct.	FT-FTA	Pct.	Off-Def.	Reb-Avg.	PF-DQ	Ast	TO	Blk	Stl	Pts-Avg
2006-07	15-0	100-6.7	4-11	.364	0-0	.000	9-13	.692	3-17	20-1.3	15-0	1	4	2	2	17-1.1
ACC	4-0	8-2.0	0-1	.000	0-0	.000	0-0	.000	0-0	0-0.0	3-0	0	0	0	0	0-0.0
2007-08	3-0	17-5.7	3-3	1.000	0-0	.000	0-0	.000	2-2	4-1.3	2-0	0	2	0	0	6-2.0
ACC	0-0															
CAREER	18-0	117-6.5	7-14	.500	0-0	.000	9-13	.692	5-19	24-1.3	17-0	1	6	2	2	23-1.3
ACC	4-0	8-2.0	0-1	.000	0-0	.000	0-0	.000	0-0	0-0.0	3-0	0	0	0	0	0-0.0



# **AURYNAS**

Junior • Forward • 6-8 • 246 • Palanga, Lithuania • Blue Ridge School

#### **THIS SEASON:**

- Had six points and a season-high six rebounds at Arizona
- Scored five points vs. Howard
- Had eight points and four rebounds in the season opener vs. Vermont

#### **2007-08 GAME-BY GAME:**

CAREER CTATICTICS

Opponent	GP-GS	FG-FGA	3FG-3FGA	FT-FTA	Off-Def	Total	Α	TO	Blk	Stl	PF	Min	Pts
Vermont	1-0	2-2	0-0	4-6	2-2	4	0	1	0	0	2	19	8
Howard	2-0	2-3	0-0	1-4	1-0	1	0	0	0	0	3	14	5
at Arizona	3-0	3-4	0-0	0-0	1-5	6	0	0	0	1	1	23	6
Drevel	4-0	0-2	0-0	1-7	1_0	1	1	Λ	Λ	1	1	16	1

#### SINGLE GAME BESTS

**POINTS** 

Season: 8 vs. Vermont (11/11/07) 14 vs. Liberty (11/18/05) 12 vs. Miami (1/24/06) Career: ACC:

**REBOUNDS** 

6 at Arizona (11/17/07) Season: Career: 12 vs. Virginia Tech (3/9/06) ACC: 12 vs. Virginia Tech (3/9/06)

**FG MADE** 

3 at Arizona (11/17/07) Season: Career:

6 vs. Liberty (11/18/05) 5 vs. UNC (1/19/06), vs. Miami (1/24/06) ACC:

**FG ATTEMPTS** 

4 at Arizona (11/17/07) 11 vs. Loyola (12/23/05) Season: Career: 9 vs. North Carolina (1/19/06)

**3 PT FG MADE** 

Season: Career: ACC:

**3 PT FG ATTEMPTS** 

Season:

1 vs. Appalachian State (12/19/06) Career:

ACC:

FT MADE

4 vs. Vermont (11/11/07) Season: 5 vs. Virginia Tech (3/9/06) Career: ACC: 5 vs. Virginia Tech (3/9/06)

FT ATTEMPTS

6 vs. Vermont (11/11/07) Season: Career: 8 vs. Virginia Tech (3/9/06), vs. Morgan St. (11/19/06)

8 vs. Virginia Tech (3/9/06)

**ASSISTS** 

1 vs. Drexel (11/20/07) 3 vs. Miami (2/3/07) Season: Career: 3 vs. Miami (2/3/07) ACC:

**TURNOVERS** 

Season:

1 vs. Vermont (11/11/07) 4 vs. Liberty (11/18/05), vs. Hartford (12/31/05) Career:

ACC: 2 on seven occasions

**BLOCKS** 

Season:

Career: 2 on three occasions

2 vs. Boston College (2/21/06) ACC:

**STEALS** 

**MINUTES** 

1 at Arizona (11/17/07), vs. Drexel (11/20/07) Season:

1 on 14 occasions Career: ACC: 1 on 5 occasions

Season:

23 at Arizona (11/17/07) 34 at UNC (3/1/06), at Stanford (3/14/06) 34 at North Carolina (3/1/06) Career:

ACC:

CAREE	KSIAI	121172														
Year	G-GS	Min-Avg.	FG-FGA	Pct.	3FG-3FGA	Pct.	FT-FTA	Pct.	Off-Def.	Reb-Avg.	PF-DQ	Ast	TO	Blk	Stl	Pts-Avg
2005-06	30-12	709-23.6	79-139	.568	0-0	.000	27-50	.540	66-70	136-4.5	87-3	2	37	9	10	185-6.2
ACC	16-1	372-23.3	39-74	.527	0-0	.000	12-21	.571	35-33	68-4.3	50-2	1	16	4	4	90-5.6
2006-07	30-12	370-12.3	41-74	.554	0-1	.000	30-51	.588	30-30	60-2.0	54-1	13	16	7	2	112-3.7
ACC	14-10	176-12.6	19-35	.543	0-0	.000	8-15	.533	17-14	31-2.2	25-0	7	7	2	1	46-3.3
2007-08	4-0	72-18.0	7-11	.636	0-0	.000	6-12	.500	5-7	12-3.0	7-0	1	1	0	2	20-5.0
ACC	0-0															
CAREER	64-24	1151-18.0	127-224	.567	0-1	.000	63-113	.558	101-107	208-3.3	148-4	16	54	16	14	317-5.0
ACC	30-11	548-18.3	58-109	.532	0-0	.000	20-36	.556	52-47	99-3.3	<i>75-2</i>	8	23	6	5	136-4.5





Senior • Forward/Center • 6-9 • 249 • Webster, N.Y. • McQuaid Jesuit H.S. • Penn

#### **THIS SEASON:**

- Had four rebounds at Arizona and vs. Drexel
- Scored five points and grabbed five rebounds (all offensive) vs. Howard
- Had four points, five rebounds, and a career-high two assists vs. Vermont
- Had four points and five rebounds in the exhibition against Carson-Newman

### SINGLE GAME BESTS (at Virginia)

**POINTS** 

Season: 5 vs. Howard (11/14/07) Career: 14 vs. Hampton (12/16/06) ACC: 7 vs. NC State (12/3/06)

**REBOUNDS** 

5 vs. Vermont (11/11/07), vs. Howard (11/14/07) Season: 10 vs. Hampton (12/16/06) Career:

ACC: 4 on three occasions

**FG MADE** 

2 vs. Vermont (11/11/07), vs. Howard (11/14/07) Season:

6 vs. Hampton (12/16/06) Career: ACC: 3 vs. NC State (12/3/06)

**FG ATTEMPTS** 

3 vs. Vermont (11/11/07), vs. Howard (11/14/07) 6 vs. Hampton (12/16/06) Season:

Career: 4 vs. NC State (12/3/06)

**3 PT FG MADE** 

Season: Career: ACC:

**3 PT FG ATTEMPTS** 

Season: Career: ACC:

FT MADE

1 vs. Howard (11/14/07) Season:

2 vs. Hampton (12/16/06), vs. App. St (12/19/06) Career:

ACC: 1 on three occasions

FT ATTEMPTS

2 on three occasions Season: Career: 6 vs. Hampton (12/16/06) 3 vs. NC State (12/3/06)

**ASSISTS** 

2 vs. Vermont (11/11/07) 2 vs. Vermont (11/11/07) Season: Career: ACC: 1 vs. Georgia Tech (2/24/07)

**TURNOVERS** 

1 vs. Vermont (11/11/07), vs. Howard (11/14/07) Season:

Career:

1 on nine occasions 1 vs. FSU (2/17/07), vs. Va. Tech (3/1/07) ACC:

**BLOCKS** 

Season: 1 vs. Howard (11/14/07) Career: 1 on three occasions 1 at Wake Forest (3/3/07) ACC:

**STEALS** 

1 at Arizona (11/17/07) Season: 1 on three occasions Career: ACC: 1 vs. NC State (12/3/06)

**MINUTES** 


21 vs. Howard (11/14/07) 24 vs. Hampton (12/16/06), vs. App. St. (12/19/06) 22 vs. NC State (12/3/06) Season: Career:

ACC:

CAREE	REER STATISTICS (at Virginia)															
Year	G-GS	Min-Avg.	FG-FGA	Pct.	3FG-3FGA	Pct.	FT-FTA	Pct.	Off-Def.	Reb-Avg.	PF-DQ	Ast	TO	Blk	Stl	Pts-Avg
2006-07	23-7	229-10.0	28-40	.700	0-0	.000	9-37	.243	30-28	58-2.5	47-0	1	7	2	2	65-2.8
ACC	10-0	82-8.2	6-7	.857	0-0	.000	3-11	.273	7-7	14-1.4	18-0	1	2	1	1	15-1.5
2007-08	4-4	55-13.8	4-9	.444	0-0	.000	1-6	.167	11-7	18-4.5	11-0	2	2	1	1	9-2.3
ACC	0-0															
CAREER	27-11	284-10.5	32-49	.653	0-0	.000	10-43	.233	41-35	76-2.8	58-0	3	9	3	3	74-2.7
ACC	10-0	82-8 2	6-7	857	0-0	000	3-11	273	7-7	14-14	18-0	1	2	1	1	15-15

**2007-08 GAME-BY GAME:** FG-FGA 3FG-3FGA FT-FTA Off-Def Total A TO Blk Stl PF Min Pts

Vermont	1-1	2-3	0-0	0-2	2-3	5	2	1	0	0	3	9	4	
Howard	2-2	2-3	0-0	1-2	5-0	5	0	1	1	0	1	21	5	
at Arizona	3-3	0-1	0-0	0-2	1-3	4	0	0	0	1	4	17	0	
Drexel	4-4	0-2	0-0	0-0	3-1	4	0	0	0	0	3	8	0	



## Freshman • Forward • 6-8 • 233 • Chesapeake, Va. • Hargrave Military Academy

#### THIS SEASON:

- Had five points (5-6 FT) and five rebounds vs. Drexel
- Had seven points (3-4 FG) and six rebounds vs. Howard
- Had two points (2-2 FT) vs. Vermont, his collegiate debut

Opponent	GP-GS	FG-FGA	3FG-3FGA	FT-FTA	Off-Def	Total	Α	TO	Blk	Stl	PF	Min	Pts
Vermont	1-0	0-1	0-0	2-2	1-0	1	0	0	0	0	0	2	2
Howard	2-0	3-4	1-1	0-1	2-4	6	1	0	0	2	0	14	7
at Arizona	DNP												
Droval	3-0	0_2	0-0	5-6	3_2	5	Λ	Λ	Λ	1	2	12	5

#### SINGLE GAME BESTS

**POINTS** 

7 vs. Howard (11/14/07) 7 vs. Howard (11/14/07) Career: ACC:

**REBOUNDS** 

6 vs. Howard (11/14/07) Season: 6 vs. Howard (11/14/07) ACC:

**FG MADE** 

3 vs. Howard (11/14/07) Season: 3 vs. Howard (11/14/07) Career: ACC:

**FG ATTEMPTS** 

4 vs. Howard (11/14/07) 4 vs. Howard (11/14/07) Season: Career: ACC:

**3 PT FG MADE** 

1 vs. Howard (11/14/07) Season: Career: 1 vs. Howard (11/14/07)

ACC:

**3 PT FG ATTEMPTS** 

Season: 1 vs. Howard (11/14/07) Career: 1 vs. Howard (11/14/07)

ACC:

FT MADE

5 vs. Drexel (11/20/07) Season: 5 vs. Drexel (11/20/07) Career: ACC:

FT ATTEMPTS

**Season:** 6 vs. Drexel (11/20/07) Career: 6 vs. Drexel (11/20/07)

**ASSISTS** 

1 vs. Howard (11/14/07) Season: 1 vs. Howard (11/14/07) Career:

ACC:

Season:

**TURNOVERS** 

Career: ACC: **BLOCKS** 

Season: Career: ACC:

**STEALS** 

2 vs. Howard (11/14/07) Season: 2 vs. Howard (11/14/07) Career:

ACC:

**MINUTES** 14 vs. Howard (11/14/07) 14 vs. Howard (11/14/07) Season:

Career: ACC:

**CAREER STATISTICS** Ast TO Blk Stl G-GS Min-Avg. FG-FGA Pct. 3FG-3FGA Pct. FT-FTA Pct. Off-Def. Reb-Avg. PF-DQ 2007-08 3-0 29-9.7 3-7 .429 1-1 1.000 7-9 6-6 12-4.0 2-0 0 0 3 14-4.7 ACC CAREER 0-0 3-0 29-9.7 3-7 .429 1-1 1.000 7-9 .778 6-6 12-4.0 2-0 1 0 0 3 14-4.7 ACC 0-0



# **ERRILL**



Freshman • Forward • 6-9 • 215 • New York, N.Y. • Phillips Academy Andover

#### THIS SEASON:

- Made collegiate debut vs. Howard and scored two points
- Played two minutes in the exhibition against Carson-Newman

## **2007-08 GAME-BY GAME:**

Opponent	GP-GS	FG-FGA	3FG-3FGA	FT-FTA	Off-Def	Total	Α	TO	Blk	Stl	PF	Min	Pts
Vermont	DNP												
Howard	1-0	1-1	0-0	0-0	0-0	0	0	0	0	0	0	2	2
at Arizona	DNP												
Drexel	DNP												

**SINGLE GAME BESTS** 

2 vs. Howard (11/14/07) Season: 2 vs. Howard (11/14/07) Career:

ACC:

**REBOUNDS** Season:

Career:

ACC:

**FG MADE** 

1 vs. Howard (11/14/07) Season:

1 vs. Howard (11/14/07) Career:

**FG ATTEMPTS** 

Season: 1 vs. Howard (11/14/07) Career: 1 vs. Howard (11/14/07)

**3 PT FG MADE** 

Season: Career:

ACC:

**3 PT FG ATTEMPTS** 

Season: Career:

ACC:

FT MADE

Season:

Career: ACC:

FT ATTEMPTS Season: --

Career:

**ASSISTS** 

Season: Career:

ACC:

**TURNOVERS** Season:

Career: ACC:

**BLOCKS** 

Season:

Career: ACC:

STEALS

Season:

Career:

ACC:

**MINUTES** 

2 vs. Howard (11/14/07) 2 vs. Howard (11/14/07) Season: Career:

ACC:

CAREE	R STAT	ISTICS														
Year	G-GS	Min-Avg.	FG-FGA	Pct.	3FG-3FGA	Pct.	FT-FTA	Pct.	Off-Def.	Reb-Avg.	PF-DQ	Ast	TO	Blk	Stl	Pts-Avg
2007-08	1-0	2-2.0	1-1	1.000	0-0	.000	0-0	.000	0-0	0-0.0	0-0	0	0	0	0	2-2.0
ACC	0-0															
CAREER	1-0	2-2.0	1-1	1.000	0-0	.000	0-0	.000	0-0	0-0.0	0-0	0	0	0	0	2-2.0
ACC	0-0															



# **IGLETARY**



Senior • Guard • 6-0 • 185 • Philadelphia, Pa. • The William Penn Charter School

#### **THIS SEASON:**

- Co-captain for the 2007-08 season, joining Donald Hand as the only three-year captains in Virginia history
- First-team Collegehoops.net preseason All-American
- Third-team CBSsportsline.com preseason All-American
- CollegeInsider.com preseason All-American
- Top 50 preseason candidate for the John R. Wooden Award
- Preseason Watch List for the Naismith Trophy presented by AT&T
- Bob Cousy Award presented by The Hartford (nation's top point guard) preseason list
- Preseason All-ACC

**CAREER STATISTICS** 

- No. 4 on Luke Winn's Top 15 Seniors on SI.com
- Had 24 points (his 30th career 20-point game), seven rebounds, and five assists vs. Drexel
- ACC Player of the Week (11/19) after leading Virginia to wins over Howard and Arizona, his fourth career ACC Player of the Week honor
- Scored 24 points and had eight assists (one shy of his career high) at Arizona
- Scored 23 points and had eight assists vs. Howard
- Had 19 points, six assists, and five rebounds in season-opener vs. Vermont

2007-0	8 GAMI	E-BY GA	ME:										
Opponent	GP-GS	FG-FGA	3FG-3FGA	FT-FTA	Off-Def	Total	Α	TO	Blk	Stl	PF	Min	Pts
Vermont	1-1	4-9	1-2	10-12	1-4	5	6	6	0	4	2	31	19
Howard	2-2	9-16	3-6	2-2	3-1	4	8	5	0	1	2	30	23
at Arizona	3-3	6-19	1-6	11-11	0-4	4	8	5	0	1	4	36	24
Drexel	4-4	7-19	3-3	7-8	2-5	7	5	8	0	2	3	37	24

#### SINGLE GAME BESTS

POINTS

24 at Arizona (11/17/07), vs. Drexel (11/20/07) Season:

37 vs. Gonzaga (1/3/07) 29 vs. Miami (1/24/06) Career: ACC:

REBOUNDS

7 vs. Drexel (11/20/07) Season:

10 vs. North Carolina (3/10/06) Career: ACC: 10 vs. North Carolina (3/10/06)

**FG MADE** 

9 vs. Howard (11/14/07) Season:

11 vs. Gonzaga (12/17/05), Miami (1/24/06) Career:

ACC: 11 vs. Miami (1/24/06)

**FG ATTEMPTS** 

19 at Arizona (11/17/07), vs. Drexel (11/20/07) 23 at Georgia Tech (12/4/05) Season:

Career: 23 at Georgia Tech (12/4/05) ACC:

**3 PT FG MADE** 

3 vs. Howard (11/14/07), vs. Drexel (11/20/07) 7 vs. Gonzaga (1/3/07) 5 at NC State (1/24/07) Season:

Career: ACC:

3 PT FG ATTEMPTS

6 vs. Howard (11/14/07), at Arizona (11/17/07) 12 vs. Gonzaga (1/3/07), vs. Ga. Tech (2/24/07) Season:

Career: 12 vs. Georgia Tech (2/24/07) ACC:

FT MADE

11 at Arizona (11/17/07) Season: 14 vs. Hampton (12/16/06) Career: ACC: 12 vs. Maryland (1/16/07)

**FT ATTEMPTS** 

12 vs. Vermont (11/11/07) Season: Career: 16 vs. Hampton (12/16/06) 14 vs. Maryland (1/16/07)

**ASSISTS** 

8 vs. Howard (11/14/07), at Arizona (11/17/07) Season:

9 on three occasions Career: 9 vs. Maryland (2/19/05) ACC:

**TURNOVERS** 

8 vs. Drexel (11/20/07) Season:

9 at Arizona (11/27/05), at Clemson (2/25/06) Career:

ACC: 9 at Clemson (2/25/06)

**BLOCKS** 

Season:

Career: 2 vs. Auburn (12/3/04) ACC: 1 on three occasions

**STEALS** 

Season: 4 vs. Vermont (11/11/07)

6 vs. Arizona (11/21/04), at Gonzaga (12/17/05) Career: ACC:

4 on three occasions

**MINUTES** 

37 vs. Drexel (11/20/07) 45 vs. Maryland (2/19/05) 45 vs. Maryland (2/19/05) Season: Career: ACC:

CAILE		151165														
Year	G-GS	Min-Avg.	FG-FGA	Pct.	3FG-3FGA	Pct.	FT-FTA	Pct.	Off-Def.	Reb-Avg.	PF-DQ	Ast	TO	Blk	Stl	Pts-Avg
2004-05	29-29	866-29.9	101-262	.385	34-106	.321	69-89	.775	24-64	88-3.0	92-4	113	70	2	48	305-10.5
ACC	16-16	489-30.6	55-143	.385	19-57	.333	39-50	.780	13-28	41-2.6	<i>55-3</i>	59	28	0	22	168-10.5
2005-06	29-29	982-33.9	168-420	.400	51-147	.347	125-148	.845	34-94	128-4.4	65-0	121	104	3	54	512-17.7
ACC	16-16	553-34.6	97-250	.388	25-84	.298	59-67	.881	16-48	64-4.0	39-0	66	59	3	22	278-17.4
2006-07	32-32	1064-33.2	170-425	.400	79-203	.389	190-218	.872	36-111	147-4.6	81-1	151	100	1	38	609-19.0
ACC	16-16	552-34.5	88-216	.407	41-105	.390	66-80	.825	20-59	79-4.9	42-1	68	54	0	20	283-17.7
2007-08	4-4	134-33.5	26-63	.413	8-17	.471	30-33	.909	6-14	20-5.0	11-0	27	24	0	8	90-22.5
ACC	0-0															
CAREER	94-94	3046-32.4	465-1170	.397	172-473	.364	414-488	.848	100-283	383-4.1	249-5	412	298	6	148	1516-16.1
ACC	48-48	1594-33.2	240-609	.394	85-246	.346	164-197	.832	49-135	184-3.8	136-4	193	141	3	64	729-15.2



# ROYE

Senior • Center • 6-11 • 252 • Dugbe Ibadan, Nigeria • Montrose Christian School

#### **THIS SEASON:**

**2007-08 GAME-BY GAME:** 

GP-GS

DNP

DNP

DNP

DNP

44-22

ACC

614-14.0

25-50

.500

0-0

.000

18-36

**Opponent** 

Vermont

Howard

Drexel

at Arizona

• Had arthroscopic surgery on Nov. 8 to correct cartilage damage in his left knee and expected to be out 6-8 weeks.

FG-FGA 3FG-3FGA FT-FTA Off-Def Total A TO BIk Stl PF Min Pts

• Had six points, four rebounds, and four blocks in the exhibition against Carson-Newman

#### SINGLE GAME BESTS

**POINTS** 

Season:

12 vs. Fordham (12/7/05) Career: ACC: 6 on three occasions

**REBOUNDS** 

Season:

Career: 11 vs. Maryland (2/6/07) ACC: 11 vs. Maryland (2/6/07)

**FG MADE** 

Season:

4 vs. Fordham (12/7/05), vs. Albany (3/16/07) Career:

ACC: 3 vs. Florida State (1/11/06)

**FG ATTEMPTS** 

Season:

8 vs. Albany (3/16/07) 5 vs. Florida State (1/11/06) Career:

ACC:

**3 PT FG MADE** 

Season: Career: ACC:

**3 PT FG ATTEMPTS** 

Season: Career: ACC:

FT MADE

Season:

4 on three occasions Career: ACC:

4 vs. Clemson (1/7/06)

FT ATTEMPTS Season:

Career: 6 vs. Fordham (12/7/05) 5 vs. Florida State (2/17/07)

**ASSISTS** 

Season:

1 on 13 occasions Career: ACC: 1 on eight occasions

**TURNOVERS** 

Season:

4 at Virginia Tech (1/15/06) Career: ACC:

4 at Virginia Tech (1/15/06)

**BLOCKS** 

Season:

Career: 5 vs. Duke (3/11/05)

ACC: 4 on 3 occasions

**STEALS** 

Season:

2 on three occasions Career:

ACC: 2 vs. UNC (1/19/06), at FSU (2/18/06)

**MINUTES** 

92-4

8

31 37

68-1.5

Season: Career:


33 vs. Clemson (1/7/06) 33 vs. Clemson (1/7/06) ACC:

CAREE	CAREER STATISTICS															
Year	G-GS	Min-Avg.	FG-FGA	Pct.	3FG-3FGA	Pct.	FT-FTA	Pct.	Off-Def.	Reb-Avg.	PF-DQ	Ast	TO	Blk	Stl	Pts-Avg
2004-05	21-2	120-5.7	4-10	.400	0-0	.000	4-7	.571	7-21	28-1.3	18-0	2	3	15	1	12-0.6
ACC	12-0	72-6.0	4-5	.800	0-0	.000	2-4	.500	4-12	16-1.3	14-0	2	2	8	1	10-0.8
2005-06	30-23	553-18.4	21-51	.412	0-0	.000	13-19	.684	36-70	106-3.5	88-7	4	38	37	10	55-1.8
ACC	16-16	290-18.1	9-26	.346	0-0	.000	6-9	.667	18-33	51-3.2	49-4	2	19	15	6	24-1.5
2006-07	28-11	391-14.0	18-35	.514	0-0	.000	24-39	.615	35-54	89-3.2	46-0	7	20	26	7	60-2.1
ACC	16-6	252-15.8	12-19	.632	0-0	.000	10-23	.435	<i>27-30</i>	57-3.6	29-0	4	10	14	2	34-2.1
2007-08	0-0															
ACC	0-0															
CAREER	79-36	1064-13.5	43-96	.448	0-0	.000	41-65	.631	78-145	223-2.8	152-7	13	61	78	18	127-1.6

.500

49-75

124-2.8





### Sophomore • Guard/Forward • 6-5 • 223 • Jos Plateau, Nigeria • Community Christian School

#### **THIS SEASON:**

• Did not play in the first four games of the season due to injury

SINGLE GAME BESTS

Season:

8 at Virginia Tech (2/10/07) Career: 8 at Virginia Tech (2/10/07) ACC:

**REBOUNDS** 

Season:

Career: 6 at Virginia Tech (2/10/07) ACC: 6 at Virginia Tech (2/10/07)

**FG MADE** Season:

3 at Virginia Tech (2/10/07) Career: ACC: 3 at Virginia Tech (2/10/07)

**FG ATTEMPTS** 

Season:

Career: 9 at Virginia Tech (2/10/07) ACC: 9 at Virginia Tech (2/10/07)

**3 PT FG MADE** 

Season: Career: ACC:

**3 PT FG ATTEMPTS** 

Season:

Career: 1 on three occasions ACC: 1 at UNC (1/10/07)

FT MADE

Season:

2 on five occasions Career: ACC:

2 at BC (1/13/07), at Va. Tech (2/10/07)

FT ATTEMPTS Season:

Career: 5 vs. Longwood (2/13/07)

2 at BC (1/13/07), at Va. Tech (2/10/07)

**ASSISTS** 

Season:

5 vs. Gonzaga (1/3/07) Career:

2 at Clemson (1/28/07), at Wake (3/3/07) ACC:

**TURNOVERS** 

Season:

2 vs. Stanford (1/7/07), vs. Md. (1/16/07) 1 vs. Maryland (1/16/07) Career:

ACC:

**BLOCKS** 

Season:

Career: 1 vs. Longwood (2/13/07)

ACC:

**STEALS** 

Season:

2 vs. Stanford (1/7/07), vs. Md. (1/16/07) Career: ACC:

1 vs. Maryland (1/16/07)

**MINUTES** 

Season: Career:

23 at Virginia Tech (2/10/07) ACC: 23 at Virginia Tech (2/10/07)

**CAREER STATISTICS** 

**2007-08 GAME-BY GAME:** 

GP-GS

DNP

DNP

**Opponent** 

Vermont


Howard

Drexel

at Arizona

G-GS	Min-Avg.	FG-FGA	Pct.	3FG-3FGA	Pct.	FT-FTA	Pct.	Off-Def.	Reb-Avg.	PF-DQ	Ast	TO	Blk	Stl	Pts-Avg
20-0	165-8.3	14-40	.350	0-3	.000	12-19	.632	7-25	32-1.6	24-0	13	8	1	8	40-2.0
13-0	107-8.2	8-25	.320	0-1	.000	5-5	1.000	5-16	21-1.6	17-0	6	4	0	5	21-1.6
0-0															
0-0															
20-0	165-8.3	14-40	.350	0-3	.000	12-19	.632	7-25	32-1.6	24-0	13	8	1	8	40-2.0
13-0	107-8.2	8-25	.320	0-1	.000	5-5	1.000	5-16	21-1.6	17-0	6	4	0	5	21-1.6
Ī	G-GS 20-0 13-0 0-0 0-0 20-0	20-0 165-8.3 13-0 107-8.2 0-0 0-0 20-0 165-8.3	G-GS         Min-Avg.         FG-FGA           20-0         165-8.3         14-40           13-0         107-8.2         8-25           0-0         0-0         0-0           20-0         165-8.3         14-40	G-GS         Min-Avg.         FG-FGA         Pct.           20-0         165-8.3         14-40         .350           13-0         107-8.2         8-25         .320           0-0         0-0         .350         .320           20-0         165-8.3         14-40         .350	G-GS         Min-Avg.         FG-FGA         Pct.         3FG-3FGA           20-0         165-8.3         14-40         .350         0-3           13-0         107-8.2         8-25         .320         0-1           0-0         0-0         0-0         0-0         0-0           20-0         165-8.3         14-40         .350         0-3	G-GS         Min-Avg.         FG-FGA         Pct.         3FG-3FGA         Pct.           20-0         165-8.3         14-40         .350         0-3         .000           13-0         107-8.2         8-25         .320         0-1         .000           0-0         0-0         .00         .00         .00           20-0         165-8.3         14-40         .350         0-3         .000	G-GS         Min-Avg.         FG-FGA         Pct.         3FG-3FGA         Pct.         FT-FTA           20-0         165-8.3         14-40         .350         0-3         .000         12-19           13-0         107-8.2         8-25         .320         0-1         .000         5-5           0-0         0-0         0-0         0-0         0-0         0-0         12-19           20-0         165-8.3         14-40         .350         0-3         .000         12-19	G-GS         Min-Avg.         FG-FGA         Pct.         3FG-3FGA         Pct.         FT-FTA         Pct.           20-0         165-8.3         14-40         .350         0-3         .000         12-19         .632           13-0         107-8.2         8-25         .320         0-1         .000         5-5         1.000           0-0         0-0         0-0         0-1         .000         12-19         .632           20-0         165-8.3         14-40         .350         0-3         .000         12-19         .632	G-GS         Min-Avg.         FG-FGA         Pct.         3FG-3FGA         Pct.         FT-FTA         Pct.         Off-Def.           20-0         165-8.3         14-40         .350         0-3         .000         12-19         .632         7-25           13-0         107-8.2         8-25         .320         0-1         .000         5-5         1.000         5-16           0-0         0-0         0-0         0-0         12-19         .632         7-25           20-0         165-8.3         14-40         .350         0-3         .000         12-19         .632         7-25	G-GS         Min-Avg.         FG-FGA         Pct.         3FG-3FGA         Pct.         FT-FTA         Pct.         Off-Def.         Reb-Avg.           20-0         165-8.3         14-40         .350         0-3         .000         12-19         .632         7-25         32-1.6           13-0         107-8.2         8-25         .320         0-1         .000         5-5         1.000         5-16         21-1.6           0-0         0-0         0-0         0-1         .000         12-19         .632         7-25         32-1.6           20-0         165-8.3         14-40         .350         0-3         .000         12-19         .632         7-25         32-1.6	G-GS         Min-Avg.         FG-FGA         Pct.         3FG-3FGA         Pct.         FT-FTA         Pct.         Off-Def.         Reb-Avg.         PF-DQ           20-0         165-8.3         14-40         .350         0-3         .000         12-19         .632         7-25         32-1.6         24-0           13-0         107-8.2         8-25         .320         0-1         .000         5-5         1.000         5-16         21-1.6         17-0           0-0         0-0         0-0         0-1         .000         12-19         .632         7-25         32-1.6         24-0           20-0         165-8.3         14-40         .350         0-3         .000         12-19         .632         7-25         32-1.6         24-0	G-GS         Min-Avg.         FG-FGA         Pct.         3FG-3FGA         Pct.         FT-FTA         Pct.         Off-Def.         Reb-Avg.         PF-DQ         Ast           20-0         165-8.3         14-40         .350         0-3         .000         12-19         .632         7-25         32-1.6         24-0         13           13-0         107-8.2         8-25         .320         0-1         .000         5-5         1.000         5-16         21-1.6         17-0         6           0-0         0-0         0-0	G-GS         Min-Avg.         FG-FGA         Pct.         3FG-3FGA         Pct.         FT-FTA         Pct.         Off-Def.         Reb-Avg.         PF-DQ         Ast         TO           20-0         165-8.3         14-40         .350         0-3         .000         12-19         .632         7-25         32-1.6         24-0         13         8           13-0         107-8.2         8-25         .320         0-1         .000         5-5         1.000         5-16         21-1.6         17-0         6         4           0-0         0-0         0-0         0-1         .000         12-19         .632         7-25         32-1.6         24-0         13         8           20-0         165-8.3         14-40         .350         0-3         .000         12-19         .632         7-25         32-1.6         24-0         13         8	G-GS         Min-Avg.         FG-FGA         Pct.         3FG-3FGA         Pct.         FT-FTA         Pct.         Off-Def.         Reb-Avg.         PF-DQ         Ast         TO         Blk           20-0         165-8.3         14-40         .350         0-3         .000         12-19         .632         7-25         32-1.6         24-0         13         8         1           13-0         107-8.2         8-25         .320         0-1         .000         5-5         1.000         5-16         21-1.6         17-0         6         4         0           0-0         0-0         0-0         10-1         .000         12-19         .632         7-25         32-1.6         24-0         13         8         1           20-0         165-8.3         14-40         .350         0-3         .000         12-19         .632         7-25         32-1.6         24-0         13         8         1	G-GS         Min-Avg.         FG-FGA         Pct.         3FG-3FGA         Pct.         FT-FTA         Pct.         Off-Def.         Reb-Avg.         PF-DQ         Ast         TO         Blk         Stl           20-0         165-8.3         14-40         .350         0-3         .000         12-19         .632         7-25         32-1.6         24-0         13         8         1         8           13-0         107-8.2         8-25         .320         0-1         .000         5-5         1.000         5-16         21-1.6         17-0         6         4         0         5           0-0         0-0         0-0         0-1         .000         12-19         .632         7-25         32-1.6         24-0         13         8         1         8           20-0         165-8.3         14-40         .350         0-3         .000         12-19         .632         7-25         32-1.6         24-0         13         8         1         8

FG-FGA 3FG-3FGA FT-FTA Off-Def Total A TO BIk Stl PF Min Pts



Sophomore • Forward • 6-8 • 241 • Gary, Ind. • West Side H.S.

#### **THIS SEASON:**

- Named as one of "10 Sophomores to Watch" by Sports Illustrated's Seth Davis
- Had seven points and four rebounds vs. Drexel
- Tied his career-high with with 12 points (on a career-high 5 FG) at Arizona
- Had five points and tied a career-high with two blocks vs. Vermont
- Had 16 points (6-8 FG) in the exhibition against Carson-Newman

Opponent	GP-GS	FG-FGA	3FG-3FGA	FT-FTA	Off-Def	Total	Α	TO	Blk	Stl	PF	Min	Pts
Vermont	1-0	1-4	1-4	2-2	0-2	2	0	0	2	0	1	17	5
Howard	2-0	0-0	0-0	0-0	0-0	0	0	0	0	0	4	3	0
at Arizona	3-0	5-7	2-3	0-0	2-2	4	0	1	0	0	1	21	12
Drexel	4-0	3-4	1-1	0-0	0-4	4	0	2	0	0	1	19	7

#### SINGLE GAME BESTS

**POINTS** 

Season: 12 at Arizona (11/17/07) Career: 12 on three occasions 12 vs. Maryland (1/16/07) ACC:

**REBOUNDS** 

4 at Arizona (11/17/07), vs. Drexel (11/20/07) 9 at Boston College (1/13/07) Season:

ACC: 9 at Boston College (1/13/07)

**FG MADE** 

5 at Arizona (11/17/07) Season: 5 at Arizona (11/17/07) Career: ACC: 3 on three occasions

**FG ATTEMPTS** 

7 at Arizona (11/17/07) 7 at Arizona (11/17/07) Season:

Career:

ACC: 6 vs. Maryland (1/16/07), at Miami (2/21/07)

**3 PT FG MADE** 

2 at Arizona (11/17/07) 3 on three occasions Season:

Career:

3 vs. Maryland (1/16/07), at Miami (2/21/07) ACC:

**3 PT FG ATTEMPTS** 

4 vs. Vermont (11/11/07) Season: Career: 5 on three occasions ACC: 5 at Miami (2/21/07)

FT MADE

2 vs. Vermont (11/11/07) Season: 3 vs. Maryland (1/16/07) Career: ACC: 3 vs. Maryland (1/16/07)

**FT ATTEMPTS** 

2 vs. Vermont (11/11/07) Season: Career: 4 on three occasions

4 at BC (1/13/07), vs. Md. (1/16/07)

**ASSISTS** 

Season:

1 on three occasions Career:

ACC:

**TURNOVERS** 

2 vs. Drexel (11/20/07) 3 vs. Wake Forest (1/21/07) 3 vs. Wake Forest (1/21/07) Season: Career:

ACC:

**BLOCKS** 

Season: 2 vs. Vermont (11/11/07)

2 vs.PR-Mayaguez(12/21/06), vs. Vermont(11/11/07) Career:

ACC:

**STEALS** Season:

Career:

1 on three occasions ACC: 1 at Miami (2/21/07)

**MINUTES** 

Season:

21 at Arizona (11/17/07) 23 at Boston College (1/13/07) 23 at Boston College (1/13/07) Career: ACC:

CAREE	CAREER STATISTICS															
Year	G-GS	Min-Avg.	FG-FGA	Pct.	3FG-3FGA	Pct.	FT-FTA	Pct.	Off-Def.	Reb-Avg.	PF-DQ	Ast	TO	Blk	Stl	Pts-Avg
2006-07	29-0	291-10.0	32-73	.438	21-43	.488	15-27	.556	16-44	60-2.1	39-0	3	19	6	3	100-3.4
ACC	13-0	113-8.7	15-32	.469	11-19	.579	8-13	.615	7-20	27-2.1	20-0	0	9	0	1	49-3.8
2007-08	4-0	60-15.0	9-15	.600	4-8	.500	2-2	1.000	2-8	10-2.5	7-0	0	3	2	0	24-6.0
ACC	0-0															
CAREER	33-0	352-10.7	41-88	.466	25-51	.490	17-29	.586	18-52	70-2.1	46-0	3	22	8	3	124-3.8
ACC	13-0	113-8.7	15-32	.469	11-19	.579	8-13	.615	7-20	27-2.1	20-0	0	9	0	1	49-3.8



# SAMMY **ZEGLINSKI**



Freshman • Guard • 6-0 • 175 • Philadelphia, Pa. • The William Penn Charter School

#### **THIS SEASON:**

- Had three assists vs. Drexel
- Did not play at Arizona due to injury
- Scored his first collegiate points (2) and had five assists vs. Howard
- Had one rebound and one assist vs. Vermont, his collegiate debut
- Had six points, five assists, and four rebounds in the exhibition against Carson-Newman

Opponent	GP-GS	FG-FGA	3FG-3FGA	FT-FTA	Off-Def	Total	Α	TO	Blk	Stl	PF	Min	Pts
Vermont	1-0	0-1	0-1	0-0	0-1	1	1	3	0	0	1	7	0
Howard	2-0	1-3	0-2	0-0	0-1	1	5	0	0	0	0	10	2
at Arizona	DNP												
Draval	3-0	0-2	0_1	0-0	1_0	1	3	٥	Λ	٥	1	Q	Λ

#### **SINGLE GAME BESTS**

POINTS

Season: 2 vs. Howard (11/14/07) Career: 2 vs. Howard (11/14/07) ACC: --

REBOUNDS

Season: 1 on three occasions Career: 1 on three occasions ACC: --

**FG MADE** 

Season: 1 vs. Howard (11/14/07)
Career: 1 vs. Howard (11/14/07)
ACC: --

**FG ATTEMPTS** 

Season: 3 vs. Howard (11/14/07) Career: 3 vs. Howard (11/14/07)

3 PT FG MADE

Season: --Career: --ACC: --

**3 PT FG ATTEMPTS** 

Season: 2 vs. Howard (11/14/07) Career: 2 vs. Howard (11/14/07)

ACC:

**FT MADE** 

Season: --Career: --ACC: --

**FT ATTEMPTS** 

Season: --Career: --ACC: --

ASSISTS

Season: 5 vs. Howard (11/14/07) Career: 5 vs. Howard (11/14/07)

ACC:

TURNOVERS
Season: 3 vs. Vermont (11/11/07)
Career: 3 vs. Vermont (11/11/07)

ACC:

Season: --Career: --ACC: --

STEALS

Season: --Career: --ACC: --

**MINUTES** 

Season: 10 vs. Howard (11/14/07) Career: 10 vs. Howard (11/14/07)

ACC:

**CAREER STATISTICS** 

~																
Year	G-GS	Min-Avg.	FG-FGA	Pct.	3FG-3FGA	Pct.	FT-FTA	Pct.	Off-Def.	Reb-Avg.	PF-DQ	Ast	TO	Blk	Stl	Pts-Avg
2007-08	3-0	26-8.7	1-6	.167	0-4	.000	0-0	.000	1-2	3-1.0	2-0	9	3	0	0	2-0.7
ACC	0-0															
CAREER	3-0	26-8.7	1-6	.167	0-4	.000	0-0	.000	1-2	3-1.0	2-0	9	3	0	0	2-0.7
ACC	0-0															

#### Virginia Season Schedule/Results & Leaders (as of Nov 20, 2007) All games

RECORD:	OVERALL	HOME	AWAY	NEUTRAL
ALL GAMES	(4-0)	(3-0)	(1-0)	(0-0)
CONFERENCE	(0-0)	(0-0)	(0-0)	(0-0)
NON-CONFERENCE	(4-0)	(3-0)	(1-0)	(0-0)

DATE	TIME	OPPONENT		SCORE	ATTEND	HIGH POINTS	HIGH REBOUNDS
11/11/07	2 p.m.	VERMONT	W	90-72	11893	(19)Adrian Joseph (19)Sean Singletary	(8)Mamadi Diane
11/14/07	7 p.m.	HOWARD	W	92-53	11162	(23)Sean Singletary	(8)Calvin Baker
11/17/07	8:30 p.m. MT	at Arizona	W	75-72	14602	(24)Sean Singletary	(6)Laurynas Mikalauskas
11/20/07	8 p.m.	DREXEL	W	72-58	10975	(24)Sean Singletary	(11)Adrian Joseph

#### \* - Conference game

ATTENDANCE SUMMARY	<b>GAMES</b>	TOTALS	AVG/GAME
HOME	3	34030	11343
AWAY	1	14602	14602
NEUTRAL	0	0	0
TOTAL	4	48632	12158

#### Virginia Season Box Score (as of Nov 20, 2007) All games

RECORD:	OVERALL	HOME	AWAY	NEUTRAL
ALL GAMES	(4-0)	(3-0)	(1-0)	(0-0)
CONFERENCE	(0-0)	(0-0)	(0-0)	(0-0)
NON-CONFERENCE	(4-0)	(3-0)	(1-0)	(0-0)

					TOT	AL	3-P	TS				-REBO	UNDS-									
##	Player	GP-GS		-	FG-FGA		3FG-FGA		FT-FTA					Avg							Pts	-
44	Sean Singletary				26-63	.413	8-17	.471	30-33	.909	6	14	20	5.0	11		27	24	0	8		22.5
24	Mamadi Diane	4-4	113	28.3	15-26	.577	10-17	.588	4-7	.571	4	9	13	3.3	9	0	3	12	3	1	44	11.0
30	Adrian Joseph	4-4	105	26.3	14-32	.438	7-18	.389	4-4	1.000	5	20	25	6.3	6	0	6	2	1	3	39	9.8
04	Calvin Baker	4-0	77	19.3	15-26	.577	6-10	.600	2-4	.500	2	8	10	2.5	4	0	10	3	0	2	38	9.5
01	Jeff Jones	4-4	74	18.5	13-24	.542	5-9	.556	4-7	.571	3	9	12	3.0	4	0	3	7	3	3	35	8.8
12	Jamil Tucker	4-0	60	15.0	9-15	.600	4-8	.500	2-2	1.000	2	8	10	2.5	7	0	0	3	2	0	24	6.0
11	Laurynas Mikalauska	4-0	72	18.0	7-11	.636	0-0	.000	6-12	.500	5	7	12	3.0	7	0	1	1	0	2	20	5.0
32	Mike Scott	3-0	29	9.7	3-7	.429	1-1	1.000	7-9	.778	6	6	12	4.0	2	0	1	0	0	3	14	4.7
34	Ryan Pettinella	4-4	55	13.8	4-9	.444	0-0	.000	1-6	.167	11	7	18	4.5	11	0	2	2	1	1	9	2.3
55	Jerome Meyinsse	3-0	17	5.7	3-3	1.000	0-0	.000	0-0	.000	2	2	4	1.3	2	0	0	2	0	0	6	2.0
22	Will Sherrill	1-0	2	2.0	1-1	1.000	0-0	.000	0-0	.000	0	0	0	0.0	0	0	0	0	0	0	2	2.0
02	Mustapha Farrakhan.	4-0	19	4.8	2-9	.222	0-1	.000	0-0	.000	1	3	4	1.0	3	0	1	0	0	1	4	1.0
43	Will Harris	3-0	13	4.3	1-4	.250	0-0	.000	0-0	.000	1	5	6	2.0	2	0	0	3	0	0	2	0.7
13	Sammy Zeglinski	3-0	26	8.7	1-6	.167	0-4	.000	0-0	.000	1	2	3	1.0	2	0	9	3	0	0	2	0.7
31	Andy Burns	2-0	4	2.0	0-1	.000	0-0	.000	0-0	.000	1	1	2	1.0	1	0	0	0	0	0	0	0.0
	TEAM										7	7		3.5	0			2				
	Total		800		114-237	.481	41-85	.482	60-84	.714		108		41.2	71	0	63	64	10	24		82.2
	Opponents	4	800		95-220	.432	25-73	.342	40-52	.769	23	78	101	25.3	69	-	57	63	9	27	255	63.8

SCORE BY PERIODS:	lst	2nd	'	Total
Virginia	160	169	-	329
Opponents	114	141	-	255

DEADBALL REBOUNDS:	OFF	DEF	TOTAL
Virginia	9	2	11
Opponents	4	3	7

#### Virginia Game-by-Game Points-Rebounds-Assists (as of Nov 20, 2007) All games

			01	02	04	11	12	13	22	24	30
Opponent	Date	Score	WL JONES, JEE	FARRAKHAN	BAKER, CAL	MIKALAUSK	TUCKER,JA	ZEGLINSKI	SHERRILL,	DIANE, MAM	JOSEPH,AD
VERMONT	11/11/07	90-72	W 8- 6- 1	. 0- 0- 0	11- 1- 0	8- 4- 0	5- 2- 0	0- 1- 1	DNP	10- 8- 1	19- 6- 3
HOWARD	11/14/07	92-53	W 10- 3- 2	4- 2- 1	11- 8- 5	5- 1- 0	0- 0- 0	2- 1- 5	2- 0- 0	14- 2- 1	5- 5- 1
at Arizona	11/17/07	75-72	W 15- 1- 0	0- 0- 0	5- 0- 4	6- 6- 0	12- 4- 0	DNP	DNP	9- 1- 1	4- 3- 1
DREXEL	11/20/07	72-58	W 2- 2- 0	0- 2- 0	11- 1- 1	1- 1- 1	7- 4- 0	0- 1- 3	DNP	11- 2- 0	11-11- 1
			21	20	24	42	44				
			31	32	34	43	44	55			
Opponent	Date	Score	WL BURNS, ANI	SCOTT,MIK	PETTINELL	HARRIS,WI	SINGLETAR	MEYINSSE,			
VERMONT	11/11/07	90-72	W 0-2-0	2- 1- 0	4- 5- 2	0- 0- 0	19- 5- 6	4- 2- 0			
HOWARD	11/14/07	92-53	W 0-0-0	7- 6- 1	5- 5- 0	2- 6- 0	23- 4- 8	2- 1- 0			
at Arizona	11/17/07	75-72	W DNP	DNP	0- 4- 0	0- 0- 0	24- 4- 8	DNP			
DREXEL	11/20/07	72-58	W DNP	5- 5- 0	0- 4- 0	DNP	24- 7- 5	0- 1- 0			

# Virginia Team Game-by-Game Comparison (as of Nov 20, 2007) All games

Opponent	1st	2nd	Score	Mar	Total FG	FG Pct	3-Pointers	3FG Pct	Free Throws	FT Pct	Rebounds	Assist TOver	Block	Steal	Fouls
	/	/	/		/	/	/	/	/	/	/	//	/	/	/
VERMONT	46/32	44/40	90-72	+18	29-53/27-65	.547/.415	9-19/ 4-17	.474/.235	23-34/14-17	.676/.824	46/25 +21	14/11 18/10	4/3	5/9	19/23
HOWARD	41/26	51/27	92-53	+39	37-75/21-51	.493/.412	12-29/ 7-21	.414/.333	6-13/ 4-6	.462/.667	48/23 +25	3 24/16 12/19	2/1	10/6	16/13
Arizona	42/31	33/41	75-72	+3	25-49/26-54	.510/.481	12-21/ 8-17	.571/.471	13-15/12-14	.867/.857	27/26 +1	14/20 18/17	3/3	4/7	20/16
DREXEL	31/25	41/33	72-58	+14	23-60/21-50	.383/.420	8-16/ 6-18	.500/.333	18-22/10-15	.818/.667	44/27 +17	11/10 16/17	1/2	5/5	16/17

Note: Game totals are displayed in the format TEAM/OPPONENT for each category

### Virginia Game-by-Game Highs (as of Nov 20, 2007) All games

Opponent	Date	Score	WL	POINTS	REBOUNDS	ASSISTS	STEALS	BLOCKED SHOTS
VERMONT	11/11/07	90-72	W	19-Sean Singleta Adrian Joseph	8-Mamadi Diane	6-Sean Singleta	4-Sean Singleta	2-Jamil Tucker
HOWARD	11/14/07	92-53	W	23-Sean Singleta	8-Calvin Baker	8-Sean Singleta	3-Jeff Jones	1-Jeff Jones
								Ryan Pettinel
at Arizona	11/17/07	75-72	W	24-Sean Singleta	6-Laurynas Mika	8-Sean Singleta	1-Adrian Joseph	3-Mamadi Diane
							Laurynas Mika	
							Ryan Pettinel	
							Sean Singleta	
DREXEL	11/20/07	72-58	W	24-Sean Singleta	11-Adrian Joseph	5-Sean Singleta	2-Sean Singleta	1-Jeff Jones

#### Virginia Team Game-by-Game (as of Nov 20, 2007) All games

#### TEAM STATISTICS

				TOTA	T	3-PT	RS				REBO	UNDS.								
Opponent	Date	Score	W/L	FG-FGA	Pct	3FG-FGA	Pct	FT-FTA	Pct	Off	Def	Tot	Avg	PF	A	TO	Blk	Stl	Pts-	Avg
VERMONT	11/11/07	90-72	W	29 <b>-</b> 53	.547	9-19	.474	23-34	.676	12	34	46	46.0	19	14	18	4	5	90	90.0
HOWARD	11/14/07	92-53	W	37-75	.493	12-29	.414	6-13	.462	21	27	48	47.0	16	24	12	2	10	92	91.0
at Arizona	11/17/07	75-72	W	25-49	.510	12-21	.571	13-15	.867	7	20	27	40.3	20	14	18	3	4	75	85.7
DREXEL	11/20/07	72-58	W	23-60	.383	8-16	.500	18-22	.818	17	27	44	41.2	16	11	16	1	5	72	82.2
Virginia		329		114-237	.481	41-85	.482	60-84	.714	57	108	165	41.2	71	63	64	10	24	329	82.2
Opponents		255		95-220	.432	25-73	.342	40-52	.769	23	78	101	25.3	69	57	63	9	27	255	63.8

Games played: 4
Points/game: 82.2
FG Pct: 48.1
3FG Pct: 48.2
FT Pct: 71.4

Rebounds/game: 41.2 Assists/game: 15.8 Turnovers/game: 16.0 Assist/turnover ratio: 1.0

Steals/game: 6.0 Blocks/game: 2.5

#### Virginia Overall Team Statistics (as of Nov 20, 2007) All games

TEAM STATISTICS	7	7A		OPP		
SCORING	32	 29		255		
Points per game	82.	2		63.8		
Scoring margin	+18.	5		_		
FIELD GOALS-ATT	114-23	37	9	95-220		
Field goal pct	.48	31		.432		
3 POINT FG-ATT	41-8	35		25-73		
3-point FG pct	.48	32		.342		
3-pt FG made per game	10.	3		6.3		
FREE THROWS-ATT	60-8	3 <b>4</b>		40-52		
Free throw pct	.71	.4		.769		
REBOUNDS	16	55		101		
Rebounds per game	41.	2		25.3		
Rebounding margin	+16.	0		-		
ASSISTS	6	3		57		
Assists per game	15.	8		14.3		
TURNOVERS	6	4		63		
Turnovers per game	16.	0		15.8		
Turnover margin	-0.	2		-		
Assist/turnover ratio	1.	0		0.9		
STEALS	2	24		27		
Steals per game	6.	0		6.8		
BLOCKS	1	.0		9		
Blocks per game	2.	5	2.3			
WINNING STREAK		4	-			
Home win streak		3		-		
ATTENDANCE	3403	80	14602			
Home games-Avg/Game	3-1134	:3	1-14602			
Neutral site-Avg/Game		-	0-0			
SCORE BY PERIODS:	1st	2nd	7	<b>Total</b>		
Virginia		169		329		
Opponents	114	141	-	255		